

Sunshine Coast QLD Professional

Race 5: KBL THOROUGHBREDS Class 2 Handicap - 1400m



16 December 2022 - 19:39

Track Rating: GOOD (4), Weather: Fine - (night racing), Rail Position: 8 METRES ENTIRE COURSE

Sectio Field T		.				Overall 1:25.48 (0:13.78)	1200m 1:11.70 (0:11.63)	1000m 1:00.07 (0:12.30)	800m 0:47.77 (0:12.43)	600m 0:35.34 (0:11.73)	400m 0:23.61 (0:11.36)	Last 600m 0:35.34	
Rank	TAB	Horse/Jockey	Barrier	Top Speed [km/h]	Fastest Section								Distance Travelled [m]
1	7	JOLLY RUPERT	1	66.4	0:11.13	1:25.48 [1]	1:10.65 [9]	0:58.77 [9]	0:46.71 [9]	0:34.41 [9]	0:22.58 [9]	0:34.41	
		Taylor Marshall		200m	400m	(0:14.83)	(0:11.88)	(0:12.06)	(0:12.30)	(0:11.83)	(0:11.13)		
2	6	CANNY BE BETTER	12	65.1	0:11.36	1:25.57 [2]	1:11.79 [1]	1:00.16 [1]	0:47.86 [1]	0:35.43 [1]	0:23.70 [1]	0:35.43	-3
		Justin Huxtable		Overall	400m	(0:13.78)	(0:11.63)	(0:12.30)	(0:12.43)	(0:11.73)	(0:11.36)		
3	5	GAUNTLET	3	65.8	0:11.20	1:25.76 [3]	1:11.49 [7]	0:59.50 [8]	0:47.28 [8]	0:34.96 [8]	0:23.22 [8]	0:34.96	+4
		Micheal Hellyer		400m	400m	(0:14.27)	(0:11.99)	(0:12.22)	(0:12.32)	(0:11.74)	(0:11.20)		
4	9	ENTERPRISE BELLA	9	65.7	0:11.18	1:25.80 [4]	1:11.59 [5]	0:59.96 [4]	0:47.75 [4]	0:35.22 [5]	0:23.32 [5]	0:35.22	+6
		Georgina Cartwright		400m	400m	(0:14.21)	(0:11.63)	(0:12.21)	(0:12.53)	(0:11.90)	(0:11.18)		
5	3	I PONDER	10	63.5	0:11.44	1:25.83 [5]	1:11.26 [8]	0:59.58 [7]	0:47.48 [7]	0:35.12 [7]	0:23.28 [7]	0:35.12	+1
		Larry Cassidy		400m	400m	(0:14.57)	(0:11.68)	(0:12.10)	(0:12.36)	(0:11.84)	(0:11.44)		
6	2	VANTAN EXPRESS	2	64.8	0:11.57	1:25.99 [6]	1:11.73 [6]	1:00.13 [5]	0:47.92 [5]	0:35.54 [4]	0:23.64 [4]	0:35.54	+1
		Jaden Lloyd		1200m	400m	(0:14.26)	(0:11.60)	(0:12.21)	(0:12.38)	(0:11.90)	(0:11.57)		
7	12	SKILLED ARTIST	6	63.8	0:11.46	1:26.41 [7]	1:12.22 [4]	1:00.28 [6]	0:48.05 [6]	0:35.69 [6]	0:23.79 [6]	0:35.69	+1
		Tiffani Brooker		400m	400m	(0:14.19)	(0:11.94)	(0:12.23)	(0:12.36)	(0:11.90)	(0:11.46)		
8	13	DANEROCK	4	63.3	0:11.64	1:26.52 [8]	1:12.52 [3]	1:00.88 [3]	0:48.63 [3]	0:36.28 [2]	0:24.43 [2]	0:36.28	-1
		Nathan Thomas		1200m	1200m	(0:14.00)	(0:11.64)	(0:12.25)	(0:12.35)	(0:11.85)	(0:11.72)		
9	8	STREET FIGHTER	5	65.4	0:11.64	1:26.93 [9]	1:13.02 [2]	1:01.38 [2]	0:49.15 [2]	0:36.63 [3]	0:24.65 [3]	0:36.63	+4
		Martin Harley		Overall	1200m	(0:13.91)	(0:11.64)	(0:12.23)	(0:12.52)	(0:11.98)	(0:11.85)		

Scratched: Ghostwriter (#1), Bold Halo (#4), Sebring Girl (#10), Fighting Mad (#11)

Report Created: Fri 16 December 2022 19:54 GMT (Note: Timing is based on position data)

[] Ranking at each section and finish .:-..- No data available at this section

No data available

NA

SCN Saddle cloth number
DNF Did not finish
DNT Did not track





Sunshine Coast QLD Professional

Race 5: KBL THOROUGHBREDS Class 2 Handicap - 1400m



16 December 2022 - 19:39

Track Rating: GOOD (4), Weather: Fine - (night racing), Rail Position: 8 METRES ENTIRE COURSE

Sectio Field 1						200m 0:12.25 (0:12.25)			Last 600m 0:35.34	
Rank	TAB	Horse/Jockey	Barrier	Top Speed [km/h]	Fastest Section		Margin			Distance Travelled [m]
1	7	JOLLY RUPERT	1	66.4	0:11.13	0:11.45 [6]	1:25.48		0:34.41	
		Taylor Marshall		200m	400m	(0:11.45)				
2	6	CANNY BE BETTER	12	65.1	0:11.36	0:12.34 [1]	0.09L		0:35.43	-3
		Justin Huxtable		Overall	400m	(0:12.34)				
3	5	GAUNTLET	3	65.8	0:11.20	0:12.02 [3]	0.28L		0:34.96	+4
		Micheal Hellyer		400m	400m	(0:12.02)				
4	9	ENTERPRISE BELLA	9	65.7	0:11.18	0:12.14 [2]	0.32L		0:35.22	+6
		Georgina Cartwright		400m	400m	(0:12.14)				
5	3	I PONDER	10	63.5	0:11.44	0:11.84 [7]	0.35L		0:35.12	+1
		Larry Cassidy		400m	400m	(0:11.84)				
6	2	VANTAN EXPRESS	2	64.8	0:11.57	0:12.07 [5]	0.51L		0:35.54	+1
		Jaden Lloyd		1200m	400m	(0:12.07)				
7	12	SKILLED ARTIST	6	63.8	0:11.46	0:12.33 [8]	0.93L		0:35.69	+1
		Tiffani Brooker		400m	400m	(0:12.33)				
8	13	DANEROCK	4	63.3	0:11.64	0:12.71 [4]	1.04L		0:36.28	-1
		Nathan Thomas		1200m	1200m	(0:12.71)				
9	8	STREET FIGHTER	5	65.4	0:11.64	0:12.80 [9]	1.45L		0:36.63	+4
		Martin Harley		Overall	1200m	(0:12.80)				

Scratched: Ghostwriter (#1), Bold Halo (#4), Sebring Girl (#10), Fighting Mad (#11)

Report Created: Fri 16 December 2022 19:54 GMT (Note: Timing is based on position data)

[] Ranking at each section and finish .:-..- No data available at this section

No data available at triis .

NA

SCN Saddle cloth number
DNF Did not finish
DNT Did not track





Horse/Jockey Name Final Rank 1 Fastest Section Time (Section) Top Speed [km/h] (Section) Race State Jolly Rupert 0:11.13 (400m) 66.4 (200m) Finished



Sunshine Coast QLD Professional

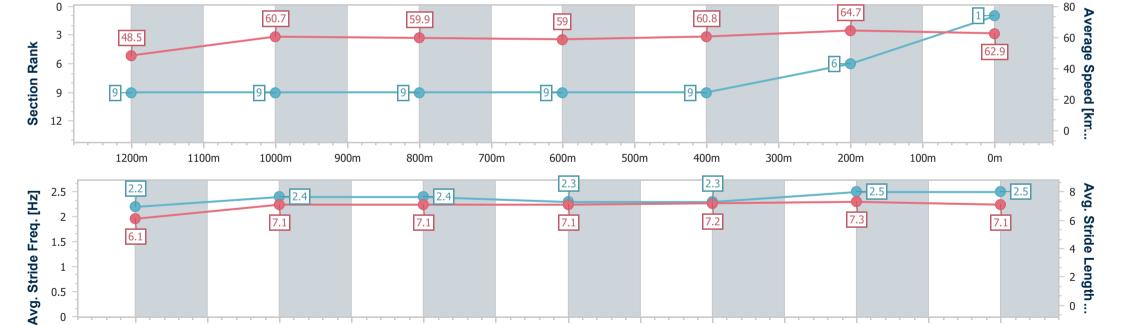
Race 5: KBL THOROUGHBREDS Class 2 Handicap - 1400m



16 December 2022 - 19:39

Track Rating: GOOD (4), Weather: Fine - (night racing), Rail Position: 8 METRES ENTIRE COURSE

Section	Overall	1200m	1000m	800m	600m	400m	200m
Section Times	1:25.48 [1] (0:14.83)	1:10.65 [9] (0:11.88)	0:58.77 [9] (0:12.06)	0:46.71 [9] (0:12.30)	0:34.41 [9] (0:11.83)	0:22.58 [9] (0:11.13)	0:11.45 [6] (0:11.45)
Average Speed [km/h]	48.5	60.7	59.9	59.0	60.8	64.7	62.9
Top Speed [km/h]	62.4	62.0	62.0	61.8	64.1	66.4	66.4
Avg. Dist. to Rail [m]	3.0	2.4	2.0	1.1	0.3	3.7	5.5
Avg. Stride Freq. [Hz]	2.2	2.4	2.4	2.3	2.3	2.5	2.5
Avg. Stride Length [m]	6.1	7.1	7.1	7.1	7.2	7.3	7.1



600m

500m

400m

300m

200m

Report Created: Fri 16 December 2022 19:54 GMT+10

1100m

1000m

900m

800m

700m

[] Ranking at each section and finish

-:--- No data available at this section

1200m

NA No data available



0m

100m

Page 3/11



Horse/Jockey Name Canny Be Better Final Rank 2 Fastest Section Time (Section) Top Speed [km/h] (Section) 65.1 (Overall) Race State Finished



Sunshine Coast QLD Professional

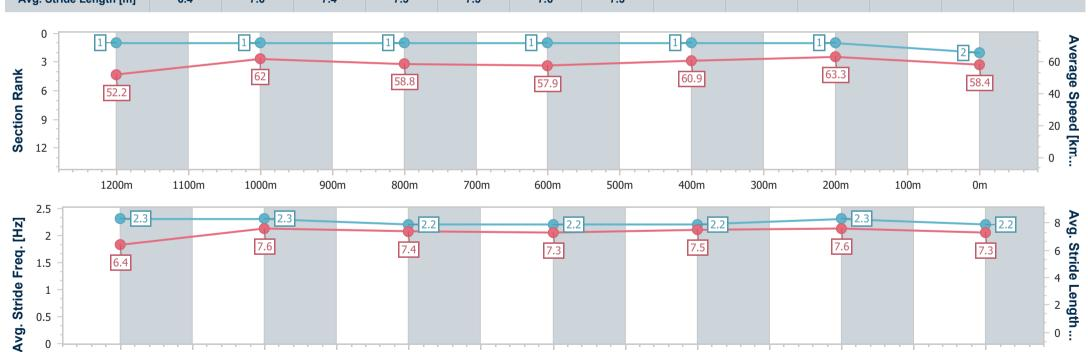
Race 5: KBL THOROUGHBREDS Class 2 Handicap - 1400m



16 December 2022 - 19:39

Track Rating: GOOD (4), Weather: Fine - (night racing), Rail Position: 8 METRES ENTIRE COURSE

Section	Overall	1200m	1000m	800m	600m	400m	200m	
Section Times	1:25.57 [2] (0:13.78)	1:11.79 [1] (0:11.63)	1:00.16 [1] (0:12.30)	0:47.86 [1] (0:12.43)	0:35.43 [1] (0:11.73)	0:23.70 [1] (0:11.36)	0:12.34 [1] (0:12.34)	
Average Speed [km/h]	52.2	62.0	58.8	57.9	60.9	63.3	58.4	
Top Speed [km/h]	65.1	64.5	61.4	59.1	63.5	64.4	61.4	
Avg. Dist. to Rail [m]	9.8	3.2	1.4	0.6	1.4	0.6	0.5	
Avg. Stride Freq. [Hz]	2.3	2.3	2.2	2.2	2.2	2.3	2.2	
Avg. Stride Length [m]	6.4	7.6	7.4	7.3	7.5	7.6	7.3	



600m

500m

400m

300m

200m

Report Created: Fri 16 December 2022 19:54 GMT+10

1100m

1000m

900m

800m

700m

[] Ranking at each section and finish

-:--- No data available at this section

1200m

NA No data available



0m

100m

Page 4/11



Horse/Jockey Name Gauntlet Final Rank 3 Fastest Section Time (Section) 0:11.20 (400m) Top Speed [km/h] (Section) 65.8 (400m) Race State Finished



Sunshine Coast QLD Professional

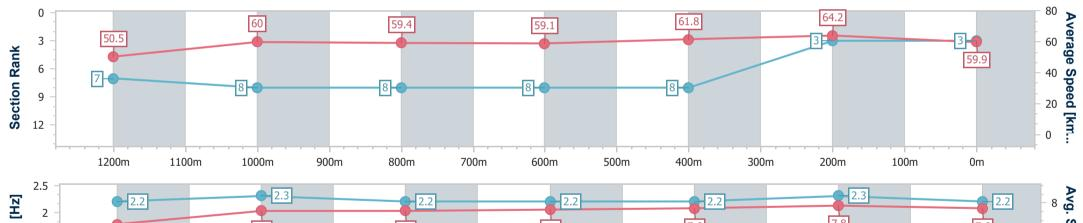
Race 5: KBL THOROUGHBREDS Class 2 Handicap - 1400m

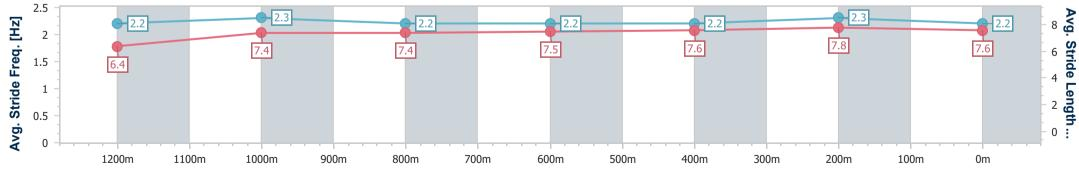


16 December 2022 - 19:39

Track Rating: GOOD (4), Weather: Fine - (night racing), Rail Position: 8 METRES ENTIRE COURSE

Section	Overall	1200m	1000m	800m	600m	400m	200m
Section Times	1:25.76 [3] (0:14.27)	1:11.49 [7] (0:11.99)	0:59.50 [8] (0:12.22)	0:47.28 [8] (0:12.32)	0:34.96 [8] (0:11.74)	0:23.22 [8] (0:11.20)	0:12.02 [3] (0:12.02)
Average Speed [km/h]	50.5	60.0	59.4	59.1	61.8	64.2	59.9
Top Speed [km/h]	62.5	60.8	60.1	60.6	63.5	65.8	62.5
Avg. Dist. to Rail [m]	4.2	3.2	2.9	2.0	1.3	3.5	3.5
Avg. Stride Freq. [Hz]	2.2	2.3	2.2	2.2	2.2	2.3	2.2
Avg. Stride Length [m]	6.4	7.4	7.4	7.5	7.6	7.8	7.6





Report Created: Fri 16 December 2022 19:54 GMT+10

[] Ranking at each section and finish

-:--- No data available at this section

NA No data available



Page 5/11



Horse/Jockey Name Enterprise Bella Final Rank 4 Fastest Section Time (Section) 0:11.18 (400m) Top Speed [km/h] (Section) 65.7 (400m) Race State Finished



Sunshine Coast QLD Professional

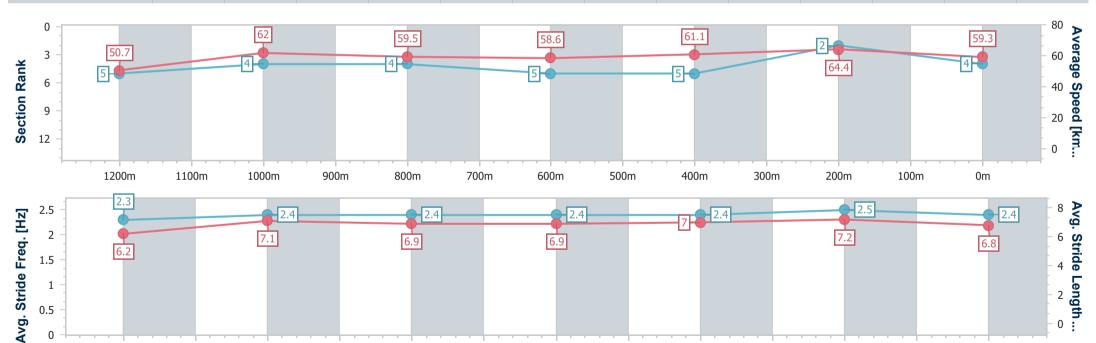
Race 5: KBL THOROUGHBREDS Class 2 Handicap - 1400m



16 December 2022 - 19:39

Track Rating: GOOD (4), Weather: Fine - (night racing), Rail Position: 8 METRES ENTIRE COURSE

Section	Overall	1200m	1000m	800m	600m	400m	200m
Section Times	1:25.80 [4] (0:14.21)	1:11.59 [5] (0:11.63)	0:59.96 [4] (0:12.21)	0:47.75 [4] (0:12.53)	0:35.22 [5] (0:11.90)	0:23.32 [5] (0:11.18)	0:12.14 [2] (0:12.14)
Average Speed [km/h]	50.7	62.0	59.5	58.6	61.1	64.4	59.3
Top Speed [km/h]	61.9	63.9	61.8	60.3	64.6	65.7	63.2
Avg. Dist. to Rail [m]	8.0	4.5	3.3	3.5	1.7	3.0	3.0
Avg. Stride Freq. [Hz]	2.3	2.4	2.4	2.4	2.4	2.5	2.4
Avg. Stride Length [m]	6.2	7.1	6.9	6.9	7.0	7.2	6.8



600m

500m

400m

300m

200m

Report Created: Fri 16 December 2022 19:54 GMT+10

1100m

1000m

900m

800m

700m

[] Ranking at each section and finish

-:--- No data available at this section

1200m

NA No data available



0m

100m



Horse/Jockey Name	I Ponder
Final Rank	5
Fastest Section Time (Section)	0:11.44 (400m)
Top Speed [km/h] (Section)	63.5 (400m)
Race State	Finished



Sunshine Coast QLD Professional

Race 5: KBL THOROUGHBREDS Class 2 Handicap - 1400m



16 December 2022 - 19:39

Track Rating: GOOD (4), Weather: Fine - (night racing), Rail Position: 8 METRES ENTIRE COURSE

Section	Overall	1200m	1000m	800m	600m	400m	200m						
Section Times	1:25.83 [5] (0:14.57)	1:11.26 [8] (0:11.68)	0:59.58 [7] (0:12.10)	0:47.48 [7] (0:12.36)	0:35.12 [7] (0:11.84)	0:23.28 [7] (0:11.44)	0:11.84 [7] (0:11.84)						
Average Speed [km/h]	49.5	61.7	59.8	58.5	60.9	63.0	60.8						
Top Speed [km/h]	62.7	63.1	60.1	59.9	63.0	63.5	62.7						
Avg. Dist. to Rail [m]	6.5	2.0	1.9	1.1	0.2	0.3	0.1						
Avg. Stride Freq. [Hz]	2.0	2.2	2.1	2.1	2.1	2.2	2.2						
Avg. Stride Length [m]	6.8	7.9	7.8	7.7	7.9	7.9	7.6						
0 3 6 9		7		7		7		7		7		5	- 40 peed Kill
1200m 2 1.5 6.8 1 0.5	1100m	1000m	900m	800m	700m	600m	500m	400m 2.1 7.9	300m	200m	100m	0m 2.2 7.6	8 8 6 6 4 Lengin

600m

500m

400m

300m

200m

Report Created: Fri 16 December 2022 19:54 GMT+10

1100m

1000m

900m

800m

700m

[] Ranking at each section and finish

-:--- No data available at this section

1200m

NA No data available



0m

100m



Horse/Jockey Name Vantan Express Final Rank 6 Fastest Section Time (Section) 0:11.57 (400m) Top Speed [km/h] (Section) 64.8 (1200m) Race State Finished



Sunshine Coast QLD Professional

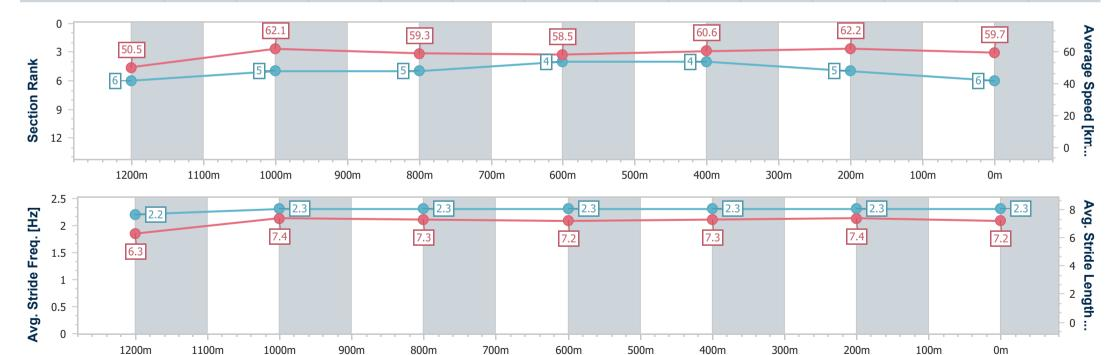
Race 5: KBL THOROUGHBREDS Class 2 Handicap - 1400m



16 December 2022 - 19:39

Track Rating: GOOD (4), Weather: Fine - (night racing), Rail Position: 8 METRES ENTIRE COURSE

Section	Overall	1200m	1000m	800m	600m	400m	200m	
Section	Overall	1200111	1000111	000111	000111	400111	200111	
Section Times	1:25.99 [6] (0:14.26)	1:11.73 [6] (0:11.60)	1:00.13 [5] (0:12.21)	0:47.92 [5] (0:12.38)	0:35.54 [4] (0:11.90)	0:23.64 [4] (0:11.57)	0:12.07 [5] (0:12.07)	
Average Speed [km/h]	50.5	62.1	59.3	58.5	60.6	62.2	59.7	
Top Speed [km/h]	62.8	64.8	59.9	59.8	62.5	62.8	61.5	
Avg. Dist. to Rail [m]	3.2	2.2	2.0	1.2	0.2	0.9	1.7	
Avg. Stride Freq. [Hz]	2.2	2.3	2.3	2.3	2.3	2.3	2.3	
Avg. Stride Length [m]	6.3	7.4	7.3	7.2	7.3	7.4	7.2	



Report Created: Fri 16 December 2022 19:54 GMT+10

[] Ranking at each section and finish

-:--- No data available at this section

NA No data available





Horse/Jockey Name Skilled Artist Final Rank 7 Fastest Section Time (Section) Top Speed [km/h] (Section) Race State Skilled Artist 6 63.8 (400m) Finished



Sunshine Coast QLD Professional

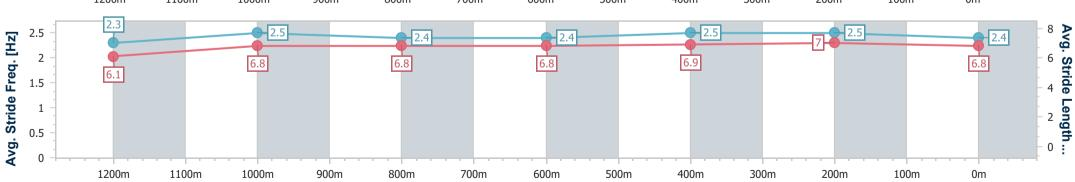
Race 5: KBL THOROUGHBREDS Class 2 Handicap - 1400m



16 December 2022 - 19:39

Track Rating: GOOD (4), Weather: Fine - (night racing), Rail Position: 8 METRES ENTIRE COURSE

									Position: 6 W	IEIKES ENIIKI	E COURSE		
Section	Overall	1200m	1000m	800m	600m	400m	200m						
Section Times	1:26.41 [7] (0:14.19)	1:12.22 [4] (0:11.94)	1:00.28 [6] (0:12.23)	0:48.05 [6] (0:12.36)	0:35.69 [6] (0:11.90)	0:23.79 [6] (0:11.46)	0:12.33 [8] (0:12.33)						
Average Speed [km/h]	50.8	60.2	59.3	58.6	60.6	62.9	58.4						
Top Speed [km/h]	61.5	61.4	60.4	60.9	62.2	63.8	62.0						
Avg. Dist. to Rail [m]	6.4	3.2	2.4	1.0	0.3	3.1	3.9						
Avg. Stride Freq. [Hz]	2.3	2.5	2.4	2.4	2.5	2.5	2.4						
Avg. Stride Length [m]	6.1	6.8	6.8	6.8	6.9	7.0	6.8						
0 3 4 4 50.8 50.8 50.8 12 -		60.2		59.3		58.6		60.6		62.9		7	- 60 - 40 - 20
1200m	1100m	1000m	900m	800m	700m	600m	500m	400m	300m	200m	100m	0m	



Report Created: Fri 16 December 2022 19:54 GMT+10

[] Ranking at each section and finish

-:--- No data available at this section

NA No data available





Horse/Jockey Name Danerock Final Rank Fastest Section Time (Section) Top Speed [km/h] (Section) Race State Danerock 8 0:11.64 (1200m) Finished



Sunshine Coast QLD Professional

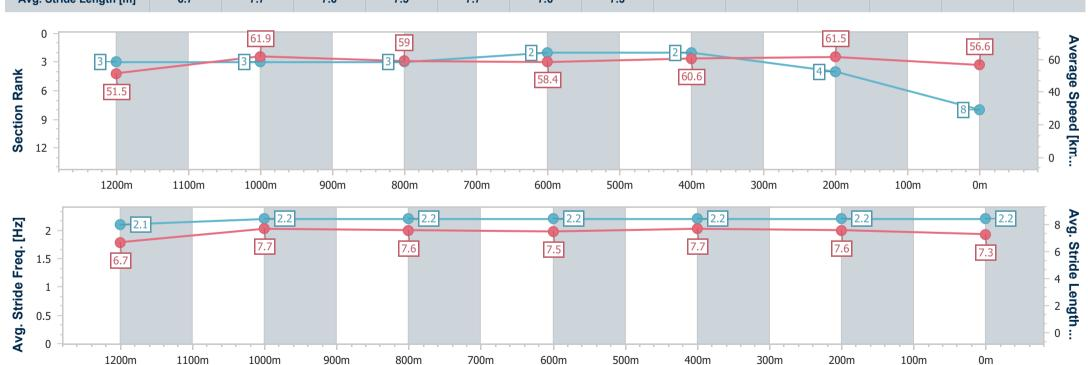
Race 5: KBL THOROUGHBREDS Class 2 Handicap - 1400m



16 December 2022 - 19:39

Track Rating: GOOD (4), Weather: Fine - (night racing), Rail Position: 8 METRES ENTIRE COURSE

Section	Overall	1200m	1000m	800m	600m	400m	200m
Section Times	1:26.52 [8] (0:14.00)	1:12.52 [3] (0:11.64)	1:00.88 [3] (0:12.25)	0:48.63 [3] (0:12.35)	0:36.28 [2] (0:11.85)	0:24.43 [2] (0:11.72)	0:12.71 [4] (0:12.71)
Average Speed [km/h]	51.5	61.9	59.0	58.4	60.6	61.5	56.6
Top Speed [km/h]	63.1	63.3	60.6	59.6	62.0	62.8	59.9
Avg. Dist. to Rail [m]	4.6	1.8	1.6	0.5	0.5	0.6	1.5
Avg. Stride Freq. [Hz]	2.1	2.2	2.2	2.2	2.2	2.2	2.2
Avg. Stride Length [m]	6.7	7.7	7.6	7.5	7.7	7.6	7.3



Report Created: Fri 16 December 2022 19:54 GMT+10

[] Ranking at each section and finish

-:--- No data available at this section

NA No data available





Horse/Jockey Name Street Fighter Final Rank 9 Fastest Section Time (Section) Top Speed [km/h] (Section) Race State Street Fighter 0:11.64 (1200m) Finished



Sunshine Coast QLD Professional

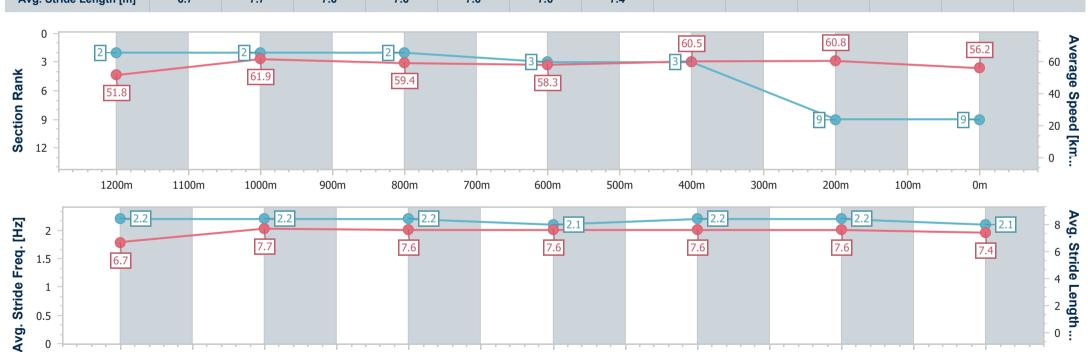
Race 5: KBL THOROUGHBREDS Class 2 Handicap - 1400m



16 December 2022 - 19:39

Track Rating: GOOD (4), Weather: Fine - (night racing), Rail Position: 8 METRES ENTIRE COURSE

Section	Overall	1200m	1000m	800m	600m	400m	200m
Section Times	1:26.93 [9]	1:13.02 [2]	1:01.38 [2]	0:49.15 [2]	0:36.63 [3]	0:24.65 [3]	0:12.80 [9]
	(0:13.91)	(0:11.64)	(0:12.23)	(0:12.52)	(0:11.98)	(0:11.85)	(0:12.80)
Average Speed [km/h]	51.8	61.9	59.4	58.3	60.5	60.8	56.2
Top Speed [km/h]	65.4	65.3	60.5	58.7	62.0	61.9	58.2
Avg. Dist. to Rail [m]	5.9	3.5	3.0	2.2	0.9	1.4	1.6
Avg. Stride Freq. [Hz]	2.2	2.2	2.2	2.1	2.2	2.2	2.1
Avg. Stride Length [m]	6.7	7.7	7.6	7.6	7.6	7.6	7.4



600m

500m

400m

300m

200m

Report Created: Fri 16 December 2022 19:54 GMT+10

1100m

1000m

900m

800m

700m

[] Ranking at each section and finish

-:--- No data available at this section

1200m

NA No data available



0m

100m