

Race 1: GIRLS DAY OUT 4 MARCH QTIS Two-Year-Old Maiden Plate - 1110m

01 February 2023 - 13:40



Track Rating: Soft 5, Weather: Overcast, Rail Position: +10m Entire Course

Section Field		5				Overall 1:05.33 (0:08.80)	1000m 0:56.53 (0:11.23)	800m 0:45.30 (0:11.63)	600m 0:33.67 (0:11.27)	400m 0:22.40 (0:10.84)	200m 0:11.56 (0:11.56)		Last 600m 0:33.67	
Rank	TAE	B Horse/Jockey	Barrier	Top Speed [km/h]	Fastest Section							Margin		Distance Travelled [m]
1	3	NAZORIAN	2	68.1	0:08.80	1:05.33 [1]	0:56.53 [1]	0:45.30 [1]	0:33.67 [1]	0:22.40 [1]	0:11.56 [1]	1:05.33	0:33.67	
		Jim Byrne		400m	Overall	(0:08.80)	(0:11.23)	(0:11.63)	(0:11.27)	(0:10.84)	(0:11.56)			
2	4	SMART RECOGNITION	7	68.3	0:09.13	1:05.35 [2]	0:56.22 [5]	0:44.90 [5]	0:33.37 [3]	0:22.10 [4]	0:11.16 [3]	0.13L	0:33.37	-1
		James Orman		200m	Overall	(0:09.13)	(0:11.32)	(0:11.53)	(0:11.27)	(0:10.94)	(0:11.16)			
3	2	DELARENTA	8	66.9	0:08.97	1:05.61 [3]	0:56.64 [3]	0:45.29 [3]	0:33.65 [4]	0:22.55 [2]	0:11.61 [2]	1.67L	0:33.65	+2
		Justin Huxtable		400m	Overall	(0:08.97)	(0:11.35)	(0:11.64)	(0:11.10)	(0:10.94)	(0:11.61)			
4	8	MIXED SPICE	4	67.2	0:08.80	1:05.93 [4]	0:57.13 [2]	0:45.82 [2]	0:34.20 [2]	0:22.85 [3]	0:11.84 [4]	3.53L	0:34.20	+5
		Michael Cahill		400m	Overall	(0:08.80)	(0:11.31)	(0:11.62)	(0:11.35)	(0:11.01)	(0:11.84)			
5	9	STILETTOS	5	67.6	0:09.08	1:06.18 [5]	0:57.10 [4]	0:45.87 [4]	0:34.26 [5]	0:22.99 [5]	0:12.02 [5]	4.97L	0:34.26	-1
		Samantha Collett		400m	Overall	(0:09.08)	(0:11.23)	(0:11.61)	(0:11.27)	(0:10.97)	(0:12.02)			
6	1	CLUBHOUSE	9	67.5	0:09.32	1:06.26 [6]	0:56.94 [6]	0:45.71 [6]	0:34.20 [6]	0:22.95 [6]	0:12.03 [6]	5.5L	0:34.20	+0
		Kyle Wilson-Taylor		400m	Overall	(0:09.32)	(0:11.23)	(0:11.51)	(0:11.25)	(0:10.92)	(0:12.03)			

Scratched: Glass Of Rose (#5), Mishani Metallic (#7), Torque About Magic (#10), Mishani Ambitious (#6)







Horse/Jockey Name	Nazorian
Final Rank	1
Fastest Section Time (Section)	0:08.80 (Overall)
Top Speed [km/h] (Section)	68.1 (400m)
Race State	Finished



Race 1: GIRLS DAY OUT 4 MARCH QTIS Two-Year-Old Maiden Plate - 1110m

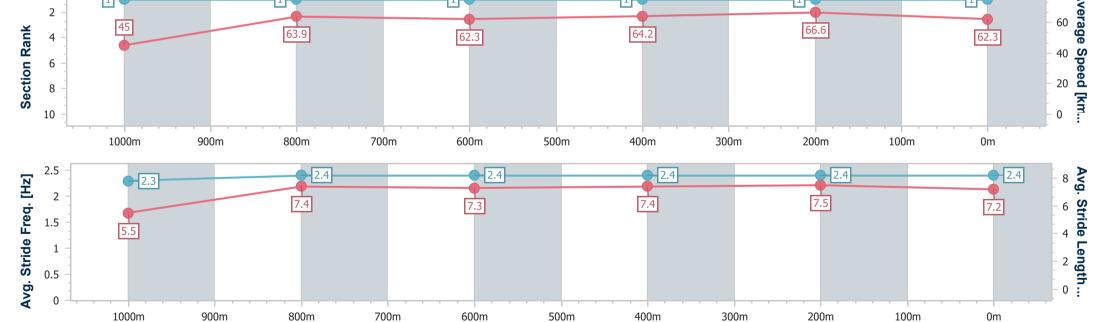


01 February 2023 - 13:40

BRISBANE

Track Rating: Soft 5, Weather: Overcast, Rail Position: +10m Entire RACINGCLUB
Course

Section	Overall	1000m	800m	600m	400m	200m					
Section Times	1:05.33 [1] (0:08.80)	0:56.53 [1] (0:11.23)	0:45.30 [1] (0:11.63)	0:33.67 [1] (0:11.27)	0:22.40 [1] (0:10.84)	0:11.56 [1] (0:11.56)					
Average Speed [km/h]	45.0	63.9	62.3	64.2	66.6	62.3					
Top Speed [km/h]	63.7	64.6	63.1	65.3	68.1	65.8					
Avg. Dist. to Rail [m]	1.0	1.4	1.3	1.1	1.1	1.7					
Avg. Stride Freq. [Hz]	2.3	2.4	2.4	2.4	2.4	2.4					
Avg. Stride Length [m]	5.5	7.4	7.3	7.4	7.5	7.2					
1		1			1		1		1	1	- 8



500m

400m

300m

Report Created: Wed 1 February 2023 13:49 GMT+10

800m

700m

600m

[] Ranking at each section and finish

No data available at this section -:----

No data available NA



0m

Page 2/7

100m



Horse/Jockey Name	Smart Recognition
Final Rank	2
Fastest Section Time (Section)	0:09.13 (Overall)
Top Speed [km/h] (Section)	68.3 (200m)
Race State	Finished



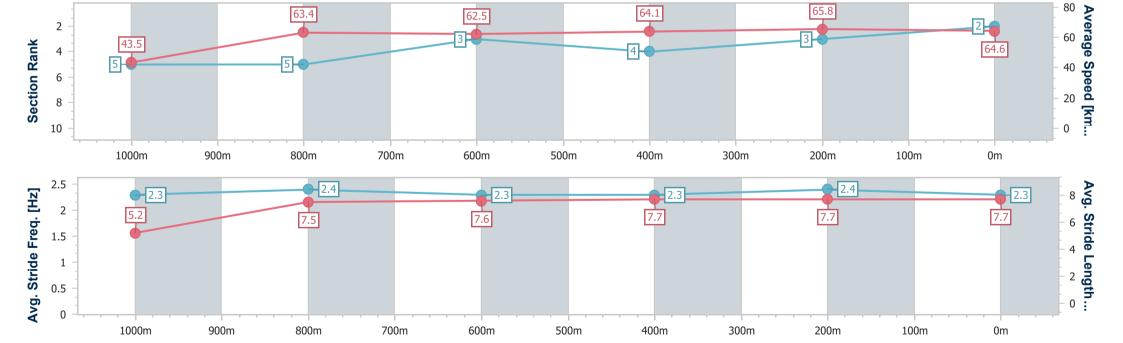
Race 1: GIRLS DAY OUT 4 MARCH QTIS Two-Year-Old Maiden Plate - 1110m

01 February 2023 - 13:40

BRISBANE

Track Rating: Soft 5, Weather: Overcast, Rail Position: +10m Entire RACINGCLUB
Course

Section	Overall	1000m	800m	600m	400m	200m
Section Times	1:05.35 [2] (0:09.13)	0:56.22 [5] (0:11.32)	0:44.90 [5] (0:11.53)	0:33.37 [3] (0:11.27)	0:22.10 [4] (0:10.94)	0:11.16 [3] (0:11.16)
Average Speed [km/h]	43.5	63.4	62.5	64.1	65.8	64.6
Top Speed [km/h]	63.6	65.0	64.2	64.8	67.9	68.3
Avg. Dist. to Rail [m]	3.0	0.3	0.2	0.3	1.0	0.5
Avg. Stride Freq. [Hz]	2.3	2.4	2.3	2.3	2.4	2.3
Avg. Stride Length [m]	5.2	7.5	7.6	7.7	7.7	7.7



Report Created: Wed 1 February 2023 13:49 GMT+10

[] Ranking at each section and finish

-:--- No data available at this section

NA No data available



Page 3/7



Horse/Jockey Name	Delarenta
Final Rank	3
Fastest Section Time (Section)	0:08.97 (Overall)
Top Speed [km/h] (Section)	66.9 (400m)
Race State	Finished



Race 1: GIRLS DAY OUT 4 MARCH QTIS Two-Year-Old Maiden Plate - 1110m

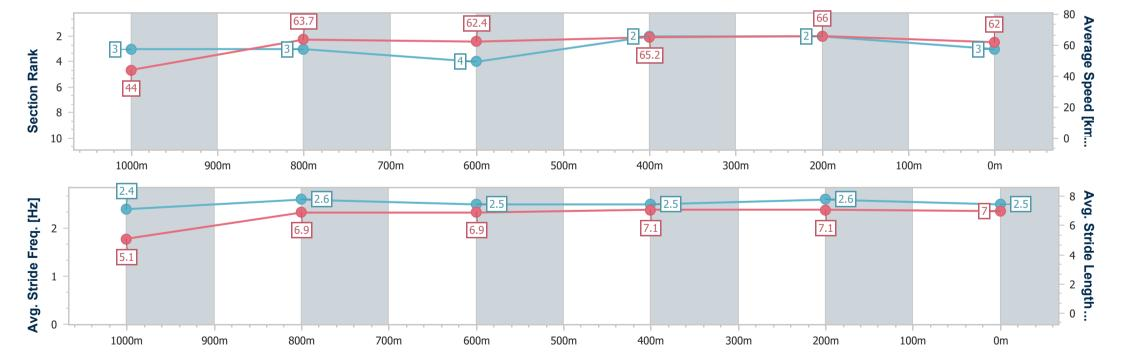


01 February 2023 - 13:40

BRISBANE

Track Rating: Soft 5, Weather: Overcast, Rail Position: +10m Entire RACINGCLUB
Course

Section	Overall	1000m	800m	600m	400m	200m
Section Times	1:05.61 [3] (0:08.97)	0:56.64 [3] (0:11.35)	0:45.29 [3] (0:11.64)	0:33.65 [4] (0:11.10)	0:22.55 [2] (0:10.94)	0:11.61 [2] (0:11.61)
Average Speed [km/h]	44.0	63.7	62.4	65.2	66.0	62.0
Top Speed [km/h]	62.5	65.6	63.4	66.5	66.9	66.3
Avg. Dist. to Rail [m]	4.9	1.5	1.8	0.8	3.0	4.1
Avg. Stride Freq. [Hz]	2.4	2.6	2.5	2.5	2.6	2.5
Avg. Stride Length [m]	5.1	6.9	6.9	7.1	7.1	7.0



Report Created: Wed 1 February 2023 13:49 GMT+10

[] Ranking at each section and finish

-:--- No data available at this section

NA No data available



Page 4/7



Horse/Jockey Name	Mixed Spice
Final Rank	4
Fastest Section Time (Section)	0:08.80 (Overall)
Top Speed [km/h] (Section)	67.2 (400m)
Race State	Finished



Race 1: GIRLS DAY OUT 4 MARCH QTIS Two-Year-Old Maiden Plate - 1110m

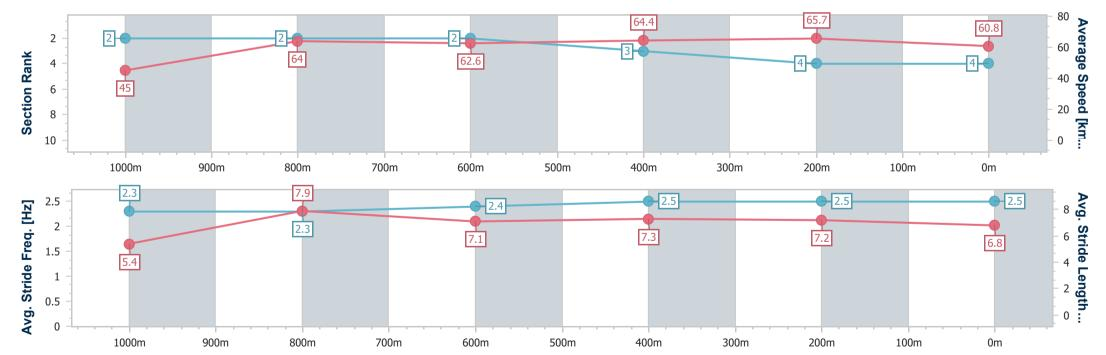


01 February 2023 - 13:40

BRISBANE

Track Rating: Soft 5, Weather: Overcast, Rail Position: +10m Entire RACINGCLUB
Course

	Section	Overall	1000m	800m	600m	400m	200m
	Section Times	1:05.93 [4] (0:08.80)	0:57.13 [2] (0:11.31)	0:45.82 [2] (0:11.62)	0:34.20 [2] (0:11.35)	0:22.85 [3] (0:11.01)	0:11.84 [4] (0:11.84)
	Average Speed [km/h]	45.0	64.0	62.6	64.4	65.7	60.8
	Top Speed [km/h]	63.0	65.3	64.0	65.1	67.2	65.4
	Avg. Dist. to Rail [m]	3.0	1.6	2.1	2.7	2.8	1.5
	Avg. Stride Freq. [Hz]	2.3	2.3	2.4	2.5	2.5	2.5
	Avg. Stride Length [m]	5.4	7.9	7.1	7.3	7.2	6.8



Report Created: Wed 1 February 2023 13:49 GMT+10

[] Ranking at each section and finish

-:--- No data available at this section

NA No data available



Page 5/7



Horse/Jockey Name	Stilettos
Final Rank	5
Fastest Section Time (Section)	0:09.08 (Overall)
Top Speed [km/h] (Section)	67.6 (400m)
Pace State	Finished



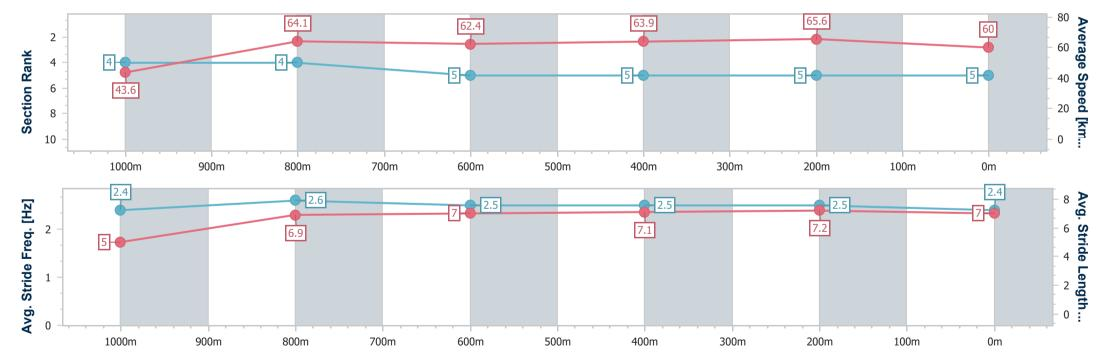
Race 1: GIRLS DAY OUT 4 MARCH QTIS Two-Year-Old Maiden Plate - 1110m

01 February 2023 - 13:40

BRISBANE

Track Rating: Soft 5, Weather: Overcast, Rail Position: +10m Entire RACINGCLUB
Course

Section	Overall	1000m	800m	600m	400m	200m
Section Times	1:06.18 [5] (0:09.08)	0:57.10 [4] (0:11.23)	0:45.87 [4] (0:11.61)	0:34.26 [5] (0:11.27)	0:22.99 [5] (0:10.97)	0:12.02 [5] (0:12.02)
Average Speed [km/h]	43.6	64.1	62.4	63.9	65.6	60.0
Top Speed [km/h]	65.1	65.7	63.5	65.8	67.6	63.2
Avg. Dist. to Rail [m]	2.2	0.5	1.0	0.6	0.9	3.3
Avg. Stride Freq. [Hz]	2.4	2.6	2.5	2.5	2.5	2.4
Avg. Stride Length [m]	5.0	6.9	7.0	7.1	7.2	7.0



Report Created: Wed 1 February 2023 13:49 GMT+10

[] Ranking at each section and finish

-:--- No data available at this section

NA No data available



Page 6/7



Horse/Jockey Name	Clubhouse
Final Rank	6
Fastest Section Time (Section)	0:09.32 (Overall)
Top Speed [km/h] (Section)	67.5 (400m)
Pace State	Finished

800m



Doomben QLD Professional

Race 1: GIRLS DAY OUT 4 MARCH QTIS Two-Year-Old Maiden Plate - 1110m

01 February 2023 - 13:40

BRISBANE

Track Rating: Soft 5, Weather: Overcast, Rail Position: +10m Entire RACINGCLUB

									Course			
Section	Overall	1000m	800m	600m	400m	200m						
Section Times	1:06.26 [6] (0:09.32)	0:56.94 [6] (0:11.23)	0:45.71 [6] (0:11.51)	0:34.20 [6] (0:11.25)	0:22.95 [6] (0:10.92)	0:12.03 [6] (0:12.03)						
verage Speed [km/h]	42.5	64.4	62.7	64.0	65.9	59.9						
Top Speed [km/h]	64.7	65.7	63.7	65.4	67.5	65.2	·					
vg. Dist. to Rail [m]	4.6	0.9	0.4	0.2	0.5	2.5						
vg. Stride Freq. [Hz]	2.2	2.3	2.2	2.3	2.4	2.3	'		·			
/g. Stride Length [m]	5.4	7.7	7.8	7.7	7.6	7.2						
												- 8
2 - 4 - 6 - 8 - 10 -		64			62.7		64		6		59.9	- 60 - 40 - 20 - 0
1000m	900m	800	m :	700m	600m	500m	400m	300m	200m	100m	0m	
2.5 - 2.2 2 - 1.5 - 5.4 1 - 0.5 -		7	2.3		2.2		7.7		7.6		7.2	

500m

400m

300m

200m



900m

Ranking at each section and finish []

No data available at this section -:----

No data available

1000m

NA

700m

600m



0m

100m