

Race 5: Kollosche Maiden Plate - 1540m

29 July 2023 - 14:41



#### Track Rating: Synthetic, Weather: Fine, Rail Position: True

| Section<br>Field |    | S                     |         |                     |                    | Overall<br>1:33.88<br>(0:10.29) | 1400m<br>1:23.59<br>(0:11.57) | 1200m<br>1:12.02<br>(0:11.09) | 1000m<br>1:00.93<br>(0:11.33) | 800m<br>0:49.60<br>(0:11.44) | 600m<br>0:38.16<br>(0:12.13) | 400m<br>0:26.03<br>(0:13.11) | Last 600m<br>0:38.16 |                           |
|------------------|----|-----------------------|---------|---------------------|--------------------|---------------------------------|-------------------------------|-------------------------------|-------------------------------|------------------------------|------------------------------|------------------------------|----------------------|---------------------------|
| Rank             | TA | 3 Horse/Jockey        | Barrier | Top Speed<br>[km/h] | Fastest<br>Section |                                 |                               |                               |                               |                              |                              |                              |                      | Distance<br>Travelled [m] |
| 1                | 1  | <b>BLUSHING LUCAS</b> | 3       | 64.1                | 0:10.44            | 1:33.88 [1]                     | 1:23.44 [5]                   | 1:11.89 [5]                   | 1:00.40 [7]                   | 0:48.92 [7]                  | 0:37.06 [7]                  | 0:25.15 [4]                  | 0:37.06              |                           |
|                  |    | Noriyuki Masuda       |         | 1000m               | Overall            | (0:10.44)                       | (0:11.55)                     | (0:11.49)                     | (0:11.48)                     | (0:11.86)                    | (0:11.91)                    | (0:12.23)                    |                      |                           |
| 2                | 9  | SAXON BRAVE           | 1       | 65.7                | 0:10.64            | 1:34.29 [2]                     | 1:23.65 [6]                   | 1:12.02 [6]                   | 1:00.89 [5]                   | 0:49.34 [6]                  | 0:37.56 [5]                  | 0:25.43 [5]                  | 0:37.56              | +4                        |
|                  |    | Nozi Tomizawa         |         | 1200m               | Overall            | (0:10.64)                       | (0:11.63)                     | (0:11.13)                     | (0:11.55)                     | (0:11.78)                    | (0:12.13)                    | (0:12.67)                    |                      |                           |
| 3                | 5  | KURABENII             | 5       | 65.7                | 0:10.43            | 1:34.99 [3]                     | 1:24.56 [4]                   | 1:13.13 [1]                   | 1:02.04 [1]                   | 0:50.71 [1]                  | 0:39.27 [1]                  | 0:27.14 [1]                  | 0:39.27              | +1                        |
|                  |    | Jai Williams          |         | 1200m               | Overall            | (0:10.43)                       | (0:11.43)                     | (0:11.09)                     | (0:11.33)                     | (0:11.44)                    | (0:12.13)                    | (0:13.24)                    |                      |                           |
| 4                | 10 | VAN D'ORO             | 10      | 65.6                | 0:10.38            | 1:35.09 [4]                     | 1:24.71 [3]                   | 1:13.13 [4]                   | 1:01.97 [3]                   | 0:50.49 [2]                  | 0:38.73 [2]                  | 0:26.69 [2]                  | 0:38.73              | +10                       |
|                  |    | Tiffani Brooker       |         | 1200m               | Overall            | (0:10.38)                       | (0:11.58)                     | (0:11.16)                     | (0:11.48)                     | (0:11.76)                    | (0:12.04)                    | (0:12.98)                    |                      |                           |
| 5                | 7  | THE WELLIAN           | 11      | 66.3                | 0:10.79            | 1:35.19 [5]                     | 1:24.40 [7]                   | 1:12.80 [7]                   | 1:01.78 [6]                   | 0:50.32 [5]                  | 0:38.45 [6]                  | 0:26.22 [7]                  | 0:38.45              | +14                       |
|                  |    | Micheal Hellyer       |         | 1200m               | Overall            | (0:10.79)                       | (0:11.60)                     | (0:11.02)                     | (0:11.46)                     | (0:11.87)                    | (0:12.23)                    | (0:12.99)                    |                      |                           |
| 6                | 4  | IN CLOSE REACH        | 9       | 65.2                | 0:10.29            | 1:35.88 [6]                     | 1:25.59 [1]                   | 1:13.97 [2]                   | 1:02.77 [2]                   | 0:51.15 [3]                  | 0:39.34 [3]                  | 0:27.20 [3]                  | 0:39.34              | +9                        |
|                  |    | Michael Cahill        |         | 1200m               | Overall            | (0:10.29)                       | (0:11.62)                     | (0:11.20)                     | (0:11.62)                     | (0:11.81)                    | (0:12.14)                    | (0:13.02)                    |                      |                           |
| 7                | 2  | DOUBLE QUICK          | 4       | 65.4                | 0:10.35            | 1:35.94 [7]                     | 1:25.59 [2]                   | 1:14.02 [3]                   | 1:02.68 [4]                   | 0:51.12 [4]                  | 0:39.33 [4]                  | 0:27.05 [6]                  | 0:39.33              | +3                        |
|                  |    | Dan McGillivray       |         | 1200m               | Overall            | (0:10.35)                       | (0:11.57)                     | (0:11.34)                     | (0:11.56)                     | (0:11.79)                    | (0:12.28)                    | (0:13.20)                    |                      |                           |
| 8                | 11 | WHEN DOVES FLY        | 7       | 65.1                | 0:10.85            | 1:36.03 [8]                     | 1:25.18 [8]                   | 1:13.19 [8]                   | 1:01.75 [9]                   | 0:50.45 [9]                  | 0:38.84 [9]                  | 0:26.68 [8]                  | 0:38.84              | +8                        |
|                  |    | Casey Waddell         |         | 1000m               | Overall            | (0:10.85)                       | (0:11.99)                     | (0:11.44)                     | (0:11.30)                     | (0:11.61)                    | (0:12.16)                    | (0:12.93)                    |                      |                           |
| 9                | 8  | FRENCH MINER          | 2       | 64.4                | 0:10.86            | 1:36.57 [9]                     | 1:25.71 [9]                   | 1:13.60 [9]                   | 1:02.18 [10]                  | 0:50.66 [10]                 | 0:38.80 [10]                 | 0:26.66 [10]                 | 0:38.80              | +14                       |
|                  |    | Andrew Spinks         |         | 1200m               | Overall            | (0:10.86)                       | (0:12.11)                     | (0:11.42)                     | (0:11.52)                     | (0:11.86)                    | (0:12.14)                    | (0:12.91)                    |                      |                           |
| 10               | 6  | PASSING OUT           | 8       | 65.8                | 0:11.17            | 1:37.16 [10]                    | 1:25.99 [10]                  | 1:14.15 [10]                  | 1:02.93 [8]                   | 0:51.65 [8]                  | 0:40.00 [8]                  | 0:27.60 [9]                  | 0:40.00              | +9                        |
|                  |    | Anthony Allen         |         | 1200m               | Overall            | (0:11.17)                       | (0:11.84)                     | (0:11.22)                     | (0:11.28)                     | (0:11.65)                    | (0:12.40)                    | (0:13.36)                    |                      |                           |

Scratched: He's A Hotfoot (#3)

Report Created: Sat 29 July 2023 15:00 GMT+10 (Note: Timing is based on position data)

[] Ranking at each section and finish

-:--.- No data available at this section

NA No data available

SCN Saddle cloth number

**DNF** Did not finish

**DNT** Did not track



Page 1/12



Race 5: Kollosche Maiden Plate - 1540m

29 July 2023 - 14:41



## Track Rating: Synthetic, Weather: Fine, Rail Position: True

| Secti<br>Field |    | s                     |         |                     |                    | 200m<br>0:12.92<br>(0:12.92) |         |  |    | t 600m<br>38.16 |                           |
|----------------|----|-----------------------|---------|---------------------|--------------------|------------------------------|---------|--|----|-----------------|---------------------------|
| Rank           | TA | B Horse/Jockey        | Barrier | Top Speed<br>[km/h] | Fastest<br>Section |                              | Margin  |  |    |                 | Distance<br>Travelled [m] |
| 1              | 1  | <b>BLUSHING LUCAS</b> | 3       | 64.1                | 0:10.44            | 0:12.92 [1]                  | 1:33.88 |  | 0: | 37.06           |                           |
|                |    | Noriyuki Masuda       |         | 1000m               | Overall            | (0:12.92)                    |         |  |    |                 |                           |
| 2              | 9  | SAXON BRAVE           | 1       | 65.7                | 0:10.64            | 0:12.76 [4]                  | 2.3L    |  | 0: | 37.56           | +4                        |
|                |    | Nozi Tomizawa         |         | 1200m               | Overall            | (0:12.76)                    |         |  |    |                 |                           |
| 3              | 5  | KURABENII             | 5       | 65.7                | 0:10.43            | 0:13.90 [2]                  | 6.3L    |  | 0: | 39.27           | +1                        |
|                |    | Jai Williams          |         | 1200m               | Overall            | (0:13.90)                    |         |  |    |                 |                           |
| 4              | 10 | VAN D'ORO             | 10      | 65.6                | 0:10.38            | 0:13.71 [3]                  | 6.8L    |  | 0: | 38.73           | +10                       |
|                |    | Tiffani Brooker       |         | 1200m               | Overall            | (0:13.71)                    |         |  |    |                 |                           |
| 5              | 7  | THE WELLIAN           | 11      | 66.3                | 0:10.79            | 0:13.23 [6]                  | 7.3L    |  | 0: | 38.45           | +14                       |
|                |    | Micheal Hellyer       |         | 1200m               | Overall            | (0:13.23)                    |         |  |    |                 |                           |
| 6              | 4  | IN CLOSE REACH        | 9       | 65.2                | 0:10.29            | 0:14.18 [5]                  | 11.3L   |  | 0: | 39.34           | +9                        |
|                |    | Michael Cahill        |         | 1200m               | Overall            | (0:14.18)                    |         |  |    |                 |                           |
| 7              | 2  | DOUBLE QUICK          | 4       | 65.4                | 0:10.35            | 0:13.85 [7]                  | 11.5L   |  | 0: | 39.33           | +3                        |
|                |    | Dan McGillivray       |         | 1200m               | Overall            | (0:13.85)                    |         |  |    |                 |                           |
| 8              | 11 | WHEN DOVES FLY        | 7       | 65.1                | 0:10.85            | 0:13.75 [8]                  | 12L     |  | 0: | 38.84           | +8                        |
|                |    | Casey Waddell         |         | 1000m               | Overall            | (0:13.75)                    |         |  |    |                 |                           |
| 9              | 8  | FRENCH MINER          | 2       | 64.4                | 0:10.86            | 0:13.75 [9]                  | 15L     |  | 0: | 38.80           | +14                       |
|                |    | Andrew Spinks         |         | 1200m               | Overall            | (0:13.75)                    |         |  |    |                 |                           |
| 10             | 6  | PASSING OUT           | 8       | 65.8                | 0:11.17            | 0:14.24 [10]                 | 18.3L   |  | 0: | 40.00           | +9                        |
|                |    | Anthony Allen         |         | 1200m               | Overall            | (0:14.24)                    |         |  |    |                 |                           |

Scratched: He's A Hotfoot (#3)

Report Created: Sat 29 July 2023 15:00 GMT+10 (Note: Timing is based on position data)

- [] Ranking at each section and finish
- -:--- No data available at this section

NA No data available

SCNSaddle cloth numberDNFDid not finish

**DNT** Did not track



Page 2/12

| Horse/Jockey    |
|-----------------|
| Final Rank      |
| Fastest Section |
| Top Speed [k    |
| Race State      |

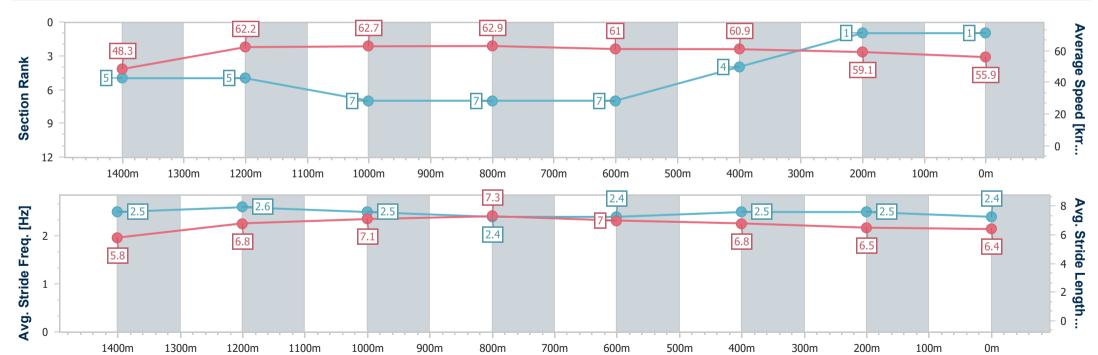
| orse/Jockey Name             | Blushing Lucas    |
|------------------------------|-------------------|
| nal Rank                     | 1                 |
| stest Section Time (Section) | 0:10.44 (Overall) |
| op Speed [km/h] (Section)    | 64.1 (1000m)      |
| ace State                    | Finished          |

Race 5: Kollosche Maiden Plate - 1540m



29 July 2023 - 14:41 Track Rating: Synthetic, Weather: Fine, Rail Position: True

| Section                | Overall                  | 1400m                    | 1200m                    | 1000m                    | 800m                     | 600m                     | 400m                     | 200m                     |
|------------------------|--------------------------|--------------------------|--------------------------|--------------------------|--------------------------|--------------------------|--------------------------|--------------------------|
| Section Times          | 1:33.88 [1]<br>(0:10.44) | 1:23.44 [5]<br>(0:11.55) | 1:11.89 [5]<br>(0:11.49) | 1:00.40 [7]<br>(0:11.48) | 0:48.92 [7]<br>(0:11.86) | 0:37.06 [7]<br>(0:11.91) | 0:25.15 [4]<br>(0:12.23) | 0:12.92 [1]<br>(0:12.92) |
| Average Speed [km/h]   | 48.3                     | 62.2                     | 62.7                     | 62.9                     | 61.0                     | 60.9                     | 59.1                     | 55.9                     |
| Top Speed [km/h]       | 62.3                     | 62.7                     | 63.6                     | 64.1                     | 62.8                     | 61.5                     | 60.0                     | 57.8                     |
| Avg. Dist. to Rail [m] | 3.0                      | 0.3                      | 0.3                      | 0.5                      | 1.2                      | 1.5                      | 1.1                      | 0.9                      |
| Avg. Stride Freq. [Hz] | 2.5                      | 2.6                      | 2.5                      | 2.4                      | 2.4                      | 2.5                      | 2.5                      | 2.4                      |
| Avg. Stride Length [m] | 5.8                      | 6.8                      | 7.1                      | 7.3                      | 7.0                      | 6.8                      | 6.5                      | 6.4                      |



Report Created: Sat 29 July 2023 15:00 GMT+10

[] Ranking at each section and finish

-:--- No data available at this section

NA No data available



Page 3/12

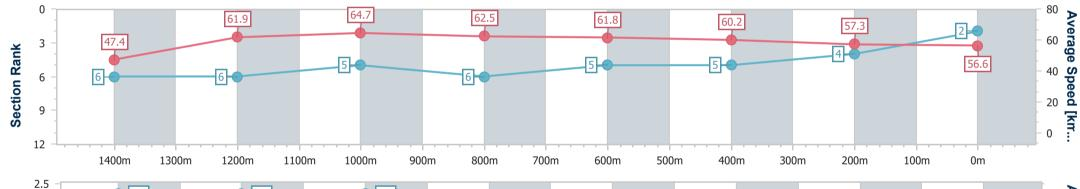
| Horse/Jockey Name              | Saxon Brave       |
|--------------------------------|-------------------|
| Final Rank                     | 2                 |
| Fastest Section Time (Section) | 0:10.64 (Overall) |
| Top Speed [km/h] (Section)     | 65.7 (1200m)      |
| Race State                     | Finished          |

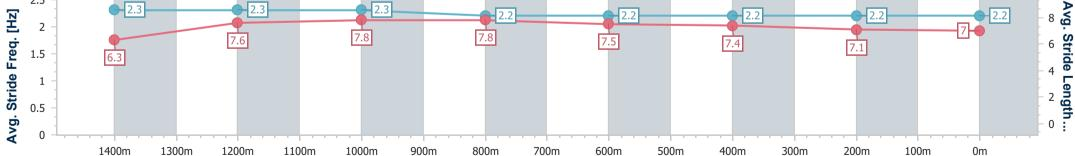
Race 5: Kollosche Maiden Plate - 1540m



29 July 2023 - 14:41 Track Rating: Synthetic, Weather: Fine, Rail Position: True

| Section                | Overall                  | 1400m                    | 1200m                    | 1000m                    | 800m                     | 600m                     | 400m                     | 200m                     |  |  |  |
|------------------------|--------------------------|--------------------------|--------------------------|--------------------------|--------------------------|--------------------------|--------------------------|--------------------------|--|--|--|
| Section Times          | 1:34.29 [2]<br>(0:10.64) | 1:23.65 [6]<br>(0:11.63) | 1:12.02 [6]<br>(0:11.13) | 1:00.89 [5]<br>(0:11.55) | 0:49.34 [6]<br>(0:11.78) | 0:37.56 [5]<br>(0:12.13) | 0:25.43 [5]<br>(0:12.67) | 0:12.76 [4]<br>(0:12.76) |  |  |  |
| Average Speed [km/h]   | 47.4                     | 61.9                     | 64.7                     | 62.5                     | 61.8                     | 60.2                     | 57.3                     | 56.6                     |  |  |  |
| Top Speed [km/h]       | 61.3                     | 63.3                     | 65.7                     | 64.2                     | 62.3                     | 61.7                     | 59.3                     | 57.2                     |  |  |  |
| Avg. Dist. to Rail [m] | 1.6                      | 0.3                      | 1.2                      | 1.1                      | 1.9                      | 2.9                      | 4.8                      | 4.2                      |  |  |  |
| Avg. Stride Freq. [Hz] | 2.3                      | 2.3                      | 2.3                      | 2.2                      | 2.2                      | 2.2                      | 2.2                      | 2.2                      |  |  |  |
| Avg. Stride Length [m] | 6.3                      | 7.6                      | 7.8                      | 7.8                      | 7.5                      | 7.4                      | 7.1                      | 7.0                      |  |  |  |





Report Created: Sat 29 July 2023 15:00 GMT+10

[] Ranking at each section and finish

-:--- No data available at this section

**NA** No data available



Page 4/12

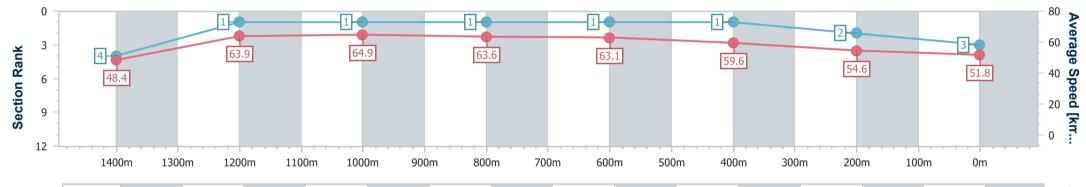
| Horse/Jockey Name              | Kurabenii         |
|--------------------------------|-------------------|
| Final Rank                     | 3                 |
| Fastest Section Time (Section) | 0:10.43 (Overall) |
| Top Speed [km/h] (Section)     | 65.7 (1200m)      |
| Race State                     | Finished          |

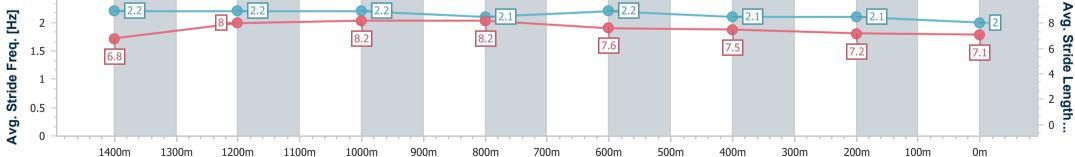
Race 5: Kollosche Maiden Plate - 1540m



29 July 2023 - 14:41 Track Rating: Synthetic, Weather: Fine, Rail Position: True

| Section                | Overall                  | 1400m                    | 1200m                    | 1000m                    | 800m                     | 600m                     | 400m                     | 200m                     |  |  |
|------------------------|--------------------------|--------------------------|--------------------------|--------------------------|--------------------------|--------------------------|--------------------------|--------------------------|--|--|
| Section Times          | 1:34.99 [3]<br>(0:10.43) | 1:24.56 [4]<br>(0:11.43) | 1:13.13 [1]<br>(0:11.09) | 1:02.04 [1]<br>(0:11.33) | 0:50.71 [1]<br>(0:11.44) | 0:39.27 [1]<br>(0:12.13) | 0:27.14 [1]<br>(0:13.24) | 0:13.90 [2]<br>(0:13.90) |  |  |
| Average Speed [km/h]   | 48.4                     | 63.9                     | 64.9                     | 63.6                     | 63.1                     | 59.6                     | 54.6                     | 51.8                     |  |  |
| Top Speed [km/h]       | 63.0                     | 65.2                     | 65.7                     | 64.5                     | 63.8                     | 62.3                     | 56.7                     | 53.2                     |  |  |
| Avg. Dist. to Rail [m] | 4.9                      | 1.8                      | 1.3                      | 0.2                      | 0.6                      | 0.8                      | 2.7                      | 1.8                      |  |  |
| Avg. Stride Freq. [Hz] | 2.2                      | 2.2                      | 2.2                      | 2.1                      | 2.2                      | 2.1                      | 2.1                      | 2.0                      |  |  |
| Avg. Stride Length [m] | 6.8                      | 8.0                      | 8.2                      | 8.2                      | 7.6                      | 7.5                      | 7.2                      | 7.1                      |  |  |





Report Created: Sat 29 July 2023 15:00 GMT+10

[] Ranking at each section and finish

-:--- No data available at this section

**NA** No data available



Page 5/12

| Horse/Jockey Name              | Van D'oro         |
|--------------------------------|-------------------|
| Final Rank                     | 4                 |
| Fastest Section Time (Section) | 0:10.38 (Overall) |
| Top Speed [km/h] (Section)     | 65.6 (1200m)      |
| Race State                     | Finished          |

## Aguis Park Gold Coast Poly QLD Professional

Race 5: Kollosche Maiden Plate - 1540m

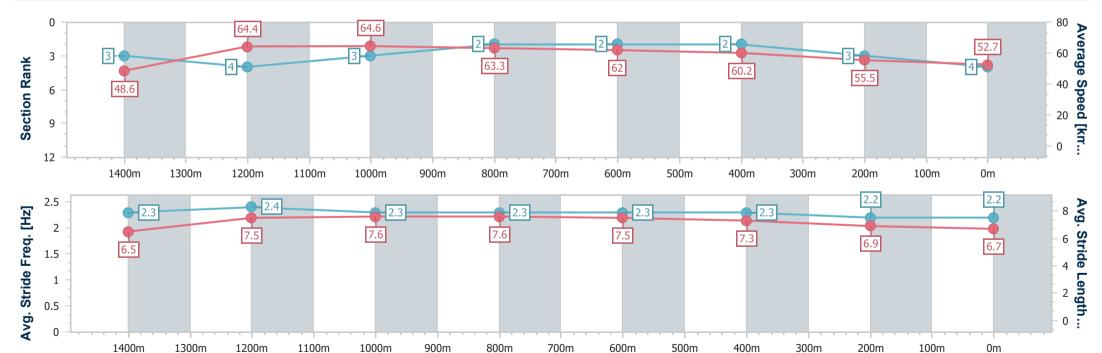


Page 6/12

data processed by

29 July 2023 - 14:41 Track Rating: Synthetic, Weather: Fine, Rail Position: True

| Section                | Overall                  | 1400m                    | 1200m                    | 1000m                    | 800m                     | 600m                     | 400m                     | 200m                     |  |
|------------------------|--------------------------|--------------------------|--------------------------|--------------------------|--------------------------|--------------------------|--------------------------|--------------------------|--|
| Section Times          | 1:35.09 [4]<br>(0:10.38) | 1:24.71 [3]<br>(0:11.58) | 1:13.13 [4]<br>(0:11.16) | 1:01.97 [3]<br>(0:11.48) | 0:50.49 [2]<br>(0:11.76) | 0:38.73 [2]<br>(0:12.04) | 0:26.69 [2]<br>(0:12.98) | 0:13.71 [3]<br>(0:13.71) |  |
| Average Speed [km/h]   | 48.6                     | 64.4                     | 64.6                     | 63.3                     | 62.0                     | 60.2                     | 55.5                     | 52.7                     |  |
| Top Speed [km/h]       | 63.2                     | 65.3                     | 65.6                     | 64.0                     | 62.8                     | 62.4                     | 57.7                     | 54.2                     |  |
| Avg. Dist. to Rail [m] | 8.3                      | 4.6                      | 4.9                      | 3.4                      | 2.4                      | 1.4                      | 1.9                      | 2.7                      |  |
| Avg. Stride Freq. [Hz] | 2.3                      | 2.4                      | 2.3                      | 2.3                      | 2.3                      | 2.3                      | 2.2                      | 2.2                      |  |
| Avg. Stride Length [m] | 6.5                      | 7.5                      | 7.6                      | 7.6                      | 7.5                      | 7.3                      | 6.9                      | 6.7                      |  |



Report Created: Sat 29 July 2023 15:00 GMT+10

Ranking at each section and finish []

No data available at this section  $\{a_i^*\}_{i=1,\dots,n-1}$ 

No data available NA

| Horse/Jockey Name              | The Wellian       |
|--------------------------------|-------------------|
| Final Rank                     | 5                 |
| Fastest Section Time (Section) | 0:10.79 (Overall) |
| Top Speed [km/h] (Section)     | 66.3 (1200m)      |
| Race State                     | Finished          |

Race 5: Kollosche Maiden Plate - 1540m

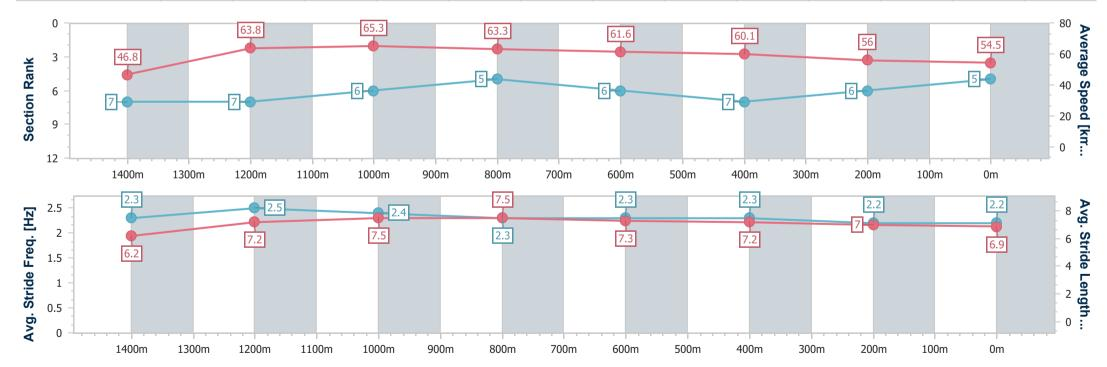


Page 7/12

data processed by

29 July 2023 - 14:41 Track Rating: Synthetic, Weather: Fine, Rail Position: True

| Section                | Overall                  | 1400m                    | 1200m                    | 1000m                    | 800m                     | 600m                     | 400m                     | 200m                     |  |  |  |
|------------------------|--------------------------|--------------------------|--------------------------|--------------------------|--------------------------|--------------------------|--------------------------|--------------------------|--|--|--|
| Section Times          | 1:35.19 [5]<br>(0:10.79) | 1:24.40 [7]<br>(0:11.60) | 1:12.80 [7]<br>(0:11.02) | 1:01.78 [6]<br>(0:11.46) | 0:50.32 [5]<br>(0:11.87) | 0:38.45 [6]<br>(0:12.23) | 0:26.22 [7]<br>(0:12.99) | 0:13.23 [6]<br>(0:13.23) |  |  |  |
| Average Speed [km/h]   | 46.8                     | 63.8                     | 65.3                     | 63.3                     | 61.6                     | 60.1                     | 56.0                     | 54.5                     |  |  |  |
| Top Speed [km/h]       | 62.3                     | 65.7                     | 66.3                     | 64.6                     | 63.0                     | 62.1                     | 58.1                     | 55.2                     |  |  |  |
| Avg. Dist. to Rail [m] | 8.7                      | 3.6                      | 2.4                      | 2.4                      | 3.1                      | 4.0                      | 5.2                      | 5.9                      |  |  |  |
| Avg. Stride Freq. [Hz] | 2.3                      | 2.5                      | 2.4                      | 2.3                      | 2.3                      | 2.3                      | 2.2                      | 2.2                      |  |  |  |
| Avg. Stride Length [m] | 6.2                      | 7.2                      | 7.5                      | 7.5                      | 7.3                      | 7.2                      | 7.0                      | 6.9                      |  |  |  |



Report Created: Sat 29 July 2023 15:00 GMT+10

[] Ranking at each section and finish

-:--- No data available at this section

NA No data available

| Horse/Jockey Name              | In Close Reach    |
|--------------------------------|-------------------|
| Final Rank                     | 6                 |
| Fastest Section Time (Section) | 0:10.29 (Overall) |
| Top Speed [km/h] (Section)     | 65.2 (1200m)      |
| Race State                     | Finished          |

Race 5: Kollosche Maiden Plate - 1540m

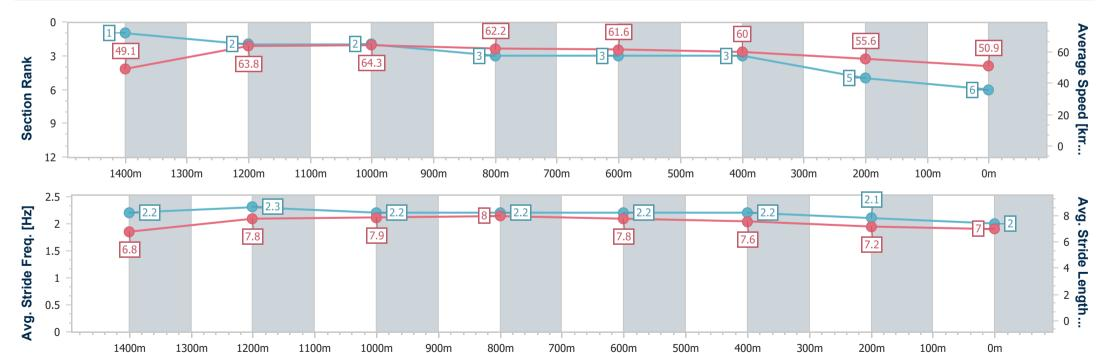


Page 8/12

data processed by

29 July 2023 - 14:41 Track Rating: Synthetic, Weather: Fine, Rail Position: True

| Section                | Overall                  | 1400m                    | 1200m                    | 1000m                    | 800m                     | 600m                     | 400m                     | 200m                     |  |
|------------------------|--------------------------|--------------------------|--------------------------|--------------------------|--------------------------|--------------------------|--------------------------|--------------------------|--|
| Section Times          | 1:35.88 [6]<br>(0:10.29) | 1:25.59 [1]<br>(0:11.62) | 1:13.97 [2]<br>(0:11.20) | 1:02.77 [2]<br>(0:11.62) | 0:51.15 [3]<br>(0:11.81) | 0:39.34 [3]<br>(0:12.14) | 0:27.20 [3]<br>(0:13.02) | 0:14.18 [5]<br>(0:14.18) |  |
| Average Speed [km/h]   | 49.1                     | 63.8                     | 64.3                     | 62.2                     | 61.6                     | 60.0                     | 55.6                     | 50.9                     |  |
| Top Speed [km/h]       | 63.6                     | 65.0                     | 65.2                     | 63.5                     | 62.0                     | 61.4                     | 58.0                     | 52.7                     |  |
| Avg. Dist. to Rail [m] | 6.7                      | 3.7                      | 3.4                      | 1.7                      | 1.8                      | 2.5                      | 3.5                      | 2.7                      |  |
| Avg. Stride Freq. [Hz] | 2.2                      | 2.3                      | 2.2                      | 2.2                      | 2.2                      | 2.2                      | 2.1                      | 2.0                      |  |
| Avg. Stride Length [m] | 6.8                      | 7.8                      | 7.9                      | 8.0                      | 7.8                      | 7.6                      | 7.2                      | 7.0                      |  |



Report Created: Sat 29 July 2023 15:00 GMT+10

[] Ranking at each section and finish

-:--- No data available at this section

**NA** No data available

| Horse/Jockey Name              | Double Quick      |
|--------------------------------|-------------------|
| Final Rank                     | 7                 |
| Fastest Section Time (Section) | 0:10.35 (Overall) |
| Top Speed [km/h] (Section)     | 65.4 (1200m)      |
| Race State                     | Finished          |

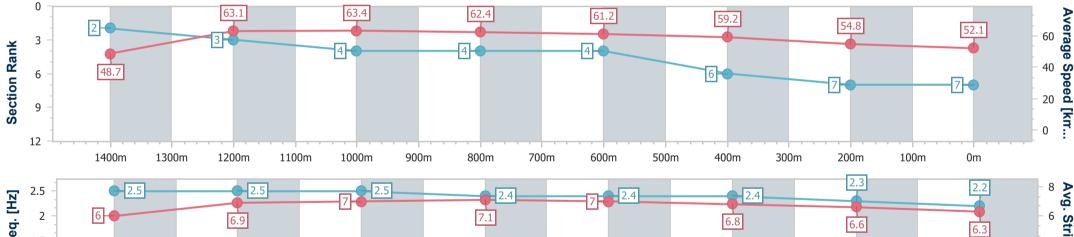
## Aguis Park Gold Coast Poly QLD Professional

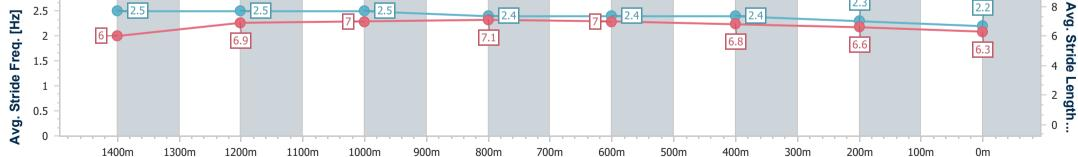
Race 5: Kollosche Maiden Plate - 1540m



29 July 2023 - 14:41 Track Rating: Synthetic, Weather: Fine, Rail Position: True

| Section                | Overall                  | 1400m                    | 1200m                    | 1000m                    | 800m                     | 600m                     | 400m                     | 200m                     |  |  |  |
|------------------------|--------------------------|--------------------------|--------------------------|--------------------------|--------------------------|--------------------------|--------------------------|--------------------------|--|--|--|
| Section Times          | 1:35.94 [7]<br>(0:10.35) | 1:25.59 [2]<br>(0:11.57) | 1:14.02 [3]<br>(0:11.34) | 1:02.68 [4]<br>(0:11.56) | 0:51.12 [4]<br>(0:11.79) | 0:39.33 [4]<br>(0:12.28) | 0:27.05 [6]<br>(0:13.20) | 0:13.85 [7]<br>(0:13.85) |  |  |  |
| Average Speed [km/h]   | 48.7                     | 63.1                     | 63.4                     | 62.4                     | 61.2                     | 59.2                     | 54.8                     | 52.1                     |  |  |  |
| Top Speed [km/h]       | 64.3                     | 64.5                     | 65.4                     | 64.4                     | 61.6                     | 61.9                     | 56.4                     | 54.8                     |  |  |  |
| Avg. Dist. to Rail [m] | 4.7                      | 1.7                      | 0.4                      | 0.6                      | 0.7                      | 1.5                      | 2.7                      | 1.7                      |  |  |  |
| Avg. Stride Freq. [Hz] | 2.5                      | 2.5                      | 2.5                      | 2.4                      | 2.4                      | 2.4                      | 2.3                      | 2.2                      |  |  |  |
| Avg. Stride Length [m] | 6.0                      | 6.9                      | 7.0                      | 7.1                      | 7.0                      | 6.8                      | 6.6                      | 6.3                      |  |  |  |





Report Created: Sat 29 July 2023 15:00 GMT+10

Ranking at each section and finish []

No data available at this section  $\{a_i^*\}_{i=1,\dots,n-1}$ 

No data available NA



Page 9/12

| н  |
|----|
| Fi |
| Fa |
| Т  |
| R  |

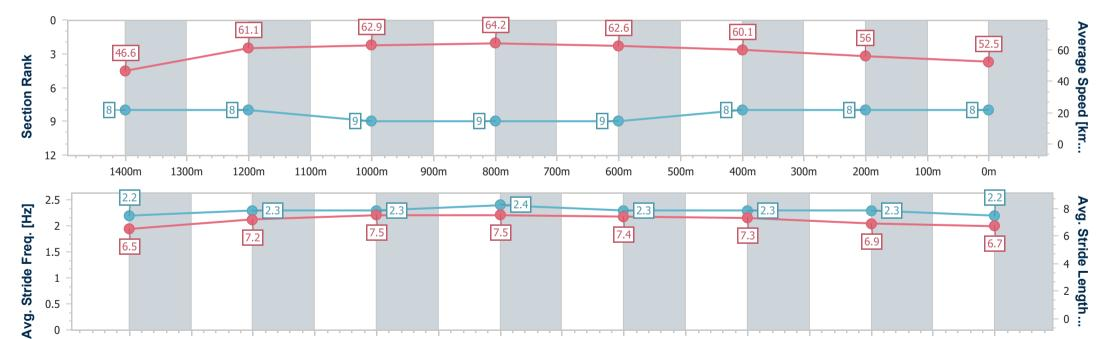
| Horse/Jockey Name              | When Doves Fly    |
|--------------------------------|-------------------|
| Final Rank                     | 8                 |
| Fastest Section Time (Section) | 0:10.85 (Overall) |
| Top Speed [km/h] (Section)     | 65.1 (1000m)      |
| Race State                     | Finished          |

Race 5: Kollosche Maiden Plate - 1540m



29 July 2023 - 14:41 Track Rating: Synthetic, Weather: Fine, Rail Position: True

| Section                | Overall                  | 1400m                    | 1200m                    | 1000m                    | 800m                     | 600m                     | 400m                     | 200m                     |  |  |  |
|------------------------|--------------------------|--------------------------|--------------------------|--------------------------|--------------------------|--------------------------|--------------------------|--------------------------|--|--|--|
| Section Times          | 1:36.03 [8]<br>(0:10.85) | 1:25.18 [8]<br>(0:11.99) | 1:13.19 [8]<br>(0:11.44) | 1:01.75 [9]<br>(0:11.30) | 0:50.45 [9]<br>(0:11.61) | 0:38.84 [9]<br>(0:12.16) | 0:26.68 [8]<br>(0:12.93) | 0:13.75 [8]<br>(0:13.75) |  |  |  |
| Average Speed [km/h]   | 46.6                     | 61.1                     | 62.9                     | 64.2                     | 62.6                     | 60.1                     | 56.0                     | 52.5                     |  |  |  |
| Top Speed [km/h]       | 61.7                     | 61.9                     | 64.6                     | 65.1                     | 63.7                     | 62.3                     | 57.9                     | 54.0                     |  |  |  |
| Avg. Dist. to Rail [m] | 6.2                      | 2.4                      | 3.1                      | 2.5                      | 2.0                      | 3.2                      | 3.4                      | 5.1                      |  |  |  |
| Avg. Stride Freq. [Hz] | 2.2                      | 2.3                      | 2.3                      | 2.4                      | 2.3                      | 2.3                      | 2.3                      | 2.2                      |  |  |  |
| Avg. Stride Length [m] | 6.5                      | 7.2                      | 7.5                      | 7.5                      | 7.4                      | 7.3                      | 6.9                      | 6.7                      |  |  |  |



700m

600m

500m

400m

300m

200m

100m

data processed by

0m

Page 10/12

## Report Created: Sat 29 July 2023 15:00 GMT+10

1300m

1200m

1100m

1000m

900m

800m

1400m

Ranking at each section and finish []

No data available at this section  $\{a_i^*\}_{i=1,\dots,n-1}$ 

No data available NA

0

| Y |  |
|---|--|

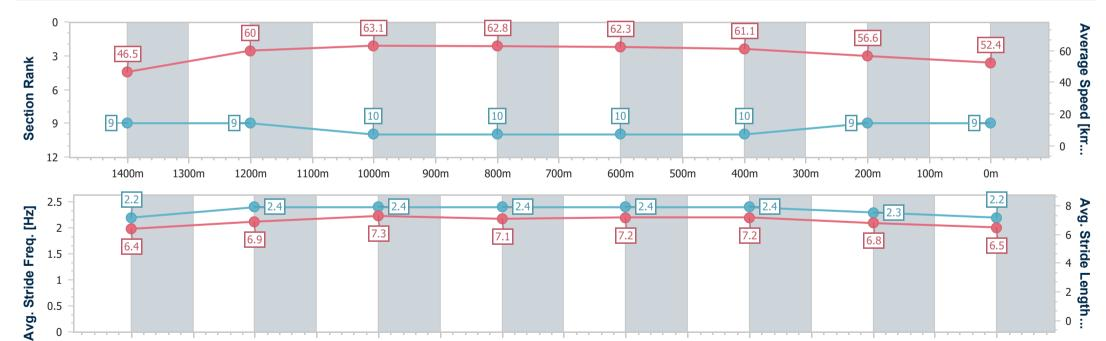
| Horse/Jockey Name              | French Miner      |
|--------------------------------|-------------------|
| Final Rank                     | 9                 |
| Fastest Section Time (Section) | 0:10.86 (Overall) |
| Top Speed [km/h] (Section)     | 64.4 (1200m)      |
| Race State                     | Finished          |

Race 5: Kollosche Maiden Plate - 1540m



29 July 2023 - 14:41 Track Rating: Synthetic, Weather: Fine, Rail Position: True

| Section                | Overall                  | 1400m                    | 1200m                    | 1000m                     | 800m                      | 600m                      | 400m                      | 200m                     |  |  |  |
|------------------------|--------------------------|--------------------------|--------------------------|---------------------------|---------------------------|---------------------------|---------------------------|--------------------------|--|--|--|
| Section Times          | 1:36.57 [9]<br>(0:10.86) | 1:25.71 [9]<br>(0:12.11) | 1:13.60 [9]<br>(0:11.42) | 1:02.18 [10]<br>(0:11.52) | 0:50.66 [10]<br>(0:11.86) | 0:38.80 [10]<br>(0:12.14) | 0:26.66 [10]<br>(0:12.91) | 0:13.75 [9]<br>(0:13.75) |  |  |  |
| Average Speed [km/h]   | 46.5                     | 60.0                     | 63.1                     | 62.8                      | 62.3                      | 61.1                      | 56.6                      | 52.4                     |  |  |  |
| Top Speed [km/h]       | 60.8                     | 60.8                     | 64.4                     | 63.9                      | 63.3                      | 64.0                      | 58.1                      | 55.4                     |  |  |  |
| Avg. Dist. to Rail [m] | 3.8                      | 1.2                      | 1.5                      | 1.4                       | 4.8                       | 5.9                       | 6.1                       | 7.3                      |  |  |  |
| Avg. Stride Freq. [Hz] | 2.2                      | 2.4                      | 2.4                      | 2.4                       | 2.4                       | 2.4                       | 2.3                       | 2.2                      |  |  |  |
| Avg. Stride Length [m] | 6.4                      | 6.9                      | 7.3                      | 7.1                       | 7.2                       | 7.2                       | 6.8                       | 6.5                      |  |  |  |



700m

600m

500m

400m

300m

200m

Report Created: Sat 29 July 2023 15:00 GMT+10

1300m

1200m

1100m

1000m

900m

800m

1400m

[] Ranking at each section and finish

-:--- No data available at this section

**NA** No data available



100m

0m

Page 11/12

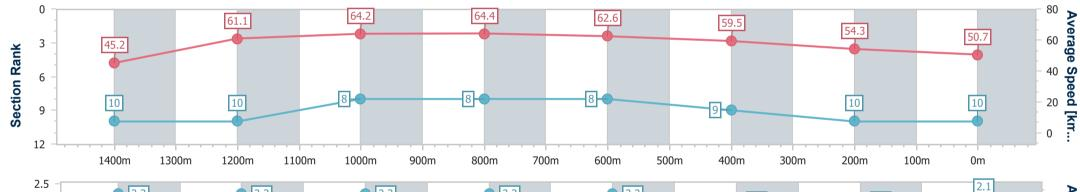
| Horse/Jockey Name              | Passing Out       |
|--------------------------------|-------------------|
| Final Rank                     | 10                |
| Fastest Section Time (Section) | 0:11.17 (Overall) |
| Top Speed [km/h] (Section)     | 65.8 (1200m)      |
| Race State                     | Finished          |

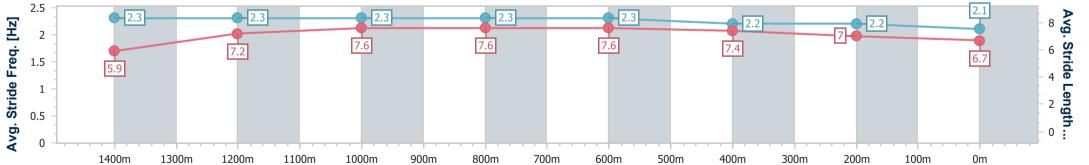
Race 5: Kollosche Maiden Plate - 1540m



29 July 2023 - 14:41 Track Rating: Synthetic, Weather: Fine, Rail Position: True

| Section                | Overall                   | 1400m                     | 1200m                     | 1000m                    | 800m                     | 600m                     | 400m                     | 200m                      |  |  |  |
|------------------------|---------------------------|---------------------------|---------------------------|--------------------------|--------------------------|--------------------------|--------------------------|---------------------------|--|--|--|
| Section Times          | 1:37.16 [10]<br>(0:11.17) | 1:25.99 [10]<br>(0:11.84) | 1:14.15 [10]<br>(0:11.22) | 1:02.93 [8]<br>(0:11.28) | 0:51.65 [8]<br>(0:11.65) | 0:40.00 [8]<br>(0:12.40) | 0:27.60 [9]<br>(0:13.36) | 0:14.24 [10]<br>(0:14.24) |  |  |  |
| Average Speed [km/h]   | 45.2                      | 61.1                      | 64.2                      | 64.4                     | 62.6                     | 59.5                     | 54.3                     | 50.7                      |  |  |  |
| Top Speed [km/h]       | 61.2                      | 61.8                      | 65.8                      | 65.8                     | 63.8                     | 62.0                     | 56.0                     | 52.2                      |  |  |  |
| Avg. Dist. to Rail [m] | 5.8                       | 0.8                       | 2.6                       | 3.0                      | 2.6                      | 4.5                      | 3.4                      | 3.1                       |  |  |  |
| Avg. Stride Freq. [Hz] | 2.3                       | 2.3                       | 2.3                       | 2.3                      | 2.3                      | 2.2                      | 2.2                      | 2.1                       |  |  |  |
| Avg. Stride Length [m] | 5.9                       | 7.2                       | 7.6                       | 7.6                      | 7.6                      | 7.4                      | 7.0                      | 6.7                       |  |  |  |





Report Created: Sat 29 July 2023 15:00 GMT+10

[] Ranking at each section and finish

-:--- No data available at this section

NA No data available



Page 12/12