

Race 4: RACE ZONE RACING SUPPLIES Colts, Geldings & Entires BENCHMARK 58 Handicap - 1200m

01 October 2023 - 14:35



Track Rating: Good 4, Weather: Fine, Rail Position: +4m Entire

| Section Field | | : | | | | Overall 1:11.41 (0:13.25) | 1000m 0:58.16 (0:11.03) | 800m 0:47.13 (0:11.81) | 600m 0:35.32 (0:11.87) | 400m 0:23.45 (0:11.36) | 200m 0:12.09 (0:12.09) | | Last 600m 0:35.32 | |
|---------------|-----|---------------------|---------|---------------------|--------------------|---------------------------------|-------------------------------|------------------------------|------------------------------|------------------------------|------------------------------|---------|----------------------|---------------------------|
| Rank | TAB | Horse/Jockey | Barrier | Top Speed [km/h] | Fastest Section | | | | | | | Margin | | Distance Travelled [m] |
| 1 | 1 | LITTLE VISTA | 8 | 67.2 | 0:11.04 | 1:11.41 [1] | 0:58.00 [2] | 0:46.96 [2] | 0:35.13 [2] | 0:23.45 [1] | 0:12.09 [1] | 1:11.41 | 0:35.13 | |
| | | Casey Waddell | | 1000m | 1000m | (0:13.41) | (0:11.04) | (0:11.83) | (0:11.68) | (0:11.36) | (0:12.09) | | | |
| 2 | 6 | BRAZEN IMPACT | 5 | 66.3 | 0:11.18 | 1:11.54 [2] | 0:58.06 [4] | 0:46.71 [4] | 0:34.95 [4] | 0:23.31 [4] | 0:12.13 [2] | 0.5L | 0:34.95 | -3 |
| | | Jake Bayliss | | Overall | 400m | (0:13.48) | (0:11.35) | (0:11.76) | (0:11.64) | (0:11.18) | (0:12.13) | | | |
| 3 | 9 | SPEED MAP | 4 | 66.3 | 0:11.20 | 1:11.61 [3] | 0:57.94 [6] | 0:46.74 [5] | 0:34.88 [5] | 0:23.25 [5] | 0:12.03 [5] | 0.8L | 0:34.88 | +3 |
| | | Micheal Hellyer | | 1000m | 1000m | (0:13.67) | (0:11.20) | (0:11.86) | (0:11.63) | (0:11.22) | (0:12.03) | | | |
| 4 | 14 | BAMBALAM | 9 | 67.0 | 0:11.23 | 1:11.66 [4] | 0:57.95 [7] | 0:46.66 [7] | 0:34.92 [6] | 0:23.30 [5] | 0:12.07 [6] | 1L | 0:34.92 | +3 |
| | | Justin Huxtable | | 1000m | 400m | (0:13.71) | (0:11.29) | (0:11.74) | (0:11.62) | (0:11.23) | (0:12.07) | | | |
| 5 | 2 | BIAS | 10 | 66.3 | 0:11.05 | 1:11.67 [5] | 0:57.78 [8] | 0:46.50 [9] | 0:34.79 [8] | 0:23.21 [8] | 0:12.16 [3] | 1.1L | 0:34.79 | +4 |
| | | Emily Lang | | 400m | 400m | (0:13.89) | (0:11.28) | (0:11.71) | (0:11.58) | (0:11.05) | (0:12.16) | | | |
| 6 | 7 | BULSARA | 3 | 67.3 | 0:11.31 | 1:11.93 [6] | 0:58.52 [3] | 0:47.21 [3] | 0:35.38 [3] | 0:23.75 [3] | 0:12.41 [4] | 2.6L | 0:35.38 | -2 |
| | | Boris Thornton | | Overall | 1000m | (0:13.41) | (0:11.31) | (0:11.83) | (0:11.63) | (0:11.34) | (0:12.41) | | | |
| 7 | 10 | ULTIMATE OUTCOME | 1 | 66.2 | 0:11.25 | 1:11.97 [7] | 0:58.05 [9] | 0:46.80 [8] | 0:35.02 [9] | 0:23.43 [9] | 0:12.09 [8] | 2.8L | 0:35.02 | -2 |
| | | Bailey Wheeler | | Overall | 1000m | (0:13.92) | (0:11.25) | (0:11.78) | (0:11.59) | (0:11.34) | (0:12.09) | | | |
| 8 | 8 | FOGGY DEW | 2 | 65.9 | 0:11.35 | 1:12.47 [8] | 0:58.84 [5] | 0:47.49 [6] | 0:35.68 [7] | 0:24.08 [7] | 0:12.61 [7] | 5.6L | 0:35.68 | -3 |
| | | Ben Thompson | | 1000m | 1000m | (0:13.63) | (0:11.35) | (0:11.81) | (0:11.60) | (0:11.47) | (0:12.61) | | | |
| 9 | 3 | SACCA | 11 | 66.6 | 0:11.23 | 1:12.48 [9] | 0:58.40 [10] | 0:47.17 [10] | 0:35.42 [10] | 0:23.82 [10] | 0:12.39 [10] | 5.7L | 0:35.42 | -1 |
| | | Jasper Franklin | | 1000m | 1000m | (0:14.08) | (0:11.23) | (0:11.75) | (0:11.60) | (0:11.43) | (0:12.39) | | | |
| 10 | 5 | PERUSAL | 12 | 66.4 | 0:11.28 | 1:12.84 [10] | 0:58.65 [11] | 0:47.37 [11] | 0:35.68 [11] | 0:24.02 [11] | 0:12.62 [11] | 7.7L | 0:35.68 | -2 |
| | | Georgina Cartwright | | 1000m | 1000m | (0:14.19) | (0:11.28) | (0:11.69) | (0:11.66) | (0:11.40) | (0:12.62) | | | |

Scratched: Talk Time (#4), Rideau (#11), Weigall Tiger (#12)

Report Created: Sun 1 October 2023 15:15 GMT+1 (Note: Timing is based on position data)

[] Ranking at each section and finish .:-..- No data available at this section

NA No data available

SCN Saddle cloth number
DNF Did not finish

DNT Did not track



Page 1/13



Race 4: RACE ZONE RACING SUPPLIES Colts, Geldings & Entires BENCHMARK 58 Handicap - 1200m

01 October 2023 - 14:35



Track Rating: Good 4, Weather: Fine, Rail Position: +4m Entire

| Section Field Times | | | | | Overall 1:11.41 (0:13.25) | 1000m 0:58.16 (0:11.03) | 800m 0:47.13 (0:11.81) | 600m 0:35.32 (0:11.87) | 400m 0:23.45 (0:11.36) | 200m 0:12.09 (0:12.09) | | Last 600m 0:35.32 | |
|---------------------|------------------|---------|---------------------|--------------------|---------------------------------|-------------------------------|------------------------------|------------------------------|------------------------------|------------------------------|--------|----------------------|---------------------------|
| Rank 1 | ΓAB Horse/Jockey | Barrier | Top Speed [km/h] | Fastest Section | | | | | | | Margin | | Distance Travelled [m] |
| 11 | 13 BABU KING | 7 | 68.0 | 0:11.03 | 1:13.43 [11] | 1:00.18 [1] | 0:49.15 [1] | 0:37.34 [1] | 0:25.46 [2] | 0:13.52 [9] | 11L | 0:37.34 | -3 |
| | Samantha Collett | | 1000m | 1000m | (0:13.25) | (0:11.03) | (0:11.81) | (0:11.88) | (0:11.94) | (0:13.52) | | | |

Scratched: Talk Time (#4), Rideau (#11), Weigall Tiger (#12)







Horse/Jockey Name Little Vista Final Rank 1 Fastest Section Time (Section) Top Speed [km/h] (Section) Race State Little Vista 0:11.04 (1000m) Finished



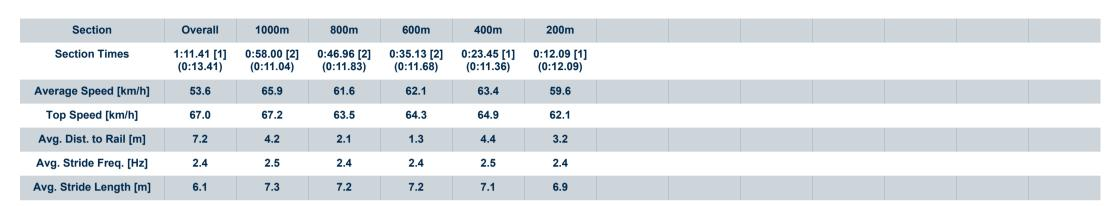
Sunshine Coast QLD Professional

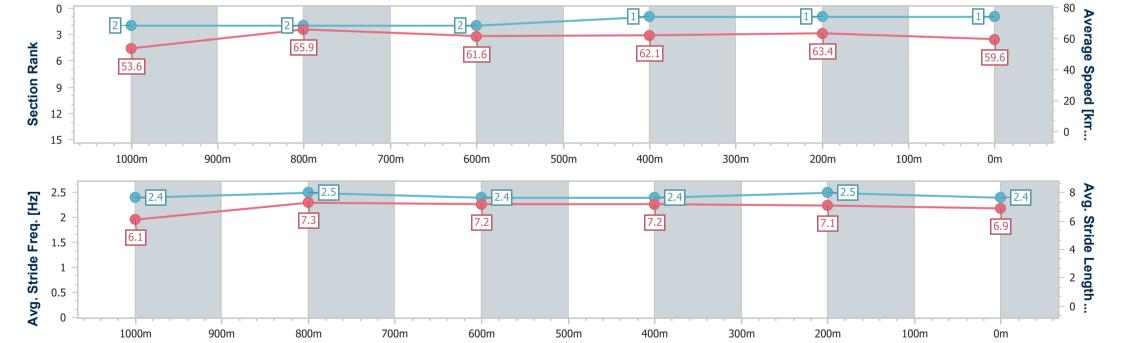
Race 4: RACE ZONE RACING SUPPLIES Colts, Geldings & Entires BENCHMARK 58 Handicap - 1200m



01 October 2023 - 14:35

Track Rating: Good 4, Weather: Fine, Rail Position: +4m Entire





Report Created: Sun 1 October 2023 15:15 GMT+10

[] Ranking at each section and finish

-:--.- No data available at this section

NA No data available



Page 3/13



Horse/Jockey Name Final Rank 2 Fastest Section Time (Section) Top Speed [km/h] (Section) Race State Brazen Impact 0:11.18 (400m) 66.3 (Overall) Finished



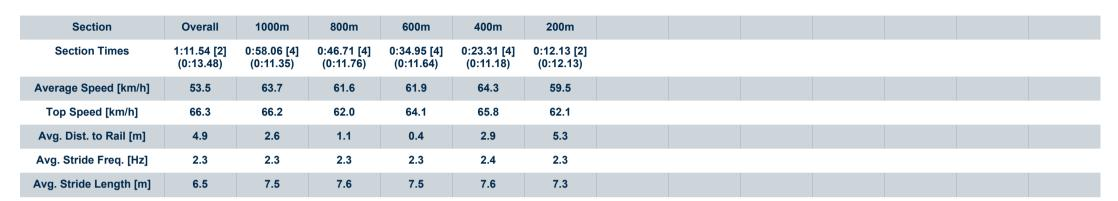
Sunshine Coast QLD Professional

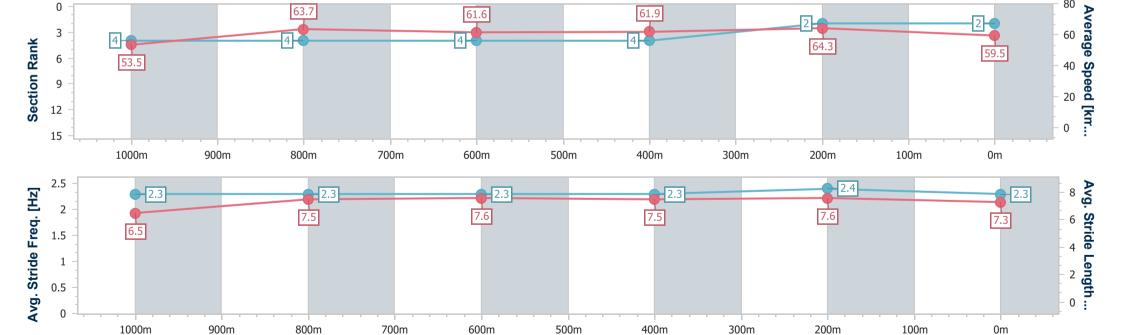
Race 4: RACE ZONE RACING SUPPLIES Colts, Geldings & Entires BENCHMARK 58 Handicap - 1200m



01 October 2023 - 14:35

Track Rating: Good 4, Weather: Fine, Rail Position: +4m Entire





Report Created: Sun 1 October 2023 15:15 GMT+10

[] Ranking at each section and finish

-:--.- No data available at this section

NA No data available



Page 4/13



| Horse/Jockey Name | Speed Map |
|--------------------------------|-----------------|
| Final Rank | 3 |
| Fastest Section Time (Section) | 0:11.20 (1000m) |
| Top Speed [km/h] (Section) | 66.3 (1000m) |
| Race State | Finished |



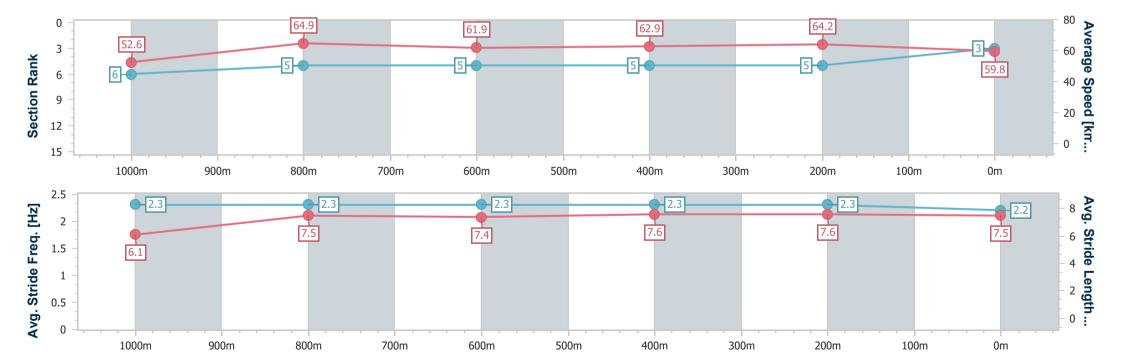
Race 4: RACE ZONE RACING SUPPLIES Colts, Geldings & Entires BENCHMARK 58 Handicap - 1200m



01 October 2023 - 14:35

Track Rating: Good 4, Weather: Fine, Rail Position: +4m Entire

| Section | Overall | 1000m | 800m | 600m | 400m | 200m | | | |
|------------------------|--------------------------|--------------------------|--------------------------|--------------------------|--------------------------|--------------------------|--|--|--|
| Section Times | 1:11.61 [3] (0:13.67) | 0:57.94 [6] (0:11.20) | 0:46.74 [5] (0:11.86) | 0:34.88 [5] (0:11.63) | 0:23.25 [5] (0:11.22) | 0:12.03 [5] (0:12.03) | | | |
| Average Speed [km/h] | 52.6 | 64.9 | 61.9 | 62.9 | 64.2 | 59.8 | | | |
| Top Speed [km/h] | 65.0 | 66.3 | 63.4 | 63.4 | 66.2 | 62.8 | | | |
| Avg. Dist. to Rail [m] | 4.2 | 3.3 | 3.6 | 2.7 | 5.3 | 4.0 | | | |
| Avg. Stride Freq. [Hz] | 2.3 | 2.3 | 2.3 | 2.3 | 2.3 | 2.2 | | | |
| Avg. Stride Length [m] | 6.1 | 7.5 | 7.4 | 7.6 | 7.6 | 7.5 | | | |



Report Created: Sun 1 October 2023 15:15 GMT+10

[] Ranking at each section and finish

-:--- No data available at this section

NA No data available





Horse/Jockey Name Final Rank 4 Fastest Section Time (Section) Top Speed [km/h] (Section) Race State Bambalam 6 0:11.23 (400m) 67.0 (1000m) Finished



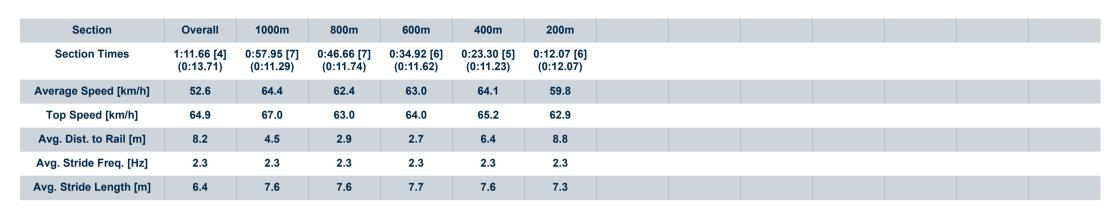
Sunshine Coast QLD Professional

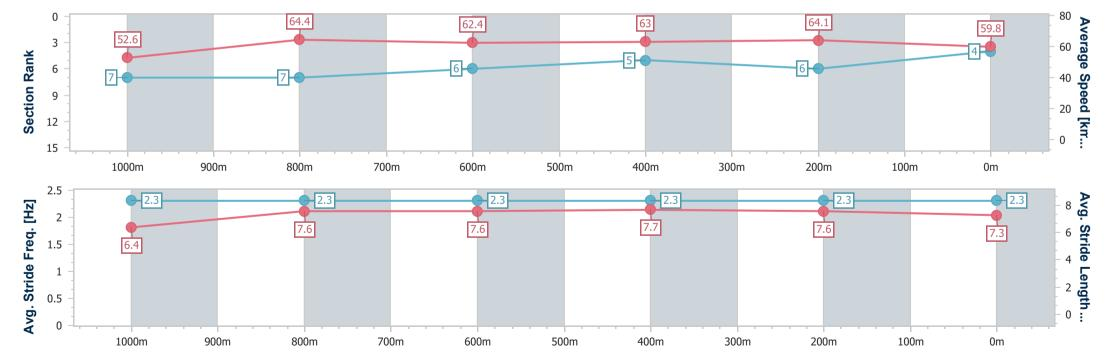
Race 4: RACE ZONE RACING SUPPLIES Colts, Geldings & Entires BENCHMARK 58 Handicap - 1200m



01 October 2023 - 14:35

Track Rating: Good 4, Weather: Fine, Rail Position: +4m Entire





Report Created: Sun 1 October 2023 15:15 GMT+10

[] Ranking at each section and finish

-:--- No data available at this section

NA No data available



Page 6/13



| Horse/Jockey Name | Bias |
|--------------------------------|----------------|
| Final Rank | 5 |
| Fastest Section Time (Section) | 0:11.05 (400m) |
| Top Speed [km/h] (Section) | 66.3 (400m) |
| Race State | Finished |

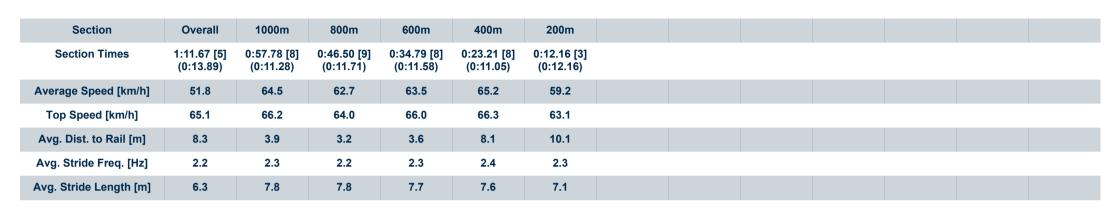


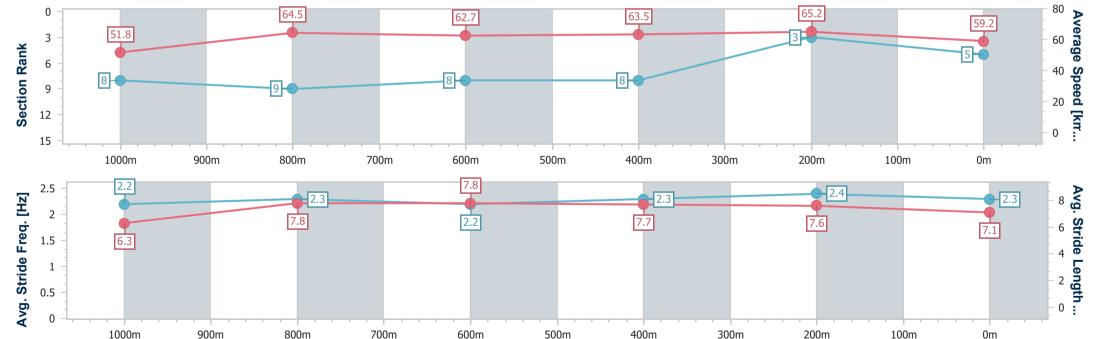
Race 4: RACE ZONE RACING SUPPLIES Colts, Geldings & Entires BENCHMARK 58 Handicap - 1200m



01 October 2023 - 14:35

Track Rating: Good 4, Weather: Fine, Rail Position: +4m Entire





Report Created: Sun 1 October 2023 15:15 GMT+10

[] Ranking at each section and finish

-:--- No data available at this section

NA No data available



Page 7/13



Horse/Jockey Name Bulsara Final Rank 6 Fastest Section Time (Section) Top Speed [km/h] (Section) Race State Bulsara 6 0:11.31 (1000m) Finished



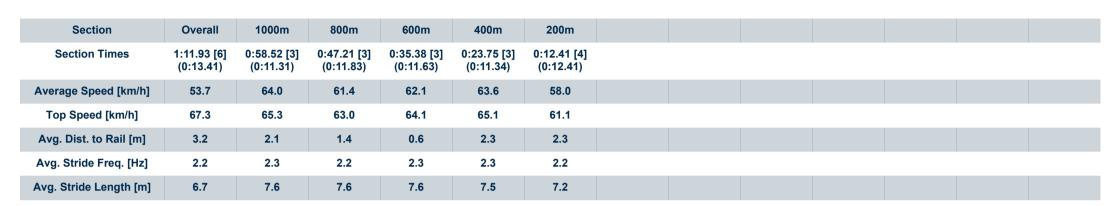
Sunshine Coast QLD Professional

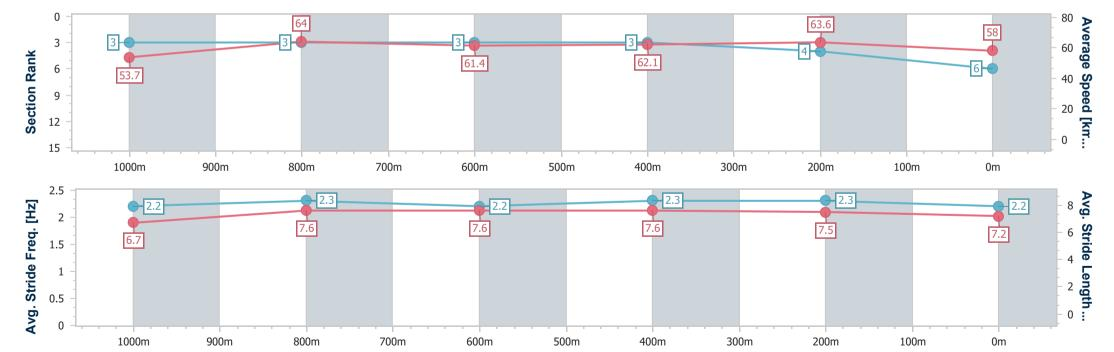
Race 4: RACE ZONE RACING SUPPLIES Colts, Geldings & Entires BENCHMARK 58 Handicap - 1200m



01 October 2023 - 14:35

Track Rating: Good 4, Weather: Fine, Rail Position: +4m Entire





Report Created: Sun 1 October 2023 15:15 GMT+10

[] Ranking at each section and finish

-:--- No data available at this section

NA No data available



Page 8/13



| Horse/Jockey Name | Ultimate Outcome |
|--------------------------------|------------------|
| Final Rank | 7 |
| Fastest Section Time (Section) | 0:11.25 (1000m) |
| Top Speed [km/h] (Section) | 66.2 (Overall) |
| Race State | Finished |

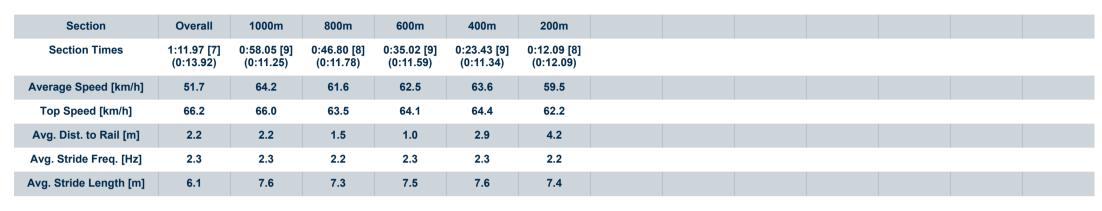


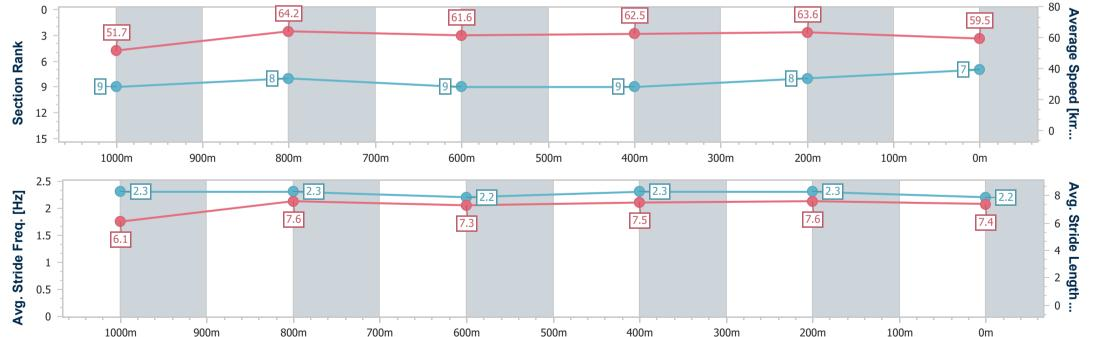
Race 4: RACE ZONE RACING SUPPLIES Colts, Geldings & Entires BENCHMARK 58 Handicap - 1200m



01 October 2023 - 14:35

Track Rating: Good 4, Weather: Fine, Rail Position: +4m Entire





Report Created: Sun 1 October 2023 15:15 GMT+10

[] Ranking at each section and finish

-:--.- No data available at this section

NA No data available



Page 9/13



| Horse/Jockey Name | Foggy Dew |
|--------------------------------|-----------------|
| Final Rank | 8 |
| Fastest Section Time (Section) | 0:11.35 (1000m) |
| Top Speed [km/h] (Section) | 65.9 (1000m) |
| Race State | Finished |

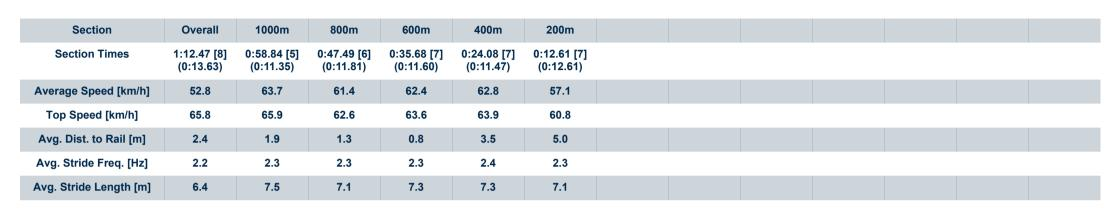


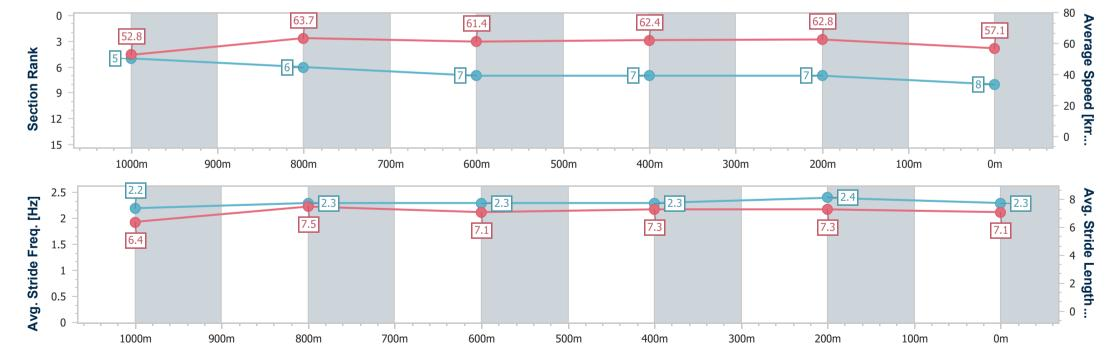
Race 4: RACE ZONE RACING SUPPLIES Colts, Geldings & Entires BENCHMARK 58 Handicap - 1200m



01 October 2023 - 14:35

Track Rating: Good 4, Weather: Fine, Rail Position: +4m Entire





Report Created: Sun 1 October 2023 15:15 GMT+10

[] Ranking at each section and finish

-:--- No data available at this section

NA No data available



Page 10/13



Horse/Jockey Name Sacca Final Rank 9 Fastest Section Time (Section) Top Speed [km/h] (Section) Race State Sacca 6 6.6 (1000m) Finished



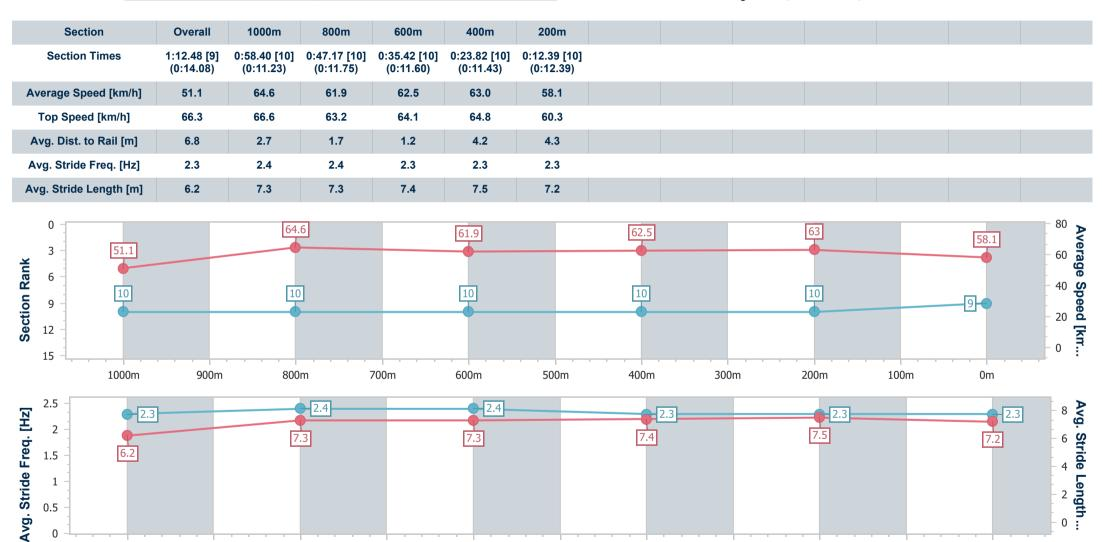
Sunshine Coast QLD Professional

Race 4: RACE ZONE RACING SUPPLIES Colts, Geldings & Entires BENCHMARK 58 Handicap - 1200m



01 October 2023 - 14:35

Track Rating: Good 4, Weather: Fine, Rail Position: +4m Entire



500m

400m

300m

200m

Report Created: Sun 1 October 2023 15:15 GMT+10

900m

800m

700m

600m

[] Ranking at each section and finish

-:--.- No data available at this section

1000m

NA No data available



0m

100m



Horse/Jockey Name Perusal Final Rank 10 Fastest Section Time (Section) 0:11.28 (1000m) Top Speed [km/h] (Section) 66.4 (1000m) Race State Finished



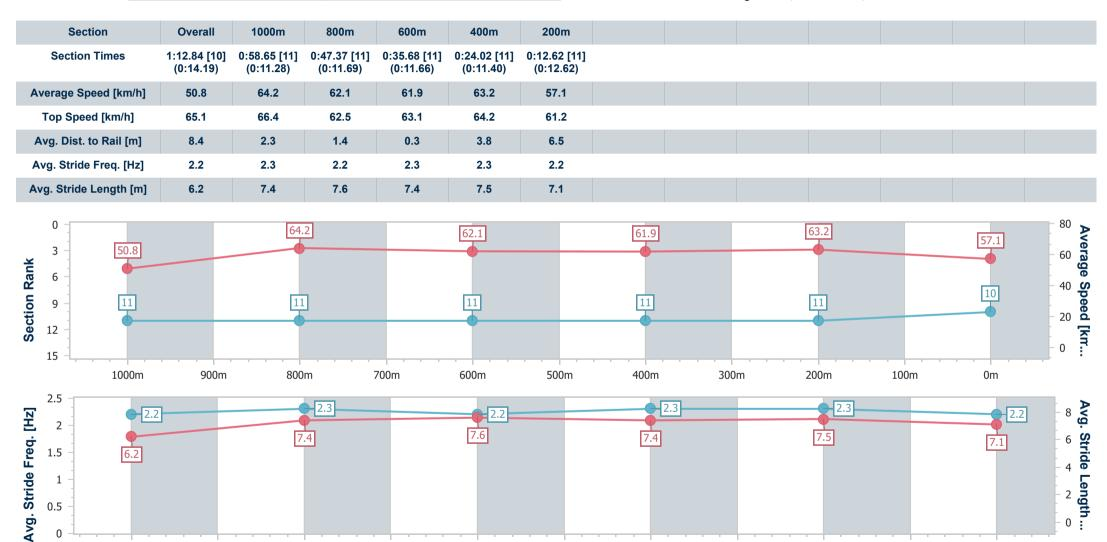
Sunshine Coast QLD Professional

Race 4: RACE ZONE RACING SUPPLIES Colts, Geldings & Entires BENCHMARK 58 Handicap - 1200m



01 October 2023 - 14:35

Track Rating: Good 4, Weather: Fine, Rail Position: +4m Entire



500m

400m

300m

200m

Report Created: Sun 1 October 2023 15:15 GMT+10

900m

800m

700m

600m

[] Ranking at each section and finish

-:--.- No data available at this section

1000m

NA No data available



0m

100m



| Horse/Jockey Name | Babu King |
|--------------------------------|-----------------|
| Final Rank | 11 |
| Fastest Section Time (Section) | 0:11.03 (1000m) |
| Top Speed [km/h] (Section) | 68.0 (1000m) |
| Race State | Finished |

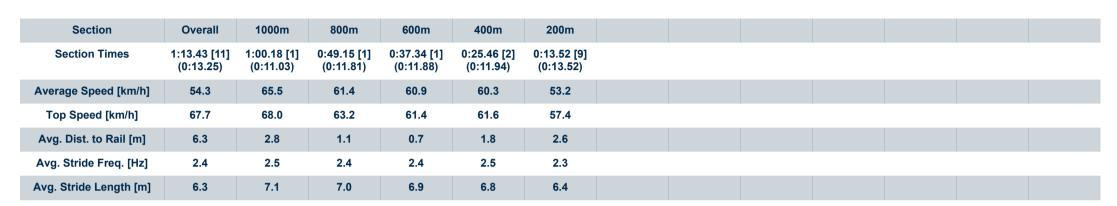


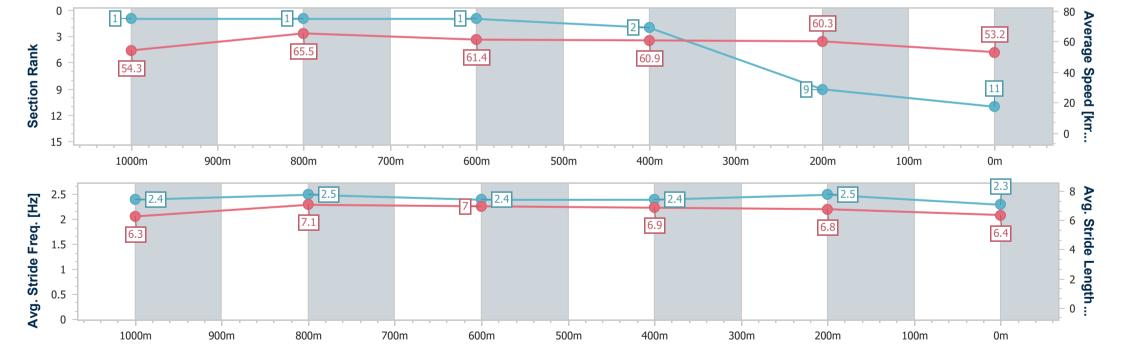
Race 4: RACE ZONE RACING SUPPLIES Colts, Geldings & Entires BENCHMARK 58 Handicap - 1200m



01 October 2023 - 14:35

Track Rating: Good 4, Weather: Fine, Rail Position: +4m Entire





Report Created: Sun 1 October 2023 15:15 GMT+10

[] Ranking at each section and finish

-:--.- No data available at this section

NA No data available

