

## Race 7: RACING AGAIN SATURDAY 16TH DECEMBER Class 3 Handicap - 1050m

30 November 2023 - 17:26



Track Rating: Good 4, Weather: Fine, Rail Position: True

Section Field		5				Overall 1:00.54 (0:04.32)	1000m 0:56.22 (0:10.64)	800m 0:45.58 (0:10.52)	600m 0:35.06 (0:11.50)	400m 0:23.56 (0:11.38)	200m 0:12.18 (0:12.18)		Last 600m 0:35.06	
Rank	TAB	B Horse/Jockey	Barrier	Top Speed [km/h]	Fastest Section							Margin		Distance Travelled [m]
1	6	FIGHT IN THE DOG	3	70.4	0:04.56	1:00.54 [1]	0:55.98 [7]	0:45.14 [5]	0:34.65 [5]	0:23.38 [3]	0:12.18 [1]	1:00.54	0:34.65	
		Tasha Chambers		800m	Overall	(0:04.56)	(0:10.84)	(0:10.49)	(0:11.27)	(0:11.20)	(0:12.18)			
2	3	HARVESTA	10	69.7	0:04.64	1:00.75 [2]	0:56.11 [8]	0:45.01 [8]	0:34.41 [8]	0:23.16 [8]	0:11.87 [5]	1.3L	0:34.41	+1
		Jackson Murphy		800m	Overall	(0:04.64)	(0:11.10)	(0:10.60)	(0:11.25)	(0:11.29)	(0:11.87)			
3	4	MISHANI MAVERICK	8	71.6	0:04.32	1:00.81 [3]	0:56.49 [1]	0:45.85 [1]	0:35.33 [1]	0:23.83 [1]	0:12.42 [2]	1.5L	0:35.33	+5
		Tahlia Fenlon		1000m	Overall	(0:04.32)	(0:10.64)	(0:10.52)	(0:11.50)	(0:11.41)	(0:12.42)			
4	7	SCHATZI	1	69.5	0:04.47	1:00.91 [4]	0:56.44 [5]	0:45.29 [7]	0:34.72 [7]	0:23.49 [6]	0:11.96 [8]	2L	0:34.72	-2
		Brooke Johnson		800m	Overall	(0:04.47)	(0:11.15)	(0:10.57)	(0:11.23)	(0:11.53)	(0:11.96)			
5	1	SPELLCATCHER	4	71.6	0:04.40	1:00.93 [5]	0:56.53 [2]	0:45.81 [2]	0:35.34 [2]	0:23.86 [2]	0:12.46 [3]	2.1L	0:35.34	-1
		Gabrielle Semmens		800m	Overall	(0:04.40)	(0:10.72)	(0:10.47)	(0:11.48)	(0:11.40)	(0:12.46)			
6	8	CHALKLEY	2	70.3	0:04.40	1:00.95 [6]	0:56.55 [3]	0:45.77 [4]	0:35.22 [4]	0:23.70 [5]	0:12.17 [4]	2.2L	0:35.22	-4
		Erin Molloy		1000m	Overall	(0:04.40)	(0:10.78)	(0:10.55)	(0:11.52)	(0:11.53)	(0:12.17)			
7	11	IXELLES	6	70.2	0:04.56	1:01.72 [7]	0:57.16 [6]	0:46.18 [6]	0:35.65 [6]	0:24.26 [7]	0:12.83 [6]	6.7L	0:35.65	+2
		Jason Taylor		800m	Overall	(0:04.56)	(0:10.98)	(0:10.53)	(0:11.39)	(0:11.43)	(0:12.83)			
8	10	ACT OF ROYALTY	5	71.3	0:04.45	1:01.81 [8]	0:57.36 [4]	0:46.68 [3]	0:36.16 [3]	0:24.59 [4]	0:12.88 [7]	7.2L	0:36.16	+4
		Tessa Townsend		1000m	Overall	(0:04.45)	(0:10.68)	(0:10.52)	(0:11.57)	(0:11.71)	(0:12.88)			

Scratched: Tioga Pass (#2), Flaming Homer (#9), Disoney (#5), Uncle Frank (#12)

Report Created: Thu 30 November 2023 17:51 GM (Note: Timing is based on position data)

[] Ranking at each section and finish .:-..- No data available at this section

NA

No data available at this sec

SCN Saddle cloth number
DNF Did not finish
DNT Did not track





# Horse/Jockey Name Fight In The Dog Final Rank 1 Fastest Section Time (Section) 0:04.56 (Overall) Top Speed [km/h] (Section) 70.4 (800m) Race State Finished



#### Mackay QLD Professional

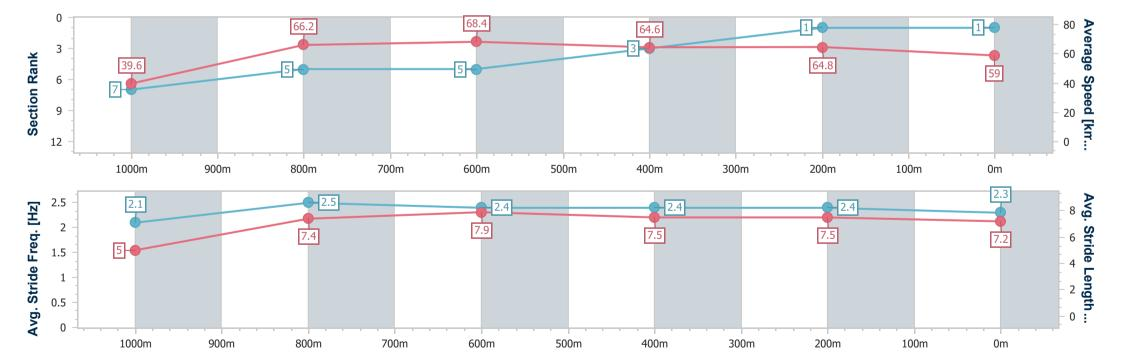
### Race 7: RACING AGAIN SATURDAY 16TH DECEMBER Class 3 Handicap - 1050m



30 November 2023 - 17:26

Track Rating: Good 4, Weather: Fine, Rail Position: True

Section	Overall	1000m	800m	600m	400m	200m
Section Times	1:00.54 [1] (0:04.56)	0:55.98 [7] (0:10.84)	0:45.14 [5] (0:10.49)	0:34.65 [5] (0:11.27)	0:23.38 [3] (0:11.20)	0:12.18 [1] (0:12.18)
Average Speed [km/h]	39.6	66.2	68.4	64.6	64.8	59.0
Top Speed [km/h]	57.2	69.4	70.4	66.4	66.4	64.0
Avg. Dist. to Rail [m]	0.8	1.1	1.0	1.6	3.5	2.9
Avg. Stride Freq. [Hz]	2.1	2.5	2.4	2.4	2.4	2.3
Avg. Stride Length [m]	5.0	7.4	7.9	7.5	7.5	7.2



Report Created: Thu 30 November 2023 17:51 GMT+10

[] Ranking at each section and finish

-:--- No data available at this section





Horse/Jockey Name	Harvesta
Final Rank	2
Fastest Section Time (Section)	0:04.64 (Overall)
Top Speed [km/h] (Section)	69.7 (800m)
Race State	Finished



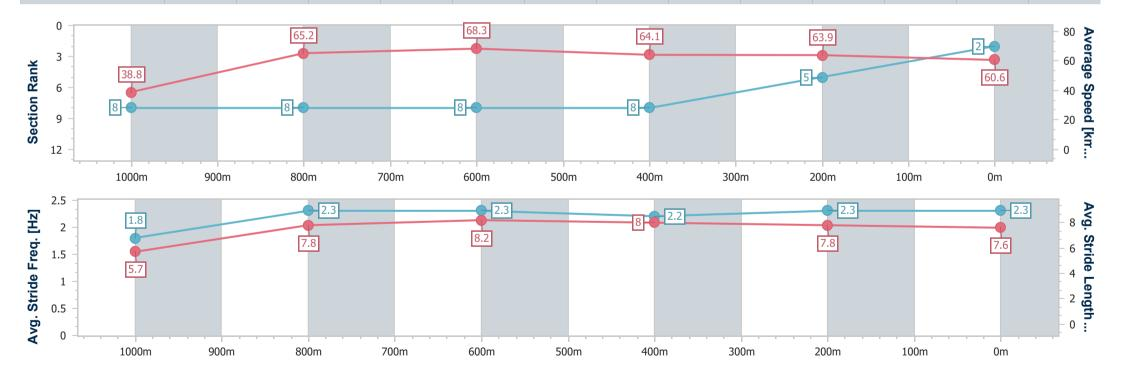
## Race 7: RACING AGAIN SATURDAY 16TH DECEMBER Class 3 Handicap - 1050m



30 November 2023 - 17:26

Track Rating: Good 4, Weather: Fine, Rail Position: True

Section	Overall	1000m	800m	600m	400m	200m				
Section Times	1:00.75 [2] (0:04.64)	0:56.11 [8] (0:11.10)	0:45.01 [8] (0:10.60)	0:34.41 [8] (0:11.25)	0:23.16 [8] (0:11.29)	0:11.87 [5] (0:11.87)				
Average Speed [km/h]	38.8	65.2	68.3	64.1	63.9	60.6				
Top Speed [km/h]	51.9	69.6	69.7	66.4	64.8	63.7				
Avg. Dist. to Rail [m]	6.8	3.0	1.2	0.5	2.1	4.2				
Avg. Stride Freq. [Hz]	1.8	2.3	2.3	2.2	2.3	2.3				
Avg. Stride Length [m]	5.7	7.8	8.2	8.0	7.8	7.6				



Report Created: Thu 30 November 2023 17:51 GMT+10

[] Ranking at each section and finish

-:--- No data available at this section





Horse/Jockey Name	Mishani Maverick
Final Rank	3
Fastest Section Time (Section)	0:04.32 (Overall)
Top Speed [km/h] (Section)	71.6 (1000m)
Race State	Finished



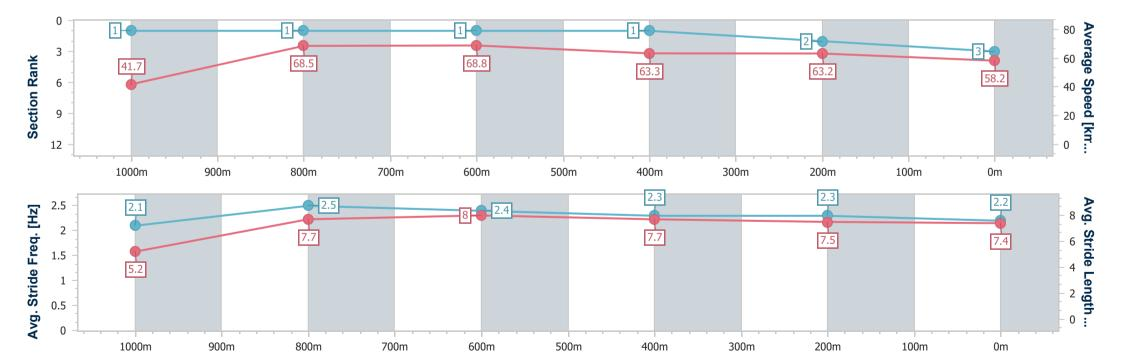
## Race 7: RACING AGAIN SATURDAY 16TH DECEMBER Class 3 Handicap - 1050m



30 November 2023 - 17:26

Track Rating: Good 4, Weather: Fine, Rail Position: True

Section	Overall	1000m	800m	600m	400m	200m
Section Times	1:00.81 [3] (0:04.32)	0:56.49 [1] (0:10.64)	0:45.85 [1] (0:10.52)	0:35.33 [1] (0:11.50)	0:23.83 [1] (0:11.41)	0:12.42 [2] (0:12.42)
Average Speed [km/h]	41.7	68.5	68.8	63.3	63.2	58.2
Top Speed [km/h]	56.2	71.6	71.6	65.5	64.1	62.6
Avg. Dist. to Rail [m]	6.1	5.5	2.5	1.6	1.8	2.7
Avg. Stride Freq. [Hz]	2.1	2.5	2.4	2.3	2.3	2.2
Avg. Stride Length [m]	5.2	7.7	8.0	7.7	7.5	7.4



Report Created: Thu 30 November 2023 17:51 GMT+10

[] Ranking at each section and finish

-:--- No data available at this section





Horse/Jockey Name	Schatzi
Final Rank	4
Fastest Section Time (Section)	0:04.47 (Overall)
Top Speed [km/h] (Section)	69.5 (800m)
Race State	Finished



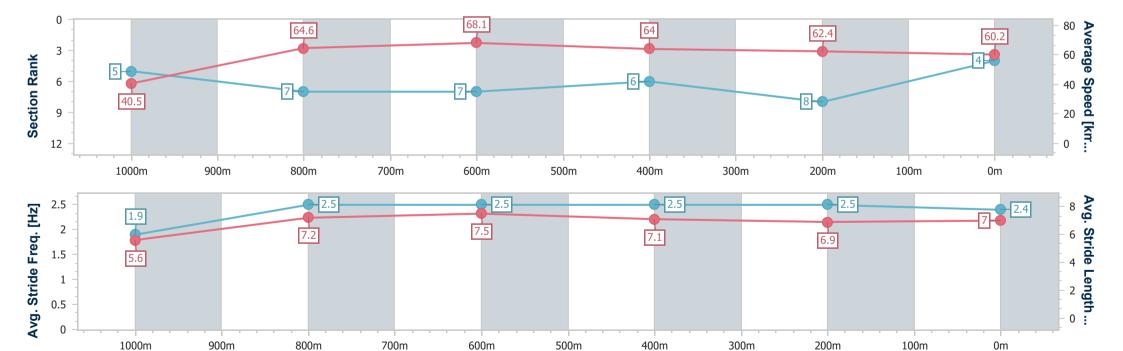
## Race 7: RACING AGAIN SATURDAY 16TH DECEMBER Class 3 Handicap - 1050m



30 November 2023 - 17:26

Track Rating: Good 4, Weather: Fine, Rail Position: True

	Section	Overall	1000m	800m	600m	400m	200m
	Section Times	1:00.91 [4] (0:04.47)	0:56.44 [5] (0:11.15)	0:45.29 [7] (0:10.57)	0:34.72 [7] (0:11.23)	0:23.49 [6] (0:11.53)	0:11.96 [8] (0:11.96)
	Average Speed [km/h]	40.5	64.6	68.1	64.0	62.4	60.2
	Top Speed [km/h]	53.6	69.4	69.5	66.0	63.3	63.0
	Avg. Dist. to Rail [m]	0.7	0.7	0.3	0.6	2.3	4.5
	Avg. Stride Freq. [Hz]	1.9	2.5	2.5	2.5	2.5	2.4
4	Avg. Stride Length [m]	5.6	7.2	7.5	7.1	6.9	7.0



Report Created: Thu 30 November 2023 17:51 GMT+10

[] Ranking at each section and finish

-:--- No data available at this section





Horse/Jockey Name	Spellcatcher
Final Rank	5
Fastest Section Time (Section)	0:04.40 (Overall)
Top Speed [km/h] (Section)	71.6 (800m)
Race State	Finished



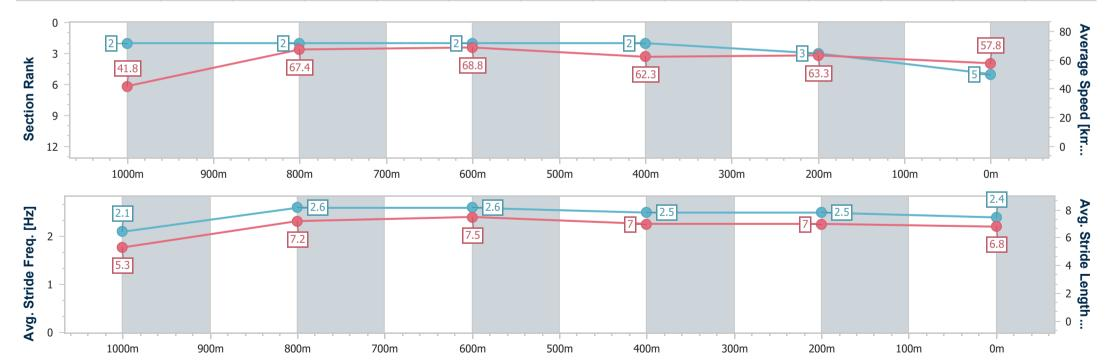
## Race 7: RACING AGAIN SATURDAY 16TH DECEMBER Class 3 Handicap - 1050m



30 November 2023 - 17:26

Track Rating: Good 4, Weather: Fine, Rail Position: True

Section	Overall	1000m	800m	600m	400m	200m
Section Times	1:00.93 [5] (0:04.40)	0:56.53 [2] (0:10.72)	0:45.81 [2] (0:10.47)	0:35.34 [2] (0:11.48)	0:23.86 [2] (0:11.40)	0:12.46 [3] (0:12.46)
Average Speed [km/h]	41.8	67.4	68.8	62.3	63.3	57.8
Top Speed [km/h]	56.2	70.6	71.6	65.2	64.7	61.9
Avg. Dist. to Rail [m]	3.2	2.9	0.5	1.3	1.6	1.9
Avg. Stride Freq. [Hz]	2.1	2.6	2.6	2.5	2.5	2.4
Avg. Stride Length [m]	5.3	7.2	7.5	7.0	7.0	6.8



Report Created: Thu 30 November 2023 17:51 GMT+10

[] Ranking at each section and finish

-:--- No data available at this section





Horse/Jockey Name	Chalkley
Final Rank	6
Fastest Section Time (Section)	0:04.40 (Overall)
Top Speed [km/h] (Section)	70.3 (1000m)
Race State	Finished



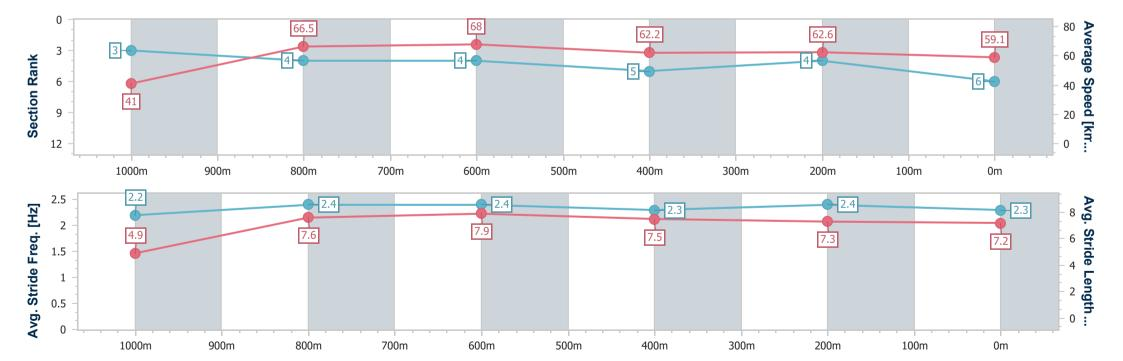
## Race 7: RACING AGAIN SATURDAY 16TH DECEMBER Class 3 Handicap - 1050m



30 November 2023 - 17:26

Track Rating: Good 4, Weather: Fine, Rail Position: True

Section	Overall	1000m	800m	600m	400m	200m
Section Times	1:00.95 [6] (0:04.40)	0:56.55 [3] (0:10.78)	0:45.77 [4] (0:10.55)	0:35.22 [4] (0:11.52)	0:23.70 [5] (0:11.53)	0:12.17 [4] (0:12.17)
Average Speed [km/h]	41.0	66.5	68.0	62.2	62.6	59.1
Top Speed [km/h]	55.6	70.3	70.0	63.3	63.5	63.1
Avg. Dist. to Rail [m]	1.1	1.5	1.3	0.9	1.6	3.5
Avg. Stride Freq. [Hz]	2.2	2.4	2.4	2.3	2.4	2.3
Avg. Stride Length [m]	4.9	7.6	7.9	7.5	7.3	7.2



Report Created: Thu 30 November 2023 17:51 GMT+10

[] Ranking at each section and finish

-:--- No data available at this section

NA No data available



Page 7/9



Horse/Jockey Name	Ixelles
Final Rank	7
Fastest Section Time (Section)	0:04.56 (Overall)
Top Speed [km/h] (Section)	70.2 (800m)
Race State	Finished



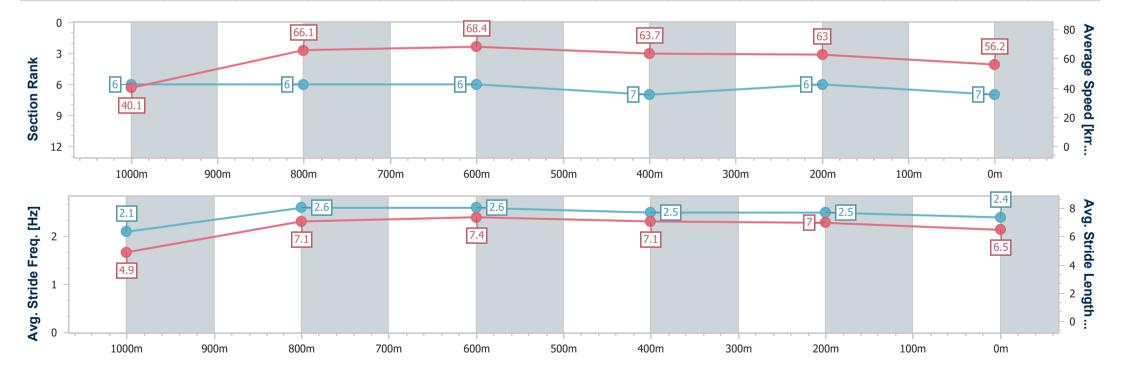
## Race 7: RACING AGAIN SATURDAY 16TH DECEMBER Class 3 Handicap - 1050m



30 November 2023 - 17:26

Track Rating: Good 4, Weather: Fine, Rail Position: True

Section	Overall	1000m	800m	600m	400m	200m
Section Times	1:01.72 [7] (0:04.56)	0:57.16 [6] (0:10.98)	0:46.18 [6] (0:10.53)	0:35.65 [6] (0:11.39)	0:24.26 [7] (0:11.43)	0:12.83 [6] (0:12.83)
Average Speed [km/h	] 40.1	66.1	68.4	63.7	63.0	56.2
Top Speed [km/h]	57.0	69.5	70.2	65.2	64.4	61.9
Avg. Dist. to Rail [m]	5.0	3.6	1.4	0.9	3.2	5.7
Avg. Stride Freq. [Hz	2.1	2.6	2.6	2.5	2.5	2.4
Avg. Stride Length [m	] 4.9	7.1	7.4	7.1	7.0	6.5



Report Created: Thu 30 November 2023 17:51 GMT+10

[] Ranking at each section and finish

-:--- No data available at this section





# Horse/Jockey Name Act Of Royalty Final Rank 8 Fastest Section Time (Section) 0:04.45 (Overall) Top Speed [km/h] (Section) 71.3 (1000m) Race State Finished



#### Mackay QLD Professional

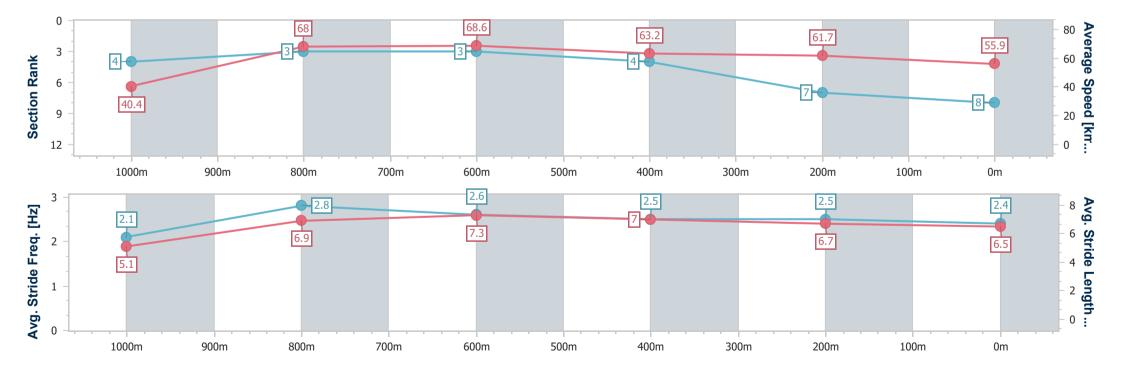
## Race 7: RACING AGAIN SATURDAY 16TH DECEMBER Class 3 Handicap - 1050m



30 November 2023 - 17:26

Track Rating: Good 4, Weather: Fine, Rail Position: True

Section	Overall	1000m	800m	600m	400m	200m
Section Times	1:01.81 [8] (0:04.45)	0:57.36 [4] (0:10.68)	0:46.68 [3] (0:10.52)	0:36.16 [3] (0:11.57)	0:24.59 [4] (0:11.71)	0:12.88 [7] (0:12.88)
Average Speed [km/h]	40.4	68.0	68.6	63.2	61.7	55.9
Top Speed [km/h]	56.2	71.3	71.3	65.1	62.3	60.5
Avg. Dist. to Rail [m]	3.6	3.7	1.2	1.6	3.5	4.5
Avg. Stride Freq. [Hz]	2.1	2.8	2.6	2.5	2.5	2.4
Avg. Stride Length [m]	5.1	6.9	7.3	7.0	6.7	6.5



Report Created: Thu 30 November 2023 17:51 GMT+10

[] Ranking at each section and finish

-:--- No data available at this section

NA No data available



Page 9/9