

Race 6: QR LEGENDS BENCHMARK 68 Handicap - 1200m





Track Rating: Good 4, Weather: Overcast, Rail Position: +3.5m Entire

Travellet	Sectio Field		s				Overall 1:09.62 (0:13.49)	1000m 0:56.13 (0:10.93)	800m 0:45.20 (0:11.18)	600m 0:34.02 (0:11.12)	400m 0:22.90 (0:11.18)	200m 0:11.72 (0:11.72)		Last 600m 0:34.02	
Tahlia Fenion Overall 1000m (0:13.97) (0:10.97) (0:11.13) (0:10.98) (0:11.15) (0:11.42) 2 10 CRACKER ESSGEE 14 68.0 0:10.91 1:09.66 [2] 0:55.92 [3]	Rank	TAB	Horse/Jockey	Barrier									Margin		Distance Travelled [m]
2 10 CRACKER ESSGEE	1	11	HEROIC MISS	5	67.9	0:10.97	1:09.62 [1]	0:55.65 [7]	0:44.68 [5]	0:33.55 [5]	0:22.57 [4]	0:11.42 [3]	1:09.62	0:33.55	
Jai Williams			Tahlia Fenlon		Overall	1000m	(0:13.97)	(0:10.97)	(0:11.13)	(0:10.98)	(0:11.15)	(0:11.42)			
3 6 SENSATIONAL REWARD	2	10	CRACKER ESSGEE	14	68.0	0:10.91	1:09.66 [2]	0:55.92 [3]	0:45.01 [2]	0:33.98 [2]	0:22.94 [1]	0:11.76 [1]	0.2L	0:33.98	+0
Justin Stanley			Jai Williams		Overall	1000m	(0:13.74)	(0:10.91)	(0:11.03)	(0:11.04)	(0:11.18)	(0:11.76)			
4 13 CASROCK 7 66.2 0:11.08 1:10.01 [4] 0:56.37 [2] 0:45.29 [3] 0:34.14 [3] 0:23.01 [3] 0:11.79 [4] 2.1L 0:34.14 -1	3	6	SENSATIONAL REWARD	8	68.1	0:10.93	1:09.67 [3]	0:56.18 [1]	0:45.25 [1]	0:34.07 [1]	0:22.94 [2]	0:11.65 [2]	0.3L	0:34.07	+0
Cejay Graham Overall 1000m (0:13.64) (0:11.08) (0:11.15) (0:11.13) (0:11.22) (0:11.79) 5 FIGEL STAR 2 66.8 0:11.12 1:10.62 [5] 0:56.81 [4] 0:45.61 [6] 0:34.46 [6] 0:23.34 [6] 0:11.91 [6] 5.6L 0:34.46 -2 Ben Thompson Overall 600m (0:13.81) (0:11.20) (0:11.15) (0:11.12) (0:11.43) (0:11.91) 6 3 BEAN DANCING Jake Molloy 12 67.1 0:11.11 1:10.68 [6] 0:56.54 [8] 0:34.16 [9] 0:23.05 [8] 0:11.74 [8] 5.9L 0:34.16 +** 7 2 QUACKERY 6 67.6 0:10.82 1:11.12 [7] 0:57.17 [6] 0:46.35 [4] 0:35.24 [4] 0:24.03 [5] 0:12.43 [5] 8.4L 0:35.24 +** Nozi Tomizawa 1000m 1000m (0:13.95) (0:10.82) (0:11.11) (0:11.21) (0:11.60) (0:12.43) 8 7 GOT THE LOT 4 66.8 <			Justin Stanley		1000m	1000m	(0:13.49)	(0:10.93)	(0:11.18)	(0:11.13)	(0:11.29)	(0:11.65)			
5 RIGEL STAR 2 66.8 0:11.12 1:10.62 [5] 0:56.81 [4] 0:45.61 [6] 0:34.46 [6] 0:23.34 [6] 0:11.91 [6] 5.6L 0:34.46 -2 Ben Thompson Overall 600m (0:13.81) (0:11.20) (0:11.15) (0:11.12) (0:11.43) (0:11.91) 6 3 BEAN DANCING 12 67.1 0:11.11 1:10.68 [6] 0:56.54 [8] 0:45.43 [8] 0:34.16 [9] 0:23.05 [8] 0:11.74 [8] 5.9L 0:34.16 +7 Jake Molloy 1000m 1000m (0:14.14) (0:11.11) (0:11.27) (0:11.11) (0:11.31) (0:11.74) 0:34.16 +7 QUACKERY 6 67.6 0:10.82 1:11.12 [7] 0:57.17 [6] 0:46.35 [4] 0:35.24 [4] 0:24.03 [5] 0:12.43 [5] 8.4L 0:35.24 +6 Nozi Tomizawa 1000m 1000m (0:13.95) (0:10.82) (0:11.11) (0:11.21) (0:11.60) (0:12.43) 8 7 GOT THE LOT 4	4	13	CASROCK	7	66.2	0:11.08	1:10.01 [4]	0:56.37 [2]	0:45.29 [3]	0:34.14 [3]	0:23.01 [3]	0:11.79 [4]	2.1L	0:34.14	-1
Ben Thompson			Cejay Graham		Overall	1000m	(0:13.64)	(0:11.08)	(0:11.15)	(0:11.13)	(0:11.22)	(0:11.79)			
6 3 BEAN DANCING Jake Molloy 1000m 1000m 1000m (0:14.14) (0:11.11) (0:11.27) (0:11.11) (0:11.27) (0:11.11) (0:11.31) (0:11.74 [8] 5.9L 0:34.16 + 4	5	5	RIGEL STAR	2	66.8	0:11.12	1:10.62 [5]	0:56.81 [4]	0:45.61 [6]	0:34.46 [6]	0:23.34 [6]	0:11.91 [6]	5.6L	0:34.46	-2
Jake Molloy 1000m 1000m (0:14.14) (0:11.27) (0:11.27) (0:11.31) (0:11.74) 7 2 QUACKERY 6 67.6 0:10.82 1:11.12 [7] 0:57.17 [6] 0:46.35 [4] 0:35.24 [4] 0:24.03 [5] 0:12.43 [5] 8.4L 0:35.24 +6 Nozi Tomizawa 1000m 1000m (0:13.95) (0:10.82) (0:11.11) (0:11.21) (0:11.60) (0:12.43) 8 7 GOT THE LOT 4 66.8 0:11.10 1:11.20 [8] 0:56.98 [9] 0:45.83 [9] 0:34.73 [8] 0:23.56 [9] 0:12.10 [9] 8.9L 0:34.73 -1 Micheal Hellyer 1000m 800m (0:14.22) (0:11.15) (0:11.10) (0:11.17) (0:11.46) (0:12.10)			Ben Thompson		Overall	600m	(0:13.81)	(0:11.20)	(0:11.15)	(0:11.12)	(0:11.43)	(0:11.91)			
7 2 QUACKERY 6 67.6 0:10.82 1:11.12 [7] 0:57.17 [6] 0:46.35 [4] 0:35.24 [4] 0:24.03 [5] 0:12.43 [5] 8.4L 0:35.24 +6 Nozi Tomizawa 1000m 1000m (0:13.95) (0:10.82) (0:11.11) (0:11.21) (0:11.60) (0:12.43) 8 7 GOT THE LOT 4 66.8 0:11.10 1:11.20 [8] 0:56.98 [9] 0:45.83 [9] 0:34.73 [8] 0:23.56 [9] 0:12.10 [9] 8.9L 0:34.73 -1 Micheal Hellyer 1000m 800m (0:14.22) (0:11.15) (0:11.10) (0:11.17) (0:11.46) (0:12.10)	6	3	BEAN DANCING	12	67.1	0:11.11	1:10.68 [6]	0:56.54 [8]	0:45.43 [8]	0:34.16 [9]	0:23.05 [8]	0:11.74 [8]	5.9L	0:34.16	+1
Nozi Tomizawa 1000m 1000m (0:13.95) (0:10.82) (0:11.11) (0:11.21) (0:11.60) (0:12.43) 8 7 GOT THE LOT 4 66.8 0:11.10 1:11.20 [8] 0:56.98 [9] 0:45.83 [9] 0:34.73 [8] 0:23.56 [9] 0:12.10 [9] 8.9L 0:34.73 -1 Micheal Hellyer 1000m 800m (0:14.22) (0:11.15) (0:11.10) (0:11.17) (0:11.46) (0:12.10)			Jake Molloy		1000m	1000m	(0:14.14)	(0:11.11)	(0:11.27)	(0:11.11)	(0:11.31)	(0:11.74)			
8 7 GOT THE LOT 4 66.8 0:11.10 1:11.20 [8] 0:56.98 [9] 0:45.83 [9] 0:34.73 [8] 0:23.56 [9] 0:12.10 [9] 8.9L 0:34.73 -1 Micheal Hellyer 1000m 800m (0:14.22) (0:11.15) (0:11.10) (0:11.17) (0:11.46) (0:12.10)	7	2	QUACKERY	6	67.6	0:10.82	1:11.12 [7]	0:57.17 [6]	0:46.35 [4]	0:35.24 [4]	0:24.03 [5]	0:12.43 [5]	8.4L	0:35.24	+6
Micheal Hellyer 1000m 800m (0:14.22) (0:11.15) (0:11.10) (0:11.17) (0:11.46) (0:12.10)			Nozi Tomizawa		1000m	1000m	(0:13.95)	(0:10.82)	(0:11.11)	(0:11.21)	(0:11.60)	(0:12.43)			
	8	7	GOT THE LOT	4	66.8	0:11.10	1:11.20 [8]	0:56.98 [9]	0:45.83 [9]	0:34.73 [8]	0:23.56 [9]	0:12.10 [9]	8.9L	0:34.73	-1
9 4 GET WHAT YOU GIVE 3 67.8 0:11.05 1:11.22 [9] 0:57.32 [5] 0:46.19 [7] 0:34.98 [7] 0:23.93 [7] 0:12.39 [7] 9L 0:34.98 +(Micheal Hellyer		1000m	800m	(0:14.22)	(0:11.15)	(0:11.10)	(0:11.17)	(0:11.46)	(0:12.10)			
3 DET WHAT TOO GIVE 5 TO THE CONTROL OF THE CONTROL	9	4	GET WHAT YOU GIVE	3	67.8	0:11.05	1:11.22 [9]	0:57.32 [5]	0:46.19 [7]	0:34.98 [7]	0:23.93 [7]	0:12.39 [7]	9L	0:34.98	+0
Emily Lang Overall 600m (0:13.90) (0:11.13) (0:11.21) (0:11.05) (0:11.54) (0:12.39)			Emily Lang		Overall	600m	(0:13.90)	(0:11.13)	(0:11.21)	(0:11.05)	(0:11.54)	(0:12.39)			

Scratched: Magic In Me (#9), Menari Magic (#12), Tecoma Street (#14), Kinetic (#8), Harlequin Field (#1)

Report Created: Fri 15 December 2023 16:49 GMT (Note: Timing is based on position data)

[] Ranking at each section and finish .:-..- No data available at this section

NA

No data available at this sect No data available SCN Saddle cloth number
DNF Did not finish
DNT Did not track





Horse/Jockey Name	Heroic Miss
Final Rank	1
Fastest Section Time (Section)	0:10.97 (1000m)
Top Speed [km/h] (Section)	67.9 (Overall)
Pace State	Finished



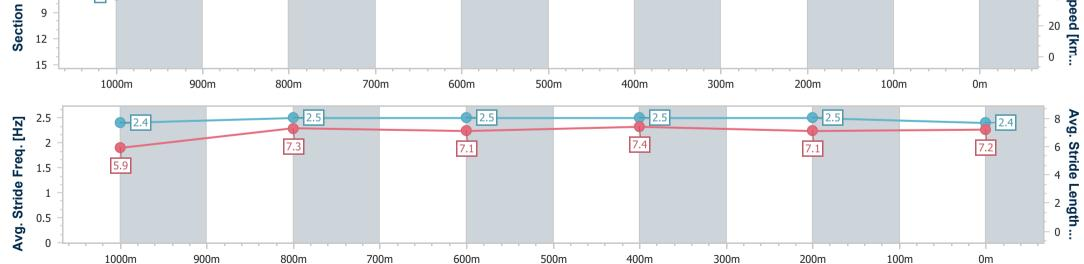
Race 6: QR LEGENDS BENCHMARK 68 Handicap - 1200m



15 December 2023 - 16:26

Fin	nished	Track Rating: Good 4, Weather: Overcast, Rail Position: +3.5m
		Entire

								,	Entire	,		
Section	Overall	1000m	800m	600m	400m	200m						
Section Times	1:09.62 [1] (0:13.97)	0:55.65 [7] (0:10.97)	0:44.68 [5] (0:11.13)	0:33.55 [5] (0:10.98)	0:22.57 [4] (0:11.15)	0:11.42 [3] (0:11.42)						
Average Speed [km/h]	51.4	66.0	64.3	65.4	64.5	63.0						
Top Speed [km/h]	67.9	67.8	65.1	66.1	65.3	64.3						
Avg. Dist. to Rail [m]	5.0	1.0	0.9	1.0	0.9	1.1						
Avg. Stride Freq. [Hz]	2.4	2.5	2.5	2.5	2.5	2.4						
Avg. Stride Length [m]	5.9	7.3	7.1	7.4	7.1	7.2						
0 - 3 - 51.4 - 7 - 7 - 7 - 7 - 7 - 7 - 7 - 7 - 7 -		5			64.3		65.4	3	64.5		63	80 Average Spee



Report Created: Fri 15 December 2023 16:49 GMT+10

Ranking at each section and finish []

No data available at this section -:----





Horse/Jockey Name	Cracker Essgee
Final Rank	2
Fastest Section Time (Section)	0:10.91 (1000m)
Top Speed [km/h] (Section)	68.0 (Overall)
Race State	Finished



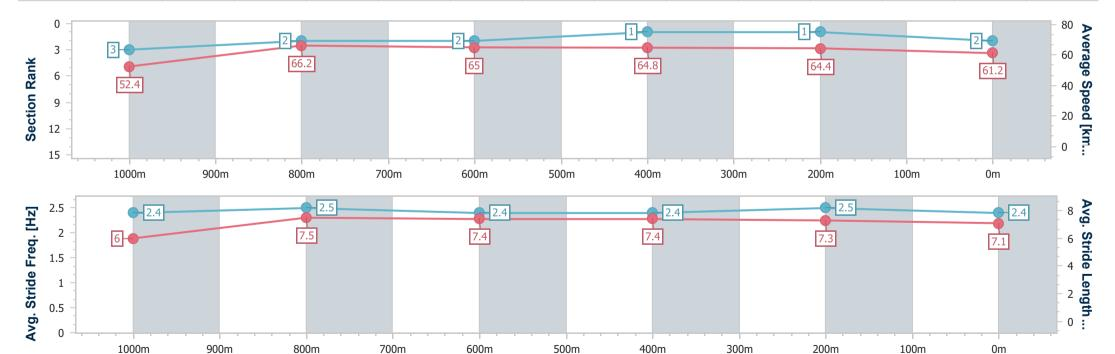
Race 6: QR LEGENDS BENCHMARK 68 Handicap - 1200m



15 December 2023 - 16:26

Track Rating: Good 4, Weather: Overcast, Rail Position: +3.5m Entire

Section	Overall	1000m	800m	600m	400m	200m
Section Times	1:09.66 [2] (0:13.74)	0:55.92 [3] (0:10.91)	0:45.01 [2] (0:11.03)	0:33.98 [2] (0:11.04)	0:22.94 [1] (0:11.18)	0:11.76 [1] (0:11.76)
Average Speed [km/h]	52.4	66.2	65.0	64.8	64.4	61.2
Top Speed [km/h]	68.0	67.8	66.0	65.8	65.4	63.0
Avg. Dist. to Rail [m]	8.3	0.7	1.0	0.9	0.5	1.0
Avg. Stride Freq. [Hz]	2.4	2.5	2.4	2.4	2.5	2.4
Avg. Stride Length [m]	6.0	7.5	7.4	7.4	7.3	7.1



Report Created: Fri 15 December 2023 16:49 GMT+10

[] Ranking at each section and finish

-:--- No data available at this section





Horse/Jockey Name Final Rank Fastest Section Time (Section) Top Speed [km/h] (Section) Race State Sensational Reward 0:10.93 (1000m) 68.1 (1000m) Finished



Ipswich QLD Professional

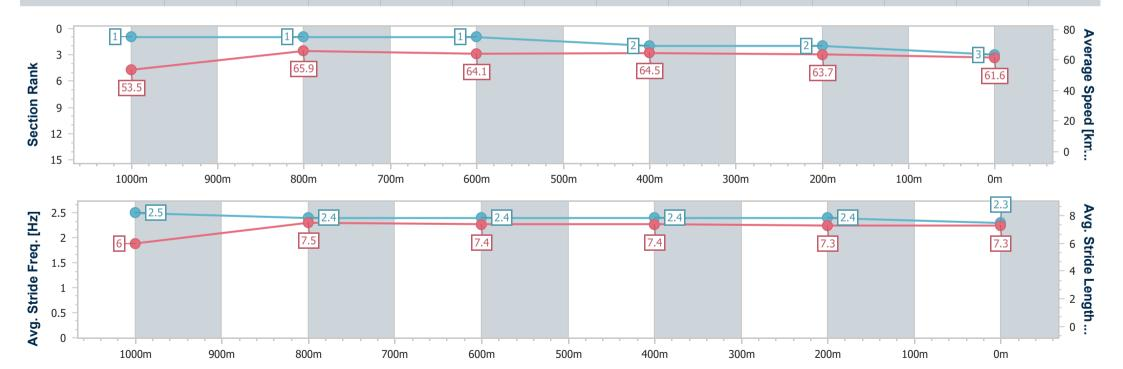
Race 6: QR LEGENDS BENCHMARK 68 Handicap - 1200m



15 December 2023 - 16:26

Track Rating: Good 4, Weather: Overcast, Rail Position: +3.5m Entire

Section	Overall	1000m	800m	600m	400m	200m
Section Times	1:09.67 [3] (0:13.49)	0:56.18 [1] (0:10.93)	0:45.25 [1] (0:11.18)	0:34.07 [1] (0:11.13)	0:22.94 [2] (0:11.29)	0:11.65 [2] (0:11.65)
Average Speed [km/h]	53.5	65.9	64.1	64.5	63.7	61.6
Top Speed [km/h]	67.8	68.1	65.4	65.6	64.2	63.9
Avg. Dist. to Rail [m]	6.5	0.8	1.1	1.0	1.2	2.0
Avg. Stride Freq. [Hz]	2.5	2.4	2.4	2.4	2.4	2.3
Avg. Stride Length [m]	6.0	7.5	7.4	7.4	7.3	7.3



Report Created: Fri 15 December 2023 16:49 GMT+10

[] Ranking at each section and finish

-:--- No data available at this section





Horse/Jockey Name	Casrock
Final Rank	4
Fastest Section Time (Section)	0:11.08 (1000m)
Top Speed [km/h] (Section)	66.2 (Overall)
Race State	Finished



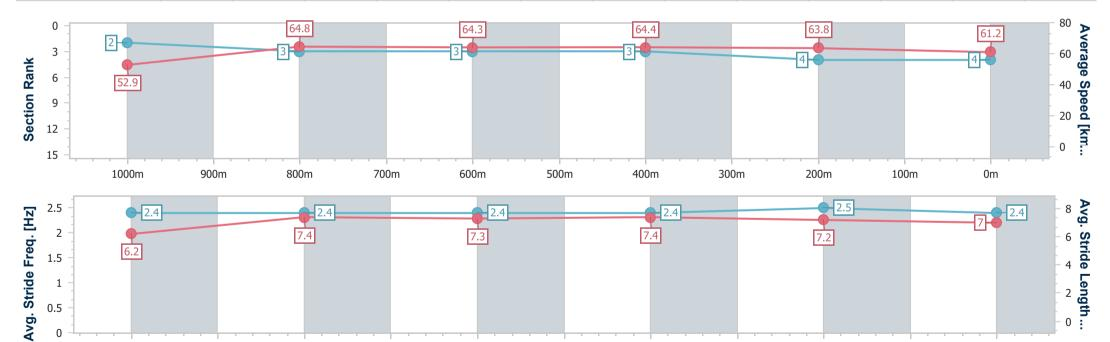
Race 6: QR LEGENDS BENCHMARK 68 Handicap - 1200m



15 December 2023 - 16:26

Track Rating: Good 4, Weather: Overcast, Rail Position: +3.5m

Section	Overall	1000m	800m	600m	400m	200m
Section Times	1:10.01 [4] (0:13.64)	0:56.37 [2] (0:11.08)	0:45.29 [3] (0:11.15)	0:34.14 [3] (0:11.13)	0:23.01 [3] (0:11.22)	0:11.79 [4] (0:11.79)
Average Speed [km/h]	52.9	64.8	64.3	64.4	63.8	61.2
Top Speed [km/h]	66.2	65.9	65.1	65.4	64.7	64.1
Avg. Dist. to Rail [m]	5.0	0.3	1.0	1.1	0.7	0.3
Avg. Stride Freq. [Hz]	2.4	2.4	2.4	2.4	2.5	2.4
Avg. Stride Length [m]	6.2	7.4	7.3	7.4	7.2	7.0



500m

400m

300m

200m

Report Created: Fri 15 December 2023 16:49 GMT+10

900m

800m

700m

600m

[] Ranking at each section and finish

-:--- No data available at this section

1000m

NA No data available



0m

100m



Horse/Jockey Name Rigel Star Final Rank 5 Fastest Section Time (Section) Top Speed [km/h] (Section) Race State Rigel Star 66.8 (Overall) Finished



Ipswich QLD Professional

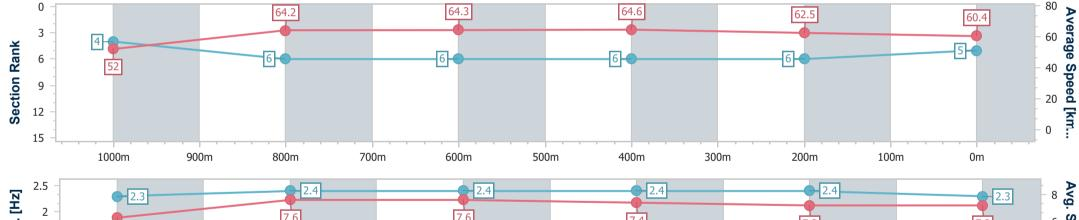
Race 6: QR LEGENDS BENCHMARK 68 Handicap - 1200m

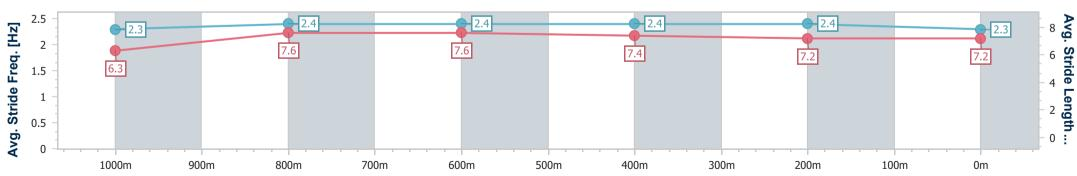


15 December 2023 - 16:26

Track Rating: Good 4, Weather: Overcast, Rail Position: +3.5m Entire

Section	Overall	1000m	800m	600m	400m	200m
Section Times	1:10.62 [5] (0:13.81)	0:56.81 [4] (0:11.20)	0:45.61 [6] (0:11.15)	0:34.46 [6] (0:11.12)	0:23.34 [6] (0:11.43)	0:11.91 [6] (0:11.91)
Average Speed [km/h]	52.0	64.2	64.3	64.6	62.5	60.4
Top Speed [km/h]	66.8	66.2	66.1	66.3	63.6	63.1
Avg. Dist. to Rail [m]	2.7	0.2	1.2	1.1	1.3	0.9
Avg. Stride Freq. [Hz]	2.3	2.4	2.4	2.4	2.4	2.3
Avg. Stride Length [m]	6.3	7.6	7.6	7.4	7.2	7.2





Report Created: Fri 15 December 2023 16:49 GMT+10

[] Ranking at each section and finish

-:--- No data available at this section





Horse/Jockey Name	Bean Dancing
Final Rank	6
Fastest Section Time (Section)	0:11.11 (1000m)
Top Speed [km/h] (Section)	67.1 (1000m)
Race State	Finished



Race 6: QR LEGENDS BENCHMARK 68 Handicap - 1200m



15 December 2023 - 16:26

Track Rating: Good 4, Weather: Overcast, Rail Position: +3.5m Entire

Section	Overall	1000m	800m	600m	400m	200m						
Section Times	1:10.68 [6] (0:14.14)	0:56.54 [8] (0:11.11)	0:45.43 [8] (0:11.27)	0:34.16 [9] (0:11.11)	0:23.05 [8] (0:11.31)	0:11.74 [8] (0:11.74)						
Average Speed [km/h]	51.0	64.9	63.7	64.8	63.5	61.2						
Top Speed [km/h]	66.4	67.1	64.8	65.1	64.8	62.5		'				
Avg. Dist. to Rail [m]	6.1	0.5	0.4	0.6	0.7	1.3						
Avg. Stride Freq. [Hz]	2.3	2.4	2.4	2.4	2.4	2.3						
Avg. Stride Length [m]	6.3	7.5	7.4	7.6	7.5	7.4						
Section Rank 3 - 51 12 - 8		8			9		64.8		63.5		61.2	80 Average Speed [km
1000m	900m	800)m	700m	600m	500m	400m	300m	200m	100m	0m	
2.5 - 2.1 - 2.5 -	3	7	.5		7.4		7.6		7.5		7.4	8 6 4 2 0

500m

400m

300m

200m

Report Created: Fri 15 December 2023 16:49 GMT+10

900m

800m

700m

600m

[] Ranking at each section and finish

-:--- No data available at this section

1000m

NA No data available



0m

100m



Horse/Jockey Name	Quackery
Final Rank	7
Fastest Section Time (Section)	0:10.82 (1000m)
Top Speed [km/h] (Section)	67.6 (1000m)
Race State	Finished



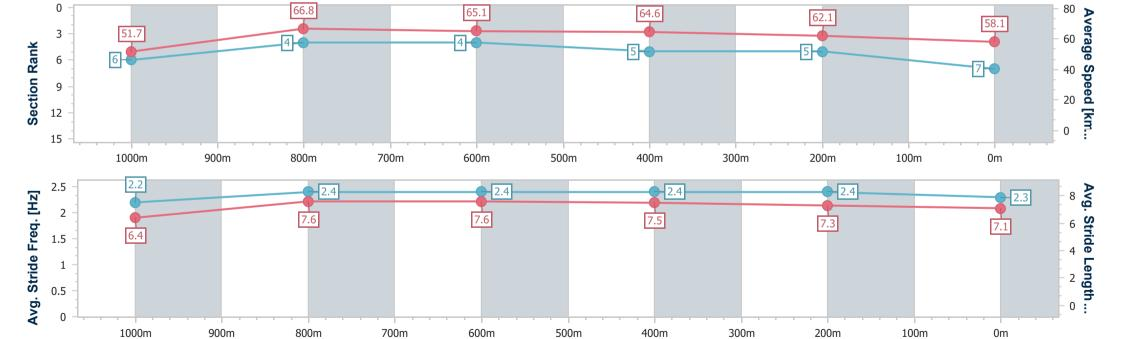
Race 6: QR LEGENDS BENCHMARK 68 Handicap - 1200m



15 December 2023 - 16:26

Track Rating: Good 4, Weather: Overcast, Rail Position: +3.5m

Section	Overall	1000m	800m	600m	400m	200m
Section Times	1:11.12 [7] (0:13.95)	0:57.17 [6] (0:10.82)	0:46.35 [4] (0:11.11)	0:35.24 [4] (0:11.21)	0:24.03 [5] (0:11.60)	0:12.43 [5] (0:12.43)
Average Speed [km/h]	51.7	66.8	65.1	64.6	62.1	58.1
Top Speed [km/h]	67.4	67.6	66.3	65.0	64.0	61.0
Avg. Dist. to Rail [m]	5.6	2.3	1.2	1.0	1.5	2.7
Avg. Stride Freq. [Hz]	2.2	2.4	2.4	2.4	2.4	2.3
Avg. Stride Length [m]	6.4	7.6	7.6	7.5	7.3	7.1



Report Created: Fri 15 December 2023 16:49 GMT+10

[] Ranking at each section and finish

-:--- No data available at this section





Horse/Jockey Name	Got The Lot
Final Rank	8
Fastest Section Time (Section)	0:11.10 (800m)
Top Speed [km/h] (Section)	66.8 (1000m)
Race State	Finished



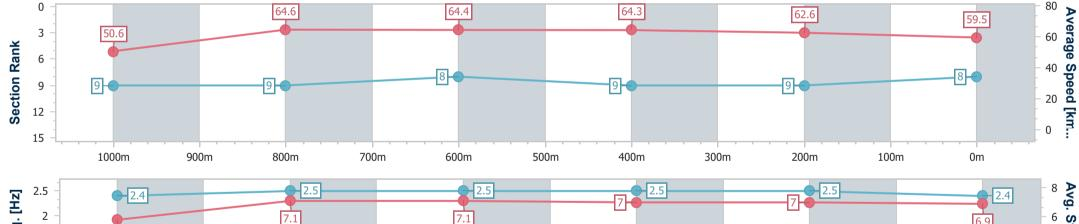
Race 6: QR LEGENDS BENCHMARK 68 Handicap - 1200m

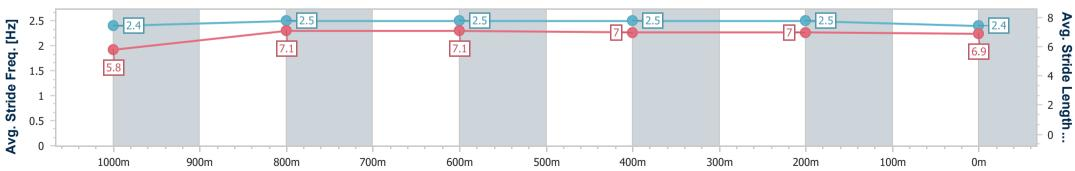


15 December 2023 - 16:26

Track Rating: Good 4, Weather: Overcast, Rail Position: +3.5m

Section	Overall	1000m	800m	600m	400m	200m			
Section Times	1:11.20 [8] (0:14.22)	0:56.98 [9] (0:11.15)	0:45.83 [9] (0:11.10)	0:34.73 [8] (0:11.17)	0:23.56 [9] (0:11.46)	0:12.10 [9] (0:12.10)			
Average Speed [km/h]	50.6	64.6	64.4	64.3	62.6	59.5			
Top Speed [km/h]	66.6	66.8	65.0	65.2	63.6	61.6			
Avg. Dist. to Rail [m]	3.4	0.5	1.5	1.3	0.9	1.2			
Avg. Stride Freq. [Hz]	2.4	2.5	2.5	2.5	2.5	2.4			
Avg. Stride Length [m]	5.8	7.1	7.1	7.0	7.0	6.9			





Report Created: Fri 15 December 2023 16:49 GMT+10

[] Ranking at each section and finish

-:--- No data available at this section

NA No data available



Page 9/10



Horse/Jockey Name	Get What You Give
Final Rank	9
Fastest Section Time (Section)	0:11.05 (600m)
Top Speed [km/h] (Section)	67.8 (Overall)
Race State	Finished



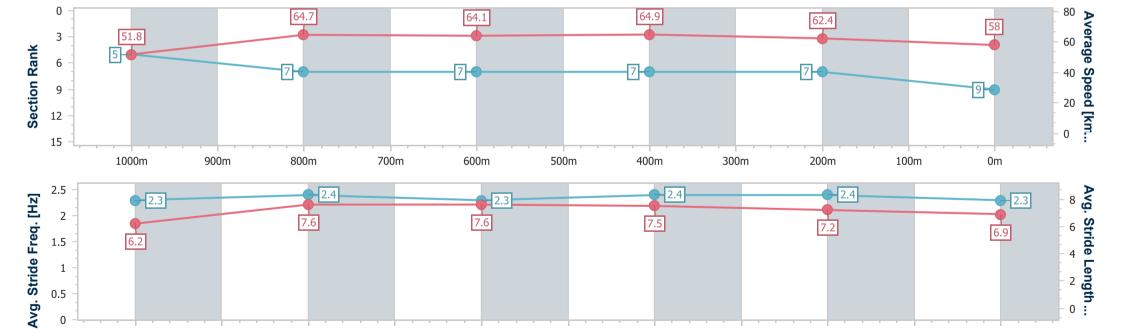
Race 6: QR LEGENDS BENCHMARK 68 Handicap - 1200m



15 December 2023 - 16:26

Track Rating: Good 4, Weather: Overcast, Rail Position: +3.5m

Section	Overall	1000m	800m	600m	400m	200m				
Section Times	1:11.22 [9] (0:13.90)	0:57.32 [5] (0:11.13)	0:46.19 [7] (0:11.21)	0:34.98 [7] (0:11.05)	0:23.93 [7] (0:11.54)	0:12.39 [7] (0:12.39)				
Average Speed [km/h]	51.8	64.7	64.1	64.9	62.4	58.0				
Top Speed [km/h]	67.8	67.6	65.1	65.6	64.5	61.0				
Avg. Dist. to Rail [m]	2.4	0.5	0.6	0.5	0.5	0.4				
Avg. Stride Freq. [Hz]	2.3	2.4	2.3	2.4	2.4	2.3				
Avg. Stride Length [m]	6.2	7.6	7.6	7.5	7.2	6.9				



500m

600m

400m

300m

200m

Report Created: Fri 15 December 2023 16:49 GMT+10

900m

800m

700m

[] Ranking at each section and finish

-:--- No data available at this section

1000m

NA No data available



0m

100m