

Race 3: Ladbroke Racing Club QTIS Maiden Handicap - 1050m

22 December 2023 - 13:32



Track Rating: Good 4, Weather: Overcast, Rail Position: True

Section Field		5				Overall 1:01.58 (0:04.44)	1000m 0:57.14 (0:11.07)	800m 0:46.07 (0:10.93)	600m 0:35.14 (0:11.49)	400m 0:23.65 (0:11.42)	200m 0:12.23 (0:12.23)		Last 600m 0:35.14	
Rank	TAB	B Horse/Jockey	Barrier	Top Speed [km/h]	Fastest Section							Margin		Distance Travelled [m]
1	10	ICE SKATER	6	69.0	0:04.50	1:01.58 [1]	0:57.08 [2]	0:45.78 [3]	0:34.98 [3]	0:23.53 [3]	0:12.23 [1]	1:01.58	0:34.98	
		Adrian Layt		800m	Overall	(0:04.50)	(0:11.30)	(0:10.80)	(0:11.45)	(0:11.30)	(0:12.23)			
2	9	DIVINE KAMEHALANI	2	67.3	0:04.89	1:01.75 [2]	0:56.86 [10]	0:45.58 [8]	0:34.74 [6]	0:23.32 [7]	0:11.86 [6]	1L	0:34.74	-6
		Dale Evans		800m	Overall	(0:04.89)	(0:11.28)	(0:10.84)	(0:11.42)	(0:11.46)	(0:11.86)			
3	5	BICEPS	13	66.7	0:04.82	1:01.90 [3]	0:57.08 [7]	0:45.74 [7]	0:34.71 [8]	0:23.29 [8]	0:11.96 [7]	1.8L	0:34.71	-2
		Les Tilley		800m	Overall	(0:04.82)	(0:11.34)	(0:11.03)	(0:11.42)	(0:11.33)	(0:11.96)			
4	6	HEROIC EAGLE	12	67.8	0:04.52	1:01.92 [4]	0:57.40 [4]	0:46.03 [5]	0:35.10 [5]	0:23.68 [5]	0:12.11 [4]	1.9L	0:35.10	-2
		Tahlia Fenlon		800m	Overall	(0:04.52)	(0:11.37)	(0:10.93)	(0:11.42)	(0:11.57)	(0:12.11)			
5	12	GOLDIE'S POWER	1	68.1	0:04.50	1:01.94 [5]	0:57.44 [3]	0:46.26 [2]	0:35.39 [2]	0:24.01 [1]	0:12.31 [2]	2L	0:35.39	-10
		Olivia Kendal		1000m	Overall	(0:04.50)	(0:11.18)	(0:10.87)	(0:11.38)	(0:11.70)	(0:12.31)			
6	7	SNUGGLE BANG YAHOO	5	67.4	0:04.44	1:02.07 [6]	0:57.63 [1]	0:46.56 [1]	0:35.63 [1]	0:24.10 [2]	0:12.38 [3]	2.8L	0:35.63	+2
		McKenzie Apel		1000m	Overall	(0:04.44)	(0:11.07)	(0:10.93)	(0:11.53)	(0:11.72)	(0:12.38)			
7	4	HIDDEN KNOWLEDGE	11	67.7	0:04.86	1:02.34 [7]	0:57.48 [9]	0:46.21 [6]	0:35.29 [7]	0:23.94 [6]	0:12.49 [5]	4.3L	0:35.29	-3
		Justin Huxtable		800m	Overall	(0:04.86)	(0:11.27)	(0:10.92)	(0:11.35)	(0:11.45)	(0:12.49)			
8	11	SWEET CATENA	4	67.4	0:04.65	1:02.35 [8]	0:57.70 [5]	0:46.50 [4]	0:35.58 [4]	0:24.11 [4]	0:12.37 [8]	4.4L	0:35.58	-7
		Raul Silvera Olivera		800m	Overall	(0:04.65)	(0:11.20)	(0:10.92)	(0:11.47)	(0:11.74)	(0:12.37)			
9	1	KING INTEFT	3	66.2	0:04.97	1:02.60 [9]	0:57.63 [11]	0:46.09 [11]	0:34.95 [9]	0:23.30 [10]	0:11.96 [9]	5.7L	0:34.95	-7
		Gabrielle Semmens		800m	Overall	(0:04.97)	(0:11.54)	(0:11.14)	(0:11.65)	(0:11.34)	(0:11.96)			
10	8	CYBER JAM	9	64.9	0:04.85	1:03.15 [10]	0:58.30 [8]	0:46.71 [10]	0:35.39 [10]	0:23.93 [9]	0:12.45 [10]	9L	0:35.39	+1
		Chris Whiteley		1000m	Overall	(0:04.85)	(0:11.59)	(0:11.32)	(0:11.46)	(0:11.48)	(0:12.45)			

Scratched: Imperium (#13), Riverview Red (#3)

Report Created: Fri 22 December 2023 13:57 GMT (Note: Timing is based on position data)

[] Ranking at each section and finish No data available at this section

No data available

NA

SCN Saddle cloth number DNF Did not finish

DNT Did not track





Race 3: Ladbroke Racing Club QTIS Maiden Handicap - 1050m

22 December 2023 - 13:32



Track Rating: Good 4, Weather: Overcast, Rail Position: True

Section Field		5				Overall 1:01.58 (0:04.44)	1000m 0:57.14 (0:11.07)	800m 0:46.07 (0:10.93)	600m 0:35.14 (0:11.49)	400m 0:23.65 (0:11.42)	200m 0:12.23 (0:12.23)		Last 600m 0:35.14	
Rank	TAE	B Horse/Jockey	Barrier	Top Speed [km/h]	Fastest Section							Margin		Distance Travelled [m]
11	2	MISHANI OUTLAW	7	65.0	0:04.72	1:07.21 [11]	1:02.49 [6]	0:50.78 [9]	0:39.25 [11]	0:26.83 [11]	0:13.89 [11]	32.8L	0:39.25	-5
		Ashley Butler		1000m	Overall	(0:04.72)	(0:11.71)	(0:11.53)	(0:12.42)	(0:12.94)	(0:13.89)			

Scratched: Imperium (#13), Riverview Red (#3)



Page 2/13



Horse/Jockey Name Ice Skater Final Rank 1 Fastest Section Time (Section) 0:04.50 (Overall) Top Speed [km/h] (Section) 69.0 (800m) Race State Finished



Mackay QLD Professional

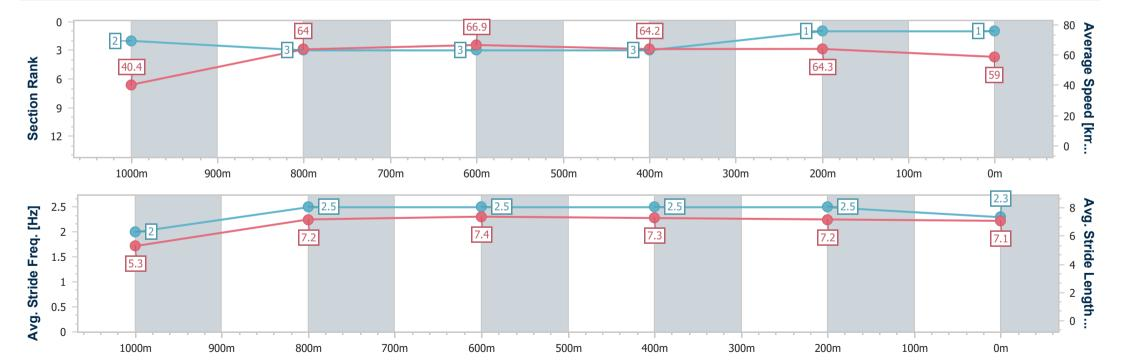
Race 3: Ladbroke Racing Club QTIS Maiden Handicap - 1050m



22 December 2023 - 13:32

Track Rating: Good 4, Weather: Overcast, Rail Position: True

Section	Overall	1000m	800m	600m	400m	200m			
Section Times	1:01.58 [1] (0:04.50)	0:57.08 [2] (0:11.30)	0:45.78 [3] (0:10.80)	0:34.98 [3] (0:11.45)	0:23.53 [3] (0:11.30)	0:12.23 [1] (0:12.23)			
Average Speed [km/h]	40.4	64.0	66.9	64.2	64.3	59.0			
Top Speed [km/h]	56.4	67.5	69.0	65.0	65.0	62.5			
Avg. Dist. to Rail [m]	4.2	2.6	1.3	2.8	3.7	4.7			
Avg. Stride Freq. [Hz]	2.0	2.5	2.5	2.5	2.5	2.3			
Avg. Stride Length [m]	5.3	7.2	7.4	7.3	7.2	7.1			



Report Created: Fri 22 December 2023 13:57 GMT+10

[] Ranking at each section and finish

-:--- No data available at this section

NA No data available



Page 3/13



Horse/Jockey Name	Divine Kamehalani
Final Rank	2
Fastest Section Time (Section)	0:04.89 (Overall)
Top Speed [km/h] (Section)	67.3 (800m)
Race State	Finished



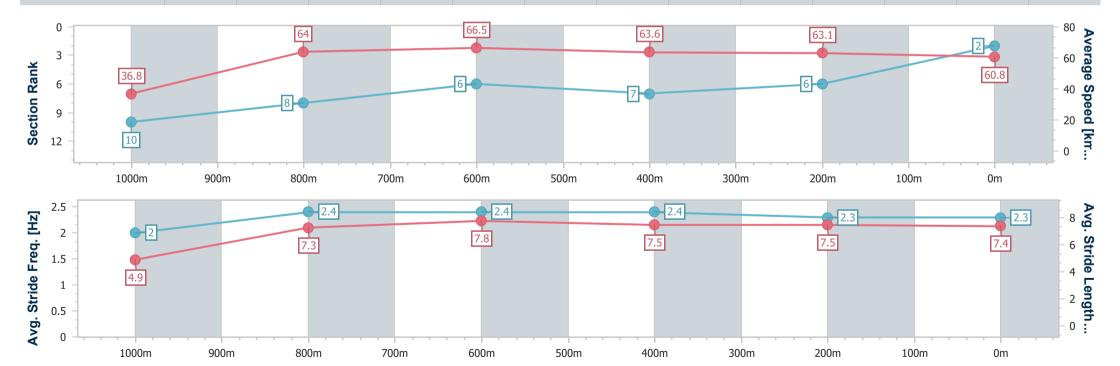
Race 3: Ladbroke Racing Club QTIS Maiden Handicap - 1050m



22 December 2023 - 13:32

Track Rating: Good 4, Weather: Overcast, Rail Position: True

Section	Overall	1000m	800m	600m	400m	200m						
Section Times	1:01.75 [2] (0:04.89)	0:56.86 [10] (0:11.28)	0:45.58 [8] (0:10.84)	0:34.74 [6] (0:11.42)	0:23.32 [7] (0:11.46)	0:11.86 [6] (0:11.86)						
Average Speed [km/h]	36.8	64.0	66.5	63.6	63.1	60.8						
Top Speed [km/h]	52.7	66.4	67.3	64.3	64.0	63.3					·	
Avg. Dist. to Rail [m]	0.7	0.3	0.4	1.2	2.9	2.9						
Avg. Stride Freq. [Hz]	2.0	2.4	2.4	2.4	2.3	2.3					·	
Avg. Stride Length [m]	4.9	7.3	7.8	7.5	7.5	7.4						



Report Created: Fri 22 December 2023 13:57 GMT+10

[] Ranking at each section and finish

-:--- No data available at this section

NA No data available



Page 4/13



Horse/Jockey Name	Biceps
Final Rank	3
Fastest Section Time (Section)	0:04.82 (Overall)
Top Speed [km/h] (Section)	66.7 (800m)
Race State	Finished



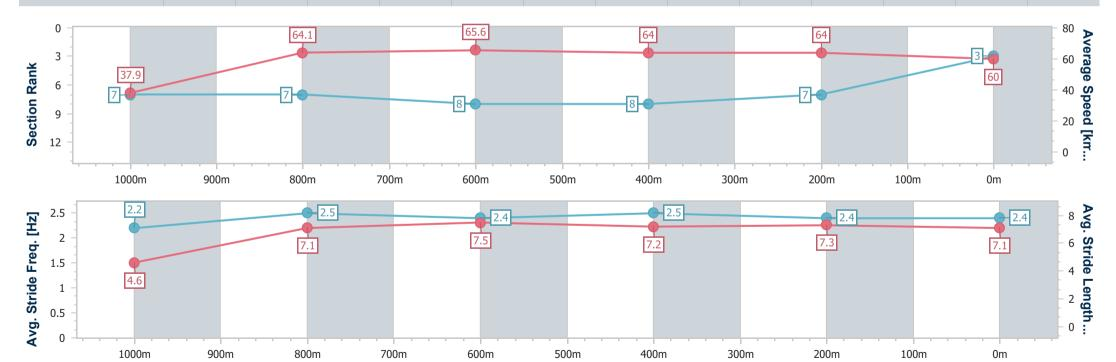
Race 3: Ladbroke Racing Club QTIS Maiden Handicap - 1050m



22 December 2023 - 13:32

Track Rating: Good 4, Weather: Overcast, Rail Position: True

Section	Overall	1000m	800m	600m	400m	200m
Section Times	1:01.90 [3] (0:04.82)	0:57.08 [7] (0:11.34)	0:45.74 [7] (0:11.03)	0:34.71 [8] (0:11.42)	0:23.29 [8] (0:11.33)	0:11.96 [7] (0:11.96)
Average Speed [km/h]	37.9	64.1	65.6	64.0	64.0	60.0
Top Speed [km/h]	54.3	66.7	66.7	64.8	64.9	63.8
Avg. Dist. to Rail [m]	8.7	5.7	1.3	1.9	3.7	8.2
Avg. Stride Freq. [Hz]	2.2	2.5	2.4	2.5	2.4	2.4
Avg. Stride Length [m]	4.6	7.1	7.5	7.2	7.3	7.1



Report Created: Fri 22 December 2023 13:57 GMT+10

[] Ranking at each section and finish

-:--- No data available at this section

NA No data available





Horse/Jockey Name Final Rank Fastest Section Time (Section) Top Speed [km/h] (Section) Race State Heroic Eagle 4 0:04.52 (Overall) 67.8 (800m) Finished



Mackay QLD Professional

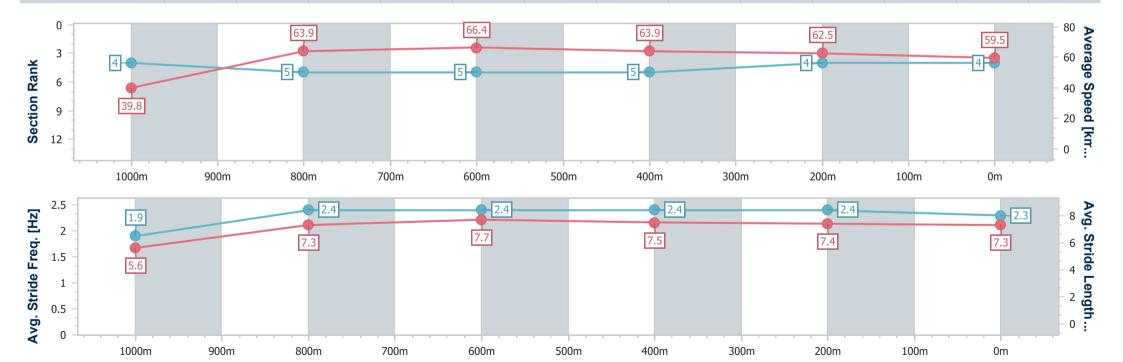
Race 3: Ladbroke Racing Club QTIS Maiden Handicap - 1050m



22 December 2023 - 13:32

Track Rating: Good 4, Weather: Overcast, Rail Position: True

Section	Overall	1000m	800m	600m	400m	200m
Section Times	1:01.92 [4] (0:04.52)	0:57.40 [4] (0:11.37)	0:46.03 [5] (0:10.93)	0:35.10 [5] (0:11.42)	0:23.68 [5] (0:11.57)	0:12.11 [4] (0:12.11)
Average Speed [km/h]	39.8	63.9	66.4	63.9	62.5	59.5
Top Speed [km/h]	54.6	66.8	67.8	65.3	63.5	63.4
Avg. Dist. to Rail [m]	7.1	4.0	2.1	1.8	3.4	5.7
Avg. Stride Freq. [Hz]	1.9	2.4	2.4	2.4	2.4	2.3
Avg. Stride Length [m]	5.6	7.3	7.7	7.5	7.4	7.3



Report Created: Fri 22 December 2023 13:57 GMT+10

[] Ranking at each section and finish

-:--- No data available at this section

NA No data available



Page 6/13



Horse/Jockey Name Final Rank Fastest Section Time (Section) Top Speed [km/h] (Section) Race State Goldie's Power 5 0:04.50 (Overall) 68.1 (1000m) Finished



Mackay QLD Professional

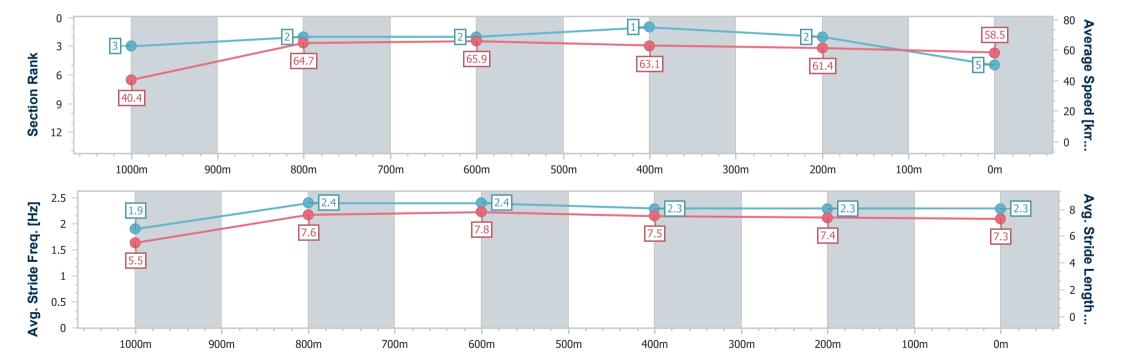
Race 3: Ladbroke Racing Club QTIS Maiden Handicap - 1050m



22 December 2023 - 13:32

Track Rating: Good 4, Weather: Overcast, Rail Position: True

Section	Overall	1000m	800m	600m	400m	200m
Section Times	1:01.94 [5] (0:04.50)	0:57.44 [3] (0:11.18)	0:46.26 [2] (0:10.87)	0:35.39 [2] (0:11.38)	0:24.01 [1] (0:11.70)	0:12.31 [2] (0:12.31)
Average Speed [km/h]	40.4	64.7	65.9	63.1	61.4	58.5
Top Speed [km/h]	53.5	68.1	68.1	65.2	62.2	61.0
Avg. Dist. to Rail [m]	1.8	0.9	0.5	0.7	0.5	0.5
Avg. Stride Freq. [Hz]	1.9	2.4	2.4	2.3	2.3	2.3
Avg. Stride Length [m]	5.5	7.6	7.8	7.5	7.4	7.3



Report Created: Fri 22 December 2023 13:57 GMT+10

[] Ranking at each section and finish

-:--- No data available at this section

NA No data available





Horse/Jockey Name Final Rank Fastest Section Time (Section) Top Speed [km/h] (Section) Race State Snuggle Bang Yahoo 6 0:04.44 (Overall) 67.4 (1000m) Finished



Mackay QLD Professional

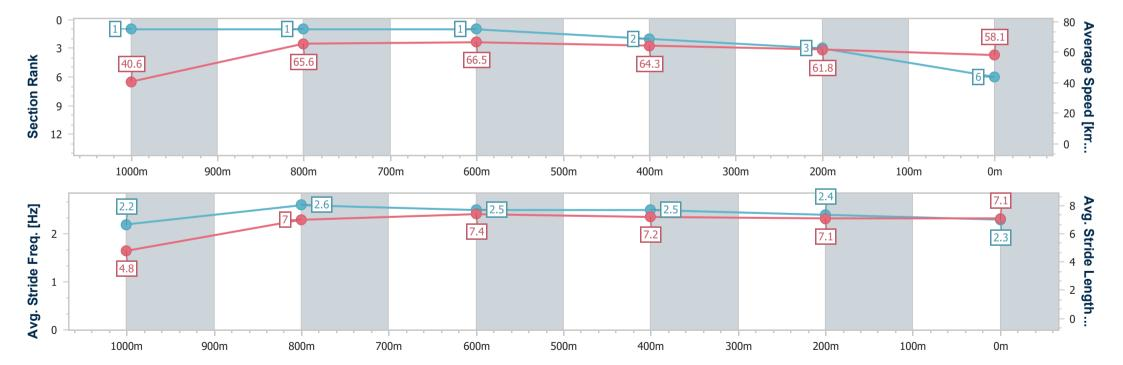
Race 3: Ladbroke Racing Club QTIS Maiden Handicap - 1050m



22 December 2023 - 13:32

Track Rating: Good 4, Weather: Overcast, Rail Position: True

Section	Overall	1000m	800m	600m	400m	200m			
Section Times	1:02.07 [6] (0:04.44)	0:57.63 [1] (0:11.07)	0:46.56 [1] (0:10.93)	0:35.63 [1] (0:11.53)	0:24.10 [2] (0:11.72)	0:12.38 [3] (0:12.38)			
Average Speed [km/h]	40.6	65.6	66.5	64.3	61.8	58.1			
Top Speed [km/h]	56.2	67.4	67.4	66.1	63.5	61.1			
Avg. Dist. to Rail [m]	4.2	2.9	2.6	4.0	2.6	3.7			
Avg. Stride Freq. [Hz]	2.2	2.6	2.5	2.5	2.4	2.3			
Avg. Stride Length [m]	4.8	7.0	7.4	7.2	7.1	7.1			



Report Created: Fri 22 December 2023 13:57 GMT+10

[] Ranking at each section and finish

-:--- No data available at this section

NA No data available



Page 8/13



Horse/Jockey Name	Hidden Knowledge
Final Rank	7
Fastest Section Time (Section)	0:04.86 (Overall)
Top Speed [km/h] (Section)	67.7 (800m)
Race State	Finished



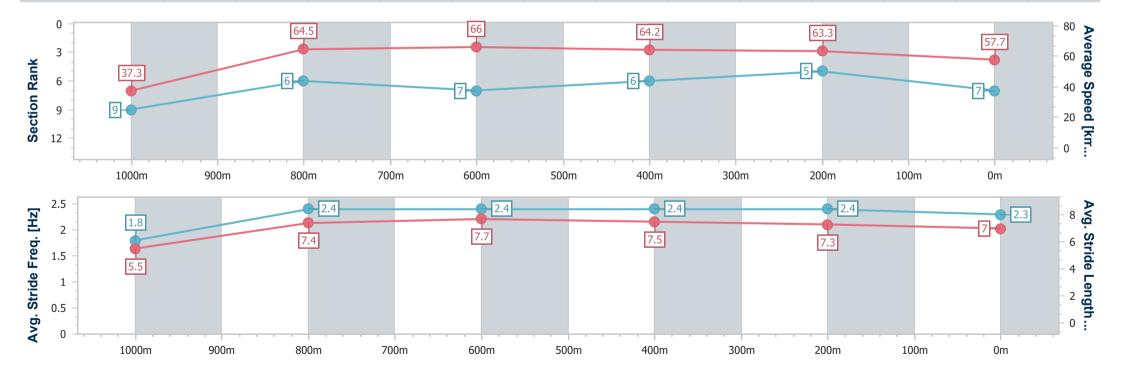
Race 3: Ladbroke Racing Club QTIS Maiden Handicap - 1050m



22 December 2023 - 13:32

Track Rating: Good 4, Weather: Overcast, Rail Position: True

Section	Overall	1000m	800m	600m	400m	200m
Section Times	1:02.34 [7] (0:04.86)	0:57.48 [9] (0:11.27)	0:46.21 [6] (0:10.92)	0:35.29 [7] (0:11.35)	0:23.94 [6] (0:11.45)	0:12.49 [5] (0:12.49)
Average Speed [km/h]	37.3	64.5	66.0	64.2	63.3	57.7
Top Speed [km/h]	54.2	67.1	67.7	65.3	65.2	62.6
Avg. Dist. to Rail [m]	7.8	4.8	1.6	1.5	4.0	5.7
Avg. Stride Freq. [Hz]	1.8	2.4	2.4	2.4	2.4	2.3
Avg. Stride Length [m]	5.5	7.4	7.7	7.5	7.3	7.0



Report Created: Fri 22 December 2023 13:57 GMT+10

[] Ranking at each section and finish

-:--- No data available at this section

NA No data available



Page 9/13



Horse/Jockey Name Final Rank Fastest Section Time (Section) Top Speed [km/h] (Section) Race State Sweet Catena 8 0:04.65 (Overall) 67.4 (800m) Finished



Mackay QLD Professional

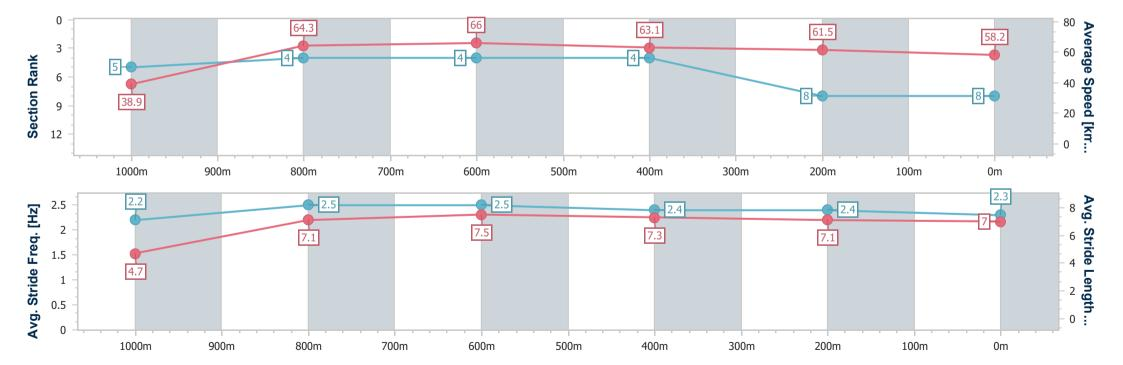
Race 3: Ladbroke Racing Club QTIS Maiden Handicap - 1050m



22 December 2023 - 13:32

Track Rating: Good 4, Weather: Overcast, Rail Position: True

Section	Overall	1000m	800m	600m	400m	200m
Section Times	1:02.35 [8] (0:04.65)	0:57.70 [5] (0:11.20)	0:46.50 [4] (0:10.92)	0:35.58 [4] (0:11.47)	0:24.11 [4] (0:11.74)	0:12.37 [8] (0:12.37)
Average Speed [km/h]	38.9	64.3	66.0	63.1	61.5	58.2
Top Speed [km/h]	54.0	67.4	67.4	64.0	62.0	60.6
Avg. Dist. to Rail [m]	2.4	1.7	0.5	0.8	1.6	1.8
Avg. Stride Freq. [Hz]	2.2	2.5	2.5	2.4	2.4	2.3
Avg. Stride Length [m]	4.7	7.1	7.5	7.3	7.1	7.0



Report Created: Fri 22 December 2023 13:57 GMT+10

[] Ranking at each section and finish

-:--- No data available at this section

NA No data available



Page 10/13



Horse/Jockey Name	King Inteft
Final Rank	9
Fastest Section Time (Section)	0:04.97 (Overall)
Top Speed [km/h] (Section)	66.2 (800m)
Race State	Finished



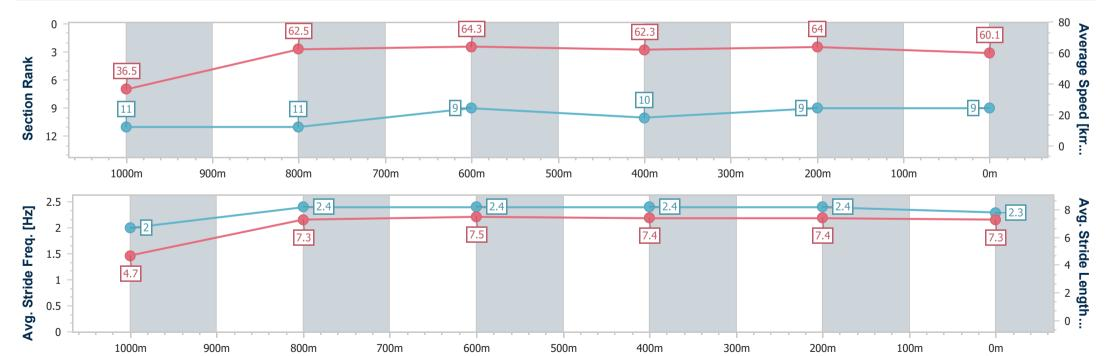
Race 3: Ladbroke Racing Club QTIS Maiden Handicap - 1050m



22 December 2023 - 13:32

Track Rating: Good 4, Weather: Overcast, Rail Position: True

Section	Overall	1000m	800m	600m	400m	200m			
Section Times	1:02.60 [9] (0:04.97)	0:57.63 [11] (0:11.54)	0:46.09 [11] (0:11.14)	0:34.95 [9] (0:11.65)	0:23.30 [10] (0:11.34)	0:11.96 [9] (0:11.96)			
Average Speed [km/h]	36.5	62.5	64.3	62.3	64.0	60.1			
Top Speed [km/h]	52.9	65.0	66.2	64.5	65.6	61.8			
Avg. Dist. to Rail [m]	0.5	0.6	0.7	1.3	2.8	4.0			
Avg. Stride Freq. [Hz]	2.0	2.4	2.4	2.4	2.4	2.3			
Avg. Stride Length [m]	4.7	7.3	7.5	7.4	7.4	7.3			



Report Created: Fri 22 December 2023 13:57 GMT+10

[] Ranking at each section and finish

-:--- No data available at this section

NA No data available



Page 11/13



Horse/Jockey Name Cyber Jam Final Rank 10 Fastest Section Time (Section) Top Speed [km/h] (Section) Race State Cyber Jam 0:04.85 (Overall) 64.9 (1000m) Finished



Mackay QLD Professional

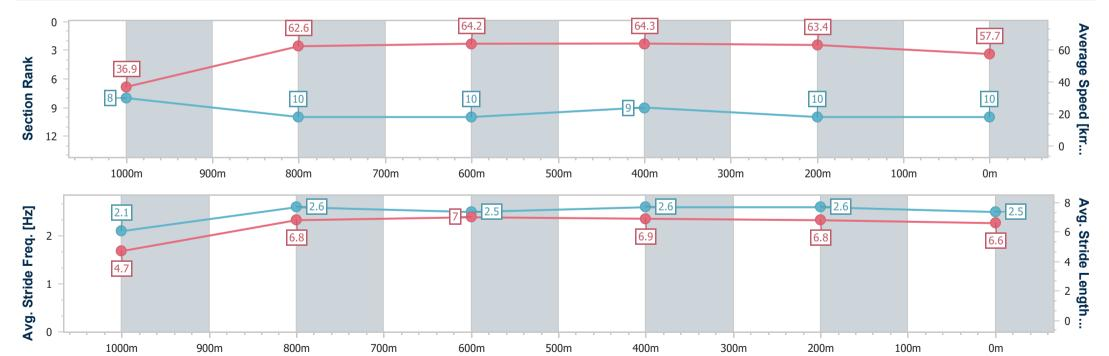
Race 3: Ladbroke Racing Club QTIS Maiden Handicap - 1050m



22 December 2023 - 13:32

Track Rating: Good 4, Weather: Overcast, Rail Position: True

Section	Overall	1000m	800m	600m	400m	200m
Section Times	1:03.15 [10] (0:04.85)	0:58.30 [8] (0:11.59)	0:46.71 [10] (0:11.32)	0:35.39 [10] (0:11.46)	0:23.93 [9] (0:11.48)	0:12.45 [10] (0:12.45)
Average Speed [km/h]	36.9	62.6	64.2	64.3	63.4	57.7
Top Speed [km/h]	52.8	64.9	64.6	64.9	64.4	61.3
Avg. Dist. to Rail [m]	6.3	4.0	2.1	3.4	5.0	5.7
Avg. Stride Freq. [Hz]	2.1	2.6	2.5	2.6	2.6	2.5
Avg. Stride Length [m]	4.7	6.8	7.0	6.9	6.8	6.6



Report Created: Fri 22 December 2023 13:57 GMT+10

[] Ranking at each section and finish

-:--- No data available at this section

NA No data available



Page 12/13



Horse/Jockey Name Mishani Outlaw Final Rank 11 Fastest Section Time (Section) 0:04.72 (Overall) Top Speed [km/h] (Section) 65.0 (1000m) Race State Finished



Mackay QLD Professional

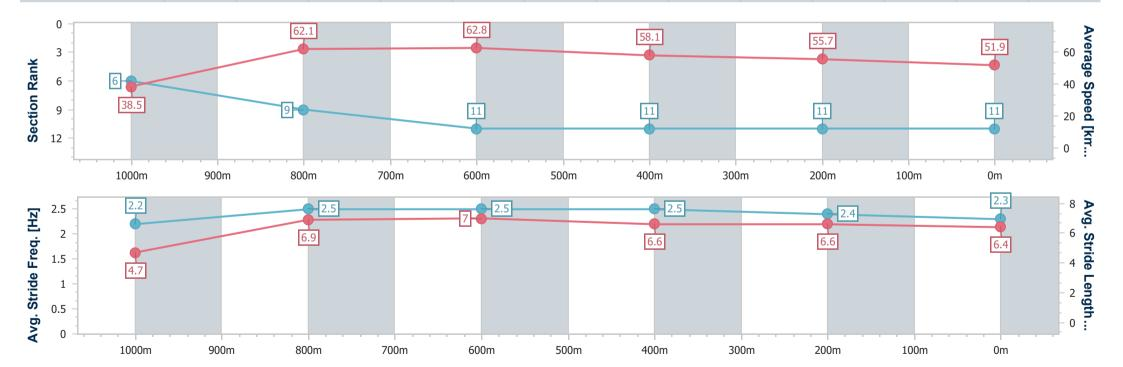
Race 3: Ladbroke Racing Club QTIS Maiden Handicap - 1050m



22 December 2023 - 13:32

Track Rating: Good 4, Weather: Overcast, Rail Position: True

Section	Overall	1000m	800m	600m	400m	200m
Section Times	1:07.21 [11] (0:04.72)	1:02.49 [6] (0:11.71)	0:50.78 [9] (0:11.53)	0:39.25 [11] (0:12.42)	0:26.83 [11] (0:12.94)	0:13.89 [11] (0:13.89)
Average Speed [km/h]	38.5	62.1	62.8	58.1	55.7	51.9
Top Speed [km/h]	53.0	65.0	64.1	61.8	57.5	55.9
Avg. Dist. to Rail [m]	6.3	3.7	1.6	0.7	2.3	2.3
Avg. Stride Freq. [Hz]	2.2	2.5	2.5	2.5	2.4	2.3
Avg. Stride Length [m]	4.7	6.9	7.0	6.6	6.6	6.4



Report Created: Fri 22 December 2023 13:57 GMT+10

[] Ranking at each section and finish

-:--- No data available at this section

NA No data available



Page 13/13