



#### Track Rating: Good 4, Weather: Overcast, Rail Position: True

Sectio Field		3				Overall 1:16.09 (0:07.64)	1200m 1:08.45 (0:10.65)	1000m 0:57.80 (0:10.73)	800m 0:47.07 (0:11.25)	600m 0:35.82 (0:11.95)	400m 0:23.87 (0:11.90)	Last 600m 0:35.82	
Rank	TAE	B Horse/Jockey	Barrier	Top Speed [km/h]	Fastest Section								Distance Travelled [m]
1	8	STAVANGER	13	69.0	0:07.73	1:16.09 [1]	1:08.36 [4]	0:57.43 [5]	0:46.63 [4]	0:35.52 [4]	0:23.62 [5]	0:35.52	
		Justin Stanley		1200m	Overall	(0:07.73)	(0:10.93)	(0:10.80)	(0:11.11)	(0:11.90)	(0:11.65)		
2	3	ALEACO	10	68.7	0:07.82	1:16.23 [2]	1:08.41 [6]	0:57.41 [7]	0:46.61 [7]	0:35.63 [5]	0:23.76 [4]	0:35.63	+7
		Les Tilley		1200m	Overall	(0:07.82)	(0:11.00)	(0:10.80)	(0:10.98)	(0:11.87)	(0:11.70)		
3	15	NINE CARATS	6	68.6	0:07.85	1:16.57 [3]	1:08.72 [7]	0:57.78 [6]	0:46.95 [6]	0:35.80 [7]	0:23.79 [8]	0:35.80	+2
		Chris Whiteley		1200m	Overall	(0:07.85)	(0:10.94)	(0:10.83)	(0:11.15)	(0:12.01)	(0:11.64)		
4	4	SHADOW PROJECT	9	68.3	0:07.89	1:16.65 [4]	1:08.76 [8]	0:57.60 [10]	0:46.72 [9]	0:35.64 [9]	0:23.87 [7]	0:35.64	-3
		Ryan Wiggins		1200m	Overall	(0:07.89)	(0:11.16)	(0:10.88)	(0:11.08)	(0:11.77)	(0:11.66)		
5	10	APRIL LOVE	2	68.7	0:07.79	1:16.66 [5]	1:08.87 [5]	0:58.05 [4]	0:47.16 [5]	0:36.04 [6]	0:24.22 [3]	0:36.04	-5
		Justin Huxtable		1200m	Overall	(0:07.79)	(0:10.82)	(0:10.89)	(0:11.12)	(0:11.82)	(0:11.99)		
6	6	YUBETIDO	16	68.9	0:08.26	1:16.67 [6]	1:08.41 [13]	0:57.06 [14]	0:46.41 [12]	0:35.43 [12]	0:23.58 [13]	0:35.43	+5
		Warwick Satherley		1000m	Overall	(0:08.26)	(0:11.35)	(0:10.65)	(0:10.98)	(0:11.85)	(0:11.57)		
7	2	PICTON	7	69.2	0:07.69	1:16.84 [7]	1:09.15 [2]	0:58.52 [2]	0:47.78 [2]	0:36.54 [2]	0:24.54 [2]	0:36.54	-1
		Adrian Layt		1200m	Overall	(0:07.69)	(0:10.63)	(0:10.74)	(0:11.24)	(0:12.00)	(0:12.03)		
8	9	WINTILLY	14	69.3	0:08.15	1:16.92 [8]	1:08.77 [11]	0:57.44 [12]	0:46.80 [11]	0:35.77 [10]	0:23.90 [11]	0:35.77	-3
		Scott Sheargold		1200m	Overall	(0:08.15)	(0:11.33)	(0:10.64)	(0:11.03)	(0:11.87)	(0:11.70)		
9	11	CHATILLY	17	69.9	0:07.64	1:16.94 [9]	1:09.30 [1]	0:58.65 [1]	0:47.92 [1]	0:36.67 [1]	0:24.72 [1]	0:36.67	+3
		McKenzie Apel		1200m	Overall	(0:07.64)	(0:10.65)	(0:10.73)	(0:11.25)	(0:11.95)	(0:12.10)		
10	12	TOM ROCKS	5	67.7	0:07.96	1:17.18 [10]	1:09.22 [9]	0:58.22 [9]	0:47.42 [8]	0:36.22 [8]	0:24.34 [9]	0:36.22	+0
		Dale Evans		1200m	Overall	(0:07.96)	(0:11.00)	(0:10.80)	(0:11.20)	(0:11.88)	(0:11.86)		

Scratched: Bold Zip (#18), Soaring Spirit (#13), Gabrielle (#19), Seisme (#1), Obliquity (#7)

Report Created: Fri 22 December 2023 17:38 GMT (Note: Timing is based on position data)

- [] Ranking at each section and finish
- -:--- No data available at this section

NA No data available

SCN Saddle cloth number

**DNF** Did not finish

**DNT** Did not track



Page 1/18





### Track Rating: Good 4, Weather: Overcast, Rail Position: True

Sectio Field						Overall 1:16.09 (0:07.64)	1200m 1:08.45 (0:10.65)	1000m 0:57.80 (0:10.73)	800m 0:47.07 (0:11.25)	600m 0:35.82 (0:11.95)	400m 0:23.87 (0:11.90)	Last 600m 0:35.82	
Rank	TAB	Horse/Jockey	Barrier	Top Speed [km/h]	Fastest Section								Distance Travelled [m]
11	16	ZAKHEERA	19	68.3	0:08.29	1:17.18 [11]	1:08.89 [14]	0:57.59 [13]	0:46.85 [13]	0:35.88 [13]	0:24.27 [10]	0:35.88	+7
		Tahlia Fenlon		1000m	Overall	(0:08.29)	(0:11.30)	(0:10.74)	(0:10.97)	(0:11.61)	(0:11.83)		
12	17	FLYING CARMEN	18	69.1	0:07.72	1:17.35 [12]	1:09.63 [3]	0:58.90 [3]	0:48.00 [3]	0:36.80 [3]	0:24.72 [6]	0:36.80	+7
		Jackson Murphy		1200m	Overall	(0:07.72)	(0:10.73)	(0:10.90)	(0:11.20)	(0:12.08)	(0:11.97)		
13	14	FORCESOME	15	67.8	0:07.98	1:17.86 [13]	1:09.88 [10]	0:58.90 [8]	0:47.84 [10]	0:36.70 [11]	0:24.80 [12]	0:36.70	+3
		Morgan Butler		1200m	Overall	(0:07.98)	(0:10.98)	(0:11.06)	(0:11.14)	(0:11.90)	(0:11.86)		
14	5	PRIOR THOUGHTS	8	67.7	0:08.23	1:17.90 [14]	1:09.67 [12]	0:58.44 [11]	0:47.56 [14]	0:36.34 [14]	0:24.68 [14]	0:36.34	-1
		Olivia Kendal		1000m	Overall	(0:08.23)	(0:11.23)	(0:10.88)	(0:11.22)	(0:11.66)	(0:11.86)		

Scratched: Bold Zip (#18), Soaring Spirit (#13), Gabrielle (#19), Seisme (#1), Obliquity (#7)

Report Created: Fri 22 December 2023 17:38 GMT (Note: Timing is based on position data)

- [] Ranking at each section and finish
- -:--- No data available at this section

NA No data available

**SCN** Saddle cloth number **DNF** Did not finish

DNT Did not track



Page 2/18





#### Track Rating: Good 4, Weather: Overcast, Rail Position: True

Section Field		5				200m 0:11.97 (0:11.97)			ast 600m 0:35.82	
Rank	TAE	3 Horse/Jockey	Barrier	Top Speed [km/h]	Fastest Section		Margin			Distance Travelled [m]
1	8	STAVANGER	13	69.0	0:07.73	0:11.97 [1]	1:16.09		0:35.52	
		Justin Stanley		1200m	Overall	(0:11.97)				
2	3	ALEACO	10	68.7	0:07.82	0:12.06 [2]	0.8L		0:35.63	+7
		Les Tilley		1200m	Overall	(0:12.06)				
3	15	NINE CARATS	6	68.6	0:07.85	0:12.15 [5]	2.8L		0:35.80	+2
		Chris Whiteley		1200m	Overall	(0:12.15)				
4	4	SHADOW PROJECT	9	68.3	0:07.89	0:12.21 [7]	3.2L		0:35.64	-3
		Ryan Wiggins		1200m	Overall	(0:12.21)				
5	10	APRIL LOVE	2	68.7	0:07.79	0:12.23 [6]	3.3L		0:36.04	-5
		Justin Huxtable		1200m	Overall	(0:12.23)				
6	6	YUBETIDO	16	68.9	0:08.26	0:12.01 [9]	3.4L		0:35.43	+5
		Warwick Satherley		1000m	Overall	(0:12.01)				
7	2	PICTON	7	69.2	0:07.69	0:12.51 [4]	4.2L		0:36.54	-1
		Adrian Layt		1200m	Overall	(0:12.51)				
8	9	WINTILLY	14	69.3	0:08.15	0:12.20 [11]	4.6L		0:35.77	-3
		Scott Sheargold		1200m	Overall	(0:12.20)				
9	11	CHATILLY	17	69.9	0:07.64	0:12.62 [3]	4.7L		0:36.67	+3
		McKenzie Apel		1200m	Overall	(0:12.62)				
10	12	TOM ROCKS	5	67.7	0:07.96	0:12.48 [10]	6L		0:36.22	+0
		Dale Evans		1200m	Overall	(0:12.48)				

Scratched: Bold Zip (#18), Soaring Spirit (#13), Gabrielle (#19), Seisme (#1), Obliquity (#7)

Report Created: Fri 22 December 2023 17:38 GMT (Note: Timing is based on position data)

- [] Ranking at each section and finish
- -:--- No data available at this section

NA No data available

SCN Saddle cloth number DNF Did not finish

Did not treak

**DNT** Did not track



Page 3/18





# Track Rating: Good 4, Weather: Overcast, Rail Position: True

Sectio Field 1		i				200m 0:11.97 (0:11.97)			Last 600m 0:35.82	
Rank	TAB	Horse/Jockey	Barrier	Top Speed [km/h]	Fastest Section		Margin			Distance Travelled [m]
11	16	ZAKHEERA	19	68.3	0:08.29	0:12.44 [12]	6.1L		0:35.88	+7
		Tahlia Fenlon		1000m	Overall	(0:12.44)				
12	17	FLYING CARMEN	18	69.1	0:07.72	0:12.75 [8]	7.1L		0:36.80	+7
		Jackson Murphy		1200m	Overall	(0:12.75)				
13	14	FORCESOME	15	67.8	0:07.98	0:12.94 [13]	9.9L		0:36.70	+3
		Morgan Butler		1200m	Overall	(0:12.94)				
14	5	PRIOR THOUGHTS	8	67.7	0:08.23	0:12.82 [14]	10.1L		0:36.34	-1
		Olivia Kendal		1000m	Overall	(0:12.82)				

Scratched: Bold Zip (#18), Soaring Spirit (#13), Gabrielle (#19), Seisme (#1), Obliquity (#7)

Report Created: Fri 22 December 2023 17:38 GMT (Note: Timing is based on position data)

- [] Ranking at each section and finish
- -:--- No data available at this section

NA No data available

SCN Saddle cloth number DNF Did not finish

**DNT** Did not track



Page 4/18

Horse/J
Final Ra
Fastest
Top Spe
Race St

orse/Jockey Name	Stavanger
nal Rank	1
astest Section Time (Section)	0:07.73 (Overall)
op Speed [km/h] (Section)	69.0 (1200m)
ace State	Finished



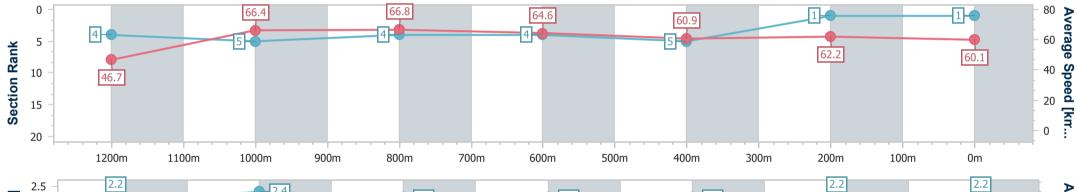


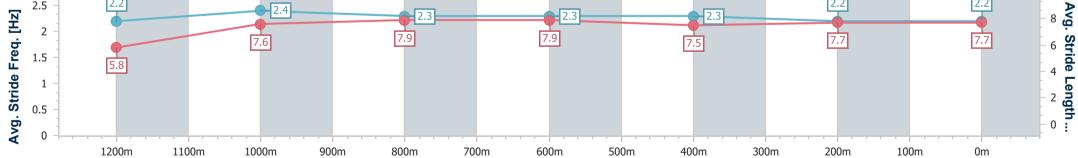
Page 5/18

22 December 2023 - 16:44 Track Rating: Good 4, Weather: Overcast, Rail Position: True

data processed by

Section	Overall	1200m	1000m	800m	600m	400m	200m			
Section Times	1:16.09 [1] (0:07.73)	1:08.36 [4] (0:10.93)	0:57.43 [5] (0:10.80)	0:46.63 [4] (0:11.11)	0:35.52 [4] (0:11.90)	0:23.62 [5] (0:11.65)	0:11.97 [1] (0:11.97)			
Average Speed [km/h]	46.7	66.4	66.8	64.6	60.9	62.2	60.1			
Top Speed [km/h]	63.7	69.0	68.3	66.5	61.9	63.5	61.9			
Avg. Dist. to Rail [m]	9.4	3.0	0.4	0.3	1.1	3.4	3.4			
Avg. Stride Freq. [Hz]	2.2	2.4	2.3	2.3	2.3	2.2	2.2			
Avg. Stride Length [m]	5.8	7.6	7.9	7.9	7.5	7.7	7.7			





Report Created: Fri 22 December 2023 17:38 GMT+10

[] Ranking at each section and finish

-:--- No data available at this section

Horse/Jockey Name	Aleaco
Final Rank	2
Fastest Section Time (Section)	0:07.82 (Overall)
Top Speed [km/h] (Section)	68.7 (1200m)
Race State	Finished





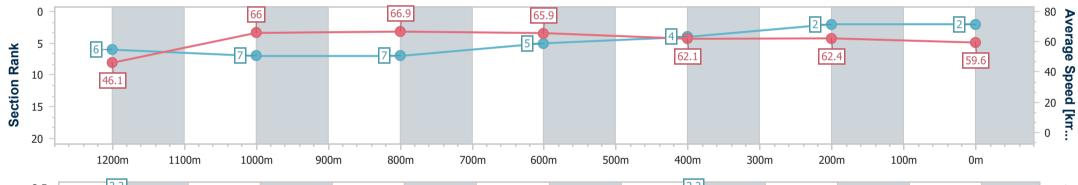
Page 6/18

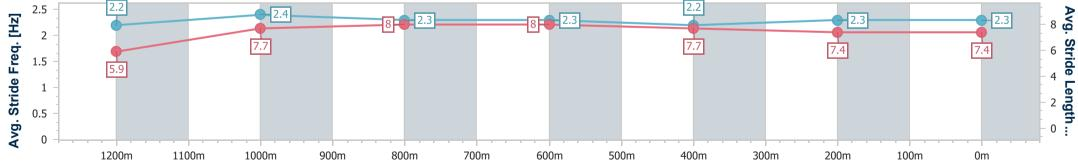
Track Rating: Good 4, Weather: Overcast, Rail Position: True

data processed by

Section	Overall	1200m	1000m	800m	600m	400m	200m			
Section Times	1:16.23 [2] (0:07.82)	1:08.41 [6] (0:11.00)	0:57.41 [7] (0:10.80)	0:46.61 [7] (0:10.98)	0:35.63 [5] (0:11.87)	0:23.76 [4] (0:11.70)	0:12.06 [2] (0:12.06)			
Average Speed [km/h]	46.1	66.0	66.9	65.9	62.1	62.4	59.6			
Top Speed [km/h]	61.2	68.7	67.9	67.8	63.7	63.2	62.2			
Avg. Dist. to Rail [m]	8.5	3.2	1.8	1.8	3.1	6.5	6.0			
Avg. Stride Freq. [Hz]	2.2	2.4	2.3	2.3	2.2	2.3	2.3			
Avg. Stride Length [m]	5.9	7.7	8.0	8.0	7.7	7.4	7.4			

RACING





Report Created: Fri 22 December 2023 17:38 GMT+10

[] Ranking at each section and finish

No data available at this section (-1) =

Horse/Jockey Name	Nine Carats
Final Rank	3
Fastest Section Time (Section)	0:07.85 (Overall)
Top Speed [km/h] (Section)	68.6 (1200m)
Race State	Finished





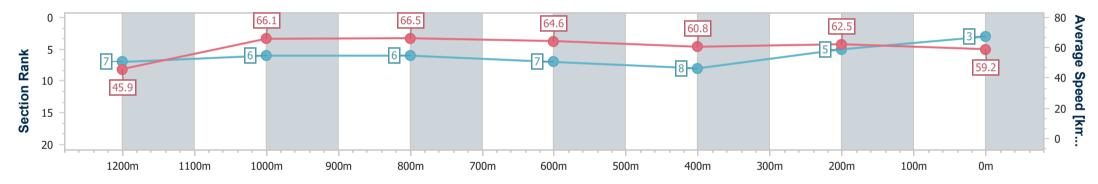
Page 7/18

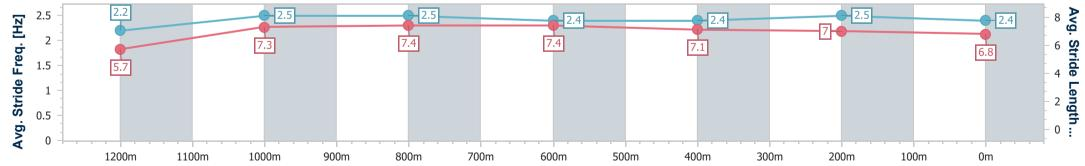
22 December 2023 - 16:44 Track Rating: Good 4, Weather: Overcast, Rail Position: True

data processed by

Section	Overall	1200m	1000m	800m	600m	400m	200m
Section Times	1:16.57 [3] (0:07.85)	1:08.72 [7] (0:10.94)	0:57.78 [6] (0:10.83)	0:46.95 [6] (0:11.15)	0:35.80 [7] (0:12.01)	0:23.79 [8] (0:11.64)	0:12.15 [5] (0:12.15)
Average Speed [km/h]	45.9	66.1	66.5	64.6	60.8	62.5	59.2
Top Speed [km/h]	60.0	68.6	67.6	66.1	63.1	63.2	62.7
Avg. Dist. to Rail [m]	4.8	1.3	0.4	0.5	1.9	4.3	3.8
Avg. Stride Freq. [Hz]	2.2	2.5	2.5	2.4	2.4	2.5	2.4
Avg. Stride Length [m]	5.7	7.3	7.4	7.4	7.1	7.0	6.8

RACING



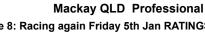


Report Created: Fri 22 December 2023 17:38 GMT+10

[] Ranking at each section and finish

-:--- No data available at this section

Horse/Jockey Name	Shadow Project
Final Rank	4
Fastest Section Time (Section)	0:07.89 (Overall)
Top Speed [km/h] (Section)	68.3 (1200m)
Race State	Finished



Race 8: Racing again Friday 5th Jan RATINGS BAND 0 - 55 Handicap - 1300m 22 December 2023 - 16:44



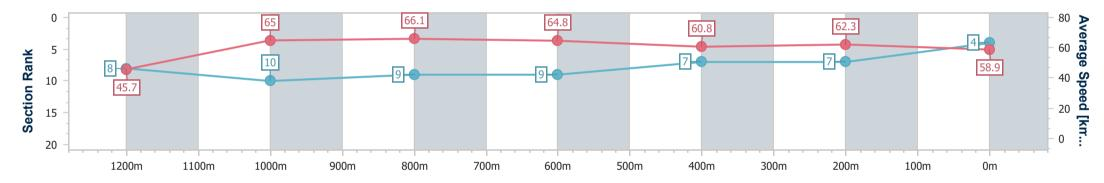
Page 8/18

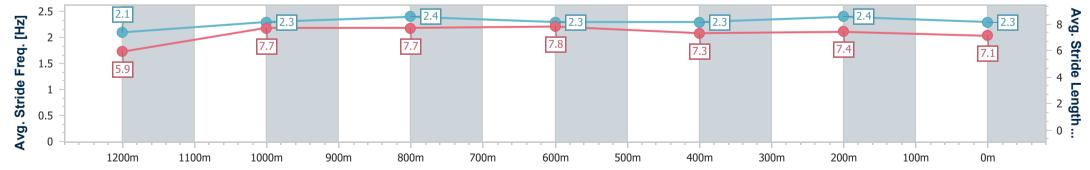
Track Rating: Good 4, Weather: Overcast, Rail Position: True

data processed by

	Section	Overall	1200m	1000m	800m	600m	400m	200m	
S	Section Times	1:16.65 [4] (0:07.89)	1:08.76 [8] (0:11.16)	0:57.60 [10] (0:10.88)	0:46.72 [9] (0:11.08)	0:35.64 [9] (0:11.77)	0:23.87 [7] (0:11.66)	0:12.21 [7] (0:12.21)	
Avera	age Speed [km/h]	45.7	65.0	66.1	64.8	60.8	62.3	58.9	
То	p Speed [km/h]	58.7	68.3	67.2	65.0	62.6	62.8	62.5	
Avg.	. Dist. to Rail [m]	8.3	2.8	0.6	0.7	1.6	4.6	6.1	
Avg.	. Stride Freq. [Hz]	2.1	2.3	2.4	2.3	2.3	2.4	2.3	
Avg.	Stride Length [m]	5.9	7.7	7.7	7.8	7.3	7.4	7.1	

RACING





Report Created: Fri 22 December 2023 17:38 GMT+10

[] Ranking at each section and finish

-:--- No data available at this section

Horse/Jockey Name	April Love
Final Rank	5
Fastest Section Time (Section)	0:07.79 (Overall)
Top Speed [km/h] (Section)	68.7 (1200m)
Race State	Finished



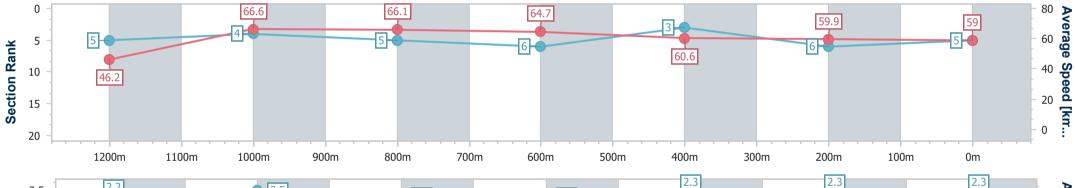
Race 8: Racing again Friday 5th Jan RATINGS BAND 0 - 55 Handicap - 1300m 22 December 2023 - 16:44

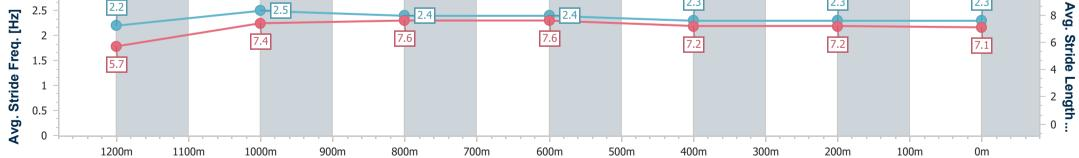


Track Rating: Good 4, Weather: Overcast, Rail Position: True

Section	Overall	1200m	1000m	800m	600m	400m	200m	
Section Times	1:16.66 [5] (0:07.79)	1:08.87 [5] (0:10.82)	0:58.05 [4] (0:10.89)	0:47.16 [5] (0:11.12)	0:36.04 [6] (0:11.82)	0:24.22 [3] (0:11.99)	0:12.23 [6] (0:12.23)	
Average Speed [km/h]	46.2	66.6	66.1	64.7	60.6	59.9	59.0	
Top Speed [km/h]	62.1	68.7	68.3	65.6	62.1	61.6	60.6	
Avg. Dist. to Rail [m]	3.0	0.5	0.2	0.5	0.9	1.3	1.6	
Avg. Stride Freq. [Hz]	2.2	2.5	2.4	2.4	2.3	2.3	2.3	
Avg. Stride Length [m]	5.7	7.4	7.6	7.6	7.2	7.2	7.1	

RACING





Report Created: Fri 22 December 2023 17:38 GMT+10

[] Ranking at each section and finish

No data available at this section (-1) =

NA No data available



Page 9/18

<u> </u>	

Horse/Jockey Name	Yubetido
Final Rank	6
Fastest Section Time (Section)	0:08.26 (Overall)
Top Speed [km/h] (Section)	68.9 (1000m)
Race State	Finished



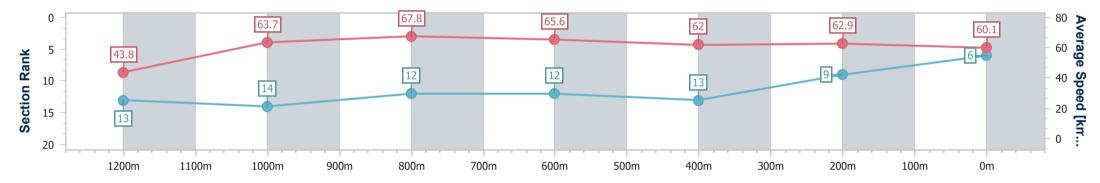


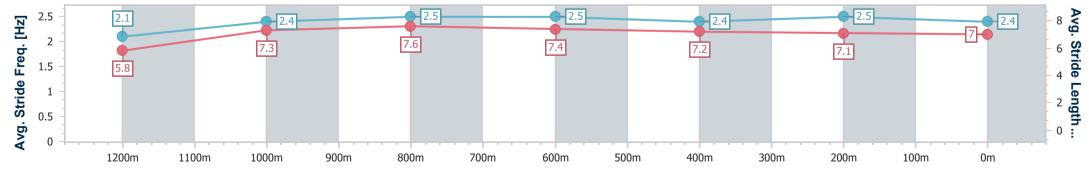
Page 10/18

data processed by

22 December 2023 - 16:44 Track Rating: Good 4, Weather: Overcast, Rail Position: True

Section	Overall	1200m	1000m	800m	600m	400m	200m
Section Times	1:16.67 [6] (0:08.26)	1:08.41 [13] (0:11.35)	0:57.06 [14] (0:10.65)	0:46.41 [12] (0:10.98)	0:35.43 [12] (0:11.85)	0:23.58 [13] (0:11.57)	0:12.01 [9] (0:12.01)
Average Speed [km/h]	43.8	63.7	67.8	65.6	62.0	62.9	60.1
Top Speed [km/h]	58.5	67.2	68.9	68.3	65.3	63.9	62.3
Avg. Dist. to Rail [m]	10.7	2.5	1.0	0.9	2.7	6.0	7.7
Avg. Stride Freq. [Hz]	2.1	2.4	2.5	2.5	2.4	2.5	2.4
Avg. Stride Length [m]	5.8	7.3	7.6	7.4	7.2	7.1	7.0





Report Created: Fri 22 December 2023 17:38 GMT+10

[] Ranking at each section and finish

-:--- No data available at this section

Horse/Jockey Name	Picton
Final Rank	7
Fastest Section Time (Section)	0:07.69 (Overall)
Top Speed [km/h] (Section)	69.2 (1200m)
Race State	Finished





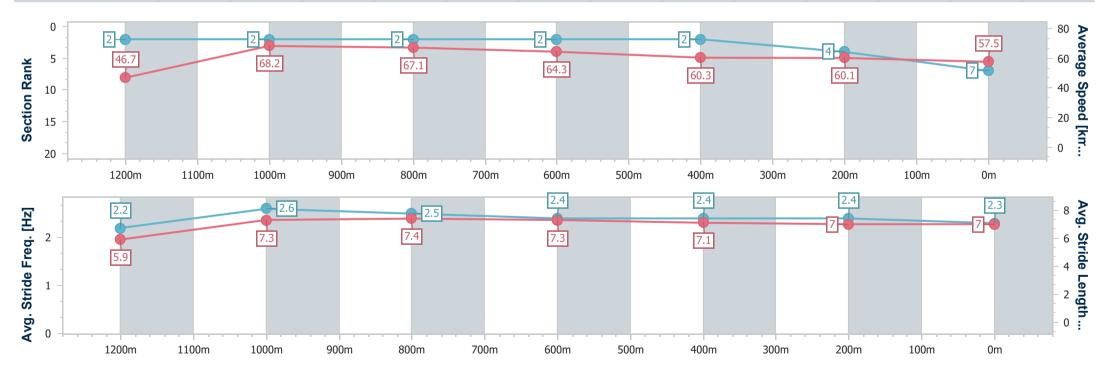
Page 11/18

22 December 2023 - 16:44 Track Rating: Good 4, Weather: Overcast, Rail Position: True

data processed by

Section	Overall	1200m	1000m	800m	600m	400m	200m
Section Times	1:16.84 [7] (0:07.69)	1:09.15 [2] (0:10.63)	0:58.52 [2] (0:10.74)	0:47.78 [2] (0:11.24)	0:36.54 [2] (0:12.00)	0:24.54 [2] (0:12.03)	0:12.51 [4] (0:12.51)
Average Speed [km/h]	46.7	68.2	67.1	64.3	60.3	60.1	57.5
Top Speed [km/h]	62.5	69.2	68.6	65.9	61.5	60.5	59.9
Avg. Dist. to Rail [m]	7.0	2.5	0.9	0.8	0.8	2.0	3.0
Avg. Stride Freq. [Hz]	2.2	2.6	2.5	2.4	2.4	2.4	2.3
Avg. Stride Length [m]	5.9	7.3	7.4	7.3	7.1	7.0	7.0

RACING



Report Created: Fri 22 December 2023 17:38 GMT+10

[] Ranking at each section and finish

No data available at this section (-1) =

No data available NA

Horse/Jockey Name	Wintilly
Final Rank	8
Fastest Section Time (Section)	0:08.15 (Overall)
Top Speed [km/h] (Section)	69.3 (1200m)
Race State	Finished



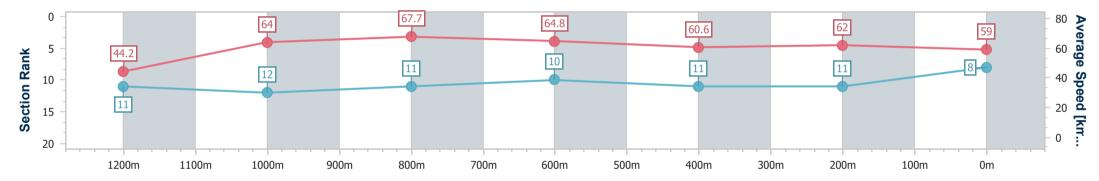


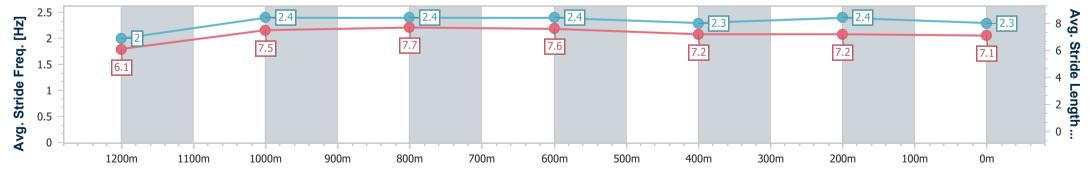
Page 12/18

data processed by

22 December 2023 - 16:44 Track Rating: Good 4, Weather: Overcast, Rail Position: True

Section	Overall	1200m	1000m	800m	600m	400m	200m			
Section Times	1:16.92 [8] (0:08.15)	1:08.77 [11] (0:11.33)	0:57.44 [12] (0:10.64)	0:46.80 [11] (0:11.03)	0:35.77 [10] (0:11.87)	0:23.90 [11] (0:11.70)	0:12.20 [11] (0:12.20)			
Average Speed [km/h]	44.2	64.0	67.7	64.8	60.6	62.0	59.0			
Top Speed [km/h]	59.4	69.3	69.3	66.8	62.3	63.2	62.0			
Avg. Dist. to Rail [m]	9.8	2.1	0.7	1.2	1.1	4.7	5.4			
Avg. Stride Freq. [Hz]	2.0	2.4	2.4	2.4	2.3	2.4	2.3			
Avg. Stride Length [m]	6.1	7.5	7.7	7.6	7.2	7.2	7.1			





Report Created: Fri 22 December 2023 17:38 GMT+10

[] Ranking at each section and finish

-:--- No data available at this section

1	

Horse/Jockey Name	Chatilly
Final Rank	9
Fastest Section Time (Section)	0:07.64 (Overall)
Top Speed [km/h] (Section)	69.9 (1200m)
Race State	Finished





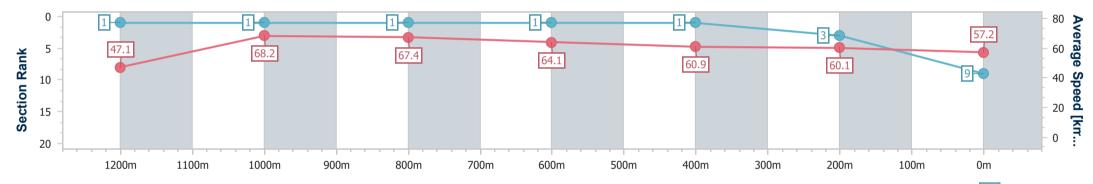
Page 13/18

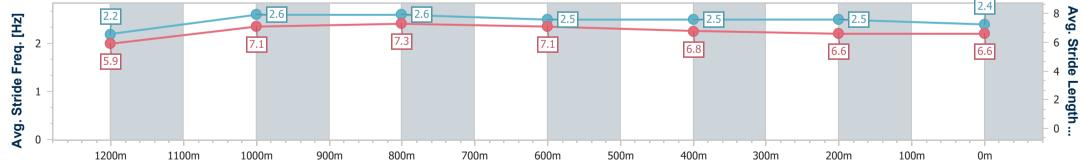
22 December 2023 - 16:44 Track Rating: Good 4, Weather: Overcast, Rail Position: True

data processed by

:	Section	Overall	1200m	1000m	800m	600m	400m	200m	
Sec	ction Times	1:16.94 [9] (0:07.64)	1:09.30 [1] (0:10.65)	0:58.65 [1] (0:10.73)	0:47.92 [1] (0:11.25)	0:36.67 [1] (0:11.95)	0:24.72 [1] (0:12.10)	0:12.62 [3] (0:12.62)	
Average	e Speed [km/h]	47.1	68.2	67.4	64.1	60.9	60.1	57.2	
Top S	Speed [km/h]	61.9	69.9	68.5	65.7	61.7	60.6	59.3	
Avg. D	ist. to Rail [m]	12.5	5.8	1.1	0.9	1.6	6.3	8.2	
Avg. St	tride Freq. [Hz]	2.2	2.6	2.6	2.5	2.5	2.5	2.4	
Avg. Str	ride Length [m]	5.9	7.1	7.3	7.1	6.8	6.6	6.6	

RACING





Report Created: Fri 22 December 2023 17:38 GMT+10

[] Ranking at each section and finish

-:--- No data available at this section

Horse/Jockey Name	Tom Rocks
Final Rank	10
Fastest Section Time (Section)	0:07.96 (Overall)
Top Speed [km/h] (Section)	67.7 (1200m)
Race State	Finished



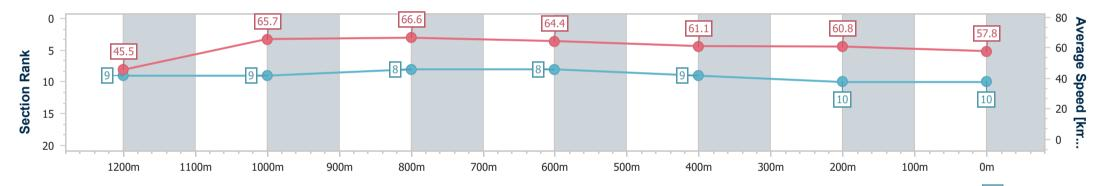


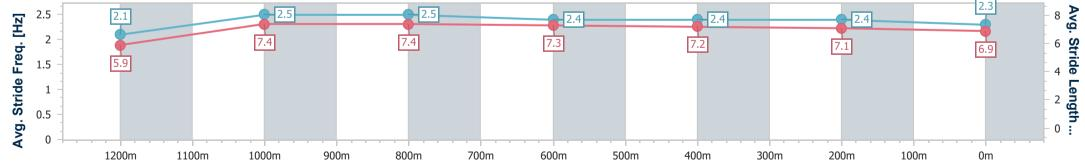
Page 14/18

data processed by

22 December 2023 - 16:44 Track Rating: Good 4, Weather: Overcast, Rail Position: True

Section	Overall	1200m	1000m	800m	600m	400m	200m
Section Times	1:17.18 [10] (0:07.96)	1:09.22 [9] (0:11.00)	0:58.22 [9] (0:10.80)	0:47.42 [8] (0:11.20)	0:36.22 [8] (0:11.88)	0:24.34 [9] (0:11.86)	0:12.48 [10] (0:12.48)
Average Speed [km/h]	45.5	65.7	66.6	64.4	61.1	60.8	57.8
Top Speed [km/h]	60.5	67.7	67.7	65.5	62.7	61.1	60.8
Avg. Dist. to Rail [m]	5.1	1.3	0.8	0.8	0.9	2.3	3.4
Avg. Stride Freq. [Hz]	2.1	2.5	2.5	2.4	2.4	2.4	2.3
Avg. Stride Length [m]	5.9	7.4	7.4	7.3	7.2	7.1	6.9





Report Created: Fri 22 December 2023 17:38 GMT+10

[] Ranking at each section and finish

-:--- No data available at this section

1	

Horse/Jockey Name	Zakheera
Final Rank	11
Fastest Section Time (Section)	0:08.29 (Overall)
Top Speed [km/h] (Section)	68.3 (1000m)
Race State	Finished

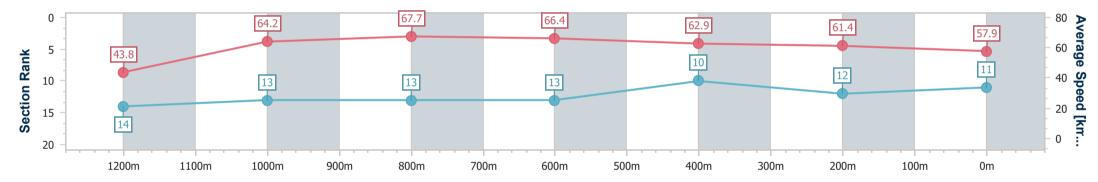


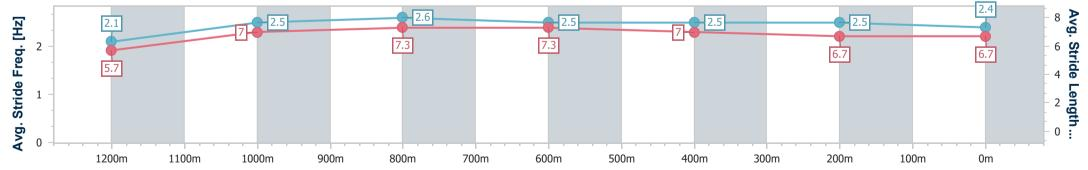
Mackay QLD Professional Race 8: Racing again Friday 5th Jan RATINGS BAND 0 - 55 Handicap - 1300m 22 December 2023 - 16:44



Track Rating: Good 4, Weather: Overcast, Rail Position: True

Section	Overall	1200m	1000m	800m	600m	400m	200m			
Section Times	1:17.18 [11] (0:08.29)	1:08.89 [14] (0:11.30)	0:57.59 [13] (0:10.74)	0:46.85 [13] (0:10.97)	0:35.88 [13] (0:11.61)	0:24.27 [10] (0:11.83)	0:12.44 [12] (0:12.44)			
Average Speed [km/h]	43.8	64.2	67.7	66.4	62.9	61.4	57.9			
Top Speed [km/h]	59.2	67.8	68.3	67.5	64.8	62.4	60.7			
Avg. Dist. to Rail [m]	13.9	5.2	3.7	3.1	2.2	5.4	7.1			
Avg. Stride Freq. [Hz]	2.1	2.5	2.6	2.5	2.5	2.5	2.4			
Avg. Stride Length [m]	5.7	7.0	7.3	7.3	7.0	6.7	6.7			





Report Created: Fri 22 December 2023 17:38 GMT+10

[] Ranking at each section and finish

No data available at this section  $\{a_i^*\}_{i=1,\dots,n-1}$ 

No data available NA

data processed by



Horse/Jockey Name	Flying Carmen
Final Rank	12
Fastest Section Time (Section)	0:07.72 (Overall)
Top Speed [km/h] (Section)	69.1 (1200m)
Race State	Finished



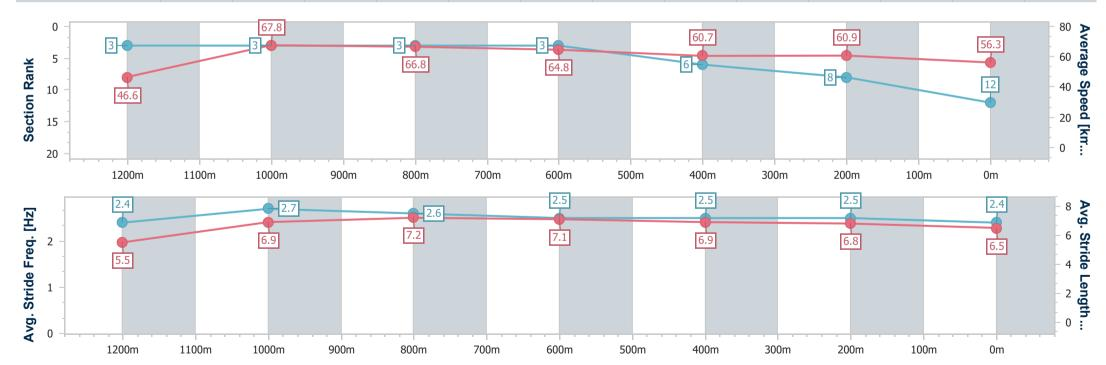




Track Rating: Good 4, Weather: Overcast, Rail Position: True

Section	Overall	1200m	1000m	800m	600m	400m	200m			
Section Times	1:17.35 [12] (0:07.72)	1:09.63 [3] (0:10.73)	0:58.90 [3] (0:10.90)	0:48.00 [3] (0:11.20)	0:36.80 [3] (0:12.08)	0:24.72 [6] (0:11.97)	0:12.75 [8] (0:12.75)			
Average Speed [km/h]	46.6	67.8	66.8	64.8	60.7	60.9	56.3			
Top Speed [km/h]	63.7	69.1	68.6	66.2	62.9	62.2	60.6			
Avg. Dist. to Rail [m]	13.0	6.5	4.1	3.1	2.4	4.4	3.5			
Avg. Stride Freq. [Hz]	2.4	2.7	2.6	2.5	2.5	2.5	2.4			
Avg. Stride Length [m]	5.5	6.9	7.2	7.1	6.9	6.8	6.5			

RACING



Report Created: Fri 22 December 2023 17:38 GMT+10

[] Ranking at each section and finish

No data available at this section  $\{a_i^*\}_{i=1,\dots,n-1}$ 

No data available NA



Page 16/18

Horse/Jockey Name	Forcesome
Final Rank	13
Fastest Section Time (Section)	0:07.98 (Overall)
Top Speed [km/h] (Section)	67.8 (1200m)
Race State	Finished

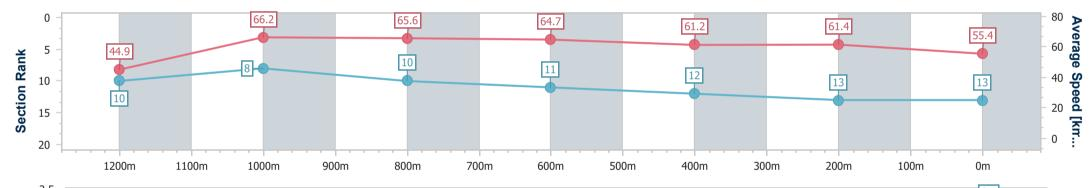


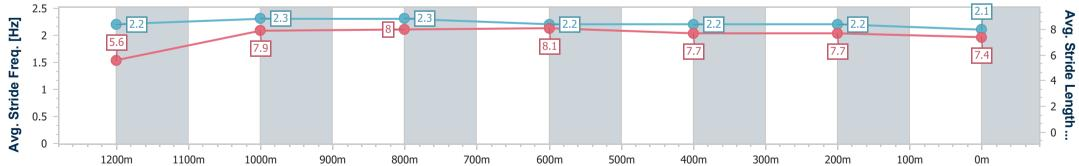


22 December 2023 - 16:44 Track Rating: Good 4, Weather: Overcast, Rail Position: True

Section	Overall	1200m	1000m	800m	600m	400m	200m			
Section Times	1:17.86 [13] (0:07.98)	1:09.88 [10] (0:10.98)	0:58.90 [8] (0:11.06)	0:47.84 [10] (0:11.14)	0:36.70 [11] (0:11.90)	0:24.80 [12] (0:11.86)	0:12.94 [13] (0:12.94)			
Average Speed [km/h]	44.9	66.2	65.6	64.7	61.2	61.4	55.4			
Top Speed [km/h]	58.7	67.8	66.5	66.1	64.1	62.8	60.1			
Avg. Dist. to Rail [m]	11.2	4.7	2.6	1.6	1.4	5.7	5.9			
Avg. Stride Freq. [Hz]	2.2	2.3	2.3	2.2	2.2	2.2	2.1			
Avg. Stride Length [m]	5.6	7.9	8.0	8.1	7.7	7.7	7.4			

RACING





Report Created: Fri 22 December 2023 17:38 GMT+10

[] Ranking at each section and finish

-:--- No data available at this section

NA No data available



Page 17/18

	Horse/Jockey Name	Prior Thoughts	
	Final Rank	14	0
	Fastest Section Time (Section)	0:08.23 (Overall)	U
	Top Speed [km/h] (Section)	67.7 (1000m)	
	Race State	Finished	

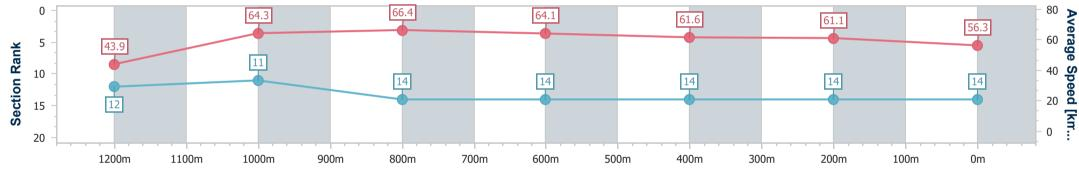
## Mackay QLD Professional 8: Racing again Friday 5th Jan RATINGS BA

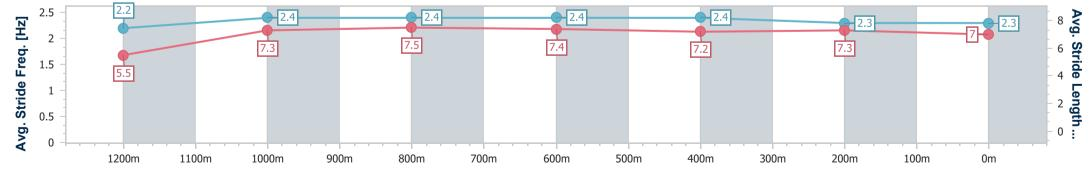




Track Rating: Good 4, Weather: Overcast, Rail Position: True

Section	Overall	1200m	1000m	800m	600m	400m	200m		
Section Times	1:17.90 [14] (0:08.23)	1:09.67 [12] (0:11.23)	0:58.44 [11] (0:10.88)	0:47.56 [14] (0:11.22)	0:36.34 [14] (0:11.66)	0:24.68 [14] (0:11.86)	0:12.82 [14] (0:12.82)		
Average Speed [km/h]	43.9	64.3	66.4	64.1	61.6	61.1	56.3		
Top Speed [km/h]	61.0	67.2	67.7	66.2	63.5	62.8	60.7		
Avg. Dist. to Rail [m]	7.6	1.6	0.9	0.4	0.8	5.9	10.1		
Avg. Stride Freq. [Hz]	2.2	2.4	2.4	2.4	2.4	2.3	2.3		
Avg. Stride Length [m]	5.5	7.3	7.5	7.4	7.2	7.3	7.0		





Report Created: Fri 22 December 2023 17:38 GMT+10

[] Ranking at each section and finish

-:--- No data available at this section

NA No data available



Page 18/18