

Race 2: RED BERET HOTEL QTIS Maiden Handicap - 950m

30 December 2023 - 13:00



Track Rating: Soft 5, Weather: Fine, Rail Position: +1.5m 1000m-350m

Section Field		s				Overall 0:55.09 (0:10.33)	800m 0:44.76 (0:10.17)	600m 0:34.59 (0:11.04)	400m 0:23.55 (0:11.51)	200m 0:12.04 (0:12.04)		Last 600m 0:34.59	
Rank	ТА	B Horse/Jockey	Barrier	Top Speed [km/h]	Fastest Section						Margin		Distance Travelled [m]
1	4	CALM IS POWER	3	72.3	0:10.17	0:55.09 [1]	0:44.67 [4]	0:34.50 [3]	0:23.54 [2]	0:12.04 [1]	0:55.09	0:34.50	
		Lacey Morrison		800m	800m	(0:10.42)	(0:10.17)	(0:10.96)	(0:11.50)	(0:12.04)			
2	3	BRADSHAW	8	71.5	0:10.17	0:55.10 [2]	0:44.77 [2]	0:34.60 [1]	0:23.56 [1]	0:11.93 [2]	0.1L	0:34.60	+7
		Jason Taylor		800m	800m	(0:10.33)	(0:10.17)	(0:11.04)	(0:11.63)	(0:11.93)			
3	7	MAGGIE'S ME NAME	9	70.0	0:10.46	0:55.20 [3]	0:44.71 [5]	0:34.25 [5]	0:23.07 [5]	0:11.69 [4]	0.6L	0:34.25	+4
		Rebecca Wilson		800m	800m	(0:10.49)	(0:10.46)	(0:11.18)	(0:11.38)	(0:11.69)			
4	9	AUGUSTA REVOLUTION	6	70.6	0:10.37	0:55.51 [4]	0:45.14 [3]	0:34.70 [4]	0:23.73 [4]	0:12.15 [3]	2.4L	0:34.70	+0
		Tessa Townsend		800m	Overall	(0:10.37)	(0:10.44)	(0:10.97)	(0:11.58)	(0:12.15)			
5	6	POWER SHOW	5	69.6	0:10.50	0:56.30 [5]	0:45.17 [8]	0:34.67 [7]	0:23.63 [7]	0:11.93 [7]	6.9L	0:34.67	+2
		Scott Sheargold		800m	800m	(0:11.13)	(0:10.50)	(0:11.04)	(0:11.70)	(0:11.93)			
6	5	LATE NIGHT	2	68.8	0:10.59	0:56.31 [6]	0:45.51 [6]	0:34.92 [6]	0:23.82 [6]	0:12.25 [6]	7L	0:34.92	+1
		Graham Kliese		800m	800m	(0:10.80)	(0:10.59)	(0:11.10)	(0:11.57)	(0:12.25)			
7	8	ASSYMETRY	4	70.9	0:10.21	0:56.44 [7]	0:46.11 [1]	0:35.90 [2]	0:24.73 [3]	0:12.83 [5]	7.5L	0:35.90	+3
		Ryan Wiggins		800m	800m	(0:10.33)	(0:10.21)	(0:11.17)	(0:11.90)	(0:12.83)			
8	1	NEOEX	7	67.6	0:10.77	0:56.71 [8]	0:45.72 [7]	0:34.95 [8]	0:23.64 [8]	0:11.85 [8]	9L	0:34.95	+0
		Nathan Thomas		800m	800m	(0:10.99)	(0:10.77)	(0:11.31)	(0:11.79)	(0:11.85)			
9	2	READY TO REASON	1	67.3	0:10.83	0:56.76 [9]	0:45.63 [9]	0:34.80 [9]	0:23.41 [9]	0:11.78 [9]	9.2L	0:34.80	+0
		Amanda Thomson		800m	800m	(0:11.13)	(0:10.83)	(0:11.39)	(0:11.63)	(0:11.78)			

Report Created: Sat 30 December 2023 13:37 GMT (Note: Timing is based on position data)

- [] Ranking at each section and finish
- -:--.-- No data available at this section

NA No data available

SCN Saddle cloth number

DNF Did not finish

DNT Did not track



Page 1/10

Horse/Jockey Name	Calm Is Power
Final Rank	1
Fastest Section Time (Section)	0:10.17 (800m)
Top Speed [km/h] (Section)	72.3 (800m)
Race State	Finished

Race 2: RED BERET HOTEL QTIS Maiden Handicap - 950m



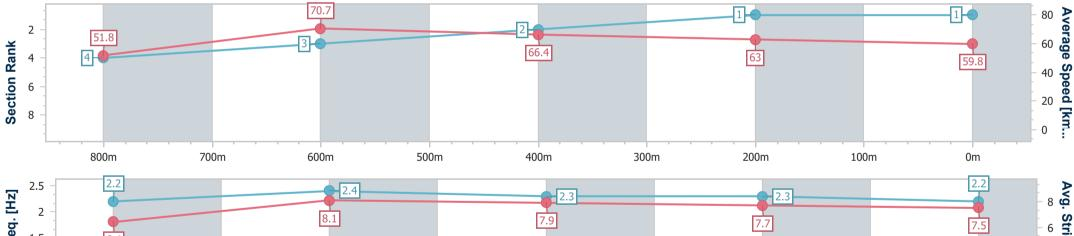
Page 2/10

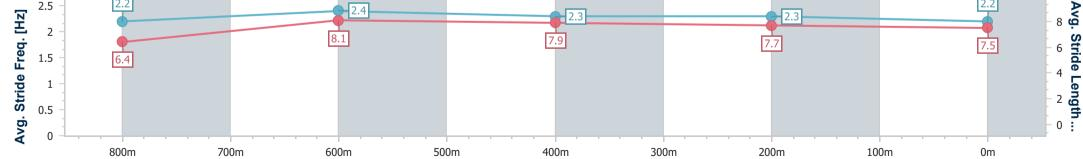
TRIPLESDATA

30 December 2023 - 13:00 Track Rating: Soft 5, Weather: Fine, Rail Position: +1.5m 1000m-350m

data processed by

Section	Overall	800m	600m	400m	200m				
Section Times	0:55.09 [1] (0:10.42)	0:44.67 [4] (0:10.17)	0:34.50 [3] (0:10.96)	0:23.54 [2] (0:11.50)	0:12.04 [1] (0:12.04)				
Average Speed [km/h]	51.8	70.7	66.4	63.0	59.8				
Top Speed [km/h]	71.6	72.3	69.1	63.8	62.0				
Avg. Dist. to Rail [m]	1.7	0.3	1.4	2.2	2.6				
Avg. Stride Freq. [Hz]	2.2	2.4	2.3	2.3	2.2				
Avg. Stride Length [m]	6.4	8.1	7.9	7.7	7.5				





Report Created: Sat 30 December 2023 13:37 GMT+10

[] Ranking at each section and finish

-:--- No data available at this section

E

Т

Horse/Jockey Name	Bradshaw
Final Rank	2
Fastest Section Time (Section)	0:10.17 (800m)
Top Speed [km/h] (Section)	71.5 (800m)
Race State	Finished

Ladbrokes Cannon Park QLD Professional

Race 2: RED BERET HOTEL QTIS Maiden Handicap - 950m



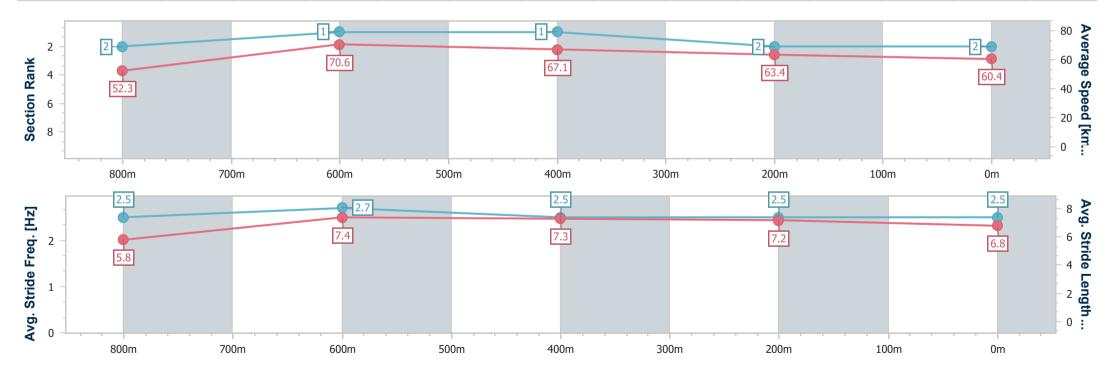
Page 3/10

TRIPLESDATA

30 December 2023 - 13:00 Track Rating: Soft 5, Weather: Fine, Rail Position: +1.5m 1000m-350m

data processed by

Section	Overall	800m	600m	400m	200m				
Section Times	0:55.10 [2] (0:10.33)	0:44.77 [2] (0:10.17)	0:34.60 [1] (0:11.04)	0:23.56 [1] (0:11.63)	0:11.93 [2] (0:11.93)				
Average Speed [km/h]	52.3	70.6	67.1	63.4	60.4				
Top Speed [km/h]	69.9	71.5	69.8	65.1	63.6				
Avg. Dist. to Rail [m]	5.8	4.1	4.6	7.6	7.3				
Avg. Stride Freq. [Hz]	2.5	2.7	2.5	2.5	2.5				
Avg. Stride Length [m]	5.8	7.4	7.3	7.2	6.8				



Report Created: Sat 30 December 2023 13:37 GMT+10

[] Ranking at each section and finish

-:--- No data available at this section

Maggie's Me Name
3
0:10.46 (800m)
70.0 (800m)
Finished

Race 2: RED BERET HOTEL QTIS Maiden Handicap - 950m



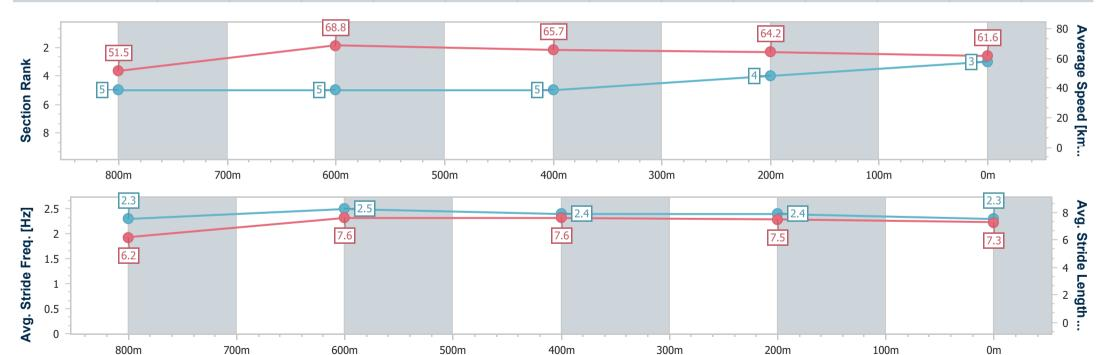
Page 4/10

TRIPLESDATA

30 December 2023 - 13:00 Track Rating: Soft 5, Weather: Fine, Rail Position: +1.5m 1000m-350m

data processed by

Section	Overall	800m	600m	400m	200m				
Section Times	0:55.20 [3] (0:10.49)	0:44.71 [5] (0:10.46)	0:34.25 [5] (0:11.18)	0:23.07 [5] (0:11.38)	0:11.69 [4] (0:11.69)				
Average Speed [km/h]	51.5	68.8	65.7	64.2	61.6				
Top Speed [km/h]	68.8	70.0	68.8	64.6	63.7				
Avg. Dist. to Rail [m]	6.6	4.3	3.4	3.8	2.3				
Avg. Stride Freq. [Hz]	2.3	2.5	2.4	2.4	2.3				
Avg. Stride Length [m]	6.2	7.6	7.6	7.5	7.3				



Report Created: Sat 30 December 2023 13:37 GMT+10

[] Ranking at each section and finish

-:--- No data available at this section

Horse/Jockey Name Augusta Rev	olution
Final Rank 4	
Fastest Section Time (Section) 0:10.37 (Over	rall)
Top Speed [km/h] (Section) 70.6 (800m)	
Race State Finished	

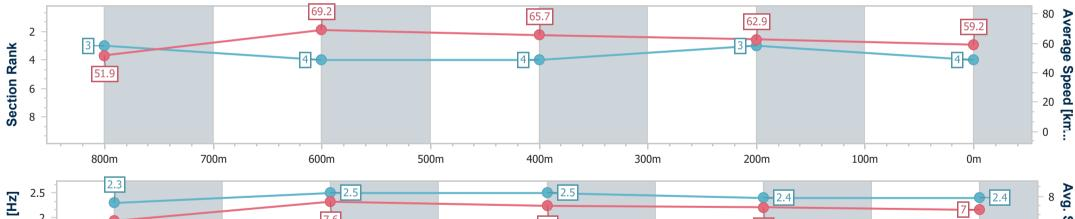
Race 2: RED BERET HOTEL QTIS Maiden Handicap - 950m

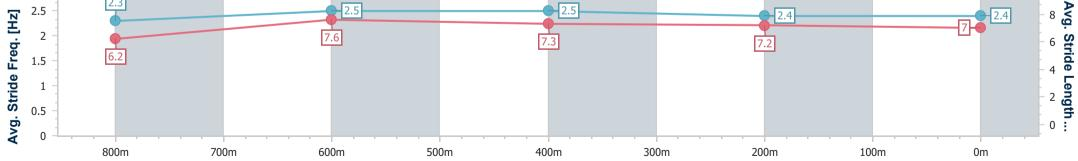


30 December 2023 - 13:00 Track Rating: Soft 5, Weather: Fine, Rail Position: +1.5m 1000m-350m

Section	Overall	800m	600m	400m	200m				
Section Times	0:55.51 [4] (0:10.37)	0:45.14 [3] (0:10.44)	0:34.70 [4] (0:10.97)	0:23.73 [4] (0:11.58)	0:12.15 [3] (0:12.15)				
Average Speed [km/h]	51.9	69.2	65.7	62.9	59.2				
Top Speed [km/h]	69.5	70.6	68.7	64.3	61.4				
Avg. Dist. to Rail [m]	3.6	2.2	1.1	4.2	4.2				
Avg. Stride Freq. [Hz]	2.3	2.5	2.5	2.4	2.4				
Avg. Stride Length [m]	6.2	7.6	7.3	7.2	7.0				

RACING





Report Created: Sat 30 December 2023 13:37 GMT+10

[] Ranking at each section and finish

-:--- No data available at this section

NA No data available



Page 5/10

Horse/Jockey Name	Power Show
Final Rank	5
Fastest Section Time (Section)	0:10.50 (800m)
Top Speed [km/h] (Section)	69.6 (800m)
Race State	Finished

Race 2: RED BERET HOTEL QTIS Maiden Handicap - 950m



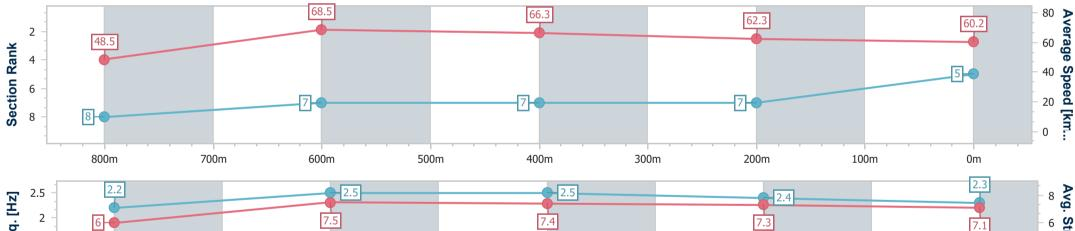
Page 6/10

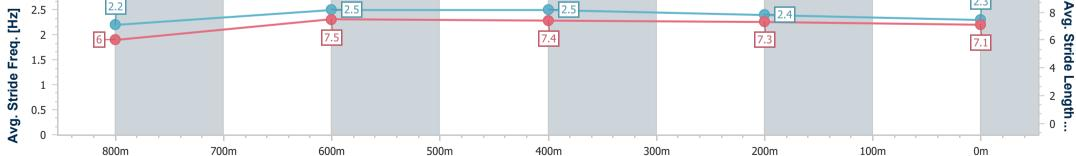
TRIPLESDATA

30 December 2023 - 13:00 Track Rating: Soft 5, Weather: Fine, Rail Position: +1.5m 1000m-350m

data processed by

Section	Overall	800m	600m	400m	200m				
Section Times	0:56.30 [5] (0:11.13)	0:45.17 [8] (0:10.50)	0:34.67 [7] (0:11.04)	0:23.63 [7] (0:11.70)	0:11.93 [7] (0:11.93)				
Average Speed [km/h]	48.5	68.5	66.3	62.3	60.2				
Top Speed [km/h]	65.8	69.6	68.6	63.9	61.1				
Avg. Dist. to Rail [m]	2.6	2.1	2.4	5.3	5.2				
Avg. Stride Freq. [Hz]	2.2	2.5	2.5	2.4	2.3				
Avg. Stride Length [m]	6.0	7.5	7.4	7.3	7.1				





Report Created: Sat 30 December 2023 13:37 GMT+10

[] Ranking at each section and finish

-:--- No data available at this section

Late Night
6
0:10.59 (800m)
68.8 (800m)
Finished

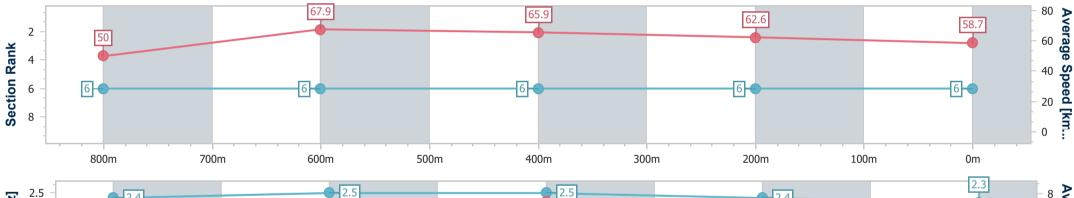
Race 2: RED BERET HOTEL QTIS Maiden Handicap - 950m

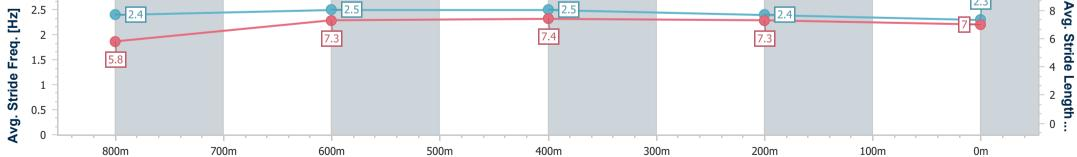


30 December 2023 - 13:00 Track Rating: Soft 5, Weather: Fine, Rail Position: +1.5m 1000m-350m

Section	Overall	800m	600m	400m	200m
Section Times	0:56.31 [6] (0:10.80)	0:45.51 [6] (0:10.59)	0:34.92 [6] (0:11.10)	0:23.82 [6] (0:11.57)	0:12.25 [6] (0:12.25)
Average Speed [km/h]	50.0	67.9	65.9	62.6	58.7
Top Speed [km/h]	67.1	68.8	68.8	63.4	61.6
Avg. Dist. to Rail [m]	1.4	0.9	2.0	3.6	6.3
Avg. Stride Freq. [Hz]	2.4	2.5	2.5	2.4	2.3
Avg. Stride Length [m]	5.8	7.3	7.4	7.3	7.0

RACING





Report Created: Sat 30 December 2023 13:37 GMT+10

[] Ranking at each section and finish

-:--- No data available at this section

NA No data available



Page 7/10

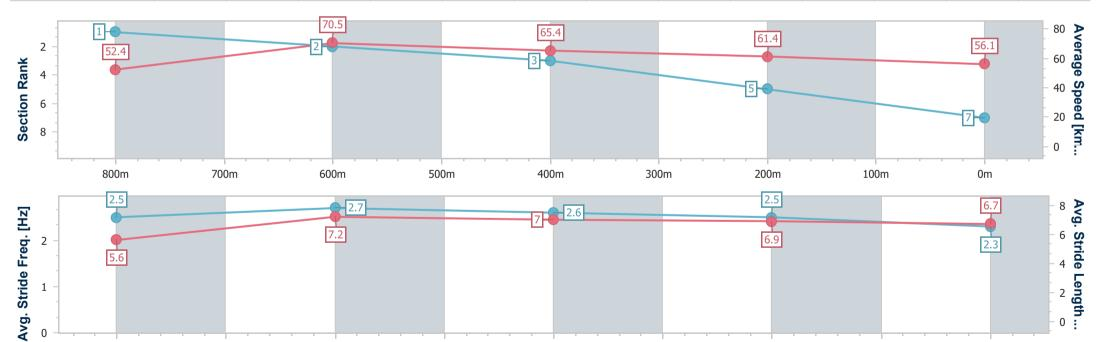
Horse/Jockey Name	Assymetry
Final Rank	7
Fastest Section Time (Section)	0:10.21 (800m)
Top Speed [km/h] (Section)	70.9 (800m)
Race State	Finished

Race 2: RED BERET HOTEL QTIS Maiden Handicap - 950m



30 December 2023 - 13:00 Track Rating: Soft 5, Weather: Fine, Rail Position: +1.5m 1000m-350m

Section	Overall	800m	600m	400m	200m				
Section Times	0:56.44 [7] (0:10.33)	0:46.11 [1] (0:10.21)	0:35.90 [2] (0:11.17)	0:24.73 [3] (0:11.90)	0:12.83 [5] (0:12.83)				
Average Speed [km/h]	52.4	70.5	65.4	61.4	56.1				
Top Speed [km/h]	70.8	70.9	69.3	63.6	60.4				
Avg. Dist. to Rail [m]	2.7	1.7	2.3	5.5	6.9				
Avg. Stride Freq. [Hz]	2.5	2.7	2.6	2.5	2.3				
Avg. Stride Length [m]	5.6	7.2	7.0	6.9	6.7				



400m

300m

200m

100m

data processed by

0m

TRIPLESDATA

Page 8/10

500m

600m

Report Created: Sat 30 December 2023 13:37 GMT+10

700m

[] Ranking at each section and finish

-:--- No data available at this section

NA No data available

800m

Horse/Jockey Name	Neoex
Final Rank	8
Fastest Section Time (Section)	0:10.77 (800m)
Top Speed [km/h] (Section)	67.6 (800m)
Race State	Finished

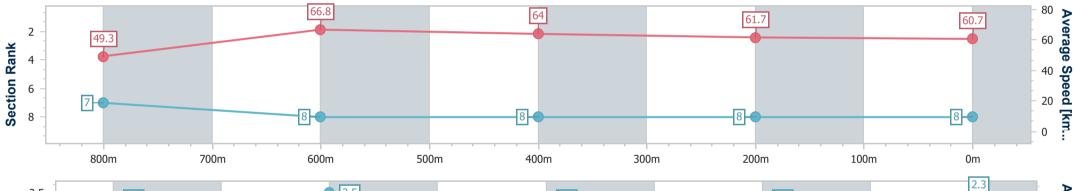
Race 2: RED BERET HOTEL QTIS Maiden Handicap - 950m

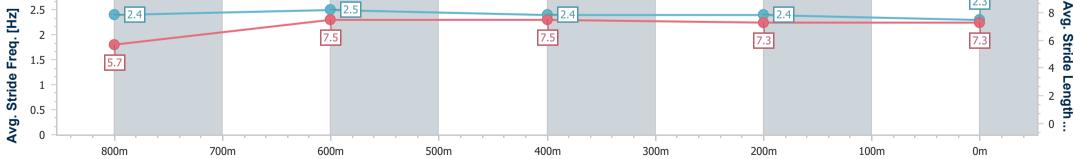


30 December 2023 - 13:00 Track Rating: Soft 5, Weather: Fine, Rail Position: +1.5m 1000m-350m

Section	Overall	800m	600m	400m	200m
Section Times	0:56.71 [8] (0:10.99)	0:45.72 [7] (0:10.77)	0:34.95 [8] (0:11.31)	0:23.64 [8] (0:11.79)	0:11.85 [8] (0:11.85)
Average Speed [km/h]	49.3	66.8	64.0	61.7	60.7
Top Speed [km/h]	67.1	67.6	67.5	62.5	62.6
Avg. Dist. to Rail [m]	3.8	1.2	0.8	4.2	4.0
Avg. Stride Freq. [Hz]	2.4	2.5	2.4	2.4	2.3
Avg. Stride Length [m]	5.7	7.5	7.5	7.3	7.3

RACING





Report Created: Sat 30 December 2023 13:37 GMT+10

[] Ranking at each section and finish

-:--- No data available at this section

NA No data available



Page 9/10

1	

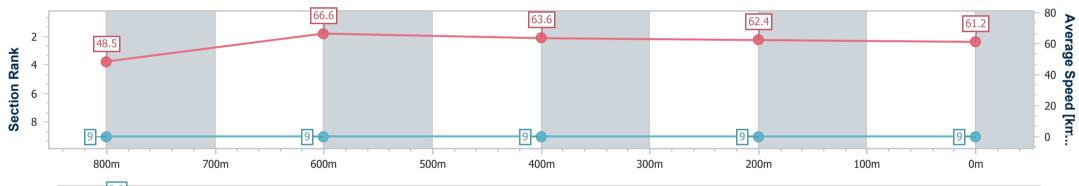
Horse/Jockey Name	Ready To Reason
Final Rank	9
Fastest Section Time (Section)	0:10.83 (800m)
Top Speed [km/h] (Section)	67.3 (800m)
Race State	Finished

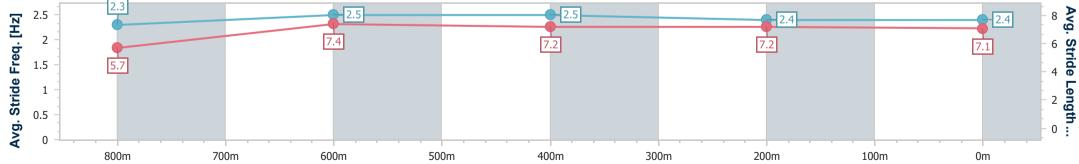
Race 2: RED BERET HOTEL QTIS Maiden Handicap - 950m



30 December 2023 - 13:00 Track Rating: Soft 5, Weather: Fine, Rail Position: +1.5m 1000m-350m

Section	Overall	800m	600m	400m	200m				
Section Times	0:56.76 [9] (0:11.13)	0:45.63 [9] (0:10.83)	0:34.80 [9] (0:11.39)	0:23.41 [9] (0:11.63)	0:11.78 [9] (0:11.78)				
Average Speed [km/h]	48.5	66.6	63.6	62.4	61.2				
Top Speed [km/h]	66.1	67.3	64.4	64.0	63.1				
Avg. Dist. to Rail [m]	0.7	0.4	0.7	4.3	6.8				
Avg. Stride Freq. [Hz]	2.3	2.5	2.5	2.4	2.4				
Avg. Stride Length [m]	5.7	7.4	7.2	7.2	7.1				





Report Created: Sat 30 December 2023 13:37 GMT+10

[] Ranking at each section and finish

-:--- No data available at this section

NA No data available



Page 10/10