

Ladbrokes Cannon Park QLD Professional

Race 5: LADBROKES RACING CLUB BENCHMARK 70 Handicap - 950m

30 December 2023 - 14:42



Track Rating: Soft 5, Weather: Fine, Rail Position: +1.5m 1000m-350m

Rate TAB Horse/Jockey	Section Field						Overall 0:54.20 (0:10.22)	800m 0:43.98 (0:10.29)	600m 0:33.69 (0:10.76)	400m 0:22.93 (0:11.34)	200m 0:11.59 (0:11.59)		Last 600m 0:33.69	
Ryan Wiggins 800m Overall (0:10.33) (0:10.49) (0:11.01) (0:11.46)	Rank	TAB	Horse/Jockey	Barrier								Margin		Distance Travelled [m]
2 7 WELL IN SIGHT Lacey Morrison 800m 800m 800m (0:10.60) (0:10.60) (0:10.25) (0:10.96) (0:11.09) (0:11.35) 3 6 POMADE Scott Sheargold 800m Overall (0:10.22) (0:10.29) (0:10.29) (0:10.76) (0:11.34) (0:11.75) 4 9 BOOGIE WONDERLAND Adam Spinks 800m Overall (0:10.27) Nathan Thomas 600m Overall (0:10.27) 6:24.47 [4] 0:33.87 [5] 0:22.69 [6] 0:11.56 [5] 1.2L 0:33.80 [-1] 0:33.80 [-1] 0:33.80 [-1] 0:11.56 [5] 1.2L 0:33.67 +5 0:33.80 [-1] 0:33.80 [-1] 0:33.80 [-1] 0:11.56 [5] 1.2L 0:33.67 +5 0:10.27 0:10.38) 0:10.47 (0:10.98) 0:11.13) 0:11.15 [6] 0:11.15 [7]	1	2	KING JESTER	1	71.0	0:10.33	0:54.20 [1]	0:43.87 [5]	0:33.38 [6]	0:22.47 [4]	0:11.46 [2]	0:54.20	0:33.38	
Lacey Morrison 800m 800m (0:10.60) (0:10.25) (0:10.96) (0:11.09) (0:11.35) 3 6 POMADE 4 70.9 0:10.22 0:54.36 [3] 0:44.14 [1] 0:33.85 [1] 0:23.09 [1] 0:11.75 [1] 0.7L 0:33.85 -1 Scott Sheargold 800m Overall (0:10.22) (0:10.29) (0:10.76) (0:11.34) (0:11.75) 4 9 BOOGIE WONDERLAND 7 69.4 0:10.33 0:54.47 [4] 0:44.14 [4] 0:33.67 [5] 0:22.69 [6] 0:11.56 [5] 1.2L 0:33.67 +5 Adam Spinks 800m Overall (0:10.33) (0:10.47) (0:10.98) (0:11.13) (0:11.56) 5 1 LOUD NOISE 5 70.6 0:10.27 0:54.50 [5] 0:44.23 [2] 0:33.80 [3] 0:22.91 [2] 0:11.67 [3] 1.4L 0:33.80 -1 Nathan Thomas 600m Overall (0:10.27) (0:10.43) (0:10.89) (0:11.24) (0:11.67) 6 4 HOKOLESQUA 2 70.7 0:10.35 0:54.75 [6] 0:44.30 [6] 0:33.95 [4] 0:23.06 [3] 0:11.81 [6] 2.7L 0:33.95 +4 Jason Taylor 800m 800m (0:10.45) (0:10.35) (0:10.89) (0:11.25) (0:11.81) 7 3 CUPID'S SON 6 70.7 0:10.29 0:54.95 [7] 0:44.66 [3] 0:34.32 [2] 0:23.21 [5] 0:11.92 [7] 3.7L 0:34.32 +6 Nor Yadi 800m Overall (0:10.29) (0:10.96) (0:10.81) (0:11.11) (0:11.29) (0:11.80) 9 8 SOUTHERN FRONT 3 69.6 0:10.61 0:56.41 [9] 0:45.68 [8] 0:35.07 [8] 0:23.79 [8] 0:12.15 [8] 12.1L 0:35.07 -3			Ryan Wiggins		800m	Overall	(0:10.33)	(0:10.49)	(0:10.91)	(0:11.01)	(0:11.46)			
3 6 POMADE 4 70.9 0:10.22 0:54.36 [3] 0:44.14 [1] 0:33.85 [1] 0:23.09 [1] 0:11.75 [1] 0.7L 0:33.85 -1 4 9 BOOGIE WONDERLAND Adam Spinks 7 69.4 0:10.33 0:54.47 [4] 0:44.14 [4] 0:33.67 [5] 0:22.69 [6] 0:11.56 [5] 1.2L 0:33.67 +5 Adam Spinks 800m Overall (0:10.33) (0:10.47) (0:10.98) (0:11.13) (0:11.56 [5] 1.2L 0:33.67 +5 5 1 LOUD NOISE 5 70.6 0:10.27 0:54.50 [5] 0:44.23 [2] 0:33.80 [3] 0:22.91 [2] 0:11.67 [3] 1.4L 0:33.80 -1 Nathan Thomas 600m Overall (0:10.27) (0:10.43) (0:10.89) (0:11.24) (0:11.67) 0:11.67 [3] 1.4L 0:33.85 +4 Jason Taylor 800m 800m 0:54.75 [6] 0:44.30 [6] 0:33.95 [4] 0:23.06 [3] 0:11.81 [6] 2.7L 0:33.95 +4 <tr< th=""><th>2</th><th>7</th><th>WELL IN SIGHT</th><th>9</th><th>71.2</th><th>0:10.25</th><th>0:54.25 [2]</th><th>0:43.65 [7]</th><th>0:33.40 [7]</th><th>0:22.44 [7]</th><th>0:11.35 [4]</th><th>0.2L</th><th>0:33.40</th><th>+4</th></tr<>	2	7	WELL IN SIGHT	9	71.2	0:10.25	0:54.25 [2]	0:43.65 [7]	0:33.40 [7]	0:22.44 [7]	0:11.35 [4]	0.2L	0:33.40	+4
Scott Sheargold 800m Overall (0:10.22) (0:10.29) (0:10.76) (0:11.34) (0:11.75)			Lacey Morrison		800m	800m	(0:10.60)	(0:10.25)	(0:10.96)	(0:11.09)	(0:11.35)			
4 9 BOOGIE WONDERLAND 7 69.4 0:10.33 0:54.47 [4] 0:44.14 [4] 0:33.67 [5] 0:22.69 [6] 0:11.56 [5] 1.2L 0:33.67 +5 Adam Spinks 800m Overall (0:10.33) (0:10.47) (0:10.98) (0:11.13) (0:11.56 [5] 1.2L 0:33.67 +5 5 1 LOUD NOISE 5 70.6 0:10.27 0:54.50 [5] 0:44.23 [2] 0:33.80 [3] 0:22.91 [2] 0:11.67 [3] 1.4L 0:33.80 -1 Nathan Thomas 600m Overall (0:10.27) (0:10.43) (0:10.89) (0:11.24) (0:11.67) 0:33.95 [4] 0:33.95 [4] 0:23.06 [3] 0:11.81 [6] 2.7L 0:33.95 +4 Jason Taylor 800m 800m (0:10.45) (0:10.35) (0:10.89) (0:11.25) (0:11.81) 0:34.32 [2] 0:23.21 [5] 0:11.92 [7] 3.7L 0:34.32 +6 Nor Yadi 800m Overall (0:10.29) (0:10.34) (0:11.11) (0:11.29) (0:11.80) 0:34.61 [9] 12L 0:34.61 +2 Ngarie Nelson	3	6	POMADE	4	70.9	0:10.22	0:54.36 [3]	0:44.14 [1]	0:33.85 [1]	0:23.09 [1]	0:11.75 [1]	0.7L	0:33.85	-1
Adam Spinks 800m Overall (0:10.33) (0:10.47) (0:10.98) (0:11.13) (0:11.56) 5 1 LOUD NOISE 5 70.6 0:10.27 0:54.50 [5] 0:44.23 [2] 0:33.80 [3] 0:22.91 [2] 0:11.67 [3] 1.4L 0:33.80 -1 Nathan Thomas 600m Overall (0:10.27) (0:10.43) (0:10.89) (0:11.24) (0:11.67) 6 4 HOKOLESQUA 2 70.7 0:10.35 0:54.75 [6] 0:44.30 [6] 0:33.95 [4] 0:23.06 [3] 0:11.81 [6] 2.7L 0:33.95 +4 Jason Taylor 800m 800m (0:10.45) (0:10.35) (0:10.89) (0:11.25) (0:11.81) 7 3 CUPID'S SON 6 70.7 0:10.29 0:54.95 [7] 0:44.66 [3] 0:34.32 [2] 0:23.21 [5] 0:11.92 [7] 3.7L 0:34.32 +6 Nor Yadi 800m Overall (0:10.29) (0:10.34) (0:11.11) (0:11.29) (0:11.92) 8 5 MACEDON FLYER 8 67.3 0:10.82 0:56.39 [8] 0:45.43 [9] 0:34.61 [9] 0:23.27 [9] 0:11.80 [9] 12L 0:34.61 +2 Ngarie Nelson 800m 800m (0:10.96) (0:10.82) (0:10.82) (0:11.34) (0:11.47) (0:11.80)			Scott Sheargold		800m	Overall	(0:10.22)	(0:10.29)	(0:10.76)	(0:11.34)	(0:11.75)			
5 1 LOUD NOISE 5 70.6 0:10.27 0:54.50 [5] 0:44.23 [2] 0:33.80 [3] 0:22.91 [2] 0:11.67 [3] 1.4L 0:33.80 -1 Nathan Thomas 600m Overall (0:10.27) (0:10.43) (0:10.89) (0:11.24) (0:11.67) 4 HOKOLESQUA 2 70.7 0:10.35 0:54.75 [6] 0:44.30 [6] 0:33.95 [4] 0:23.06 [3] 0:11.81 [6] 2.7L 0:33.95 +4 Jason Taylor 800m 800m (0:10.45) (0:10.35) (0:10.89) (0:11.25) (0:11.81) 7 3 CUPID'S SON 6 70.7 0:10.29 0:54.95 [7] 0:44.66 [3] 0:34.32 [2] 0:23.21 [5] 0:11.92 [7] 3.7L 0:34.32 +6 Nor Yadi 800m Overall (0:10.29) (0:10.34) (0:11.11) (0:11.92) (0:11.92) 8 5 MACEDON FLYER 8 67.3 0:10.82 0:56.39 [8] 0:45.43 [9] 0:34.61 [9] 0:23.27 [9] 0:11.80 [9] <th>4</th> <th>9</th> <th>BOOGIE WONDERLAND</th> <th>7</th> <th>69.4</th> <th>0:10.33</th> <th>0:54.47 [4]</th> <th>0:44.14 [4]</th> <th>0:33.67 [5]</th> <th>0:22.69 [6]</th> <th>0:11.56 [5]</th> <th>1.2L</th> <th>0:33.67</th> <th>+5</th>	4	9	BOOGIE WONDERLAND	7	69.4	0:10.33	0:54.47 [4]	0:44.14 [4]	0:33.67 [5]	0:22.69 [6]	0:11.56 [5]	1.2L	0:33.67	+5
Nathan Thomas 600m Overall (0:10.27) (0:10.43) (0:10.89) (0:11.24) (0:11.67) 6 4 HOKOLESQUA Jason Taylor 2 70.7 0:10.35 0:54.75 [6] 0:44.30 [6] 0:33.95 [4] 0:23.06 [3] 0:11.81 [6] 2.7L 0:33.95 +4 7 3 CUPID'S SON 6 70.7 0:10.29 0:54.95 [7] 0:44.66 [3] 0:34.32 [2] 0:23.21 [5] 0:11.92 [7] 3.7L 0:34.32 +6 Nor Yadi 800m Overall (0:10.29) (0:10.34) (0:11.11) (0:11.29) (0:11.92) 8 5 MACEDON FLYER 8 67.3 0:10.82 0:56.39 [8] 0:45.43 [9] 0:34.61 [9] 0:23.27 [9] 0:11.80 [9] 12L 0:34.61 +2 Ngarie Nelson 800m 800m (0:10.96) (0:10.82) (0:11.34) (0:11.47) (0:11.80) 9 8 SOUTHERN FRONT 3 69.6 0:10.61 0:56.41 [9] 0:45.68 [8] 0:35.07 [8] 0:23.79 [8] 0:12.15 [8] 12.1L 0:35.07 -3			Adam Spinks		800m	Overall	(0:10.33)	(0:10.47)	(0:10.98)	(0:11.13)	(0:11.56)			
6 4 HOKOLESQUA 2 70.7 0:10.35 0:54.75 [6] 0:44.30 [6] 0:33.95 [4] 0:23.06 [3] 0:11.81 [6] 2.7L 0:33.95 +4 Jason Taylor 800m 800m (0:10.45) (0:10.35) (0:10.89) (0:11.25) (0:11.81) 7 3 CUPID'S SON 6 70.7 0:10.29 0:54.95 [7] 0:44.66 [3] 0:34.32 [2] 0:23.21 [5] 0:11.92 [7] 3.7L 0:34.32 +6 Nor Yadi 800m Overall (0:10.29) (0:10.34) (0:11.11) (0:11.29) (0:11.92) 8 5 MACEDON FLYER 8 67.3 0:10.82 0:56.39 [8] 0:45.43 [9] 0:34.61 [9] 0:23.27 [9] 0:11.80 [9] 12L 0:34.61 +2 Ngarie Nelson 800m 800m (0:10.96) (0:10.82) (0:11.34) (0:11.47) (0:11.80) 9 8 SOUTHERN FRONT 3 69.6 0:10.61 0:56.41 [9] 0:45.68 [8] 0:35.07 [8] 0:23.79 [8] 0:12.15 [8] 12.1L 0:35.07 -3	5	1	LOUD NOISE	5	70.6	0:10.27	0:54.50 [5]	0:44.23 [2]	0:33.80 [3]	0:22.91 [2]	0:11.67 [3]	1.4L	0:33.80	-1
Jason Taylor 800m 800m (0:10.45) (0:10.35) (0:10.89) (0:11.25) (0:11.81) 7 3 CUPID'S SON 6 70.7 0:10.29 0:54.95 [7] 0:44.66 [3] 0:34.32 [2] 0:23.21 [5] 0:11.92 [7] 3.7L 0:34.32 +6 Nor Yadi 800m Overall (0:10.29) (0:10.34) (0:11.11) (0:11.29) (0:11.92) 8 5 MACEDON FLYER 8 67.3 0:10.82 0:56.39 [8] 0:45.43 [9] 0:34.61 [9] 0:23.27 [9] 0:11.80 [9] 12L 0:34.61 +2 Ngarie Nelson 800m 800m (0:10.96) (0:10.82) (0:11.34) (0:11.47) (0:11.80) 9 8 SOUTHERN FRONT 3 69.6 0:10.61 0:56.41 [9] 0:45.68 [8] 0:35.07 [8] 0:23.79 [8] 0:12.15 [8] 12.1L 0:35.07 -3			Nathan Thomas		600m	Overall	(0:10.27)	(0:10.43)	(0:10.89)	(0:11.24)	(0:11.67)			
7 3 CUPID'S SON 6 70.7 0:10.29 0:54.95 [7] 0:44.66 [3] 0:34.32 [2] 0:23.21 [5] 0:11.92 [7] 3.7L 0:34.32 +6 Nor Yadi 800m Overall (0:10.29) (0:10.34) (0:11.11) (0:11.29) (0:11.92) 8 5 MACEDON FLYER 8 67.3 0:10.82 0:56.39 [8] 0:45.43 [9] 0:34.61 [9] 0:23.27 [9] 0:11.80 [9] 12L 0:34.61 +2 Ngarie Nelson 800m 800m (0:10.96) (0:10.82) (0:11.34) (0:11.47) (0:11.80) 9 8 SOUTHERN FRONT 3 69.6 0:10.61 0:56.41 [9] 0:45.68 [8] 0:35.07 [8] 0:23.79 [8] 0:12.15 [8] 12.1L 0:35.07 -3	6	4	HOKOLESQUA	2	70.7	0:10.35	0:54.75 [6]	0:44.30 [6]	0:33.95 [4]	0:23.06 [3]	0:11.81 [6]	2.7L	0:33.95	+4
Nor Yadi 800m Overall (0:10.29) (0:10.34) (0:11.11) (0:11.29) (0:11.92) 8 5 MACEDON FLYER 8 67.3 0:10.82 0:56.39 [8] 0:45.43 [9] 0:34.61 [9] 0:23.27 [9] 0:11.80 [9] 12L 0:34.61 +2 Ngarie Nelson 800m 800m (0:10.96) (0:10.82) (0:11.34) (0:11.47) (0:11.80) 9 8 SOUTHERN FRONT 3 69.6 0:10.61 0:56.41 [9] 0:45.68 [8] 0:35.07 [8] 0:23.79 [8] 0:12.15 [8] 12.1L 0:35.07 -3			Jason Taylor		800m	800m	(0:10.45)	(0:10.35)	(0:10.89)	(0:11.25)	(0:11.81)			
8 5 MACEDON FLYER 8 67.3 0:10.82 0:56.39 [8] 0:45.43 [9] 0:34.61 [9] 0:23.27 [9] 0:11.80 [9] 12L 0:34.61 +2 Ngarie Nelson 800m 800m (0:10.96) (0:10.82) (0:11.34) (0:11.47) (0:11.80) 9 8 SOUTHERN FRONT 3 69.6 0:10.61 0:56.41 [9] 0:45.68 [8] 0:35.07 [8] 0:23.79 [8] 0:12.15 [8] 12.1L 0:35.07 -3	7	3	CUPID'S SON	6	70.7	0:10.29	0:54.95 [7]	0:44.66 [3]	0:34.32 [2]	0:23.21 [5]	0:11.92 [7]	3.7L	0:34.32	+6
Ngarie Nelson 800m 800m 800m (0:10.96) (0:10.82) (0:11.34) (0:11.47) (0:11.80) 9 8 SOUTHERN FRONT 3 69.6 0:10.61 0:56.41 [9] 0:45.68 [8] 0:35.07 [8] 0:12.15 [8] 12.1L 0:35.07 -3			Nor Yadi		800m	Overall	(0:10.29)	(0:10.34)	(0:11.11)	(0:11.29)	(0:11.92)			
9 8 SOUTHERN FRONT 3 69.6 0:10.61 0:56.41 [9] 0:45.68 [8] 0:35.07 [8] 0:23.79 [8] 0:12.15 [8] 12.1L 0:35.07 -3	8	5	MACEDON FLYER	8	67.3	0:10.82	0:56.39 [8]	0:45.43 [9]	0:34.61 [9]	0:23.27 [9]	0:11.80 [9]	12L	0:34.61	+2
			Ngarie Nelson		800m	800m	(0:10.96)	(0:10.82)	(0:11.34)	(0:11.47)	(0:11.80)			
Denicious Smith 800m 800m (0:10.73) (0:10.61) (0:11.28) (0:11.64) (0:12.15)	9	8	SOUTHERN FRONT	3	69.6	0:10.61	0:56.41 [9]	0:45.68 [8]	0:35.07 [8]	0:23.79 [8]	0:12.15 [8]	12.1L	0:35.07	-3
			Denicious Smith		800m	800m	(0:10.73)	(0:10.61)	(0:11.28)	(0:11.64)	(0:12.15)			

Report Created: Sat 30 December 2023 15:06 GMT (Note: Timing is based on position data)

[] Ranking at each section and finish

NA

No data available at this section No data available SCN Saddle cloth number
DNF Did not finish
DNT Did not track





Horse/Jockey Name	King Jester
Final Rank	1
Fastest Section Time (Section)	0:10.33 (Overall)
Top Speed [km/h] (Section)	71.0 (800m)
Race State	Finished

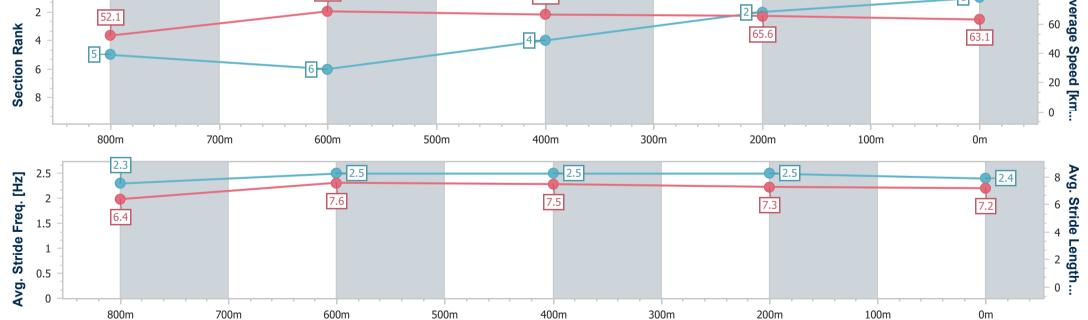




30 December 2023 - 14:42

Track Rating: Soft 5, Weather: Fine, Rail Position: +1.5m 1000m-350m

Section	Overall	800m	600m	400m	200m				
Section Times	0:54.20 [1] (0:10.33)	0:43.87 [5] (0:10.49)	0:33.38 [6] (0:10.91)	0:22.47 [4] (0:11.01)	0:11.46 [2] (0:11.46)				
Average Speed [km/h]	52.1	68.7	66.5	65.6	63.1				
Top Speed [km/h]	67.6	71.0	69.8	67.2	66.1				
Avg. Dist. to Rail [m]	0.7	0.7	1.1	1.1	1.5				
Avg. Stride Freq. [Hz]	2.3	2.5	2.5	2.5	2.4				
Avg. Stride Length [m]	6.4	7.6	7.5	7.3	7.2				



Report Created: Sat 30 December 2023 15:06 GMT+10

[] Ranking at each section and finish

-:--- No data available at this section

NA No data available





Horse/Jockey Name	Well In Sight
Final Rank	2
Fastest Section Time (Section)	0:10.25 (800m)
Top Speed [km/h] (Section)	71.2 (800m)
Race State	Finished





30 December 2023 - 14:42

Track Rating: Soft 5, Weather: Fine, Rail Position: +1.5m 1000m-350m

	Section	Overall	800m	600m	400m	200m							
Se	ection Times	0:54.25 [2] (0:10.60)	0:43.65 [7] (0:10.25)	0:33.40 [7] (0:10.96)	0:22.44 [7] (0:11.09)	0:11.35 [4] (0:11.35)							
Averaç	ge Speed [km/h]	51.1	70.2	66.8	66.1	63.4							
Тор	Speed [km/h]	70.6	71.2	69.2	67.0	65.7							
Avg. I	Dist. to Rail [m]	7.0	2.0	3.0	7.0	8.8							
Avg. S	Stride Freq. [Hz]	2.4	2.6	2.5	2.5	2.4							
Avg. S	Stride Length [m]	6.0	7.6	7.5	7.4	7.2							
				70.2									
2 -				70.2			66.8			66.1		7	Average
	51.1								4			63.4	60 Ta
Section Rank										+		03.4	40 8
tior 6 –	7			7			7						- 20 Q
Sec 8 =													<u>S</u>
-													0 1
	800m	700	0m	600m	50	0m	400m	300m		200m	100m	0m	
\	2.4			2.6			2.5			2.5		2.4	8 Avg .
≟ 2 -	6			7.6			7.5			7.4		7.2	6 S
- red												7.2	trid
9 1 -													4 6
Stri	-												Stride Length
Avg. Stride Freq. [Hz]													0
4													

400m

300m

200m

Report Created: Sat 30 December 2023 15:06 GMT+10

700m

600m

500m

[] Ranking at each section and finish

-:--- No data available at this section

800m

NA No data available



0m

Page 3/10



Horse/Jockey Name	Pomade
Final Rank	3
Fastest Section Time (Section)	0:10.22 (Overall)
Top Speed [km/h] (Section)	70.9 (800m)
Race State	Finished

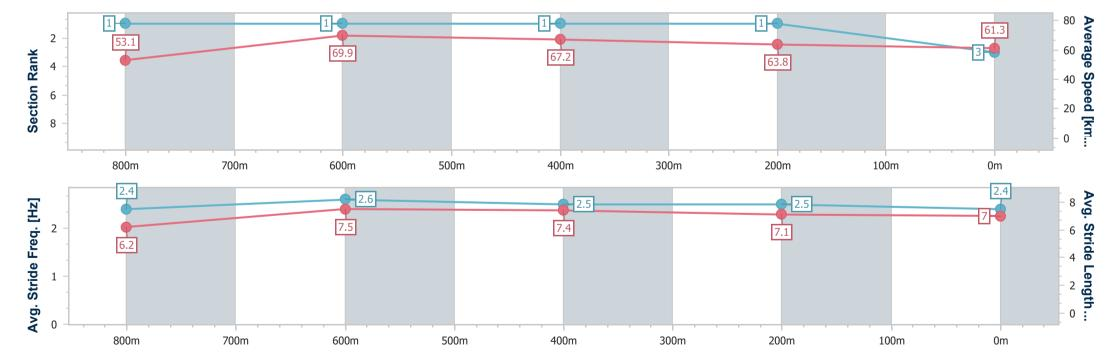




30 December 2023 - 14:42

Track Rating: Soft 5, Weather: Fine, Rail Position: +1.5m 1000m-350m

Section	Overall	800m	600m	400m	200m
Section Times	0:54.36 [3] (0:10.22)	0:44.14 [1] (0:10.29)	0:33.85 [1] (0:10.76)	0:23.09 [1] (0:11.34)	0:11.75 [1] (0:11.75)
Average Speed [km/h]	53.1	69.9	67.2	63.8	61.3
Top Speed [km/h]	69.2	70.9	69.1	65.1	64.0
Avg. Dist. to Rail [m]	2.1	0.6	0.7	3.6	3.3
Avg. Stride Freq. [Hz]	2.4	2.6	2.5	2.5	2.4
Avg. Stride Length [m]	6.2	7.5	7.4	7.1	7.0



Report Created: Sat 30 December 2023 15:06 GMT+10

[] Ranking at each section and finish

-:--- No data available at this section

NA No data available



Page 4/10



Horse/Jockey Name	Boogie Wonderland
Final Rank	4
Fastest Section Time (Section)	0:10.33 (Overall)
Top Speed [km/h] (Section)	69.4 (800m)
Race State	Finished



CAIR

30 December 2023 - 14:42

Track Rating: Soft 5, Weather: Fine, Rail Position: +1.5m 1000m-350m

Section	Overall	800m	600m	400m	200m							
Section Times	0:54.47 [4] (0:10.33)	0:44.14 [4] (0:10.47)	0:33.67 [5] (0:10.98)	0:22.69 [6] (0:11.13)	0:11.56 [5] (0:11.56)							
Average Speed [km/h]	52.3	69.0	67.0	65.9	62.1							
Top Speed [km/h]	67.3	69.4	68.8	66.6	64.9					·		
Avg. Dist. to Rail [m]	6.6	3.8	3.9	6.6	8.4							
Avg. Stride Freq. [Hz]	2.4	2.5	2.5	2.5	2.4					<u> </u>		
Avg. Stride Length [m]	6.2	7.6	7.5	7.4	7.1							
			69									
2 - 52.3 4 - 6 - 8 -			5			67			5		62.1	- 80 X 6 6 6 6 6 6 6 6 6 6 6 6 6 6 6 6 6 6
800m	700)m	600m	500)m	400m	30	0m	200m	100m	0m	
2.5 - 2.4 2 - 1.5 - 6.2 1 - 0.5 - 0			7.6			7.5			7.4		7.1	8 9 0 0 0 0 0 0 0 0 0 0 0 0 0 0 0 0 0 0

400m

300m

200m

Report Created: Sat 30 December 2023 15:06 GMT+10

700m

600m

500m

[] Ranking at each section and finish

-:--- No data available at this section

800m

NA No data available



0m

Page 5/10



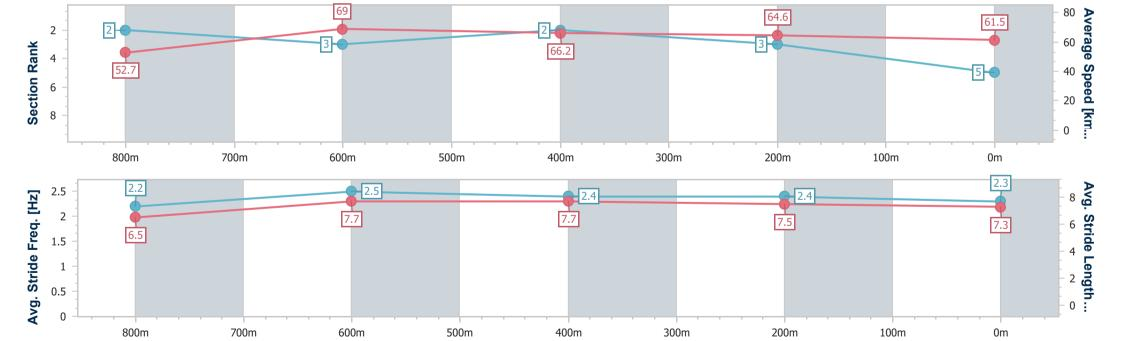
Horse/Jockey Name	Loud Noise
Final Rank	5
Fastest Section Time (Section)	0:10.27 (Overall)
Top Speed [km/h] (Section)	70.6 (600m)
Race State	Finished



30 December 2023 - 14:42

Track Rating: Soft 5, Weather: Fine, Rail Position: +1.5m 1000m-350m

Section	Overall	800m	600m	400m	200m
Section Times	0:54.50 [5] (0:10.27)	0:44.23 [2] (0:10.43)	0:33.80 [3] (0:10.89)	0:22.91 [2] (0:11.24)	0:11.67 [3] (0:11.67)
Average Speed [km/h]	52.7	69.0	66.2	64.6	61.5
Top Speed [km/h]	69.1	70.2	70.6	67.0	65.0
Avg. Dist. to Rail [m]	4.3	1.9	0.9	3.3	4.8
Avg. Stride Freq. [Hz]	2.2	2.5	2.4	2.4	2.3
Avg. Stride Length [m]	6.5	7.7	7.7	7.5	7.3



Report Created: Sat 30 December 2023 15:06 GMT+10

[] Ranking at each section and finish

-:--- No data available at this section

NA No data available



Page 6/10



Horse/Jockey Name	Hokolesqua
Final Rank	6
Fastest Section Time (Section)	0:10.35 (800m)
Top Speed [km/h] (Section)	70.7 (800m)
Race State	Finished





30 December 2023 - 14:42

Track Rating: Soft 5, Weather: Fine, Rail Position: +1.5m 1000m-350m

Section	Overall	800m	600m	400m	200m							
Section Times	0:54.75 [6] (0:10.45)	0:44.30 [6] (0:10.35)	0:33.95 [4] (0:10.89)	0:23.06 [3] (0:11.25)	0:11.81 [6] (0:11.81)							
Average Speed [km/h]	51.8	69.6	67.3	65.0	60.9							
Top Speed [km/h]	68.0	70.7	70.0	66.3	64.8							
Avg. Dist. to Rail [m]	1.2	0.3	2.5	5.5	6.5							
Avg. Stride Freq. [Hz]	2.2	2.5	2.5	2.4	2.4						'	
Avg. Stride Length [m]	6.4	7.8	7.7	7.4	7.2							
Section Rank 4 - 6 - 6 - 6 - 6 - 6 - 6 - 6 - 6 - 6 -			69.6			67.3			65		60.9	80 Average Speed [km
800m	700	0m	600m	50	0m	400m	300	Om	200m	100m	0m	
2.5 - 2.2 2.2 2.2 2.2 2.2 2.2 2.2 2.3			7.8			7.7			7.4		7.2	Avg. Stride Length

400m

300m

200m

Report Created: Sat 30 December 2023 15:06 GMT+10

700m

600m

500m

[] Ranking at each section and finish

-:--- No data available at this section

800m

NA No data available



0m

Page 7/10



Horse/Jockey Name	Cupid's Son	
Final Rank	7	
Fastest Section Time (Section)	0:10.29 (Overall)	
Top Speed [km/h] (Section)	70.7 (800m)	
Race State	Finished	

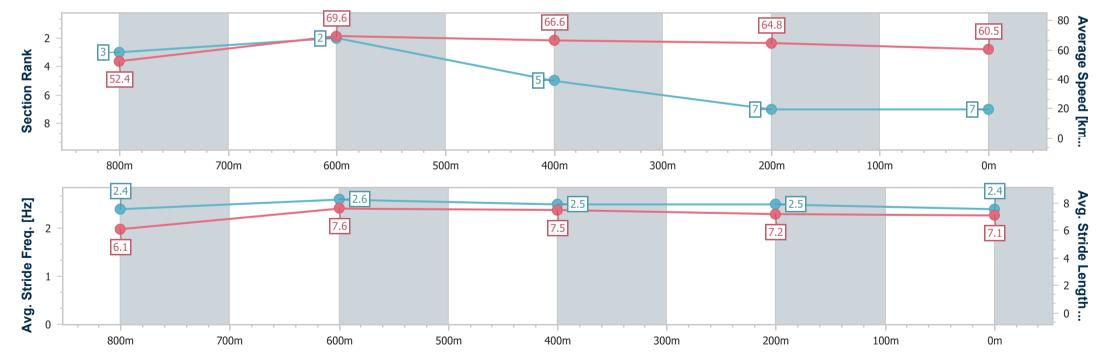




30 December 2023 - 14:42

Track Rating: Soft 5, Weather: Fine, Rail Position: +1.5m 1000m-350m

Section	Overall	800m	600m	400m	200m
Section Times	0:54.95 [7] (0:10.29)	0:44.66 [3] (0:10.34)	0:34.32 [2] (0:11.11)	0:23.21 [5] (0:11.29)	0:11.92 [7] (0:11.92)
Average Speed [km/h]	52.4	69.6	66.6	64.8	60.5
Top Speed [km/h]	68.2	70.7	68.4	66.0	63.3
Avg. Dist. to Rail [m]	5.5	2.6	3.6	6.8	7.0
Avg. Stride Freq. [Hz]	2.4	2.6	2.5	2.5	2.4
Avg. Stride Length [m]	6.1	7.6	7.5	7.2	7.1



Report Created: Sat 30 December 2023 15:07 GMT+10

[] Ranking at each section and finish

-:--- No data available at this section

NA No data available



Page 8/10



Horse/Jockey Name	Macedon Flyer
Final Rank	8
Fastest Section Time (Section)	0:10.82 (800m)
Top Speed [km/h] (Section)	67.3 (800m)
Race State	Finished



300m

200m

Ladbrokes Cannon Park QLD Professional Race 5: LADBROKES RACING CLUB BENCHMARK 70 Handicap - 950m



30 December 2023 - 14:42

Track Rating: Soft 5, Weather: Fine, Rail Position: +1.5m 1000m-350m

										000111			
Section	Overall	800m	600m	400m	200m								
Section Times	0:56.39 [8] (0:10.96)	0:45.43 [9] (0:10.82)	0:34.61 [9] (0:11.34)	0:23.27 [9] (0:11.47)	0:11.80 [9] (0:11.80)								
Average Speed [km/h]	49.3	66.6	64.5	63.3	61.0								
Top Speed [km/h]	66.3	67.3	66.2	63.9	63.7								
Avg. Dist. to Rail [m]	6.8	1.3	1.7	5.3	5.3								
Avg. Stride Freq. [Hz]	2.1	2.4	2.4	2.4	2.4								
Avg. Stride Length [m]	6.4	7.6	7.4	7.3	7.1								
4 - 6 - 8 - 9 - 800m	700	0m	600m	50	0m	9 4 00m	30	00m	200m	10	00m	0m	- 60 ac
2.5 2 1.5 0.5 0			7.6			7.4			7.3			7.1	- 6 - 4 - 7 - 2 - 2 - 0 :

400m

500m

Report Created: Sat 30 December 2023 15:07 GMT+10

700m

600m

[] Ranking at each section and finish

-:--- No data available at this section

800m

NA No data available



0m

Page 9/10



Horse/Jockey Name	Southern Front
Final Rank	9
Fastest Section Time (Section)	0:10.61 (800m)
Top Speed [km/h] (Section)	69.6 (800m)
Race State	Finished





30 December 2023 - 14:42

Track Rating: Soft 5, Weather: Fine, Rail Position: +1.5m 1000m-350m

• "												
Section	Overall	800m	600m	400m	200m							
Section Times	0:56.41 [9] (0:10.73)	0:45.68 [8] (0:10.61)	0:35.07 [8] (0:11.28)	0:23.79 [8] (0:11.64)	0:12.15 [8] (0:12.15)							
Average Speed [km/h]	50.3	67.8	64.1	61.8	59.2							
Top Speed [km/h]	67.3	69.6	67.2	62.9	61.1							
Avg. Dist. to Rail [m]	1.4	0.9	0.9	1.7	1.8							
Avg. Stride Freq. [Hz]	2.2	2.5	2.5	2.4	2.3							
Avg. Stride Length [m]	6.3	7.4	7.1	7.1	7.0							
2 - 50.3			67.8			64.1			61.8		59.2	- 80 Average S
6 - 8 - 8			8			8			8		9 •	20 Km
800m	700)m	600m	50	0m	400m	30	0m	200m	100m	0m	
2.5 - 2.2 2 - 1.5 - 6.3 1 - 0.5 -			7.4]		7.1			7.1		7.	Avg. Stride Length

400m

300m

200m

Report Created: Sat 30 December 2023 15:07 GMT+10

700m

600m

500m

[] Ranking at each section and finish

-:--- No data available at this section

800m

NA No data available



0m

Page 10/10