

Race 6: \$1M TAB MAGIC MILLIONS THE SYNDICATE - 1100m



13 January 2024 - 14:20

Track Rating: Good 4, Weather: Fine, Rail Position: +2m 950-400 True Remainder

Section Field		5				Overall 1:02.21 (0:07.95)	1000m 0:54.26 (0:10.28)	800m 0:43.98 (0:10.45)	600m 0:33.53 (0:10.75)	400m 0:22.78 (0:11.25)	200m 0:11.53 (0:11.53)		Last 600m 0:33.53	
Rank	TAB	B Horse/Jockey	Barrier	Top Speed [km/h]	Fastest Section							Margin		Distance Travelled [m]
1	5	DERRY GROVE	2	70.7	0:08.25	1:02.21 [1]	0:53.96 [9]	0:43.17 [8]	0:32.74 [8]	0:22.36 [5]	0:11.53 [1]	1:02.21	0:32.74	
		Nash Rawiller		800m	Overall	(0:08.25)	(0:10.79)	(0:10.43)	(0:10.38)	(0:10.83)	(0:11.53)			
2	9	HELLUVA BARTY	8	69.4	0:08.17	1:02.22 [2]	0:54.05 [5]	0:43.41 [6]	0:32.82 [6]	0:22.27 [6]	0:11.42 [4]	0.1L	0:32.82	-2
		Justin Huxtable		600m	Overall	(0:08.17)	(0:10.64)	(0:10.59)	(0:10.55)	(0:10.85)	(0:11.42)			
3	4	GOLDEN BOOM	9	71.7	0:08.10	1:02.72 [3]	0:54.62 [4]	0:44.23 [3]	0:33.92 [2]	0:23.16 [2]	0:12.03 [2]	2.9L	0:33.92	+0
		Ryan Maloney		800m	Overall	(0:08.10)	(0:10.39)	(0:10.31)	(0:10.76)	(0:11.13)	(0:12.03)			
4	1	PRINCE OF BOOM	15	73.1	0:07.95	1:02.86 [4]	0:54.91 [1]	0:44.63 [1]	0:34.18 [1]	0:23.43 [1]	0:12.13 [3]	3.7L	0:34.18	+1
		Tim Clark		1000m	Overall	(0:07.95)	(0:10.28)	(0:10.45)	(0:10.75)	(0:11.30)	(0:12.13)			
5	13	RUPERTAAR	4	70.7	0:08.24	1:02.91 [5]	0:54.67 [8]	0:43.80 [10]	0:33.35 [9]	0:22.69 [9]	0:11.66 [9]	3.9L	0:33.35	+2
		Tommy Berry		800m	Overall	(0:08.24)	(0:10.87)	(0:10.45)	(0:10.66)	(0:11.03)	(0:11.66)			
6	2	ELEVEN ELEVEN	12	70.2	0:08.39	1:03.00 [6]	0:54.61 [11]	0:43.42 [13]	0:32.72 [13]	0:22.16 [13]	0:11.29 [12]	4.4L	0:32.72	+2
		Michael Rodd		600m	Overall	(0:08.39)	(0:11.19)	(0:10.70)	(0:10.56)	(0:10.87)	(0:11.29)			
7	6	BAROQUE ROAD	10	71.1	0:08.26	1:03.00 [7]	0:54.74 [10]	0:44.20 [5]	0:33.84 [5]	0:23.19 [4]	0:12.03 [5]	4.5L	0:33.84	+0
		James McDonald		800m	Overall	(0:08.26)	(0:10.54)	(0:10.36)	(0:10.65)	(0:11.16)	(0:12.03)			
8	7	JEMELDI	3	70.5	0:08.58	1:03.02 [8]	0:54.44 [13]	0:43.71 [11]	0:33.29 [11]	0:22.56 [10]	0:11.53 [10]	4.6L	0:33.29	+2
		Robbie Dolan		800m	Overall	(0:08.58)	(0:10.73)	(0:10.42)	(0:10.73)	(0:11.03)	(0:11.53)			
9	10	RELIABLE RUBY	1	69.6	0:08.40	1:03.08 [9]	0:54.68 [12]	0:43.70 [12]	0:33.22 [12]	0:22.50 [11]	0:11.47 [11]	4.8L	0:33.22	-5
		Damien Thornton		800m	Overall	(0:08.40)	(0:10.98)	(0:10.48)	(0:10.72)	(0:11.03)	(0:11.47)			
10	12	BEZIQUE	5	69.5	0:08.17	1:03.14 [10]	0:54.97 [5]	0:44.16 [7]	0:33.50 [10]	0:22.99 [8]	0:11.91 [8]	5.1L	0:33.50	-4
		Ben Thompson		600m	Overall	(0:08.17)	(0:10.81)	(0:10.66)	(0:10.51)	(0:11.08)	(0:11.91)			

Scratched: Clover's Prince (#15)

Report Created: Sat 13 January 2024 14:56 GMT+1 (Note: Timing is based on position data)

[] Ranking at each section and finish .:-..- No data available at this section

NA No data available

SCN Saddle cloth number

DNF Did not finishDNT Did not track



Page 1/16



Race 6: \$1M TAB MAGIC MILLIONS THE SYNDICATE - 1100m



13 January 2024 - 14:20

Track Rating: Good 4, Weather: Fine, Rail Position: +2m 950-400 True Remainder

Section Field						Overall 1:02.21 (0:07.95)	1000m 0:54.26 (0:10.28)	800m 0:43.98 (0:10.45)	600m 0:33.53 (0:10.75)	400m 0:22.78 (0:11.25)	200m 0:11.53 (0:11.53)		Last 600m 0:33.53	
Rank	TAB	Horse/Jockey	Barrier	Top Speed [km/h]	Fastest Section							Margin		Distance Travelled [m]
11	14	BOSSED UP	6	69.0	0:08.79	1:03.21 [11]	0:54.42 [14]	0:43.44 [14]	0:32.80 [14]	0:22.20 [14]	0:11.29 [13]	5.4L	0:32.80	-3
		Craig Williams		600m	Overall	(0:08.79)	(0:10.98)	(0:10.64)	(0:10.60)	(0:10.91)	(0:11.29)			
12	11	FETCH	13	71.9	0:08.08	1:03.29 [12]	0:55.21 [2]	0:44.89 [2]	0:34.37 [3]	0:23.57 [3]	0:12.26 [6]	5.8L	0:34.37	-2
		Blake Shinn		1000m	Overall	(80.80:0)	(0:10.32)	(0:10.52)	(0:10.80)	(0:11.31)	(0:12.26)			
13	3	CONTEMPTUOUS	14	71.4	0:08.21	1:03.43 [13]	0:55.22 [7]	0:44.36 [9]	0:33.97 [7]	0:23.33 [7]	0:12.21 [7]	6.6L	0:33.97	+7
		Mark Zahra		800m	Overall	(0:08.21)	(0:10.86)	(0:10.39)	(0:10.64)	(0:11.12)	(0:12.21)			
14	8	BEAST MODE	11	70.8	0:08.09	1:10.09 [14]	1:02.00 [3]	0:51.47 [4]	0:40.94 [4]	0:29.48 [12]	0:16.81 [14]	45.6L	0:40.94	+10
		Michael Dee		1000m	Overall	(0:08.09)	(0:10.53)	(0:10.53)	(0:11.46)	(0:12.67)	(0:16.81)			

Scratched: Clover's Prince (#15)

Report Created: Sat 13 January 2024 14:56 GMT+1 (Note: Timing is based on position data)

[] Ranking at each section and finish:---- No data available at this sectionNo data available

SCN Saddle cloth number
DNF Did not finish
DNT Did not track





Horse/Jockey Name	Derry Grove
Final Rank	1
Fastest Section Time (Section)	0:08.25 (Overall)
Top Speed [km/h] (Section)	70.7 (800m)
Race State	Finished



Aguis Park Gold Coast QLD Professional

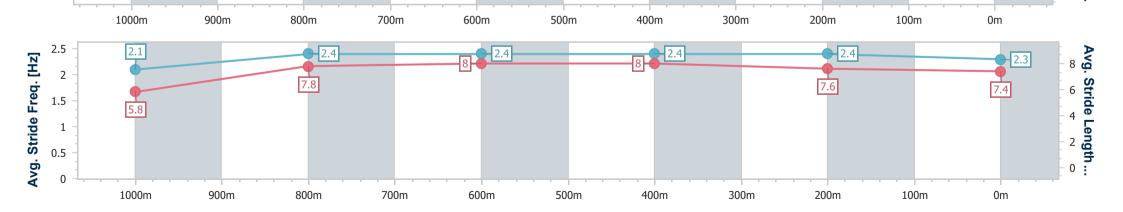
Race 6: \$1M TAB MAGIC MILLIONS THE SYNDICATE - 1100m



13 January 2024 - 14:20

Track Rating: Good 4, Weather: Fine, Rail Position: +2m 950-400 True Remainder

									ue Remainuei		
Section	Overall	1000m	800m	600m	400m	200m					
Section Times	1:02.21 [1] (0:08.25)	0:53.96 [9] (0:10.79)	0:43.17 [8] (0:10.43)	0:32.74 [8] (0:10.38)	0:22.36 [5] (0:10.83)	0:11.53 [1] (0:11.53)					
Average Speed [km/h]	43.4	67.2	69.8	69.4	66.9	62.6					
Top Speed [km/h]	64.2	69.9	70.7	70.5	68.6	65.1					
Avg. Dist. to Rail [m]	2.0	1.6	2.3	0.6	3.9	4.6					
Avg. Stride Freq. [Hz]	2.1	2.4	2.4	2.4	2.4	2.3					
Avg. Stride Length [m]	5.8	7.8	8.0	8.0	7.6	7.4					
0 - 43.4		8	2		69.8		5	1	66.9	62.6	Average Speed [km



Report Created: Sat 13 January 2024 14:56 GMT+10

Ranking at each section and finish []

No data available at this section -0----

No data available NA





Horse/Jockey Name	Helluva Barty
Final Rank	2
Fastest Section Time (Section)	0:08.17 (Overall)
Top Speed [km/h] (Section)	69.4 (600m)
Race State	Finished



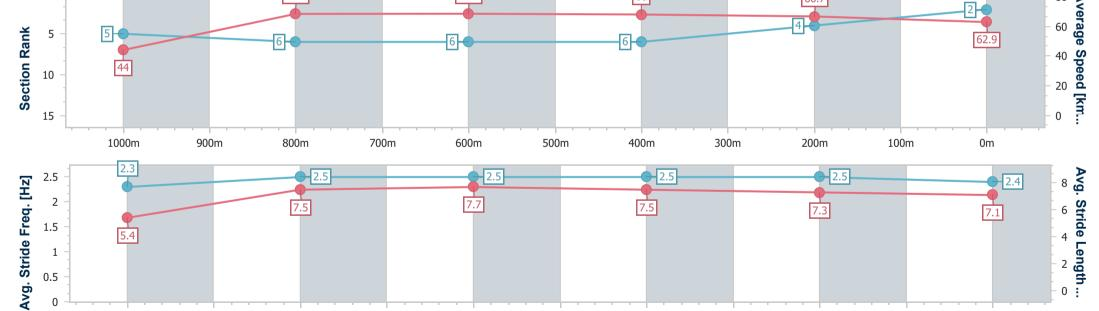
Race 6: \$1M TAB MAGIC MILLIONS THE SYNDICATE - 1100m



13 January 2024 - 14:20

Track Rating: Good 4, Weather: Fine, Rail Position: +2m 950-400
True Remainder

Section	Overall	1000m	800m	600m	400m	200m				
Section Times	1:02.22 [2] (0:08.17)	0:54.05 [5] (0:10.64)	0:43.41 [6] (0:10.59)	0:32.82 [6] (0:10.55)	0:22.27 [6] (0:10.85)	0:11.42 [4] (0:11.42)				
Average Speed [km/h]	44.0	68.4	68.5	68.0	66.7	62.9				
Top Speed [km/h]	66.1	69.3	69.0	69.4	67.4	65.9				
Avg. Dist. to Rail [m]	5.2	2.4	1.5	0.5	0.8	0.9				
Avg. Stride Freq. [Hz]	2.3	2.5	2.5	2.5	2.5	2.4				
Avg. Stride Length [m]	5.4	7.5	7.7	7.5	7.3	7.1				



500m

600m

400m

300m

200m

Report Created: Sat 13 January 2024 14:56 GMT+10

900m

800m

700m

[] Ranking at each section and finish

-:--- No data available at this section

1000m

NA No data available



0m



Horse/Jockey Name	Golden Boom
Final Rank	3
Fastest Section Time (Section)	0:08.10 (Overall)
Top Speed [km/h] (Section)	71.7 (800m)
Race State	Finished



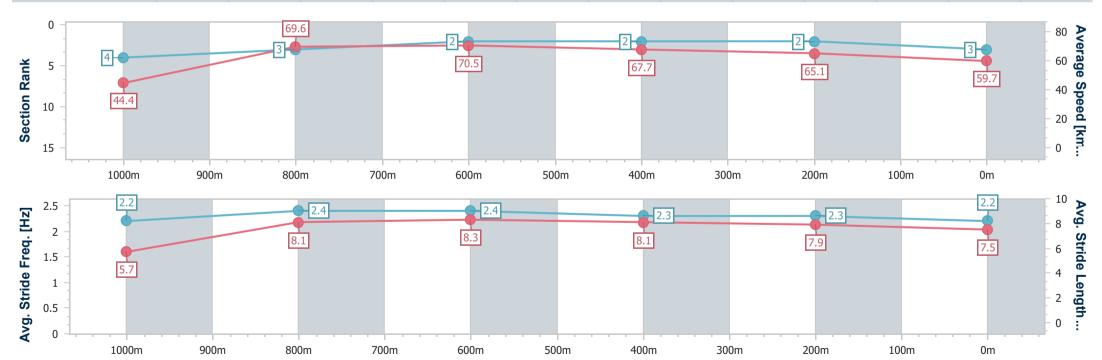
Race 6: \$1M TAB MAGIC MILLIONS THE SYNDICATE - 1100m



13 January 2024 - 14:20

Track Rating: Good 4, Weather: Fine, Rail Position: +2m 950-400
True Remainder

Section	Overall	1000m	800m	600m	400m	200m
Section Times	1:02.72 [3] (0:08.10)	0:54.62 [4] (0:10.39)	0:44.23 [3] (0:10.31)	0:33.92 [2] (0:10.76)	0:23.16 [2] (0:11.13)	0:12.03 [2] (0:12.03)
Average Speed [km/h]	44.4	69.6	70.5	67.7	65.1	59.7
Top Speed [km/h]	66.5	71.1	71.7	69.7	65.9	63.4
Avg. Dist. to Rail [m]	6.2	1.8	2.3	1.9	3.4	2.5
Avg. Stride Freq. [Hz]	2.2	2.4	2.4	2.3	2.3	2.2
Avg. Stride Length [m]	5.7	8.1	8.3	8.1	7.9	7.5



Report Created: Sat 13 January 2024 14:56 GMT+10

[] Ranking at each section and finish

-:--- No data available at this section

NA No data available



Page 5/16



Horse/Jockey Name	Prince Of Boom
Final Rank	4
Fastest Section Time (Section)	0:07.95 (Overall)
Top Speed [km/h] (Section)	73.1 (1000m)
Race State	Finished



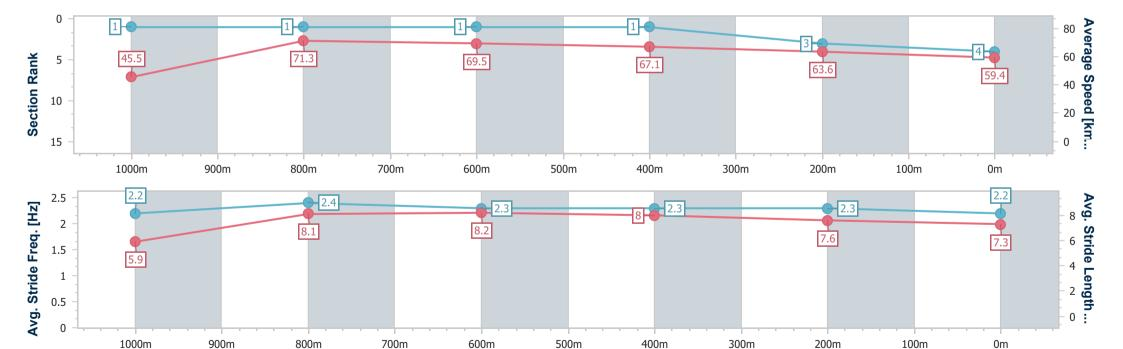
Race 6: \$1M TAB MAGIC MILLIONS THE SYNDICATE - 1100m



13 January 2024 - 14:20

Track Rating: Good 4, Weather: Fine, Rail Position: +2m 950-400
True Remainder

Section	Overall	1000m	800m	600m	400m	200m
Section Times	1:02.86 [4] (0:07.95)	0:54.91 [1] (0:10.28)	0:44.63 [1] (0:10.45)	0:34.18 [1] (0:10.75)	0:23.43 [1] (0:11.30)	0:12.13 [3] (0:12.13)
Average Speed [km/h]	45.5	71.3	69.5	67.1	63.6	59.4
Top Speed [km/h]	67.7	73.1	71.7	67.8	65.3	62.3
Avg. Dist. to Rail [m]	12.9	5.3	2.5	0.4	0.6	0.5
Avg. Stride Freq. [Hz]	2.2	2.4	2.3	2.3	2.3	2.2
Avg. Stride Length [m]	5.9	8.1	8.2	8.0	7.6	7.3



Report Created: Sat 13 January 2024 14:56 GMT+10

[] Ranking at each section and finish

-:--- No data available at this section

NA No data available



Page 6/16



Horse/Jockey Name	Rupertaar
Final Rank	5
Fastest Section Time (Section)	0:08.24 (Overall)
Top Speed [km/h] (Section)	70.7 (800m)
Race State	Finished



Race 6: \$1M TAB MAGIC MILLIONS THE SYNDICATE - 1100m



13 January 2024 - 14:20

Track Rating: Good 4, Weather: Fine, Rail Position: +2m 950-400
True Remainder

Section	Overall	1000m	800m	600m	400m	200m						
Section Times	1:02.91 [5] (0:08.24)	0:54.67 [8] (0:10.87)	0:43.80 [10] (0:10.45)	0:33.35 [9] (0:10.66)	0:22.69 [9] (0:11.03)	0:11.66 [9] (0:11.66)						
verage Speed [km/h]	43.6	67.3	69.8	67.8	65.7	61.6						
Top Speed [km/h]	63.3	70.7	70.7	68.9	67.7	63.6				·		
Avg. Dist. to Rail [m]	3.2	3.0	2.8	1.2	3.3	5.0						
Avg. Stride Freq. [Hz]	2.4	2.4	2.5	2.4	2.4	2.3						
vg. Stride Length [m]	5.2	7.8	7.9	7.8	7.6	7.4						
5 - 43.6		10			9		9		9		5	- 80 - 60 - 40 - 20
1000m	900m	800)m 7	700m	600m	500m	400m	300m	200m	100m	0m	
2.5 - 2. 2 - 5.2 1.5 - 0.5 - 0	4	7	2.4		7.9		7.8		7.6		7.4	- 8 - 6 - 4 - 2 - 0

500m

400m

300m

200m

Report Created: Sat 13 January 2024 14:56 GMT+10

900m

800m

700m

600m

[] Ranking at each section and finish

-:---- No data available at this section

1000m

NA No data available



0m



Horse/Jockey Name	Eleven Eleven
Final Rank	6
Fastest Section Time (Section)	0:08.39 (Overall)
Top Speed [km/h] (Section)	70.2 (600m)
Paca State	Finished

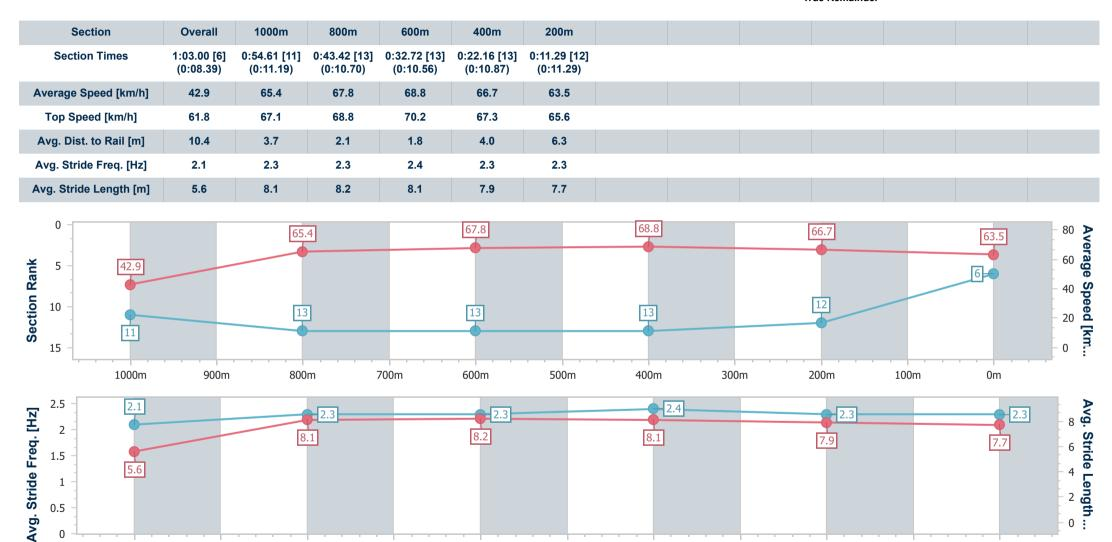


Race 6: \$1M TAB MAGIC MILLIONS THE SYNDICATE - 1100m



13 January 2024 - 14:20

Track Rating: Good 4, Weather: Fine, Rail Position: +2m 950-400
True Remainder



500m

400m

300m

200m

Report Created: Sat 13 January 2024 14:56 GMT+10

900m

800m

700m

600m

[] Ranking at each section and finish

-:--- No data available at this section

1000m

NA No data available



0m

Page 8/16



Horse/Jockey Name	Baroque Road
Final Rank	7
Fastest Section Time (Section)	0:08.26 (Overall)
Top Speed [km/h] (Section)	71.1 (800m)
Race State	Finished



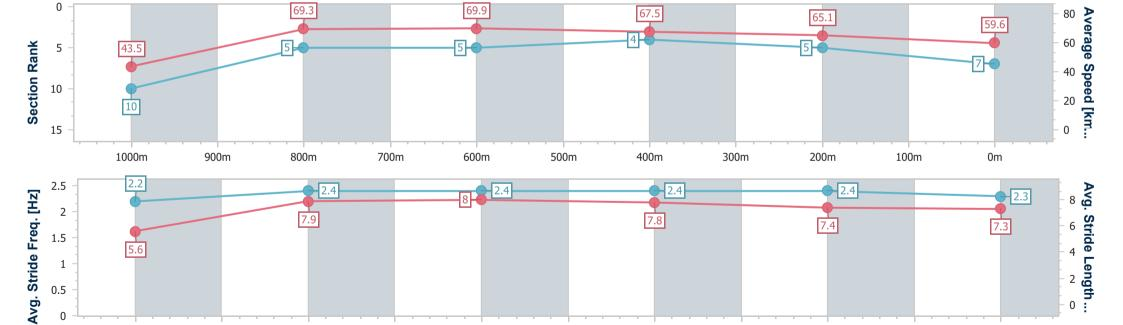
Race 6: \$1M TAB MAGIC MILLIONS THE SYNDICATE - 1100m



13 January 2024 - 14:20

Track Rating: Good 4, Weather: Fine, Rail Position: +2m 950-400
True Remainder

Section	Overall	1000m	800m	600m	400m	200m
Section Times	1:03.00 [7] (0:08.26)	0:54.74 [10] (0:10.54)	0:44.20 [5] (0:10.36)	0:33.84 [5] (0:10.65)	0:23.19 [4] (0:11.16)	0:12.03 [5] (0:12.03)
Average Speed [km/h]	43.5	69.3	69.9	67.5	65.1	59.6
Top Speed [km/h]	66.5	70.4	71.1	69.4	66.6	62.7
Avg. Dist. to Rail [m]	7.2	3.1	1.3	0.6	4.4	4.6
Avg. Stride Freq. [Hz]	2.2	2.4	2.4	2.4	2.4	2.3
Avg. Stride Length [m]	5.6	7.9	8.0	7.8	7.4	7.3



500m

400m

300m

200m

Report Created: Sat 13 January 2024 14:56 GMT+10

900m

800m

700m

600m

[] Ranking at each section and finish

-:--- No data available at this section

1000m

NA No data available



0m



Horse/Jockey Name	Jemeldi
Final Rank	8
Fastest Section Time (Section)	0:08.58 (Overall)
Top Speed [km/h] (Section)	70.5 (800m)
Race State	Finished

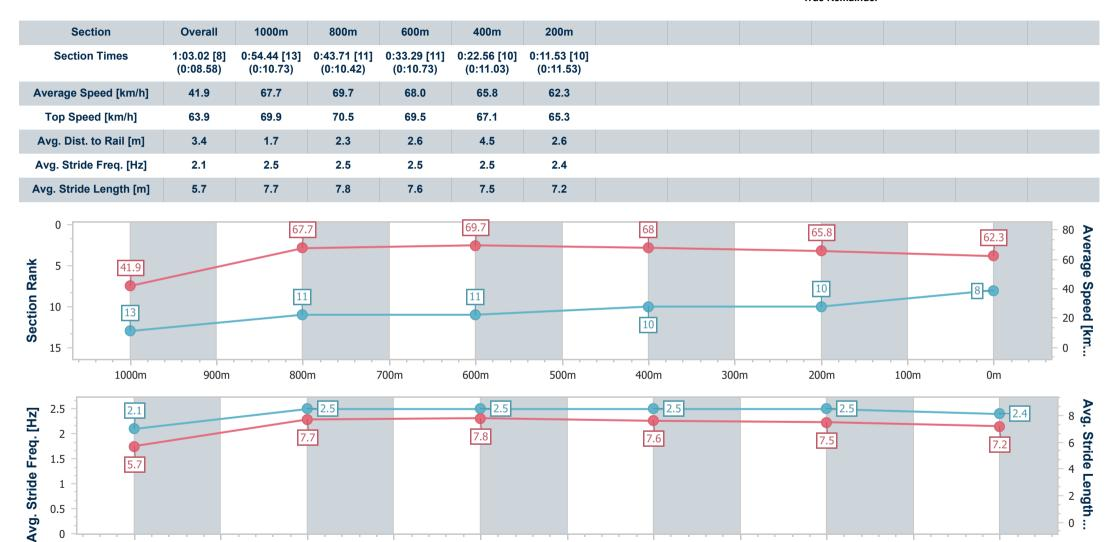


Race 6: \$1M TAB MAGIC MILLIONS THE SYNDICATE - 1100m



13 January 2024 - 14:20

Track Rating: Good 4, Weather: Fine, Rail Position: +2m 950-400 True Remainder



500m

400m

300m

200m

Report Created: Sat 13 January 2024 14:56 GMT+10

900m

800m

700m

600m

[] Ranking at each section and finish

:--.- No data available at this section

1000m

NA No data available



0m



Horse/Jockey Name	Reliable Ruby
Final Rank	9
Fastest Section Time (Section)	0:08.40 (Overall)
Top Speed [km/h] (Section)	69.6 (800m)
Race State	Finished



Race 6: \$1M TAB MAGIC MILLIONS THE SYNDICATE - 1100m



13 January 2024 - 14:20

Track Rating: Good 4, Weather: Fine, Rail Position: +2m 950-400
True Remainder

Section	Overall	1000m	800m	600m	400m	200m						
Section Times	1:03.08 [9] (0:08.40)	0:54.68 [12] (0:10.98)	0:43.70 [12] (0:10.48)	0:33.22 [12] (0:10.72)	0:22.50 [11] (0:11.03)	0:11.47 [11] (0:11.47)						
Average Speed [km/h]	43.0	65.8	68.7	66.8	65.5	62.6						
Top Speed [km/h]	61.5	69.6	69.6	68.1	66.1	65.2						
Avg. Dist. to Rail [m]	0.9	1.0	0.6	0.9	0.5	0.4						
Avg. Stride Freq. [Hz]	2.1	2.4	2.5	2.5	2.5	2.4						
Avg. Stride Length [m]	5.6	7.6	7.7	7.5	7.3	7.1						
0 - 43 - 5 - 43 - 10 - 12 - 15 - 15 - 15 - 15 - 15 - 15 - 15		12	2		12		11		65.5		62.6	- 80 Average Speed [km
1000m	900m	800)m	700m	600m	500m	400m	300m	200m	100m	0m	
2.5 - 2.1		7	2.4		7.7		7.5		7.3		7.1	8 8 6 1 4 Length

500m

400m

300m

200m

Report Created: Sat 13 January 2024 14:56 GMT+10

900m

800m

700m

600m

[] Ranking at each section and finish

-:--- No data available at this section

1000m

NA No data available



0m



Horse/Jockey Name	Bezique
Final Rank	10
Fastest Section Time (Section)	0:08.17 (Overall)
Top Speed [km/h] (Section)	69.5 (600m)
Race State	Finished



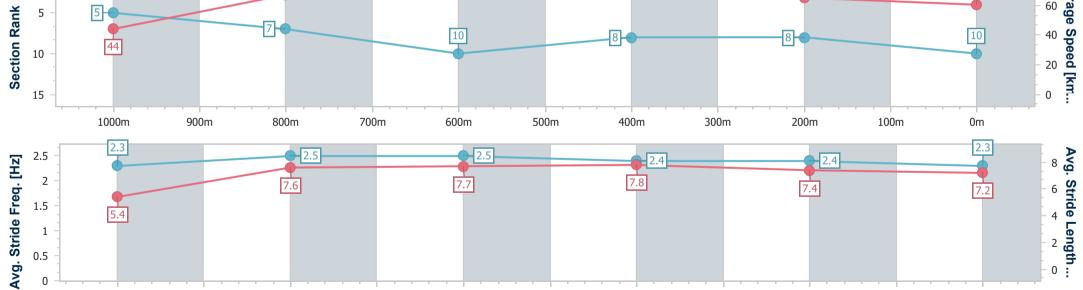
Race 6: \$1M TAB MAGIC MILLIONS THE SYNDICATE - 1100m



13 January 2024 - 14:20

Track Rating: Good 4, Weather: Fine, Rail Position: +2m 950-400
True Remainder

									rue itemamuer		
Section	Overall	1000m	800m	600m	400m	200m					
Section Times	1:03.14 [10] (0:08.17)	0:54.97 [5] (0:10.81)	0:44.16 [7] (0:10.66)	0:33.50 [10] (0:10.51)	0:22.99 [8] (0:11.08)	0:11.91 [8] (0:11.91)					
Average Speed [km/h]	44.0	67.1	67.8	68.1	65.2	60.4					
Top Speed [km/h]	65.4	67.8	68.5	69.5	66.2	63.4					
Avg. Dist. to Rail [m]	4.2	1.8	0.9	0.9	1.1	0.7					
Avg. Stride Freq. [Hz]	2.3	2.5	2.5	2.4	2.4	2.3					
Avg. Stride Length [m]	5.4	7.6	7.7	7.8	7.4	7.2					
0 - - - - - -		67	.1		67.8		68.1		65.2	60.4	- 80) - 60 g



500m

600m

400m

300m

200m

Report Created: Sat 13 January 2024 14:56 GMT+10

900m

800m

700m

[] Ranking at each section and finish

-:--- No data available at this section

1000m

NA No data available



0m



Horse/Jockey Name	Bossed Up
Final Rank	11
Fastest Section Time (Section)	0:08.79 (Overall)
Top Speed [km/h] (Section)	69.0 (600m)
Race State	Finished



400m

300m

200m

Aquis Park Gold Coast QLD Professional

Race 6: \$1M TAB MAGIC MILLIONS THE SYNDICATE - 1100m



13 January 2024 - 14:20

Track Rating: Good 4, Weather: Fine, Rail Position: +2m 950-400
True Remainder

Section	Overall	1000m	800m	600m	400m	200m						
Section Times	1:03.21 [11] (0:08.79)	0:54.42 [14] (0:10.98)	0:43.44 [14] (0:10.64)	0:32.80 [14] (0:10.60)	0:22.20 [14] (0:10.91)	0:11.29 [13] (0:11.29)	'		<u>'</u>			
Average Speed [km/h]	41.0	66.3	67.9	67.6	65.9	63.9						
Top Speed [km/h]	61.7	67.7	68.5	69.0	66.9	65.6						
Avg. Dist. to Rail [m]	5.2	2.4	1.0	0.7	0.6	1.5						
Avg. Stride Freq. [Hz]	2.2	2.4	2.4	2.4	2.4	2.3						
vg. Stride Length [m]	5.3	7.7	8.0	7.9	7.7	7.7						
10 - 141		14	4		67.9		14		65.9		63.9	- 80 - 60 - 40 - 20
1000m 2.5 2 1.5 1 0.5 0	900m	800	2.4	700m	600m	500m	400m 2.4 7.9	300m	200m	100m	0m 2.3 7.7	- 8 - 6 - 4 - 2 - 0

500m

Report Created: Sat 13 January 2024 14:56 GMT+10

900m

800m

700m

600m

[] Ranking at each section and finish

-:--- No data available at this section

1000m

NA No data available



100m

0m

Page 13/16



Horse/Jockey Name Fetch Final Rank 12 Fastest Section Time (Section) 0:08.08 (Overall) Top Speed [km/h] (Section) 71.9 (1000m) Race State Finished



Aquis Park Gold Coast QLD Professional

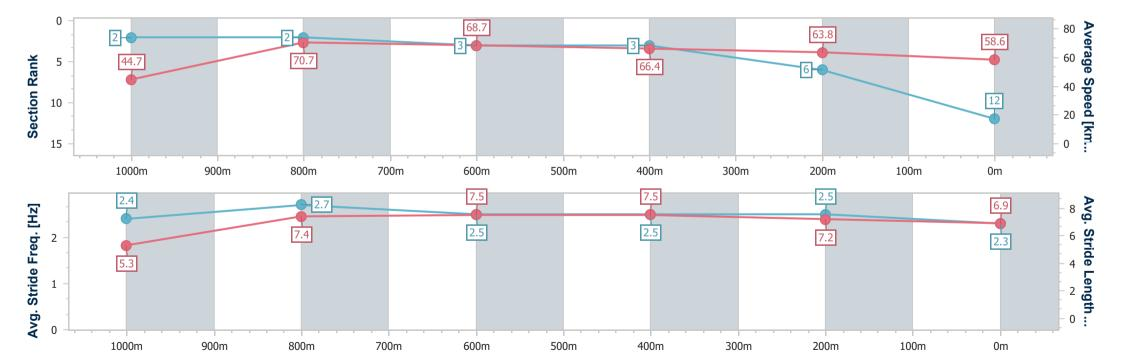
Race 6: \$1M TAB MAGIC MILLIONS THE SYNDICATE - 1100m



13 January 2024 - 14:20

Track Rating: Good 4, Weather: Fine, Rail Position: +2m 950-400
True Remainder

Section	Overall	1000m	800m	600m	400m	200m
Section Times	1:03.29 [12] (0:08.08)	0:55.21 [2] (0:10.32)	0:44.89 [2] (0:10.52)	0:34.37 [3] (0:10.80)	0:23.57 [3] (0:11.31)	0:12.26 [6] (0:12.26)
Average Speed [km/h]	44.7	70.7	68.7	66.4	63.8	58.6
Top Speed [km/h]	67.6	71.9	70.1	68.1	64.9	62.3
Avg. Dist. to Rail [m]	10.2	3.4	1.4	0.6	1.8	1.8
Avg. Stride Freq. [Hz]	2.4	2.7	2.5	2.5	2.5	2.3
Avg. Stride Length [m]	5.3	7.4	7.5	7.5	7.2	6.9



Report Created: Sat 13 January 2024 14:56 GMT+10

[] Ranking at each section and finish

-:--- No data available at this section

NA No data available



Page 14/16



Horse/Jockey Name	Contemptuous
Final Rank	13
Fastest Section Time (Section)	0:08.21 (Overall)
Top Speed [km/h] (Section)	71.4 (800m)
Race State	Finished



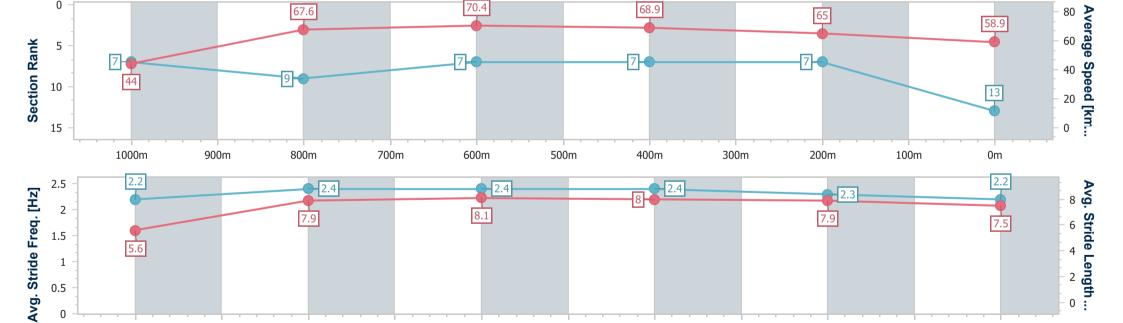
Race 6: \$1M TAB MAGIC MILLIONS THE SYNDICATE - 1100m



13 January 2024 - 14:20

Track Rating: Good 4, Weather: Fine, Rail Position: +2m 950-400
True Remainder

Section	Overall	1000m	800m	600m	400m	200m
Section Times	1:03.43 [13] (0:08.21)	0:55.22 [7] (0:10.86)	0:44.36 [9] (0:10.39)	0:33.97 [7] (0:10.64)	0:23.33 [7] (0:11.12)	0:12.21 [7] (0:12.21)
Average Speed [km/h]	44.0	67.6	70.4	68.9	65.0	58.9
Top Speed [km/h]	63.9	70.0	71.4	70.0	67.1	62.4
Avg. Dist. to Rail [m]	11.5	5.2	4.2	3.1	5.2	6.0
Avg. Stride Freq. [Hz]	2.2	2.4	2.4	2.4	2.3	2.2
Avg. Stride Length [m]	5.6	7.9	8.1	8.0	7.9	7.5



500m

400m

300m

200m

Report Created: Sat 13 January 2024 14:56 GMT+10

900m

800m

700m

600m

[] Ranking at each section and finish

-:--- No data available at this section

1000m

NA No data available



0m

Page 15/16



Horse/Jockey Name	Beast Mode
Final Rank	14
Fastest Section Time (Section)	0:08.09 (Overall)
Top Speed [km/h] (Section)	70.8 (1000m)
Race State	Finished



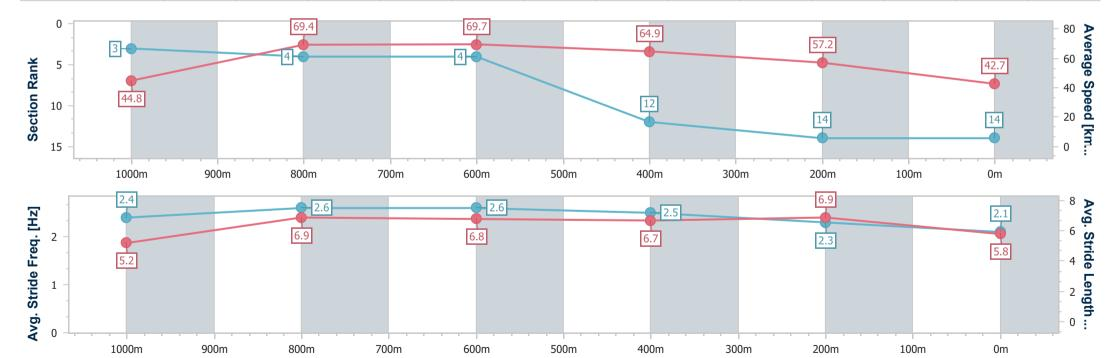
Race 6: \$1M TAB MAGIC MILLIONS THE SYNDICATE - 1100m



13 January 2024 - 14:20

Track Rating: Good 4, Weather: Fine, Rail Position: +2m 950-400
True Remainder

Section	Overall	1000m	800m	600m	400m	200m
Section Times	1:10.09 [14] (0:08.09)	1:02.00 [3] (0:10.53)	0:51.47 [4] (0:10.53)	0:40.94 [4] (0:11.46)	0:29.48 [12] (0:12.67)	0:16.81 [14] (0:16.81)
Average Speed [km/h]	44.8	69.4	69.7	64.9	57.2	42.7
Top Speed [km/h]	67.4	70.8	70.1	68.6	60.8	52.6
Avg. Dist. to Rail [m]	8.6	3.9	4.7	5.9	8.4	13.2
Avg. Stride Freq. [Hz]	2.4	2.6	2.6	2.5	2.3	2.1
Avg. Stride Length [m]	5.2	6.9	6.8	6.7	6.9	5.8



Report Created: Sat 13 January 2024 14:56 GMT+10

[] Ranking at each section and finish

-:--- No data available at this section

NA No data available



Page 16/16