

Aquis Park Gold Coast QLD Professional Race 8: \$3M THE STAR GOLD COAST MAGIC MILLIONS 2YO CLASSIC RESTRICTED LISTED - 1200m



13 January 2024 - 15:39

Track Rating: Good 4, Weather: Fine, Rail Position: +2m 950-400 True Remainder

Section Field						Overall 1:08.00 (0:13.07)	1000m 0:54.93 (0:10.28)	800m 0:44.65 (0:10.73)	600m 0:33.92 (0:11.40)	400m 0:22.52 (0:11.16)	200m 0:11.36 (0:11.36)		Last 600m 0:33.92	
Rank	TAB	Horse/Jockey	Barrier	Top Speed [km/h]	Fastest Section							Margin		Distance Travelled [m]
1	1	STORM BOY	10	71.6	0:10.39	1:08.00 [1]	0:54.82 [4]	0:44.43 [2]	0:33.72 [2]	0:22.52 [1]	0:11.36 [1]	1:08.00	0:33.72	
		Adam Hyeronimus		1000m	1000m	(0:13.18)	(0:10.39)	(0:10.71)	(0:11.20)	(0:11.16)	(0:11.36)			
2	4	HIGHNESS	4	69.2	0:10.59	1:08.43 [2]	0:55.32 [3]	0:44.73 [4]	0:33.97 [4]	0:22.75 [3]	0:11.63 [2]	2.5L	0:33.97	-1
		Tommy Berry		1000m	1000m	(0:13.11)	(0:10.59)	(0:10.76)	(0:11.22)	(0:11.12)	(0:11.63)			
3	2	SPYWIRE	12	70.4	0:10.65	1:08.86 [3]	0:55.48 [7]	0:44.80 [7]	0:34.15 [6]	0:22.99 [6]	0:11.76 [5]	4.8L	0:34.15	+4
		James McDonald		1000m	800m	(0:13.38)	(0:10.68)	(0:10.65)	(0:11.16)	(0:11.23)	(0:11.76)			
4	11	ERNO'S CUBE	7	71.1	0:10.48	1:08.88 [4]	0:55.52 [6]	0:45.04 [5]	0:34.36 [5]	0:23.08 [5]	0:11.80 [4]	4.9L	0:34.36	+4
		Jason Collett		1000m	1000m	(0:13.36)	(0:10.48)	(0:10.68)	(0:11.28)	(0:11.28)	(0:11.80)			
5	8	ARABIAN SUMMER	9	70.0	0:10.50	1:08.95 [5]	0:55.85 [2]	0:45.35 [3]	0:34.54 [3]	0:23.22 [4]	0:12.04 [3]	5.2L	0:34.54	+3
		Harry Coffey		1000m	1000m	(0:13.10)	(0:10.50)	(0:10.81)	(0:11.32)	(0:11.18)	(0:12.04)			
6	10	POSTER GIRL	6	69.5	0:10.63	1:09.32 [6]	0:55.62 [10]	0:44.99 [10]	0:34.13 [10]	0:23.16 [11]	0:11.95 [6]	7.2L	0:34.13	+4
		Robbie Dolan		1000m	1000m	(0:13.70)	(0:10.63)	(0:10.86)	(0:10.97)	(0:11.21)	(0:11.95)			
7	9	MISHANI ALOHA	8	69.9	0:10.60	1:09.42 [7]	0:55.91 [8]	0:45.31 [9]	0:34.48 [9]	0:23.32 [8]	0:12.01 [7]	7.7L	0:34.48	+4
		Ben Thompson		1000m	1000m	(0:13.51)	(0:10.60)	(0:10.83)	(0:11.16)	(0:11.31)	(0:12.01)			
8	12	JENNI'S MEADOW	5	69.2	0:10.66	1:09.62 [8]	0:55.89 [12]	0:45.23 [11]	0:34.42 [11]	0:23.48 [10]	0:12.04 [9]	8.7L	0:34.42	-2
		Declan Bates		1000m	1000m	(0:13.73)	(0:10.66)	(0:10.81)	(0:10.94)	(0:11.44)	(0:12.04)			
9	13	TERRITORY ASH	14	69.1	0:10.76	1:09.70 [9]	0:55.96 [13]	0:45.20 [12]	0:34.26 [14]	0:23.32 [13]	0:11.94 [10]	9.2L	0:34.26	+3
		Michael Rodd		1000m	1000m	(0:13.74)	(0:10.76)	(0:10.94)	(0:10.94)	(0:11.38)	(0:11.94)			
10	15	MISHANI EXPRESS	16	68.6	0:10.91	1:10.29 [10]	0:56.49 [14]	0:45.53 [15]	0:34.62 [15]	0:23.70 [14]	0:12.24 [12]	12.5L	0:34.62	+3
		Jake Bayliss		800m	800m	(0:13.80)	(0:10.96)	(0:10.91)	(0:10.92)	(0:11.46)	(0:12.24)			

Scratched: Parkour (#3), Mishani Hercules (#7)

Report Created: Sat 13 January 2024 16:03 GMT+1 (Note: Timing is based on position data)

[] Ranking at each section and finish .:-.- No data available at this section

NA No data available

SCN Saddle cloth number
DNF Did not finish

DNT Did not track



Page 1/17



Race 8: \$3M THE STAR GOLD COAST MAGIC MILLIONS 2YO CLASSIC - RESTRICTED LISTED - 1200m



13 January 2024 - 15:39

Track Rating: Good 4, Weather: Fine, Rail Position: +2m 950-400 True Remainder

Section Field		3				Overall 1:08.00 (0:13.07)	1000m 0:54.93 (0:10.28)	800m 0:44.65 (0:10.73)	600m 0:33.92 (0:11.40)	400m 0:22.52 (0:11.16)	200m 0:11.36 (0:11.36)		Last 600m 0:33.92	
Rank	TAB	B Horse/Jockey	Barrier	Top Speed [km/h]	Fastest Section							Margin		Distance Travelled [m]
11	6	VIANARRA	15	68.9	0:10.85	1:10.53 [11]	0:56.82 [11]	0:45.97 [13]	0:35.09 [13]	0:23.83 [15]	0:12.31 [15]	13.8L	0:35.09	+7
		John Allen		1000m	1000m	(0:13.71)	(0:10.85)	(0:10.88)	(0:11.26)	(0:11.52)	(0:12.31)			
12	16	SHEZA CHIQUITITA	11	69.2	0:10.66	1:10.54 [12]	0:56.54 [15]	0:45.88 [14]	0:35.13 [12]	0:24.18 [12]	0:12.44 [13]	13.9L	0:35.13	-2
		Damien Thornton		1000m	1000m	(0:14.00)	(0:10.66)	(0:10.75)	(0:10.95)	(0:11.74)	(0:12.44)			
13	17	SPIRITED	3	69.2	0:10.55	1:10.68 [13]	0:57.16 [9]	0:46.61 [8]	0:35.75 [8]	0:24.55 [9]	0:12.80 [11]	14.7L	0:35.75	-4
		Martin Harley		1000m	1000m	(0:13.52)	(0:10.55)	(0:10.86)	(0:11.20)	(0:11.75)	(0:12.80)			
14	14	MISHANI EGO	13	72.1	0:10.28	1:10.77 [14]	0:57.70 [1]	0:47.42 [1]	0:36.69 [1]	0:25.27 [2]	0:13.20 [8]	15.2L	0:36.69	+4
		Samantha Collett		1000m	1000m	(0:13.07)	(0:10.28)	(0:10.73)	(0:11.42)	(0:12.07)	(0:13.20)			
15	5	WOLFGANG	2	69.7	0:10.60	1:12.73 [15]	0:59.39 [5]	0:48.79 [6]	0:37.94 [7]	0:26.64 [7]	0:14.53 [14]	26.7L	0:37.94	+1
		Blake Shinn		1000m	1000m	(0:13.34)	(0:10.60)	(0:10.85)	(0:11.30)	(0:12.11)	(0:14.53)			

Scratched: Parkour (#3), Mishani Hercules (#7)

Report Created: Sat 13 January 2024 16:03 GMT+1 (Note: Timing is based on position data)

[] Ranking at each section and finish .:-..- No data available at this section

No data available

NA

SCN Saddle cloth number
DNF Did not finish
DNT Did not track





Horse/Jockey Name Storm Boy **Final Rank** 0:10.39 (1000m) **Fastest Section Time (Section)** Top Speed [km/h] (Section) 71.6 (1000m) Race State Finished



Aguis Park Gold Coast QLD Professional

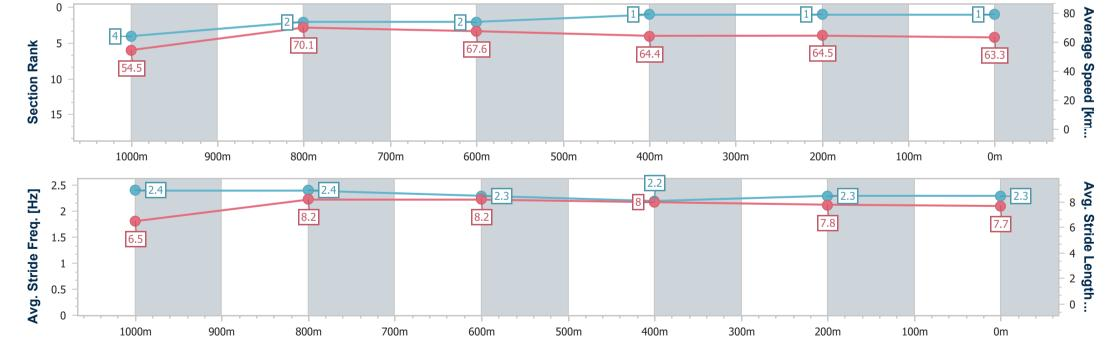
Race 8: \$3M THE STAR GOLD COAST MAGIC MILLIONS 2YO AQUIS PARK **CLASSIC - RESTRICTED LISTED - 1200m**



13 January 2024 - 15:39

Track Rating: Good 4, Weather: Fine, Rail Position: +2m 950-400 True Remainder

Section	Overall	1000m	800m	600m	400m	200m
Section Times	1:08.00 [1] (0:13.18)	0:54.82 [4] (0:10.39)	0:44.43 [2] (0:10.71)	0:33.72 [2] (0:11.20)	0:22.52 [1] (0:11.16)	0:11.36 [1] (0:11.36)
Average Speed [km/h]	54.5	70.1	67.6	64.4	64.5	63.3
Top Speed [km/h]	70.2	71.6	70.8	65.9	66.1	64.9
Avg. Dist. to Rail [m]	6.6	2.6	1.5	0.7	2.1	1.9
Avg. Stride Freq. [Hz]	2.4	2.4	2.3	2.2	2.3	2.3
Avg. Stride Length [m]	6.5	8.2	8.2	8.0	7.8	7.7



Report Created: Sat 13 January 2024 16:03 GMT+10

[] Ranking at each section and finish

No data available at this section -0----

NA No data available



Page 3/17



Horse/Jockey Name	Highness
Final Rank	2
Fastest Section Time (Section)	0:10.59 (1000m)
Top Speed [km/h] (Section)	69.2 (1000m)
Race State	Finished



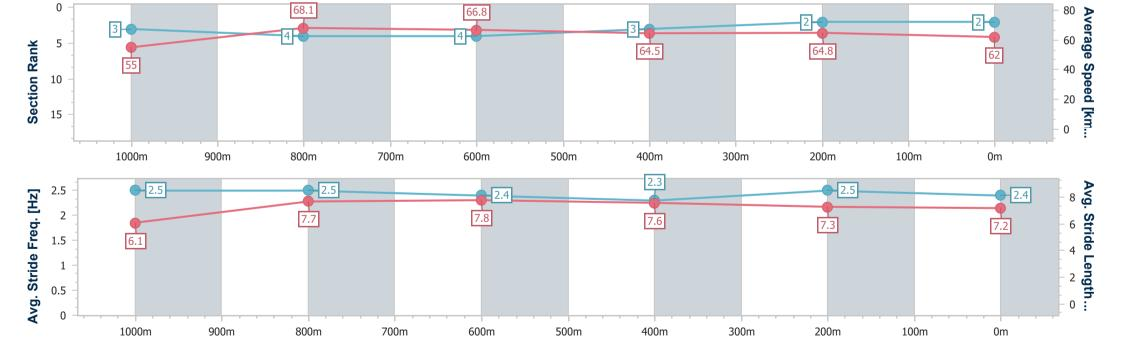
Race 8: \$3M THE STAR GOLD COAST MAGIC MILLIONS 2YO AQUIS PARK **CLASSIC - RESTRICTED LISTED - 1200m**



13 January 2024 - 15:39

Track Rating: Good 4, Weather: Fine, Rail Position: +2m 950-400 True Remainder

Section	Overall	1000m	800m	600m	400m	200m			
Section Times	1:08.43 [2] (0:13.11)	0:55.32 [3] (0:10.59)	0:44.73 [4] (0:10.76)	0:33.97 [4] (0:11.22)	0:22.75 [3] (0:11.12)	0:11.63 [2] (0:11.63)			
Average Speed [km/h]	55.0	68.1	66.8	64.5	64.8	62.0			
Top Speed [km/h]	68.7	69.2	68.8	67.1	66.7	64.4			
Avg. Dist. to Rail [m]	2.9	1.0	0.5	0.7	2.6	2.8			
Avg. Stride Freq. [Hz]	2.5	2.5	2.4	2.3	2.5	2.4			
Avg. Stride Length [m]	6.1	7.7	7.8	7.6	7.3	7.2			



Report Created: Sat 13 January 2024 16:03 GMT+10

Ranking at each section and finish []

No data available at this section -0----

No data available NA



Page 4/17



Horse/Jockey Name	Spywire
Final Rank	3
Fastest Section Time (Section)	0:10.65 (800m)
Top Speed [km/h] (Section)	70.4 (1000m)
Race State	Finished



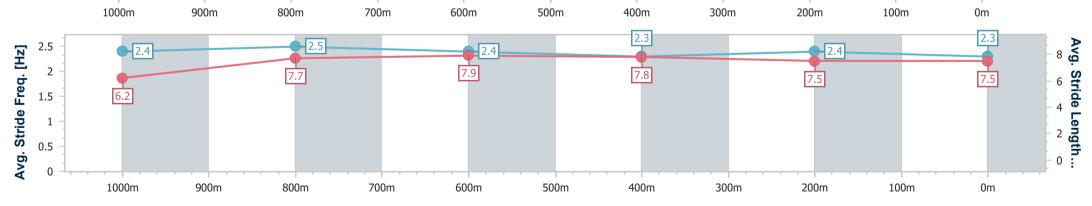
Race 8: \$3M THE STAR GOLD COAST MAGIC MILLIONS 2YO AQUIS PARK **CLASSIC - RESTRICTED LISTED - 1200m**



13 January 2024 - 15:39

Track Rating: Good 4, Weather: Fine, Rail Position: +2m 950-400

								,	True Remainder		
Section	Overall	1000m	800m	600m	400m	200m					
Section Times	1:08.86 [3] (0:13.38)	0:55.48 [7] (0:10.68)	0:44.80 [7] (0:10.65)	0:34.15 [6] (0:11.16)	0:22.99 [6] (0:11.23)	0:11.76 [5] (0:11.76)					
Average Speed [km/h]	53.8	68.2	68.1	65.2	64.4	61.2					
Top Speed [km/h]	69.7	70.4	70.1	66.5	66.2	64.2					
Avg. Dist. to Rail [m]	7.7	2.9	1.7	1.7	7.3	8.6					
Avg. Stride Freq. [Hz]	2.4	2.5	2.4	2.3	2.4	2.3					
Avg. Stride Length [m]	6.2	7.7	7.9	7.8	7.5	7.5					
0 - 53.8 5 - 7 - 7 - 7 - 7 - 7 - 7 - 7 - 7 - 7 -		7	2		6		65.2		5	61.2	- 80 - 60 - 40 - 20



Report Created: Sat 13 January 2024 16:03 GMT+10

Ranking at each section and finish []

No data available at this section -0----

No data available NA



Page 5/17



Horse/Jockey Name Erno's Cube **Final Rank Fastest Section Time (Section)** 0:10.48 (1000m) Top Speed [km/h] (Section) 71.1 (1000m) Race State Finished



Aguis Park Gold Coast QLD Professional

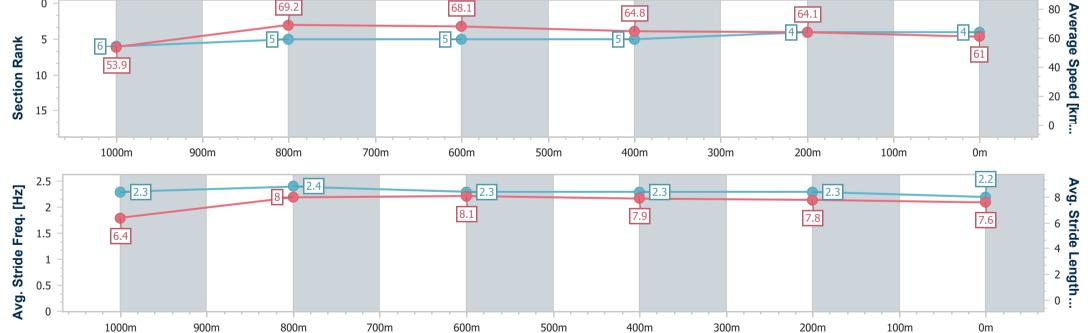
Race 8: \$3M THE STAR GOLD COAST MAGIC MILLIONS 2YO AQUIS PARK **CLASSIC - RESTRICTED LISTED - 1200m**



13 January 2024 - 15:39

Track Rating: Good 4, Weather: Fine, Rail Position: +2m 950-400 True Remainder

Section	Overall	1000m	800m	600m	400m	200m			
Section Times	1:08.88 [4] (0:13.36)	0:55.52 [6] (0:10.48)	0:45.04 [5] (0:10.68)	0:34.36 [5] (0:11.28)	0:23.08 [5] (0:11.28)	0:11.80 [4] (0:11.80)			
Average Speed [km/h]	53.9	69.2	68.1	64.8	64.1	61.0			
Top Speed [km/h]	68.7	71.1	70.2	66.2	65.6	64.1			
Avg. Dist. to Rail [m]	4.2	1.7	2.4	2.8	5.7	8.0			
Avg. Stride Freq. [Hz]	2.3	2.4	2.3	2.3	2.3	2.2			
Avg. Stride Length [m]	6.4	8.0	8.1	7.9	7.8	7.6			



500m

400m

300m

200m

Report Created: Sat 13 January 2024 16:03 GMT+10

800m

700m

600m

[] Ranking at each section and finish

No data available at this section -0----

1000m

NA No data available



0m

100m

Page 6/17



Horse/Jockey Name	Arabian Summer
Final Rank	5
Fastest Section Time (Section)	0:10.50 (1000m)
Top Speed [km/h] (Section)	70.0 (1000m)
Race State	Finished



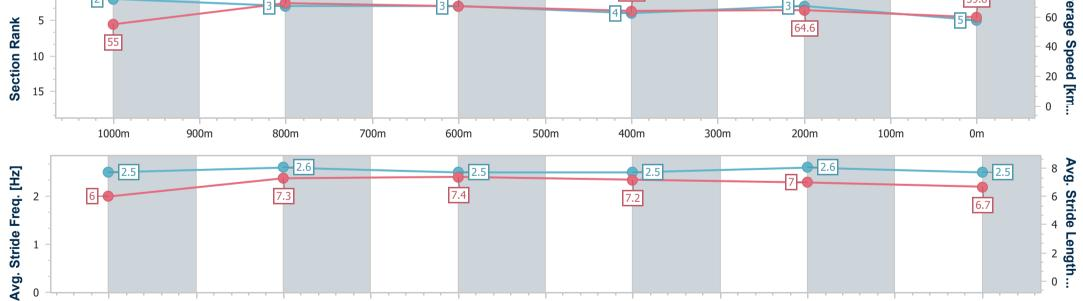
Race 8: \$3M THE STAR GOLD COAST MAGIC MILLIONS 2YO AQUIS PARK **CLASSIC - RESTRICTED LISTED - 1200m**



13 January 2024 - 15:39

Track Rating: Good 4, Weather: Fine, Rail Position: +2m 950-400 True Remainder

Section	Overall	1000m	800m	600m	400m	200m					
Section Times	1:08.95 [5] (0:13.10)	0:55.85 [2] (0:10.50)	0:45.35 [3] (0:10.81)	0:34.54 [3] (0:11.32)	0:23.22 [4] (0:11.18)	0:12.04 [3] (0:12.04)					
Average Speed [km/h]	55.0	69.3	67.2	64.1	64.6	59.8					
Top Speed [km/h]	69.7	70.0	68.7	66.0	66.2	62.6					
Avg. Dist. to Rail [m]	6.7	2.6	1.5	1.6	4.9	6.1					
Avg. Stride Freq. [Hz]	2.5	2.6	2.5	2.5	2.6	2.5					
Avg. Stride Length [m]	6.0	7.3	7.4	7.2	7.0	6.7					
0 - 2		69	.3		67.2		64.1	-	3	59.8	- 80



500m

400m

300m

200m

Report Created: Sat 13 January 2024 16:03 GMT+10

900m

800m

700m

600m

Ranking at each section and finish []

No data available at this section -0----

1000m

No data available NA



0m



Horse/Jockey Name Poster Girl 6 **Final Rank Fastest Section Time (Section)** 0:10.63 (1000m) Top Speed [km/h] (Section) 69.5 (1000m) Race State Finished



Aguis Park Gold Coast QLD Professional

Race 8: \$3M THE STAR GOLD COAST MAGIC MILLIONS 2YO AQUIS PARK **CLASSIC - RESTRICTED LISTED - 1200m**



13 January 2024 - 15:39

Track Rating: Good 4, Weather: Fine, Rail Position: +2m 950-400 True Remainder

									n do rromania	.		
Section	Overall	1000m	800m	600m	400m	200m						
Section Times	1:09.32 [6] (0:13.70)	0:55.62 [10] (0:10.63)	0:44.99 [10] (0:10.86)	0:34.13 [10] (0:10.97)	0:23.16 [11] (0:11.21)	0:11.95 [6] (0:11.95)						
Average Speed [km/h]	52.7	68.2	66.8	66.4	64.7	60.2						
Top Speed [km/h]	68.2	69.5	67.7	68.6	66.5	63.6						
Avg. Dist. to Rail [m]	4.6	2.5	1.5	2.3	7.5	7.7						
Avg. Stride Freq. [Hz]	2.3	2.4	2.4	2.4	2.4	2.3						
Avg. Stride Length [m]	6.3	7.8	7.8	7.7	7.5	7.1						
5 - 52.7		10			10		11		64.7		60.2	80 Average Speed [km
1000m	900m	800)m	700m	600m	500m	400m	300m	200m	100m	0m	
2.5 - 2.5 -	3	7	.8		7.8		7.7		7.5		7.1	Avg. Stride Length

500m

400m

300m

200m

Report Created: Sat 13 January 2024 16:03 GMT+10

900m

800m

700m

600m

[] Ranking at each section and finish

No data available at this section -0----

1000m

NA No data available



0m

Page 8/17



Horse/Jockey Name	Mishani Aloha
Final Rank	7
Fastest Section Time (Section)	0:10.60 (1000m)
Top Speed [km/h] (Section)	69.9 (1000m)
Race State	Finished



Race 8: \$3M THE STAR GOLD COAST MAGIC MILLIONS 2YO
CLASSIC - RESTRICTED LISTED - 1200m



13 January 2024 - 15:39

Track Rating: Good 4, Weather: Fine, Rail Position: +2m 950-400

										True Remainde	er		
S	ection	Overall	1000m	800m	600m	400m	200m						
Secti	ion Times	1:09.42 [7] (0:13.51)	0:55.91 [8] (0:10.60)	0:45.31 [9] (0:10.83)	0:34.48 [9] (0:11.16)	0:23.32 [8] (0:11.31)	0:12.01 [7] (0:12.01)						
Average	Speed [km/h]	53.3	68.3	66.9	65.2	64.3	59.8						
Top Sp	peed [km/h]	68.4	69.9	67.8	66.6	65.6	62.5						
Avg. Dis	st. to Rail [m]	5.0	1.7	1.3	2.3	6.5	5.1						
Avg. Str	ide Freq. [Hz]	2.4	2.4	2.3	2.3	2.4	2.3						
Avg. Stri	de Length [m]	6.3	7.9	8.0	7.8	7.5	7.3						
Section Rank 10 - 15 - 15 - 15 - 15 - 15 - 15 - 15 -	53.3		9			9	500	8	200	7	100	7	80 Average Speed [km
Avg. Stride Freq. [Hz] 1.5 - 1.5 - 1.5 - 0.5 -	1000m	900m	7	.9	700m	600m	500m	400m	300m	200m 2.4 7.5	100m	0m	8 6 4 2 0 0

500m

400m

300m

200m

Report Created: Sat 13 January 2024 16:03 GMT+10

900m

800m

700m

600m

Ranking at each section and finish []

No data available at this section -:----

1000m

No data available NA



0m



Horse/Jockey Name	Jenni's Meadow
Final Rank	8
Fastest Section Time (Section)	0:10.66 (1000m)
Top Speed [km/h] (Section)	69.2 (1000m)
Race State	Finished



Race 8: \$3M THE STAR GOLD COAST MAGIC MILLIONS 2YO AQUIS PARK CLASSIC - RESTRICTED LISTED - 1200m



13 January 2024 - 15:39

Track Rating: Good 4, Weather: Fine, Rail Position: +2m 950-400 True Remainder

Section	Overall	1000m	800m	600m	400m	200m					
Section Times	1:09.62 [8] (0:13.73)	0:55.89 [12] (0:10.66)	0:45.23 [11] (0:10.81)	0:34.42 [11] (0:10.94)	0:23.48 [10] (0:11.44)	0:12.04 [9] (0:12.04)					
verage Speed [km/h]	52.3	68.1	66.2	65.6	63.3	59.9					
Top Speed [km/h]	66.9	69.2	67.0	67.2	64.3	62.2					
vg. Dist. to Rail [m]	4.0	1.3	0.7	1.1	4.6	4.6					
vg. Stride Freq. [Hz]	2.4	2.4	2.4	2.4	2.3	2.2					
g. Stride Length [m]	6.2	7.9	7.8	7.6	7.5	7.4					
5 - 52.3		11			11		10	9		8	- 80 Average Speed [km
1000m 2.5 2.4 2.4 1.5 0.5 0	900m		.9	700m	7.8	500m	400m 2.4 7.6	300m 200m	100m	0m 2.2 7.4	8 6 4 2 0 0

500m

400m

300m

200m

Report Created: Sat 13 January 2024 16:03 GMT+10

900m

800m

700m

600m

Ranking at each section and finish []

No data available at this section -0----

1000m

No data available NA



0m

Page 10/17



Horse/Jockey Name **Territory Ash** 9 **Final Rank Fastest Section Time (Section)** 0:10.76 (1000m) Top Speed [km/h] (Section) 69.1 (1000m) Race State Finished



Aguis Park Gold Coast QLD Professional

Race 8: \$3M THE STAR GOLD COAST MAGIC MILLIONS 2YO AQUIS PARK **CLASSIC - RESTRICTED LISTED - 1200m**



13 January 2024 - 15:39

Track Rating: Good 4, Weather: Fine, Rail Position: +2m 950-400 True Remainder

									Trao Homania			
Section	Overall	1000m	800m	600m	400m	200m						
Section Times	1:09.70 [9] (0:13.74)	0:55.96 [13] (0:10.76)	0:45.20 [12] (0:10.94)	0:34.26 [14] (0:10.94)	0:23.32 [13] (0:11.38)	0:11.94 [10] (0:11.94)						
Average Speed [km/h]	52.5	67.6	66.3	66.3	63.4	60.3						
Top Speed [km/h]	66.8	69.1	67.3	67.0	64.6	61.9						
Avg. Dist. to Rail [m]	9.7	2.9	1.5	1.3	4.5	4.0						
Avg. Stride Freq. [Hz]	2.2	2.3	2.3	2.3	2.3	2.3						
Avg. Stride Length [m]	6.6	8.1	8.0	7.9	7.5	7.3						
5 - 52.5		12			14		13		63.4		9	60 Speed [km
1000m	900m	800)m	700m	600m	500m	400m	300m	200m	100m	0m	
2.5 2 1.5 1 0.5		8	2.3		2.3		7.9		7.5		7.3	8 6 4 2 0

500m

400m

300m

200m

Report Created: Sat 13 January 2024 16:03 GMT+10

900m

800m

700m

600m

[] Ranking at each section and finish

No data available at this section -0----

1000m

NA No data available



0m



Horse/Jockey Name Mishani Express 10 **Final Rank** 0:10.91 (800m) **Fastest Section Time (Section)** Top Speed [km/h] (Section) 68.6 (800m) Finished **Race State**



400m

300m

200m

Aguis Park Gold Coast QLD Professional

Race 8: \$3M THE STAR GOLD COAST MAGIC MILLIONS 2YO AQUIS PARK **CLASSIC - RESTRICTED LISTED - 1200m**



13 January 2024 - 15:39

Track Rating: Good 4, Weather: Fine, Rail Position: +2m 950-400 True Remainder

Section	Overall	1000m	800m	600m	400m	200m						
Section Times	1:10.29 [10] (0:13.80)	0:56.49 [14] (0:10.96)	0:45.53 [15] (0:10.91)	0:34.62 [15] (0:10.92)	0:23.70 [14] (0:11.46)	0:12.24 [12] (0:12.24)						
Average Speed [km/h]	52.3	66.7	66.2	66.6	63.1	58.6						
Top Speed [km/h]	66.3	68.6	68.6	67.3	64.4	61.1	·					
vg. Dist. to Rail [m]	11.7	4.1	0.9	1.3	5.3	6.1						
vg. Stride Freq. [Hz]	2.3	2.4	2.4	2.4	2.3	2.2						
/g. Stride Length [m]	6.3	7.6	7.8	7.7	7.5	7.2						
5 - 52.3		15			15		14		12		58.6	80 Average Speed [km
1000m 2.5 2 1.5 1 0.5 0	900m		2.4	700m	7.8	500m	400m 2.4 7.7	300m	200m 2.3 7.5	100m	0m 2.2 7.2	8 6 4 Length

500m

Report Created: Sat 13 January 2024 16:03 GMT+10

900m

800m

700m

600m

[] Ranking at each section and finish

No data available at this section -0----

1000m

NA No data available



0m

Page 12/17



Horse/Jockey Name	Vianarra
Final Rank	11
Fastest Section Time (Section)	0:10.85 (1000m)
Top Speed [km/h] (Section)	68.9 (1000m)
Race State	Finished



Race 8: \$3M THE STAR GOLD COAST MAGIC MILLIONS 2YO AQUIS PARK CLASSIC - RESTRICTED LISTED - 1200m



13 January 2024 - 15:39

Track Rating: Good 4, Weather: Fine, Rail Position: +2m 950-400 True Remainder

Section	Overall	1000m	800m	600m	400m	200m						
Section Times	1:10.53 [11] (0:13.71)	0:56.82 [11] (0:10.85)	0:45.97 [13] (0:10.88)	0:35.09 [13] (0:11.26)	0:23.83 [15] (0:11.52)	0:12.31 [15] (0:12.31)						
Average Speed [km/h]	52.6	67.7	66.6	65.2	62.8	58.5						
Top Speed [km/h]	67.6	68.9	68.0	66.3	64.0	61.0	·					
Avg. Dist. to Rail [m]	10.5	4.2	2.5	2.9	7.2	7.8						
vg. Stride Freq. [Hz]	2.4	2.4	2.4	2.4	2.3	2.2						
vg. Stride Length [m]	6.2	7.8	7.8	7.7	7.6	7.3						
5 - 52.6		13			13		15		62.8		58.5	Average Speed [km
1000m	900m	800	m :	700m	600m	500m	400m	300m	200m	100m	0m	
2.5 2 1.5 0.5		7	.8		7.8		7.7		7.6		7.3	Avg. Stride Length

500m

400m

300m

200m

Report Created: Sat 13 January 2024 16:03 GMT+10

900m

800m

700m

600m

Ranking at each section and finish []

No data available at this section -0----

1000m

No data available NA



0m



Horse/Jockey Name Sheza Chiquitita 12 **Final Rank** 0:10.66 (1000m) **Fastest Section Time (Section)** Top Speed [km/h] (Section) 69.2 (1000m) Finished **Race State**



400m

300m

200m

Aguis Park Gold Coast QLD Professional

Race 8: \$3M THE STAR GOLD COAST MAGIC MILLIONS 2YO AQUIS PARK CLASSIC - RESTRICTED LISTED - 1200m



13 January 2024 - 15:39

Track Rating: Good 4, Weather: Fine, Rail Position: +2m 950-400 True Remainder

Section	Overall	1000m	800m	600m	400m	200m						
Section Times	1:10.54 [12] (0:14.00)	0:56.54 [15] (0:10.66)	0:45.88 [14] (0:10.75)	0:35.13 [12] (0:10.95)	0:24.18 [12] (0:11.74)	0:12.44 [13] (0:12.44)						
Average Speed [km/h]	51.5	68.0	66.9	65.3	61.6	57.9						
Top Speed [km/h]	67.5	69.2	68.0	67.4	64.3	59.3						
vg. Dist. to Rail [m]	6.6	1.2	0.6	0.7	2.2	4.6						
vg. Stride Freq. [Hz]	2.3	2.5	2.4	2.4	2.4	2.3						
rg. Stride Length [m]	6.2	7.6	7.7	7.5	7.3	7.0						
5 - 51.5		14	1		12		12		13		12	80 Average Speed [km
1000m	900m	800)m	700m	600m	500m	400m	300m	200m	100m	0m	
2.5 2.3 1.5 1.5 0.5		7	2.5		7.7		7.5		7.3		7	8 6 4 2 0

500m

Report Created: Sat 13 January 2024 16:03 GMT+10

900m

800m

700m

600m

[] Ranking at each section and finish

No data available at this section -0----

1000m

NA No data available



0m

Page 14/17



Horse/Jockey Name	Spirited
Final Rank	13
Fastest Section Time (Section)	0:10.55 (1000m)
Top Speed [km/h] (Section)	69.2 (1000m)
Race State	Finished



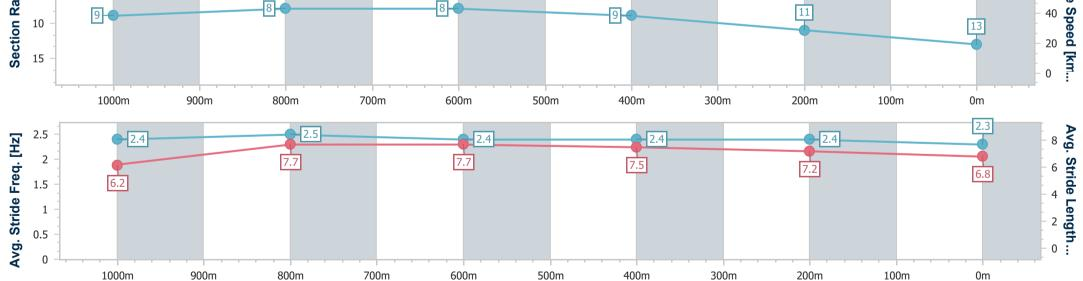
Race 8: \$3M THE STAR GOLD COAST MAGIC MILLIONS 2YO AQUIS PARK **CLASSIC - RESTRICTED LISTED - 1200m**



13 January 2024 - 15:39

Track Rating: Good 4, Weather: Fine, Rail Position: +2m 950-400

								٦	True Remainder		
Section	Overall	1000m	800m	600m	400m	200m					
Section Times	1:10.68 [13] (0:13.52)	0:57.16 [9] (0:10.55)	0:46.61 [8] (0:10.86)	0:35.75 [8] (0:11.20)	0:24.55 [9] (0:11.75)	0:12.80 [11] (0:12.80)					
Average Speed [km/h]	53.3	68.2	66.2	64.1	61.4	56.2					
Top Speed [km/h]	69.1	69.2	68.5	65.9	63.2	59.1					
Avg. Dist. to Rail [m]	0.8	0.6	0.5	0.7	1.7	0.9					
Avg. Stride Freq. [Hz]	2.4	2.5	2.4	2.4	2.4	2.3					
Avg. Stride Length [m]	6.2	7.7	7.7	7.5	7.2	6.8					
Sank 5 - 53.3		68.	2		66.2		64.1		61.4	56.2	- 80 Average - 40 V



Report Created: Sat 13 January 2024 16:03 GMT+10

Ranking at each section and finish []

No data available at this section -:----

No data available NA



Page 15/17



Horse/Jockey Name	Mishani Ego
Final Rank	14
Fastest Section Time (Section)	0:10.28 (1000m)
Top Speed [km/h] (Section)	72.1 (1000m)
Race State	Finished



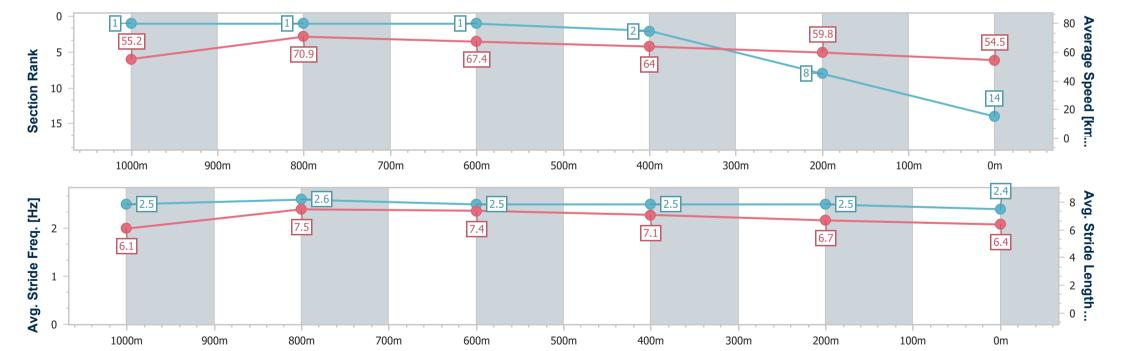
Race 8: \$3M THE STAR GOLD COAST MAGIC MILLIONS 2YO AQUIS PARK **CLASSIC - RESTRICTED LISTED - 1200m**



13 January 2024 - 15:39

Track Rating: Good 4, Weather: Fine, Rail Position: +2m 950-400
True Remainder

Section	Overall	1000m	800m	600m	400m	200m
Section Times	1:10.77 [14] (0:13.07)	0:57.70 [1] (0:10.28)	0:47.42 [1] (0:10.73)	0:36.69 [1] (0:11.42)	0:25.27 [2] (0:12.07)	0:13.20 [8] (0:13.20)
Average Speed [km/h]	55.2	70.9	67.4	64.0	59.8	54.5
Top Speed [km/h]	71.8	72.1	68.8	65.0	61.8	57.0
Avg. Dist. to Rail [m]	9.5	3.1	1.1	2.5	3.5	2.7
Avg. Stride Freq. [Hz]	2.5	2.6	2.5	2.5	2.5	2.4
Avg. Stride Length [m]	6.1	7.5	7.4	7.1	6.7	6.4



Report Created: Sat 13 January 2024 16:03 GMT+10

Ranking at each section and finish []

No data available at this section -0----

No data available NA



Page 16/17



Horse/Jockey Name	Wolfgang
Final Rank	15
Fastest Section Time (Section)	0:10.60 (1000m)
Top Speed [km/h] (Section)	69.7 (1000m)
Race State	Finished



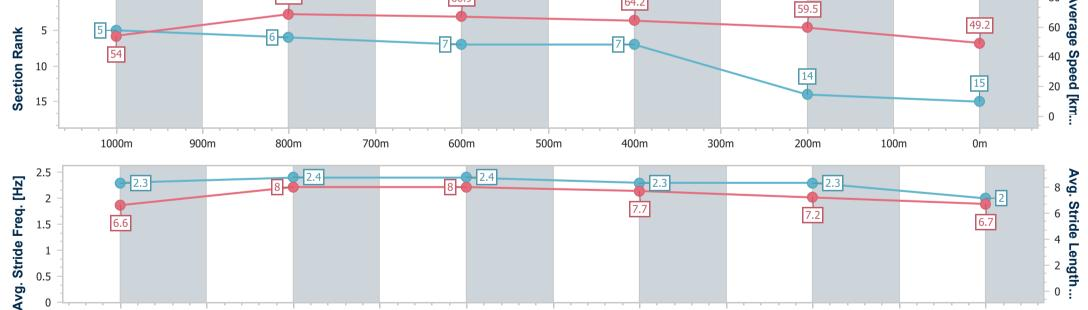
Race 8: \$3M THE STAR GOLD COAST MAGIC MILLIONS 2YO AQUIS PARK **CLASSIC - RESTRICTED LISTED - 1200m**



13 January 2024 - 15:39

Track Rating: Good 4, Weather: Fine, Rail Position: +2m 950-400 True Remainder

Section	Overall	1000m	800m	600m	400m	200m				
Section Times	1:12.73 [15] (0:13.34)	0:59.39 [5] (0:10.60)	0:48.79 [6] (0:10.85)	0:37.94 [7] (0:11.30)	0:26.64 [7] (0:12.11)	0:14.53 [14] (0:14.53)				
Average Speed [km/h]	54.0	68.6	66.9	64.2	59.5	49.2				
Top Speed [km/h]	68.7	69.7	68.3	66.7	61.6	55.9				
Avg. Dist. to Rail [m]	2.1	2.6	2.8	0.8	3.0	3.9				
Avg. Stride Freq. [Hz]	2.3	2.4	2.4	2.3	2.3	2.0				
Avg. Stride Length [m]	6.6	8.0	8.0	7.7	7.2	6.7				



500m

400m

300m

200m

Report Created: Sat 13 January 2024 16:03 GMT+10

900m

800m

700m

600m

Ranking at each section and finish []

No data available at this section -0----

1000m

No data available NA

0



0m

Page 17/17