

Ladbrokes Cannon Park QLD Professional

Race 2: LADBROKES MATES MODE BENCHMARK 70 Handicap - 950m

28 January 2024 - 14:15



Track Rating: Good 4, Weather: Fine, Rail Position: True

Section Field		3				Overall 0:54.08 (0:09.99)	800m 0:44.09 (0:10.24)	600m 0:33.85 (0:10.71)	400m 0:23.14 (0:11.22)	200m 0:11.92 (0:11.92)		Last 600m 0:33.85	
Rank	TAB	Horse/Jockey	Barrier	Top Speed [km/h]	Fastest Section						Margin		Distance Travelled [m]
1	1	KING JESTER	6	71.8	0:10.01	0:54.08 [1]	0:44.07 [3]	0:33.82 [2]	0:23.01 [2]	0:11.92 [1]	0:54.08	0:33.82	
		Jenna Edwards		800m	Overall	(0:10.01)	(0:10.25)	(0:10.81)	(0:11.09)	(0:11.92)			
2	6	WELL IN SIGHT	4	70.5	0:10.07	0:54.25 [2]	0:44.18 [4]	0:33.80 [4]	0:22.85 [4]	0:11.84 [3]	0.8L	0:33.80	-6
		Lacey Morrison		600m	Overall	(0:10.07)	(0:10.38)	(0:10.95)	(0:11.01)	(0:11.84)			
3	5	GREENHEART	2	71.9	0:09.99	0:54.37 [3]	0:44.38 [1]	0:34.10 [3]	0:23.43 [1]	0:12.04 [2]	1.3L	0:34.10	-11
		Nathan Thomas		800m	Overall	(0:09.99)	(0:10.28)	(0:10.67)	(0:11.39)	(0:12.04)			
4	4	POMADE	3	71.0	0:10.00	0:54.97 [4]	0:44.97 [2]	0:34.74 [1]	0:23.80 [3]	0:12.28 [4]	4.8L	0:34.74	-5
		Jason Taylor		800m	Overall	(0:10.00)	(0:10.23)	(0:10.94)	(0:11.52)	(0:12.28)			
5	3	CUPID'S SON	5	69.6	0:10.09	0:55.10 [5]	0:45.01 [5]	0:34.51 [5]	0:23.62 [5]	0:12.27 [5]	5.6L	0:34.51	-6
		Nor Yadi		800m	Overall	(0:10.09)	(0:10.50)	(0:10.89)	(0:11.35)	(0:12.27)			

Scratched: Dawn Too Good (#2)

Report Created: Sun 28 January 2024 14:35 GMT+ (Note: Timing is based on position data)

[] Ranking at each section and finish .:-..- No data available at this section

No data available

NA

SCN Saddle cloth number
DNF Did not finish

DNT

Did not linish





Horse/Jockey Name	King Jester
Final Rank	1
Fastest Section Time (Section)	0:10.01 (Overall)
Top Speed [km/h] (Section)	71.8 (800m)
Race State	Finished

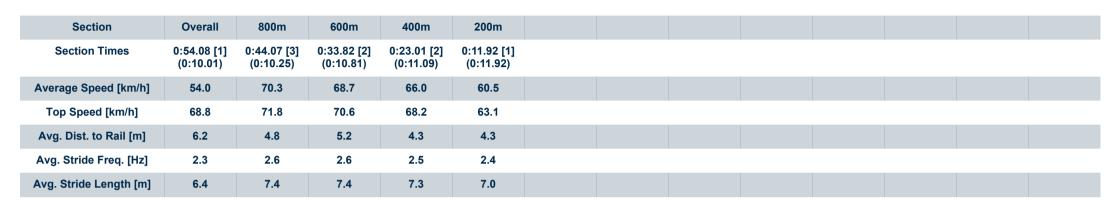


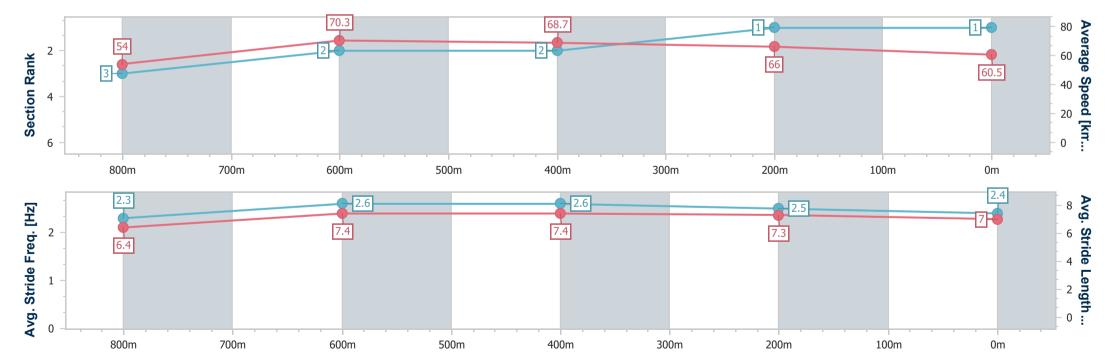
Ladbrokes Cannon Park QLD Professional Race 2: LADBROKES MATES MODE BENCHMARK 70 Handicap - 950m



28 January 2024 - 14:15

Track Rating: Good 4, Weather: Fine, Rail Position: True





Report Created: Sun 28 January 2024 14:35 GMT+10

[] Ranking at each section and finish

No data available at this section

NA No data available





Horse/Jockey Name	Well In Sight
Final Rank	2
Fastest Section Time (Section)	0:10.07 (Overall)
Top Speed [km/h] (Section)	70.5 (600m)
Race State	Finished



Ladbrokes Cannon Park QLD Professional Race 2: LADBROKES MATES MODE BENCHMARK 70

OKES MATES MODE BENCHMARK 70 Handicap - 950m

28 January 2024 - 14:15

Track Rating: Good 4, Weather: Fine, Rail Position: True



	Section	Overall	800m	600m	400m	200m						
Sec	ction Times	0:54.25 [2] (0:10.07)	0:44.18 [4] (0:10.38)	0:33.80 [4] (0:10.95)	0:22.85 [4] (0:11.01)	0:11.84 [3] (0:11.84)						
Averag	e Speed [km/h]	53.9	69.3	66.6	65.7	60.8						
Тор	Speed [km/h]	70.0	70.3	70.5	67.1	64.2						
Avg. D	ist. to Rail [m]	3.8	3.1	2.0	2.7	2.3						
Avg. S	tride Freq. [Hz]	2.4	2.6	2.6	2.5	2.4						
Avg. St	ride Length [m]	6.1	7.4	7.3	7.2	7.0						
Section Rank	53.9			69.3			66.6		3		60	- 80 Average Speed [km
	800m	700)m	600m	50	0m	400m	300m	200m	100n	n 0	m
Avg. Stride Freq. [Hz]	6.1			7.4			7.3		7.2	5	7	8 8 Stride Length
4 0 ⊥	800m	70	0m	600m	50)0m	400m	300m	200m	100)m	0m

Report Created: Sun 28 January 2024 14:35 GMT+10

[] Ranking at each section and finish

-:--- No data available at this section

NA No data available





Horse/Jockey Name	Greenheart
Final Rank	3
Fastest Section Time (Section)	0:09.99 (Overall)
Top Speed [km/h] (Section)	71.9 (800m)
Race State	Finished



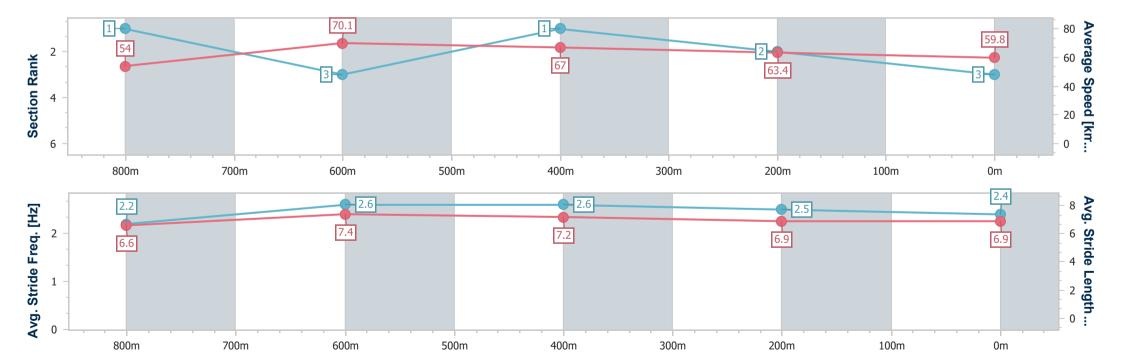
Ladbrokes Cannon Park QLD Professional Race 2: LADBROKES MATES MODE BENCHMARK 70 Handicap - 950m



28 January 2024 - 14:15

Track Rating: Good 4, Weather: Fine, Rail Position: True

Section	Overall	800m	600m	400m	200m
Section Times	0:54.37 [3] (0:09.99)	0:44.38 [1] (0:10.28)	0:34.10 [3] (0:10.67)	0:23.43 [1] (0:11.39)	0:12.04 [2] (0:12.04)
Average Speed [km/h]	54.0	70.1	67.0	63.4	59.8
Top Speed [km/h]	68.4	71.9	70.1	65.6	62.4
Avg. Dist. to Rail [m]	2.0	0.5	0.8	0.8	0.7
Avg. Stride Freq. [Hz]	2.2	2.6	2.6	2.5	2.4
Avg. Stride Length [m]	6.6	7.4	7.2	6.9	6.9



Report Created: Sun 28 January 2024 14:35 GMT+10

[] Ranking at each section and finish

-:--- No data available at this section

NA No data available





Horse/Jockey Name	Pomade
Final Rank	4
Fastest Section Time (Section)	0:10.00 (Overall)
Top Speed [km/h] (Section)	71.0 (800m)
Race State	Finished



Ladbrokes Cannon Park QLD Professional Race 2: LADBROKES MATES MODE BENCHMARK 70

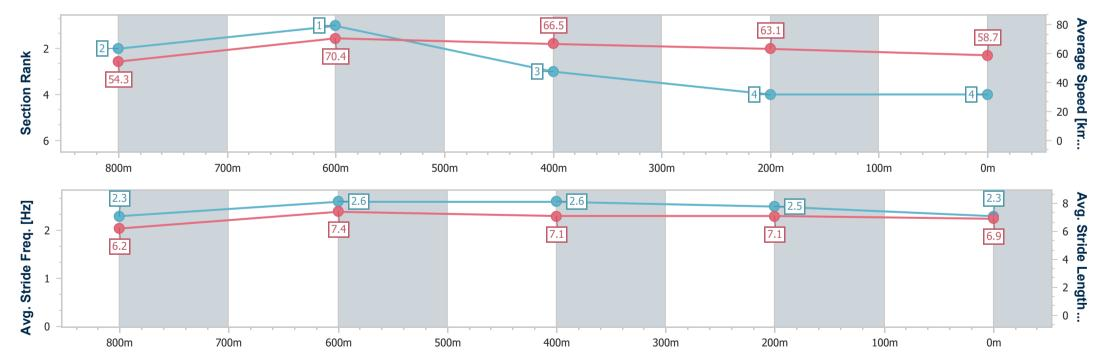
OKES MATES MODE BENCHMARK 70 Handicap - 950m

28 January 2024 - 14:15

Track Rating: Good 4, Weather: Fine, Rail Position: True



Section	Overall	800m	600m	400m	200m
Section Times	0:54.97 [4] (0:10.00)	0:44.97 [2] (0:10.23)	0:34.74 [1] (0:10.94)	0:23.80 [3] (0:11.52)	0:12.28 [4] (0:12.28)
Average Speed [km/h]	54.3	70.4	66.5	63.1	58.7
Top Speed [km/h]	70.2	71.0	70.3	64.9	61.6
Avg. Dist. to Rail [m]	3.3	2.8	2.5	3.1	4.8
Avg. Stride Freq. [Hz]	2.3	2.6	2.6	2.5	2.3
Avg. Stride Length [m]	6.2	7.4	7.1	7.1	6.9



Report Created: Sun 28 January 2024 14:35 GMT+10

[] Ranking at each section and finish

-:--- No data available at this section

NA No data available



Page 5/6



Horse/Jockey Name	Cupid's Son
Final Rank	5
Fastest Section Time (Section)	0:10.09 (Overall)
Top Speed [km/h] (Section)	69.6 (800m)
Race State	Finished



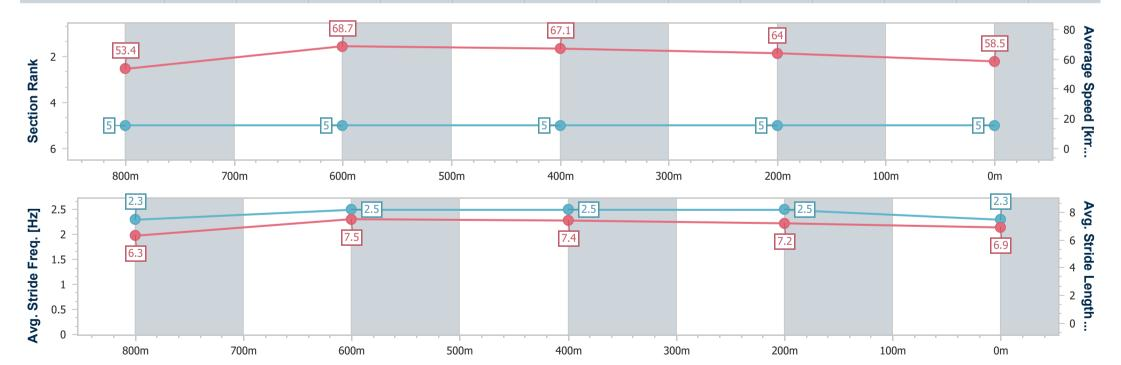
Ladbrokes Cannon Park QLD Professional Race 2: LADBROKES MATES MODE BENCHMARK 70 Handicap - 950m



28 January 2024 - 14:15

Track Rating: Good 4, Weather: Fine, Rail Position: True

Section	Overall	800m	600m	400m	200m
Section Times	0:55.10 [5] (0:10.09)	0:45.01 [5] (0:10.50)	0:34.51 [5] (0:10.89)	0:23.62 [5] (0:11.35)	0:12.27 [5] (0:12.27)
Average Speed [km/h]	53.4	68.7	67.1	64.0	58.5
Top Speed [km/h]	67.9	69.6	68.7	66.1	61.9
Avg. Dist. to Rail [m]	5.2	2.8	1.8	1.9	2.1
Avg. Stride Freq. [Hz]	2.3	2.5	2.5	2.5	2.3
Avg. Stride Length [m]	6.3	7.5	7.4	7.2	6.9



Report Created: Sun 28 January 2024 14:35 GMT+10

[] Ranking at each section and finish

-:--- No data available at this section

NA No data available



Page 6/6