

Race 4: IAT TRANSPORT BENCHMARK 58 Handicap - 1800m

11 February 2024 - 14:39



Track Rating: Heavy 10, Weather: Overcast, Rail Position: +12m

Section Field		5				Overall 1:58.26 (0:14.21)	1600m 1:44.05 (0:11.69)	1400m 1:32.36 (0:12.71)	1200m 1:19.65 (0:13.40)	1000m 1:06.25 (0:12.79)	800m 0:53.46 (0:13.03)	600m 0:40.43 (0:13.28)	Last 600m 0:40.43	
Rank	TAE	Horse/Jockey	Barrier	Top Speed [km/h]	Fastest Section									Distance Travelled [m]
1	5	PAPAL MISS	10	61.5	0:11.89	1:58.26 [1]	1:43.51 [6]	1:31.62 [6]	1:18.92 [6]	1:05.73 [5]	0:52.72 [5]	0:39.89 [4]	0:39.89	
		Sean Cormack		Overall	1600m	(0:14.75)	(0:11.89)	(0:12.70)	(0:13.19)	(0:13.01)	(0:12.83)	(0:13.19)		
2	7	PARISIAN LADY	6	61.3	0:11.99	1:58.47 [2]	1:43.90 [5]	1:31.91 [5]	1:19.15 [5]	1:05.76 [6]	0:52.68 [6]	0:39.92 [6]	0:39.92	-9
		Robbie Dolan		1600m	1600m	(0:14.57)	(0:11.99)	(0:12.76)	(0:13.39)	(0:13.08)	(0:12.76)	(0:13.33)		
3	4	WILLNOTQUIT	5	62.7	0:11.84	1:58.62 [3]	1:44.18 [3]	1:32.34 [2]	1:19.75 [2]	1:06.40 [2]	0:53.34 [3]	0:40.32 [3]	0:40.32	-11
		Mark Du Plessis		1600m	1600m	(0:14.44)	(0:11.84)	(0:12.59)	(0:13.35)	(0:13.06)	(0:13.02)	(0:13.22)		
4	2	CHANCE WITH WOLVES	9	63.9	0:11.69	1:58.80 [4]	1:44.59 [1]	1:32.90 [1]	1:20.19 [1]	1:06.79 [1]	0:54.00 [1]	0:40.97 [1]	0:40.97	-8
		Casey Waddell		1600m	1600m	(0:14.21)	(0:11.69)	(0:12.71)	(0:13.40)	(0:12.79)	(0:13.03)	(0:13.28)		
5	1	IRONSIDE	7	62.4	0:11.90	1:59.39 [5]	1:44.92 [4]	1:33.02 [4]	1:20.33 [4]	1:07.16 [3]	0:54.42 [2]	0:41.33 [2]	0:41.33	-3
		Jai Williams		Overall	1600m	(0:14.47)	(0:11.90)	(0:12.69)	(0:13.17)	(0:12.74)	(0:13.09)	(0:13.25)		
6	8	THE LOVE OF MARY	1	61.8	0:11.94	2:00.13 [6]	1:45.78 [2]	1:33.84 [3]	1:21.12 [3]	1:07.68 [4]	0:54.60 [4]	0:41.67 [5]	0:41.67	-11
		Anthony Allen		Overall	1600m	(0:14.35)	(0:11.94)	(0:12.72)	(0:13.44)	(0:13.08)	(0:12.93)	(0:13.36)		

Scratched: Joe Mama (#3), Mantinello (#6), War Too All (#9), Force Me (#10)

Report Created: Sun 11 February 2024 14:55 GMT (Note: Timing is based on position data)

[] Ranking at each section and finish

No data available at this section -0-----

NA No data available SCN Saddle cloth number DNF Did not finish

DNT

Did not track



Page 1/8



Race 4: IAT TRANSPORT BENCHMARK 58 Handicap - 1800m

11 February 2024 - 14:39



Track Rating: Heavy 10, Weather: Overcast, Rail Position: +12m

Section Field		5				400m 0:27.15 (0:13.28)	200m 0:13.87 (0:13.87)		Last 600m 0:40.43	
Rank	TAB	Horse/Jockey	Barrier	Top Speed [km/h]	Fastest Section			Margin		Distance Travelled [m]
1	5	PAPAL MISS	10	61.5	0:11.89	0:26.70 [4]	0:13.81 [2]	1:58.26	0:39.89	
		Sean Cormack		Overall	1600m	(0:12.89)	(0:13.81)			
2	7	PARISIAN LADY	6	61.3	0:11.99	0:26.59 [6]	0:13.69 [5]	1L	0:39.92	-9
		Robbie Dolan		1600m	1600m	(0:12.90)	(0:13.69)			
3	4	WILLNOTQUIT	5	62.7	0:11.84	0:27.10 [3]	0:14.06 [3]	1.8L	0:40.32	-11
		Mark Du Plessis		1600m	1600m	(0:13.04)	(0:14.06)			
4	2	CHANCE WITH WOLVES	9	63.9	0:11.69	0:27.69 [1]	0:14.41 [1]	2.8L	0:40.97	-8
		Casey Waddell		1600m	1600m	(0:13.28)	(0:14.41)			
5	1	IRONSIDE	7	62.4	0:11.90	0:28.08 [2]	0:14.67 [4]	6.1L	0:41.33	-3
		Jai Williams		Overall	1600m	(0:13.41)	(0:14.67)			
6	8	THE LOVE OF MARY	1	61.8	0:11.94	0:28.31 [5]	0:15.11 [6]	10.4L	0:41.67	-11
		Anthony Allen		Overall	1600m	(0:13.20)	(0:15.11)			

Scratched: Joe Mama (#3), Mantinello (#6), War Too All (#9), Force Me (#10)

Report Created: Sun 11 February 2024 14:55 GMT (Note: Timing is based on position data)

- [] Ranking at each section and finish
- -:--- No data available at this section

NA No data available

SCN Saddle cloth number DNF Did not finish

DNT Did not track



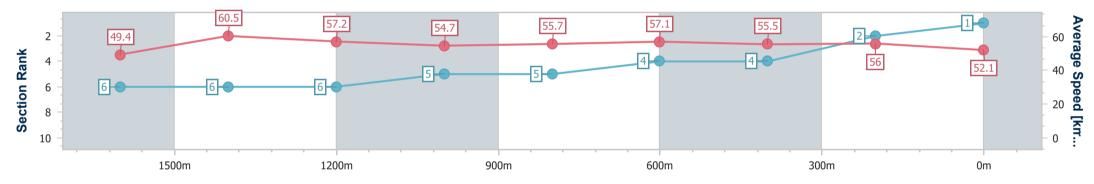
Horse/Jockey Name	Papal Miss
Final Rank	1
Fastest Section Time (Section)	0:11.89 (1600m)
Top Speed [km/h] (Section)	61.5 (Overall)
Race State	Finished

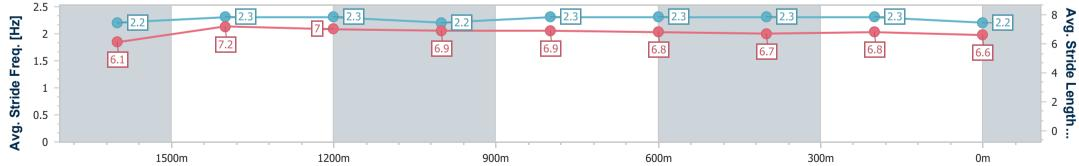
Race 4: IAT TRANSPORT BENCHMARK 58 Handicap - 1800m



11 February 2024 - 14:39 Track Rating: Heavy 10, Weather: Overcast, Rail Position: +12m

Section	Overall	1600m	1400m	1200m	1000m	800m	600m	400m	200m	
Section Times	1:58.26 [1] (0:14.75)	1:43.51 [6] (0:11.89)	1:31.62 [6] (0:12.70)	1:18.92 [6] (0:13.19)	1:05.73 [5] (0:13.01)	0:52.72 [5] (0:12.83)	0:39.89 [4] (0:13.19)	0:26.70 [4] (0:12.89)	0:13.81 [2] (0:13.81)	
Average Speed [km/h]	49.4	60.5	57.2	54.7	55.7	57.1	55.5	56.0	52.1	
Top Speed [km/h]	61.5	61.4	59.7	55.2	57.0	58.1	56.8	56.7	55.3	
Avg. Dist. to Rail [m]	6.1	1.3	2.6	3.2	2.2	3.0	3.0	2.8	1.2	
Avg. Stride Freq. [Hz]	2.2	2.3	2.3	2.2	2.3	2.3	2.3	2.3	2.2	
Avg. Stride Length [m]	6.1	7.2	7.0	6.9	6.9	6.8	6.7	6.8	6.6	





Report Created: Sun 11 February 2024 14:55 GMT+10

[] Ranking at each section and finish

-:--- No data available at this section

NA No data available



Page 3/8

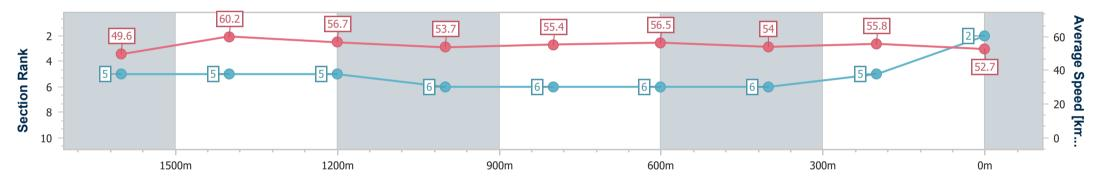
Horse/Jockey Name	Parisian Lady
Final Rank	2
Fastest Section Time (Section)	0:11.99 (1600m)
Top Speed [km/h] (Section)	61.3 (1600m)
Race State	Finished

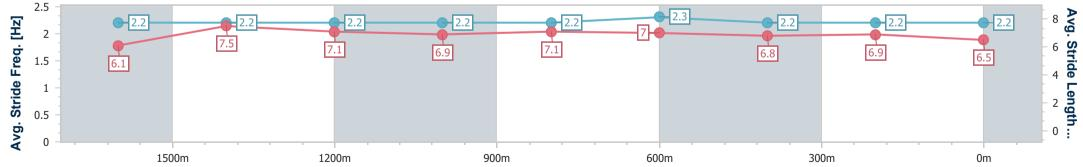
Race 4: IAT TRANSPORT BENCHMARK 58 Handicap - 1800m



11 February 2024 - 14:39 Track Rating: Heavy 10, Weather: Overcast, Rail Position: +12m

Section	Overall	1600m	1400m	1200m	1000m	800m	600m	400m	200m		
Section Times	1:58.47 [2] (0:14.57)	1:43.90 [5] (0:11.99)	1:31.91 [5] (0:12.76)	1:19.15 [5] (0:13.39)	1:05.76 [6] (0:13.08)	0:52.68 [6] (0:12.76)	0:39.92 [6] (0:13.33)	0:26.59 [6] (0:12.90)	0:13.69 [5] (0:13.69)		
Average Speed [km/h]	49.6	60.2	56.7	53.7	55.4	56.5	54.0	55.8	52.7		
Top Speed [km/h]	60.7	61.3	59.0	55.1	56.6	57.9	55.9	56.5	55.3		
Avg. Dist. to Rail [m]	2.2	1.0	2.1	2.3	1.6	0.4	0.4	3.1	5.1		
Avg. Stride Freq. [Hz]	2.2	2.2	2.2	2.2	2.2	2.3	2.2	2.2	2.2		
Avg. Stride Length [m]	6.1	7.5	7.1	6.9	7.1	7.0	6.8	6.9	6.5		





Report Created: Sun 11 February 2024 14:55 GMT+10

[] Ranking at each section and finish

-:--- No data available at this section

NA No data available



Page 4/8

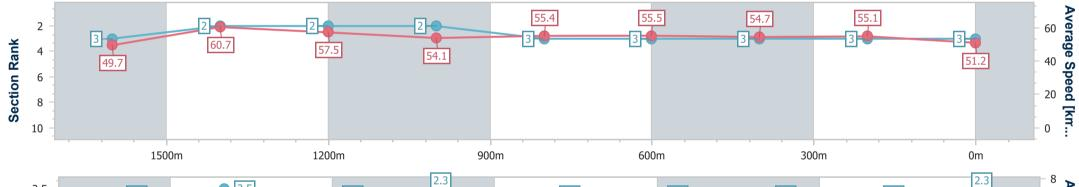
Horse/Jockey Name	Willnotquit
Final Rank	3
Fastest Section Time (Section)	0:11.84 (1600m)
Top Speed [km/h] (Section)	62.7 (1600m)
Race State	Finished

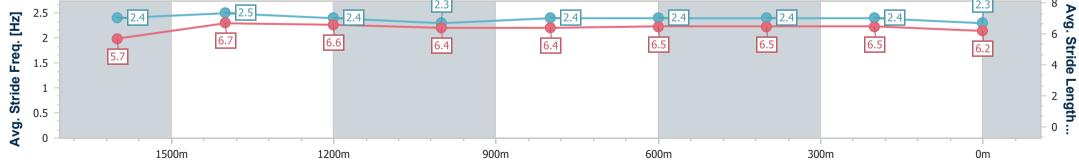
Race 4: IAT TRANSPORT BENCHMARK 58 Handicap - 1800m



11 February 2024 - 14:39 Track Rating: Heavy 10, Weather: Overcast, Rail Position: +12m

Section	Overall	1600m	1400m	1200m	1000m	800m	600m	400m	200m		
Section Times	1:58.62 [3] (0:14.44)	1:44.18 [3] (0:11.84)	1:32.34 [2] (0:12.59)	1:19.75 [2] (0:13.35)	1:06.40 [2] (0:13.06)	0:53.34 [3] (0:13.02)	0:40.32 [3] (0:13.22)	0:27.10 [3] (0:13.04)	0:14.06 [3] (0:14.06)		
Average Speed [km/h]	49.7	60.7	57.5	54.1	55.4	55.5	54.7	55.1	51.2		
Top Speed [km/h]	62.6	62.7	59.5	55.6	57.1	57.3	55.7	55.9	55.4		
Avg. Dist. to Rail [m]	1.3	0.7	0.7	1.4	1.3	1.2	0.7	1.7	4.0		
Avg. Stride Freq. [Hz]	2.4	2.5	2.4	2.3	2.4	2.4	2.4	2.4	2.3		
Avg. Stride Length [m]	5.7	6.7	6.6	6.4	6.4	6.5	6.5	6.5	6.2		





Report Created: Sun 11 February 2024 14:55 GMT+10

[] Ranking at each section and finish

-:--- No data available at this section

NA No data available



Page 5/8

Horse/Jockey Name	Chance With Wolves
Final Rank	4
Fastest Section Time (Section)	0:11.69 (1600m)
Top Speed [km/h] (Section)	63.9 (1600m)
Race State	Finished

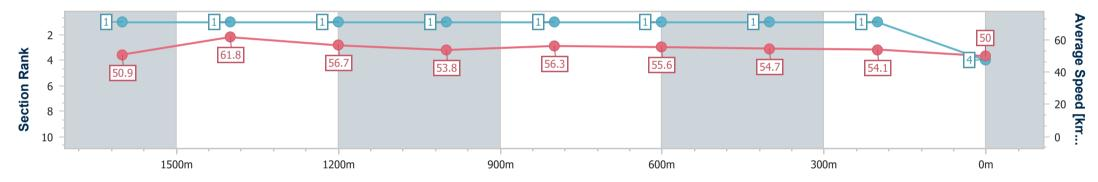
Sunshine Coast QLD Professional

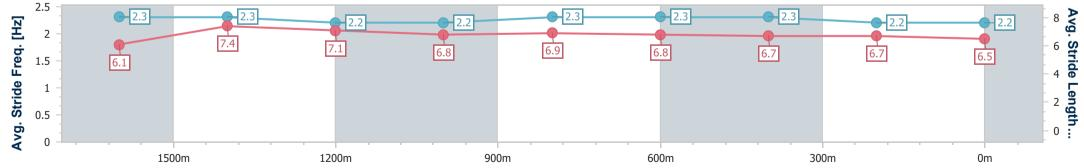
Race 4: IAT TRANSPORT BENCHMARK 58 Handicap - 1800m



11 February 2024 - 14:39 Track Rating: Heavy 10, Weather: Overcast, Rail Position: +12m

Section	Overall	1600m	1400m	1200m	1000m	800m	600m	400m	200m		
Section Times	1:58.80 [4] (0:14.21)	1:44.59 [1] (0:11.69)	1:32.90 [1] (0:12.71)	1:20.19 [1] (0:13.40)	1:06.79 [1] (0:12.79)	0:54.00 [1] (0:13.03)	0:40.97 [1] (0:13.28)	0:27.69 [1] (0:13.28)	0:14.41 [1] (0:14.41)		
Average Speed [km/h]	50.9	61.8	56.7	53.8	56.3	55.6	54.7	54.1	50.0		
Top Speed [km/h]	63.7	63.9	59.5	55.3	57.7	56.5	55.3	55.3	52.7		
Avg. Dist. to Rail [m]	3.2	1.3	0.6	0.6	0.2	1.0	1.2	0.9	1.1		
Avg. Stride Freq. [Hz]	2.3	2.3	2.2	2.2	2.3	2.3	2.3	2.2	2.2		
Avg. Stride Length [m]	6.1	7.4	7.1	6.8	6.9	6.8	6.7	6.7	6.5		





Report Created: Sun 11 February 2024 14:55 GMT+10

Ranking at each section and finish []

No data available at this section -0----

No data available NA



Page 6/8

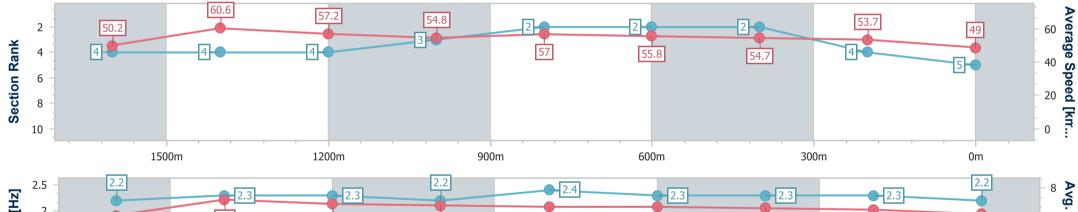
Horse/Jockey Name	Ironside
Final Rank	5
Fastest Section Time (Section)	0:11.90 (1600m)
Top Speed [km/h] (Section)	62.4 (Overall)
Race State	Finished

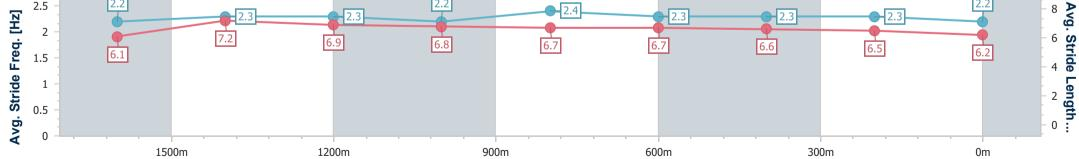
Race 4: IAT TRANSPORT BENCHMARK 58 Handicap - 1800m



11 February 2024 - 14:39 Track Rating: Heavy 10, Weather: Overcast, Rail Position: +12m

Section	Overall	1600m	1400m	1200m	1000m	800m	600m	400m	200m		
Section Times	1:59.39 [5] (0:14.47)	1:44.92 [4] (0:11.90)	1:33.02 [4] (0:12.69)	1:20.33 [4] (0:13.17)	1:07.16 [3] (0:12.74)	0:54.42 [2] (0:13.09)	0:41.33 [2] (0:13.25)	0:28.08 [2] (0:13.41)	0:14.67 [4] (0:14.67)		
Average Speed [km/h]	50.2	60.6	57.2	54.8	57.0	55.8	54.7	53.7	49.0		
Top Speed [km/h]	62.4	62.4	59.1	56.7	57.9	56.9	55.8	55.4	52.0		
Avg. Dist. to Rail [m]	3.1	1.7	1.9	2.8	3.1	2.2	1.3	2.7	2.7		
Avg. Stride Freq. [Hz]	2.2	2.3	2.3	2.2	2.4	2.3	2.3	2.3	2.2		
Avg. Stride Length [m]	6.1	7.2	6.9	6.8	6.7	6.7	6.6	6.5	6.2		





Report Created: Sun 11 February 2024 14:55 GMT+10

[] Ranking at each section and finish

-:--- No data available at this section

NA No data available



Page 7/8

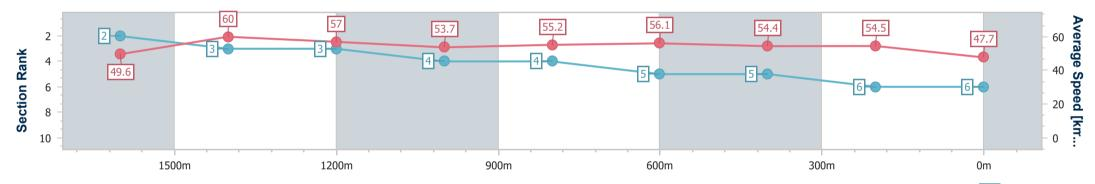
Horse/Jockey Name	The Love Of Mary
Final Rank	6
Fastest Section Time (Section)	0:11.94 (1600m)
Top Speed [km/h] (Section)	61.8 (Overall)
Race State	Finished

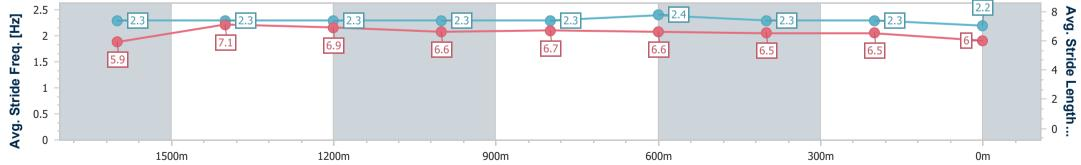
Race 4: IAT TRANSPORT BENCHMARK 58 Handicap - 1800m



11 February 2024 - 14:39 Track Rating: Heavy 10, Weather: Overcast, Rail Position: +12m

Section	Overall	1600m	1400m	1200m	1000m	800m	600m	400m	200m		
Section Times	2:00.13 [6] (0:14.35)	1:45.78 [2] (0:11.94)	1:33.84 [3] (0:12.72)	1:21.12 [3] (0:13.44)	1:07.68 [4] (0:13.08)	0:54.60 [4] (0:12.93)	0:41.67 [5] (0:13.36)	0:28.31 [5] (0:13.20)	0:15.11 [6] (0:15.11)		
Average Speed [km/h]	49.6	60.0	57.0	53.7	55.2	56.1	54.4	54.5	47.7		
Top Speed [km/h]	61.8	61.4	59.7	54.5	56.8	57.6	55.7	55.4	53.3		
Avg. Dist. to Rail [m]	2.4	0.6	1.1	2.1	0.6	1.3	1.9	3.1	1.5		
Avg. Stride Freq. [Hz]	2.3	2.3	2.3	2.3	2.3	2.4	2.3	2.3	2.2		
Avg. Stride Length [m]	5.9	7.1	6.9	6.6	6.7	6.6	6.5	6.5	6.0		





Report Created: Sun 11 February 2024 14:55 GMT+10

[] Ranking at each section and finish

-:--- No data available at this section

NA No data available



Page 8/8