

Townsville QLD Professional

Race 1: LAWRENCE & HANSON QTIS JEWEL QUALIFIER 2YO Plate - 1000m

PARK
N3W

20 February 2024 - 11:55

Track Rating: Soft 5, Weather: Overcast, Rail Position: +5.5m 1000m-W/Post, +2m Remainder

Section Field		s				Overall 0:57.17 (0:12.87)	800m 0:44.30 (0:10.55)	600m 0:33.75 (0:11.00)	400m 0:22.75 (0:11.06)	200m 0:11.69 (0:11.69)		Last 600m 0:33.75	
Rank	TAB	Horse/Jockey	Barrier	Top Speed [km/h]	Fastest Section						Margin		Distance Travelled [m]
1	7	TIME TO PROPHET	6	72.0	0:10.58	0:57.17 [1]	0:44.30 [1]	0:33.72 [2]	0:22.73 [2]	0:11.69 [1]	0:57.17	0:33.72	
		Justin Stanley		Overall	800m	(0:12.87)	(0:10.58)	(0:10.99)	(0:11.04)	(0:11.69)			
2	3	THAT'S IT	1	70.9	0:10.46	0:57.21 [2]	0:43.87 [5]	0:33.41 [4]	0:22.42 [5]	0:11.41 [4]	0.2L	0:33.41	-1
		Jason Taylor		800m	800m	(0:13.34)	(0:10.46)	(0:10.99)	(0:11.01)	(0:11.41)			
3	1	DANCE FOR ME RANDY	2	71.1	0:10.31	0:57.35 [3]	0:43.70 [6]	0:33.39 [6]	0:22.54 [6]	0:11.41 [5]	1L	0:33.39	-6
		Adam Sewell		800m	800m	(0:13.65)	(0:10.31)	(0:10.85)	(0:11.13)	(0:11.41)			
4	6	MARGOT BARBIE	3	71.7	0:10.42	0:57.51 [4]	0:44.51 [2]	0:34.09 [1]	0:23.09 [1]	0:11.88 [2]	1.8L	0:34.09	-1
		Tessa Townsend		800m	800m	(0:13.00)	(0:10.42)	(0:11.00)	(0:11.21)	(0:11.88)			
5	5	HAND GRENADE	4	70.9	0:10.58	0:57.64 [5]	0:44.40 [4]	0:33.82 [5]	0:22.91 [4]	0:11.65 [6]	2.6L	0:33.82	-2
		Gabrielle Semmens		Overall	800m	(0:13.24)	(0:10.58)	(0:10.91)	(0:11.26)	(0:11.65)			
6	2	HELL OF A BENTLEY	7	71.5	0:10.33	0:57.73 [6]	0:44.50 [3]	0:34.17 [3]	0:23.11 [3]	0:11.93 [3]	3.1L	0:34.17	+2
		Chris Whiteley		Overall	800m	(0:13.23)	(0:10.33)	(0:11.06)	(0:11.18)	(0:11.93)			

Scratched: Better Show (#4)

Report Created: Tue 20 February 2024 14:47 GMT (Note: Timing is based on position data)

[] Ranking at each section and finish :--.- No data available at this section

No data available

NA

SCN Saddle cloth number
DNF Did not finish
DNT Did not track





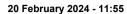
Horse/Jockey Name Time To Prophet **Final Rank Fastest Section Time (Section)** 0:10.58 (800m) Top Speed [km/h] (Section) 72.0 (Overall) Paco Stato Finished



Townsville QLD Professional

Race 1: LAWRENCE & HANSON QTIS JEWEL QUALIFIER 2YO

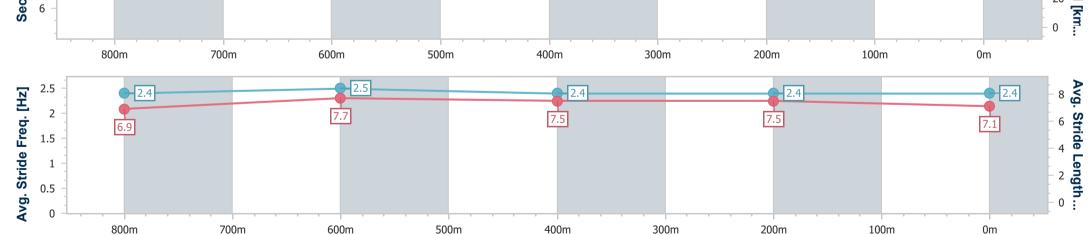
Plate - 1000m



Track Rating: Soft 5 Weather: Overcast Rail Position: +5 5m



R	ace State		Finished			Track Rating: Soft 5, Weather: Overcast, Rail Position: +5.5m 1000m-W/Post, +2m Remainder
						1000III-W/FOSL, +2III Remaindei
Section	Overall	800m	600m	400m	200m	
Section Times	0:57.17 [1] (0:12.87)	0:44.30 [1] (0:10.58)	0:33.72 [2] (0:10.99)	0:22.73 [2] (0:11.04)	0:11.69 [1] (0:11.69)	
Average Speed [km/	n] 56.0	68.5	65.1	64.9	61.8	
Top Speed [km/h]	72.0	72.0	67.7	66.1	64.9	
Avg. Dist. to Rail [m] 1.4	1.3	0.9	2.6	2.5	
Avg. Stride Freq. [Hz	2.4	2.5	2.4	2.4	2.4	
Avg. Stride Length [r	n] 6.9	7.7	7.5	7.5	7.1	
ction Rank			2			65.1 64.9 61.8 60 gge 40 gge 20 gge



Report Created: Tue 20 February 2024 14:47 GMT+10

Ranking at each section and finish []

No data available at this section -0----

No data available NA




Page 2/7



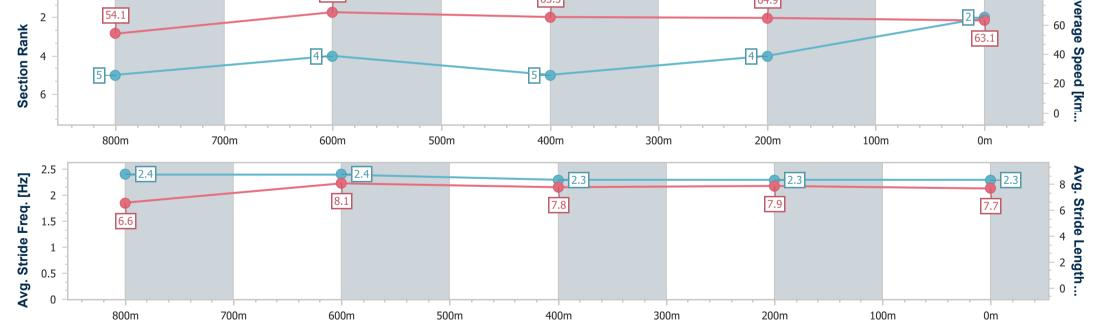
Horse/Jockey Name That's It 2 **Final Rank** 0:10.46 (800m) **Fastest Section Time (Section)** Top Speed [km/h] (Section) 70.9 (800m) Race State Finished



Track Rating: Soft 5, Weather: Overcast, Rail Position: +5.5m 1000m-W/Post, +2m Remainder



Section	Overall	800m	600m	400m	200m				
Section Times	0:57.21 [2] (0:13.34)	0:43.87 [5] (0:10.46)	0:33.41 [4] (0:10.99)	0:22.42 [5] (0:11.01)	0:11.41 [4] (0:11.41)				
Average Speed [km/h]	54.1	68.8	65.5	64.9	63.1				
Top Speed [km/h]	70.6	70.9	68.8	65.8	64.3				
Avg. Dist. to Rail [m]	1.1	0.9	1.5	4.1	1.8				
Avg. Stride Freq. [Hz]	2.4	2.4	2.3	2.3	2.3				
Avg. Stride Length [m]	6.6	8.1	7.8	7.9	7.7				



Report Created: Tue 20 February 2024 14:47 GMT+10

[] Ranking at each section and finish

No data available at this section -0----

No data available NA



Page 3/7



Horse/Jockey Name Dance For Me Randy **Final Rank** 3 **Fastest Section Time (Section)** 0:10.31 (800m) Top Speed [km/h] (Section) 71.1 (800m) Race State Finished



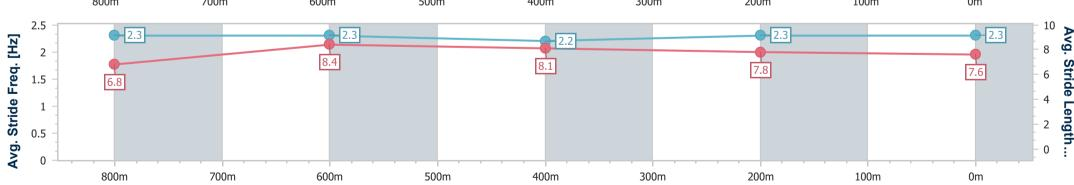
Townsville QLD Professional

Race 1: LAWRENCE & HANSON QTIS JEWEL QUALIFIER 2YO

Track Rating: Soft 5, Weather: Overcast, Rail Position: +5.5m



										1000m-W	/Post, +2m Ren	nainder		
Section	n	Overall	800m	600m	400m	200m								
Section Ti	imes	0:57.35 [3] (0:13.65)	0:43.70 [6] (0:10.31)	0:33.39 [6] (0:10.85)	0:22.54 [6] (0:11.13)	0:11.41 [5] (0:11.41)								
Average Spee	d [km/h]	52.9	69.5	65.1	64.4	62.8								
Top Speed [[km/h]	70.8	71.1	68.0	66.2	65.0								
Avg. Dist. to I	Rail [m]	1.8	1.6	3.7	2.8	1.1								
Avg. Stride Fr	req. [Hz]	2.3	2.3	2.2	2.3	2.3								
Avg. Stride Le	ngth [m]	6.8	8.4	8.1	7.8	7.6								
2 - 4 - 6 -	52.9			69.5			65.1			64.4			62.8	- 80 - 60 - 40
-	6	70		6	F0		6	200		200				- 40 - 20 - 0
	800m	/00	0m	600m	500	Jm	400m	300	m	200m	10	00m	0m	
2.5	2.3			2.3			2.2			7.8			2.3	10 8



Report Created: Tue 20 February 2024 14:47 GMT+10

Ranking at each section and finish []

No data available at this section -:----

No data available NA



Page 4/7



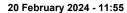
Horse/Jockey Name Margot Barbie **Final Rank Fastest Section Time (Section)** 0:10.42 (800m) Top Speed [km/h] (Section) 71.7 (800m) Race State Finished



Townsville QLD Professional

Race 1: LAWRENCE & HANSON QTIS JEWEL QUALIFIER 2YO

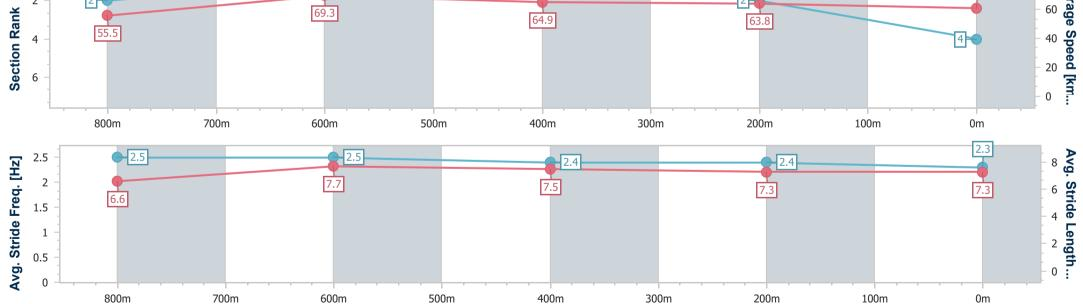
Plate - 1000m



Track Rating: Soft 5, Weather: Overcast, Rail Position: +5.5m



							1000m-W/Post, +2m Remainder								
Section	Overall	800m	600m	400m	200m										
Section Times	0:57.51 [4] (0:13.00)	0:44.51 [2] (0:10.42)	0:34.09 [1] (0:11.00)	0:23.09 [1] (0:11.21)	0:11.88 [2] (0:11.88)										
Average Speed [km/h]	55.5	69.3	64.9	63.8	60.7										
Top Speed [km/h]	71.6	71.7	67.9	64.6	63.4										
Avg. Dist. to Rail [m]	0.9	0.8	1.3	2.8	1.9										
Avg. Stride Freq. [Hz]	2.5	2.5	2.4	2.4	2.3										
Avg. Stride Length [m]	6.6	7.7	7.5	7.3	7.3										
2 - 2 - 2 - 2 - 2 - 2 - 2 - 2 - 2 - 2 -			69.3			64.9			2 63.8			60.7	80 Average S		



Report Created: Tue 20 February 2024 14:47 GMT+10

[] Ranking at each section and finish

No data available at this section -:----

No data available NA



Page 5/7



Horse/Jockey Name **Hand Grenade** 5 **Final Rank Fastest Section Time (Section)** 0:10.58 (800m) Top Speed [km/h] (Section) 70.9 (Overall) Race State Finished



Townsville QLD Professional

Race 1: LAWRENCE & HANSON QTIS JEWEL QUALIFIER 2YO

Plate - 1000m

20 February 2024 - 11:55

Track Rating: Soft 5. Weather: Overcast, Rail Position: +5.5m



	Race	rinisnea					1000m-W/Post, +2m Remainder								
	Section	Overall	800m	600m	400m	200m									
Sec	ction Times	0:57.64 [5] (0:13.24)	0:44.40 [4] (0:10.58)	0:33.82 [5] (0:10.91)	0:22.91 [4] (0:11.26)	0:11.65 [6] (0:11.65)									
Averag	e Speed [km/h]	54.5	68.0	65.6	63.5	62.0									
Top S	Speed [km/h]	70.9	70.8	68.8	66.7	63.0									
Avg. D	ist. to Rail [m]	2.3	1.0	1.5	2.9	1.9									
Avg. St	tride Freq. [Hz]	2.6	2.6	2.5	2.4	2.4									
Avg. St	ride Length [m]	6.3	7.4	7.2	7.2	7.1									
Section Rank	4			5			65.6		63.5		5	60 Average Speed [km			
	800m	70	0m	600m	50	0m	400m	300m	200m	100n	n (0m			
Avg. Stride Freq. [Hz]	6.3			7.4			7.2		7.2			7.1 8 4 8 4 8 9 8 8 8 9 9 9 9 9 9 9 9 9 9 9			
€ 0 ⊥	900m	70	Om	600m		10m	400m	200m	200m	100		Om			

400m

300m

200m

Report Created: Tue 20 February 2024 14:47 GMT+10

700m

600m

500m

Ranking at each section and finish []

No data available at this section -:----

800m

No data available NA



0m

Page 6/7

100m




Horse/Jockey Name Hell Of A Bentley **Final Rank** 6 **Fastest Section Time (Section)** 0:10.33 (800m) Top Speed [km/h] (Section) 71.5 (Overall) Race State Finished



Townsville QLD Professional

Race 1: LAWRENCE & HANSON QTIS JEWEL QUALIFIER 2YO

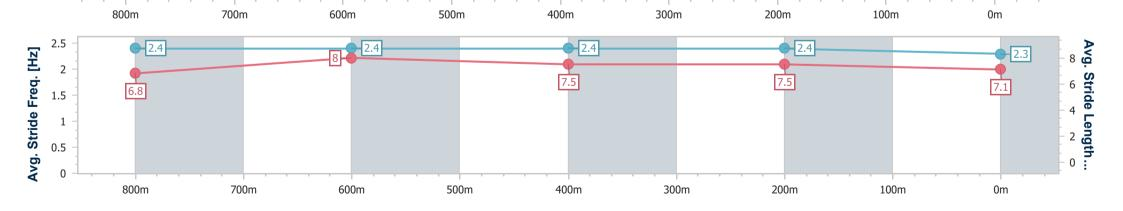
Plate - 1000m



Track Rating: Soft 5 Weather: Overcast Rail Position: +5.5m



Race	rinisnea					1000m-W/Post, +2m Remainder								
Section	Overall	800m	600m	400m	200m									
Section Times	0:57.73 [6] (0:13.23)	0:44.50 [3] (0:10.33)	0:34.17 [3] (0:11.06)	0:23.11 [3] (0:11.18)	0:11.93 [3] (0:11.93)									
Average Speed [km/h]	54.6	69.9	65.5	64.4	60.3									
Top Speed [km/h]	71.5	71.3	67.2	65.4	63.0									
Avg. Dist. to Rail [m]	3.4	1.7	1.5	0.8	0.4									
Avg. Stride Freq. [Hz]	2.4	2.4	2.4	2.4	2.3									
Avg. Stride Length [m]	6.8	8.0	7.5	7.5	7.1									
2 - 3 - 54.6 3 - 4 - 6 - 6 - 6 - 6 - 6 - 6 - 6 - 6 - 6			69.9			65.5			64.4			60.3	Average Speed [km	



Report Created: Tue 20 February 2024 14:47 GMT+10

[] Ranking at each section and finish

No data available at this section -0----

NA No data available



Page 7/7