

Race 9: PROSECCO HOUR MARCH 5TH @ CLUDEN PARK Class 6 Plate - 1200m

PARK NO

20 February 2024 - 16:50

Track Rating: Soft 5, Weather: Fine, Rail Position: +5.5m 1000-W/Post; +2.0m Remainder

Section						Overall	1000m	800m	600m	400m	200m		Last 600m	
Field	Times	S				1:09.22 (0:13.61)	0:55.61 (0:10.41)	0:45.20 (0:10.27)	0:34.93 (0:10.96)	0:23.97 (0:11.55)	0:12.42 (0:12.42)		0:34.93	
Rank	TAB	B Horse/Jockey	Barrier	Top Speed [km/h]	Fastest Section							Margin		Distance Travelled [m]
1	2	OCEAN EMPEROR	7	69.9	0:10.39	1:09.22 [1]	0:55.30 [5]	0:44.43 [4]	0:34.04 [3]	0:23.42 [3]	0:12.18 [2]	1:09.22	0:34.04	
		Gabrielle Semmens		800m	800m	(0:13.92)	(0:10.87)	(0:10.39)	(0:10.62)	(0:11.24)	(0:12.18)			
2	3	DEMON AWARD	4	72.2	0:10.27	1:09.40 [2]	0:55.73 [2]	0:45.38 [1]	0:35.11 [1]	0:24.15 [1]	0:12.60 [1]	1L	0:35.11	-4
		Ashley Butler		1000m	800m	(0:13.67)	(0:10.35)	(0:10.27)	(0:10.96)	(0:11.55)	(0:12.60)			
3	5	FOCUS	5	69.1	0:10.60	1:09.50 [3]	0:55.67 [4]	0:44.70 [5]	0:33.98 [6]	0:23.38 [4]	0:12.24 [4]	1.5L	0:33.98	+1
		Ryan Wiggins		1000m	600m	(0:13.83)	(0:10.97)	(0:10.72)	(0:10.60)	(0:11.14)	(0:12.24)			
4	11	RAZMENT	11	69.5	0:10.66	1:10.00 [4]	0:55.69 [9]	0:44.93 [8]	0:34.27 [8]	0:23.56 [7]	0:12.52 [6]	4.3L	0:34.27	-1
		Nathan Thomas		1000m	800m	(0:14.31)	(0:10.76)	(0:10.66)	(0:10.71)	(0:11.04)	(0:12.52)			
5	10	COOLMEANS	8	67.8	0:10.64	1:10.08 [5]	0:55.78 [8]	0:44.83 [9]	0:34.19 [9]	0:23.34 [9]	0:12.24 [9]	4.7L	0:34.19	-1
		Adam Spinks		800m	800m	(0:14.30)	(0:10.95)	(0:10.64)	(0:10.85)	(0:11.10)	(0:12.24)			
6	1	LIGHTHORSE LAD	12	68.6	0:10.62	1:10.14 [6]	0:55.58 [11]	0:44.85 [10]	0:34.23 [10]	0:23.32 [10]	0:11.97 [10]	5L	0:34.23	-1
		Denicious Smith		1000m	800m	(0:14.56)	(0:10.73)	(0:10.62)	(0:10.91)	(0:11.35)	(0:11.97)			
7	4	DOLLSON	9	68.8	0:10.60	1:10.31 [7]	0:56.17 [7]	0:45.31 [7]	0:34.71 [7]	0:23.82 [8]	0:12.55 [8]	6L	0:34.71	-9
		Scott Sheargold		800m	800m	(0:14.14)	(0:10.86)	(0:10.60)	(0:10.89)	(0:11.27)	(0:12.55)			
8	12	WANNA TWEET	3	68.4	0:10.71	1:10.34 [8]	0:56.73 [1]	0:45.86 [3]	0:35.15 [4]	0:24.21 [5]	0:12.92 [5]	6.1L	0:35.15	-5
		Chris Whiteley		Overall	800m	(0:13.61)	(0:10.87)	(0:10.71)	(0:10.94)	(0:11.29)	(0:12.92)			
9	9	BREAKWATER BOY	1	70.2	0:10.31	1:10.79 [9]	0:57.12 [3]	0:46.76 [2]	0:36.45 [2]	0:25.52 [2]	0:13.65 [3]	8.6L	0:36.45	-10
		Graham Kliese		1000m	800m	(0:13.67)	(0:10.36)	(0:10.31)	(0:10.93)	(0:11.87)	(0:13.65)			
10	7	тото	2	68.0	0:10.64	1:11.50 [10]	0:57.57 [6]	0:46.68 [6]	0:36.04 [5]	0:25.27 [6]	0:13.84 [7]	12.6L	0:36.04	-10
		Justin Stanley		800m	800m	(0:13.93)	(0:10.89)	(0:10.64)	(0:10.77)	(0:11.43)	(0:13.84)			

Report Created: Tue 20 February 2024 17:15 GMT (Note: Timing is based on position data)

[] Ranking at each section and finish

NA

No data available at this section No data available SCN Saddle cloth number
DNF Did not finish
DNT Did not track





Race 9: PROSECCO HOUR MARCH 5TH @ CLUDEN PARK Class 6 Plate - 1200m

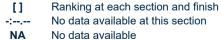
PARK NAME

20 February 2024 - 16:50

Track Rating: Soft 5, Weather: Fine, Rail Position: +5.5m 1000-W/Post; +2.0m Remainder

Section Field		s				Overall 1:09.22 (0:13.61)	1000m 0:55.61 (0:10.41)	800m 0:45.20 (0:10.27)	600m 0:34.93 (0:10.96)	400m 0:23.97 (0:11.55)	200m 0:12.42 (0:12.42)		0:34.93	
Rank	TAI	B Horse/Jockey	Barrier	Top Speed [km/h]	Fastest Section							Margin		Distance Travelled [m]
11	8	BRAVIO	6	67.0	0:10.63	1:12.01 [11]	0:57.64 [10]	0:46.69 [11]	0:36.06 [11]	0:25.01 [11]	0:13.28 [11]	15.4L	0:36.06	-10
		Adam Sewell		800m	800m	(0:14.37)	(0:10.95)	(0:10.63)	(0:11.05)	(0:11.73)	(0:13.28)			
12	6	GAIUS JULIUS	10	66.4	0:11.02	1:14.20 [12]	0:59.51 [12]	0:48.18 [12]	0:37.16 [12]	0:25.67 [12]	0:13.59 [12]	28.2L	0:37.16	-3
		Jason Taylor		800m	800m	(0:14.69)	(0:11.33)	(0:11.02)	(0:11.49)	(0:12.08)	(0:13.59)			

Report Created: Tue 20 February 2024 17:15 GMT (Note: Timing is based on position data)



SCN Saddle cloth number
DNF Did not finish
DNT Did not track





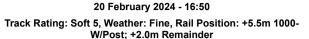
Horse/Jockey Name **Ocean Emperor Final Rank** 0:10.39 (800m) **Fastest Section Time (Section)** Top Speed [km/h] (Section) 69.9 (800m) Race State Finished



Townsville QLD Professional

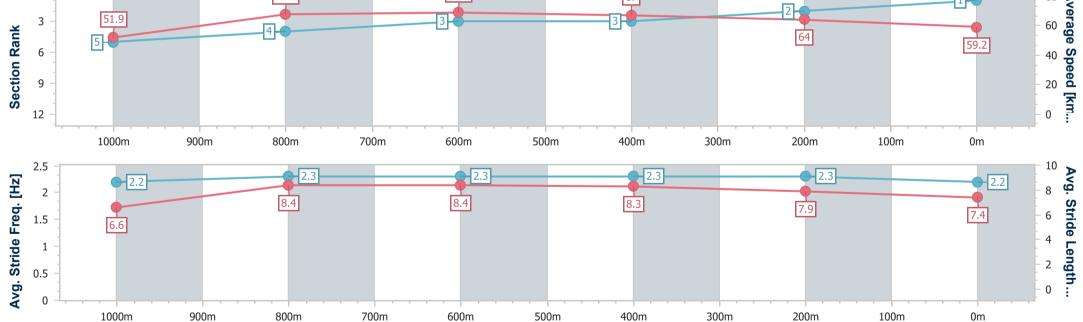
Race 9: PROSECCO HOUR MARCH 5TH @ CLUDEN PARK

Class 6 Plate - 1200m





Section	Overall	1000m	800m	600m	400m	200m					
Section Times	1:09.22 [1] (0:13.92)	0:55.30 [5] (0:10.87)	0:44.43 [4] (0:10.39)	0:34.04 [3] (0:10.62)	0:23.42 [3] (0:11.24)	0:12.18 [2] (0:12.18)					
Average Speed [km/h]	51.9	67.7	68.9	67.0	64.0	59.2					
Top Speed [km/h]	66.1	69.0	69.9	68.8	65.2	62.2					
Avg. Dist. to Rail [m]	9.0	3.6	1.5	2.7	1.6	2.4					
Avg. Stride Freq. [Hz]	2.2	2.3	2.3	2.3	2.3	2.2					
Avg. Stride Length [m]	6.6	8.4	8.4	8.3	7.9	7.4					
•											
0		67.	.7		68.9		67	2		1	-



Report Created: Tue 20 February 2024 17:15 GMT+10

[] Ranking at each section and finish

No data available at this section -0----

NA No data available



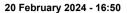


Horse/Jockey Name	Demon Award
Final Rank	2
Fastest Section Time (Section)	0:10.27 (800m)
Top Speed [km/h] (Section)	72.2 (1000m)
Race State	Finished



Race 9: PROSECCO HOUR MARCH 5TH @ CLUDEN PARK

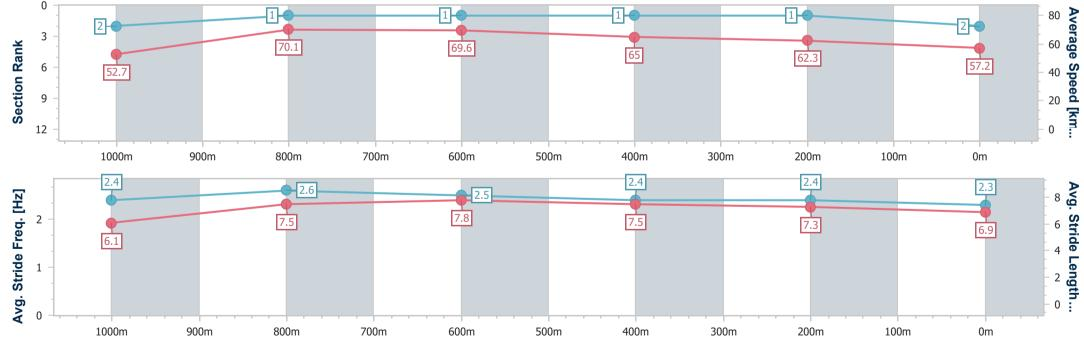
Class 6 Plate - 1200m



Track Rating: Soft 5, Weather: Fine, Rail Position: +5.5m 1000-W/Post; +2.0m Remainder



								W/PO	St, +2.0III Reilla	nder		
Section	Overall	1000m	800m	600m	400m	200m						
Section Times	1:09.40 [2] (0:13.67)	0:55.73 [2] (0:10.35)	0:45.38 [1] (0:10.27)	0:35.11 [1] (0:10.96)	0:24.15 [1] (0:11.55)	0:12.60 [1] (0:12.60)						
Average Speed [km/h]	52.7	70.1	69.6	65.0	62.3	57.2						
Top Speed [km/h]	70.3	72.2	71.1	68.0	64.2	60.3						
Avg. Dist. to Rail [m]	5.7	1.8	2.0	1.7	0.7	0.9						
Avg. Stride Freq. [Hz]	2.4	2.6	2.5	2.4	2.4	2.3						
Avg. Stride Length [m]	6.1	7.5	7.8	7.5	7.3	6.9						
3 2		1 70	1		1-69.6		1	[2	80 Averag



Report Created: Tue 20 February 2024 17:15 GMT+10

Ranking at each section and finish []

No data available at this section -0----

No data available NA



Page 4/14



Horse/Jockey Name Focus **Final Rank** 3 **Fastest Section Time (Section)** 0:10.60 (600m) Top Speed [km/h] (Section) 69.1 (1000m) Race State Finished



Townsville QLD Professional

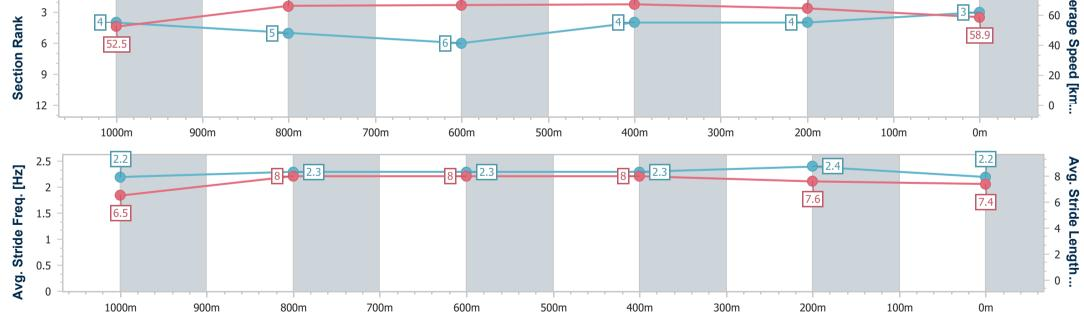
Race 9: PROSECCO HOUR MARCH 5TH @ CLUDEN PARK

Class 6 Plate - 1200m

20 February 2024 - 16:50 Track Rating: Soft 5, Weather: Fine, Rail Position: +5.5m 1000-W/Post; +2.0m Remainder



								11.1 00	t, -2.0		
Section	Overall	1000m	800m	600m	400m	200m					
Section Times	1:09.50 [3] (0:13.83)	0:55.67 [4] (0:10.97)	0:44.70 [5] (0:10.72)	0:33.98 [6] (0:10.60)	0:23.38 [4] (0:11.14)	0:12.24 [4] (0:12.24)					
Average Speed [km/h]	52.5	66.5	67.0	67.5	64.8	58.9					
Top Speed [km/h]	66.1	69.1	68.6	69.1	66.7	62.6	·				
Avg. Dist. to Rail [m]	7.1	3.4	1.3	1.4	2.1	3.5					
Avg. Stride Freq. [Hz]	2.2	2.3	2.3	2.3	2.4	2.2	·				
Avg. Stride Length [m]	6.5	8.0	8.0	8.0	7.6	7.4					
0 3		66	.5		67		67.5		64.8	3	80 Avera



Report Created: Tue 20 February 2024 17:15 GMT+10

[] Ranking at each section and finish

No data available at this section -0----

NA No data available



Page 5/14



Horse/Jockey Name Razment Final Rank 4 Fastest Section Time (Section) 0:10.66 (800m) Top Speed [km/h] (Section) 69.5 (1000m) Race State Finished



Townsville QLD Professional

Race 9: PROSECCO HOUR MARCH 5TH @ CLUDEN PARK Class 6 Plate - 1200m



20 February 2024 - 16:50

Track Rating: Soft 5, Weather: Fine, Rail Position: +5.5m 1000-W/Post; +2.0m Remainder

Section Section Times	Overall 1:10.00 [4]	1000m 0:55.69 [9]	800m 0:44.93 [8]	600m 0:34.27 [8]	400m 0:23.56 [7]	200m 0:12.52 [6]						
	(0:14.31)	(0:10.76)	(0:10.66)	(0:10.71)	(0:11.04)	(0:12.52)						
Average Speed [km/h]	50.6	67.8	67.2	66.8	65.2	57.5						
Top Speed [km/h]	66.8	69.5	69.1	67.6	66.4	62.7						
Avg. Dist. to Rail [m]	9.4	2.9	1.4	1.6	1.7	4.1						
Avg. Stride Freq. [Hz]			,-	,-	,-	,-						
Avg. Stride Length [m]					,-	,-						
0 3 6 9 12		8			8		7		65.2		57.5	- 80 - 60 - 40 - 20 - 0
1000m	900m	800	m	700m	600m	500m	400m	300m	200m	100m	0m	
0.5 0.4 0.3 0.2 0.1		0			0		0		0		0	- 0.4 - 0.2 - 0 0.2
									0			-0.4

500m

400m

300m

200m

Report Created: Tue 20 February 2024 17:15 GMT+10

900m

800m

700m

600m

[] Ranking at each section and finish

-:--- No data available at this section

1000m

NA No data available



0m

100m

Page 6/14

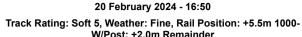


Horse/Jockey Name	Coolmeans
Final Rank	5
Fastest Section Time (Section)	0:10.64 (800m)
Top Speed [km/h] (Section)	67.8 (800m)
Race State	Finished



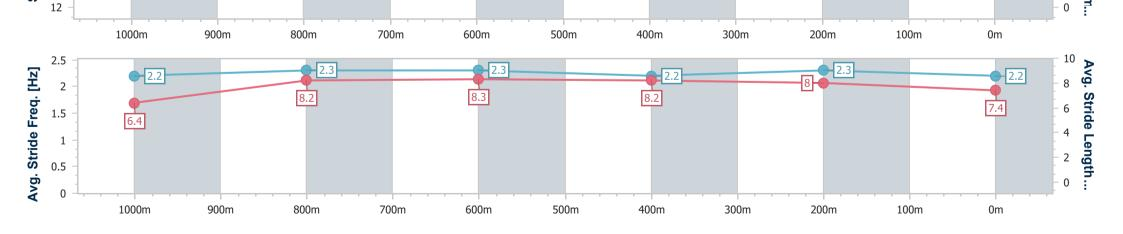
Race 9: PROSECCO HOUR MARCH 5TH @ CLUDEN PARK

Class 6 Plate - 1200m





							W/Post; +2.0m Remainder
Section	Overall	1000m	800m	600m	400m	200m	
Section Times	1:10.08 [5] (0:14.30)	0:55.78 [8] (0:10.95)	0:44.83 [9] (0:10.64)	0:34.19 [9] (0:10.85)	0:23.34 [9] (0:11.10)	0:12.24 [9] (0:12.24)	
Average Speed [km/h]	50.7	66.6	67.4	65.6	64.8	58.8	
Top Speed [km/h]	66.1	67.3	67.8	66.1	65.8	64.4	
Avg. Dist. to Rail [m]	7.4	2.7	1.5	2.4	1.7	4.1	
Avg. Stride Freq. [Hz]	2.2	2.3	2.3	2.2	2.3	2.2	
Avg. Stride Length [m]	6.4	8.2	8.3	8.2	8.0	7.4	
0 3 4 50.7 8 9 9 9 9 9 9 9 9 9 9 9 9 9 9 9 9 9 9		9	.6		67.4		65.6 64.8 58.8 60 age Speed



Report Created: Tue 20 February 2024 17:15 GMT+10

Ranking at each section and finish []

No data available at this section -:----

No data available NA



Page 7/14



Horse/Jockey Name	Lighthorse Lad
Final Rank	6
Fastest Section Time (Section)	0:10.62 (800m)
Top Speed [km/h] (Section)	68.6 (1000m)
Race State	Finished



Track Rating: Soft 5, Weather: Fine, Rail Position: +5.5m 1000-W/Post; +2.0m Remainder



									,			
Section	Overall	1000m	800m	600m	400m	200m						
Section Times	1:10.14 [6] (0:14.56)	0:55.58 [11] (0:10.73)	0:44.85 [10] (0:10.62)	0:34.23 [10] (0:10.91)	0:23.32 [10] (0:11.35)	0:11.97 [10] (0:11.97)						
Average Speed [km/h]	49.7	68.1	67.3	65.3	63.4	60.2						
Top Speed [km/h]	65.3	68.6	68.5	66.7	64.5	63.8						
Avg. Dist. to Rail [m]	10.5	2.1	1.1	1.8	2.6	6.2						
Avg. Stride Freq. [Hz]	2.3	2.5	2.4	2.4	2.4	2.4						
Avg. Stride Length [m]	6.1	7.4	7.6	7.5	7.1	7.0						
0 3 49.7 49.7 111 111 2 2 2 2 2 2 2 2 2 2 2 2 2 2 2		10			10		65.3		10		60.2	80 Average Speed [km
1000m	900m	800	m i	700m	600m	500m	400m	300m	200m	100m	0m	
2.5 2.3 2.3 2.3 2.3 2.3 2.3 2.3 2.3 2.3 2.3		7	2.5		7.6		7.5		7.1		7 2.4	Avg. Stride Length
1000m	900m	80	0m	700m	600m	500m	400m	300m	200m	100m	0m	

Report Created: Tue 20 February 2024 17:15 GMT+10

[] Ranking at each section and finish

No data available at this section

NA No data available



Page 8/14

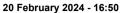


Horse/Jockey Name	Dollson
Final Rank	7
Fastest Section Time (Section)	0:10.60 (800m)
Top Speed [km/h] (Section)	68.8 (800m)
Race State	Finished

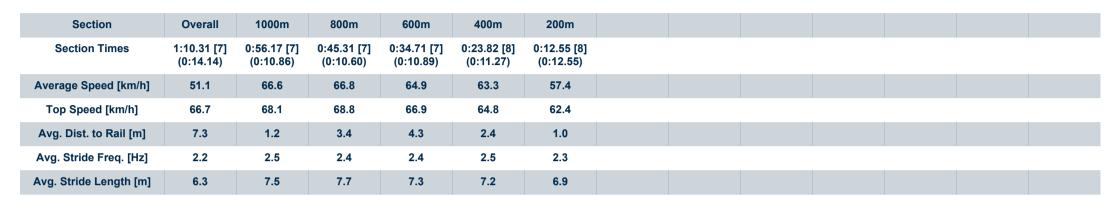


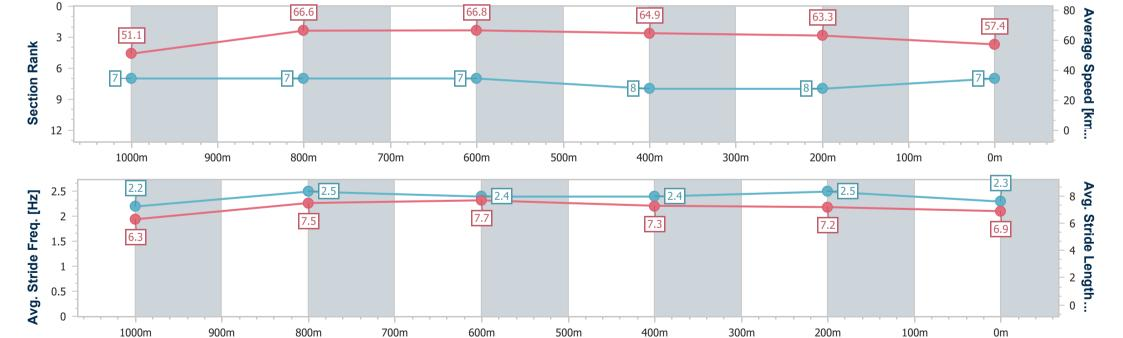
Race 9: PROSECCO HOUR MARCH 5TH @ CLUDEN PARK

Class 6 Plate - 1200m



Track Rating: Soft 5, Weather: Fine, Rail Position: +5.5m 1000-W/Post; +2.0m Remainder





Report Created: Tue 20 February 2024 17:15 GMT+10

[] Ranking at each section and finish

No data available at this section -:----

NA No data available



Page 9/14



Horse/Jockey Name	Wanna Tweet
Final Rank	8
Fastest Section Time (Section)	0:10.71 (800m)
Top Speed [km/h] (Section)	68.4 (Overall)
Race State	Finished



Race 9: PROSECCO HOUR MARCH 5TH @ CLUDEN PARK

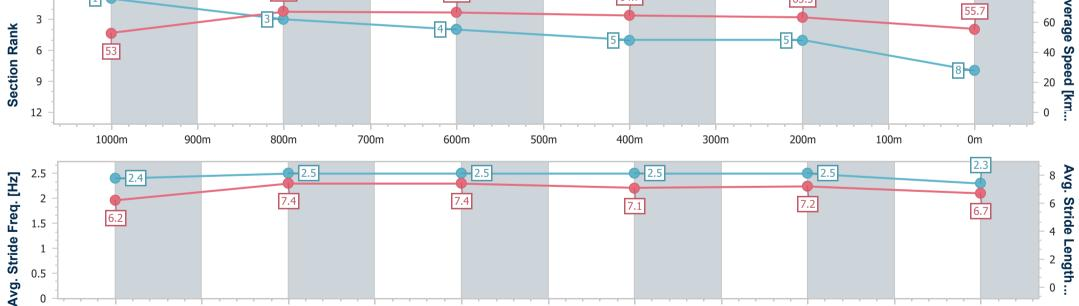
Class 6 Plate - 1200m

20 February 2024 - 16:50

Track Rating: Soft 5, Weather: Fine, Rail Position: +5.5m 1000-W/Post; +2.0m Remainder



Section	Overall	1000m	800m	600m	400m	200m				
Section Times	1:10.34 [8] (0:13.61)	0:56.73 [1] (0:10.87)	0:45.86 [3] (0:10.71)	0:35.15 [4] (0:10.94)	0:24.21 [5] (0:11.29)	0:12.92 [5] (0:12.92)				
Average Speed [km/h]	53.0	67.2	66.7	64.7	63.5	55.7				
Top Speed [km/h]	68.4	67.9	67.0	66.4	64.9	60.7				
Avg. Dist. to Rail [m]	5.5	2.3	1.9	3.5	1.3	1.9				
Avg. Stride Freq. [Hz]	2.4	2.5	2.5	2.5	2.5	2.3				
Avg. Stride Length [m]	6.2	7.4	7.4	7.1	7.2	6.7				



500m

400m

300m

200m

Report Created: Tue 20 February 2024 17:15 GMT+10

900m

800m

700m

600m

Ranking at each section and finish []

No data available at this section -0----

1000m

No data available NA



0m

Page 10/14

100m

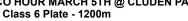


Horse/Jockey Name **Breakwater Boy Final Rank** 9 0:10.31 (800m) **Fastest Section Time (Section)** Top Speed [km/h] (Section) 70.2 (1000m) Race State Finished



Townsville QLD Professional

Race 9: PROSECCO HOUR MARCH 5TH @ CLUDEN PARK

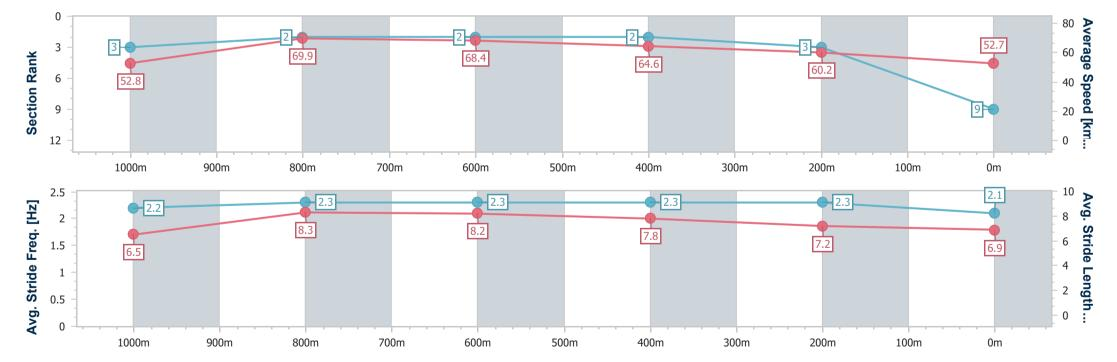


20 February 2024 - 16:50

Track Rating: Soft 5, Weather: Fine, Rail Position: +5.5m 1000-W/Post; +2.0m Remainder



Section	Overall	1000m	800m	600m	400m	200m			
Section Times	1:10.79 [9] (0:13.67)	0:57.12 [3] (0:10.36)	0:46.76 [2] (0:10.31)	0:36.45 [2] (0:10.93)	0:25.52 [2] (0:11.87)	0:13.65 [3] (0:13.65)			
Average Speed [km/h]	52.8	69.9	68.4	64.6	60.2	52.7			
Top Speed [km/h]	69.3	70.2	69.5	67.7	63.1	57.6			
Avg. Dist. to Rail [m]	3.6	1.1	3.8	4.4	2.4	0.5			
Avg. Stride Freq. [Hz]	2.2	2.3	2.3	2.3	2.3	2.1			
Avg. Stride Length [m]	6.5	8.3	8.2	7.8	7.2	6.9			



Report Created: Tue 20 February 2024 17:15 GMT+10

[] Ranking at each section and finish

No data available at this section -0----

NA No data available



Page 11/14



Horse/Jockey Name Toto **Final Rank** 10 0:10.64 (800m) **Fastest Section Time (Section)** Top Speed [km/h] (Section) 68.0 (800m) Race State Finished



Townsville QLD Professional

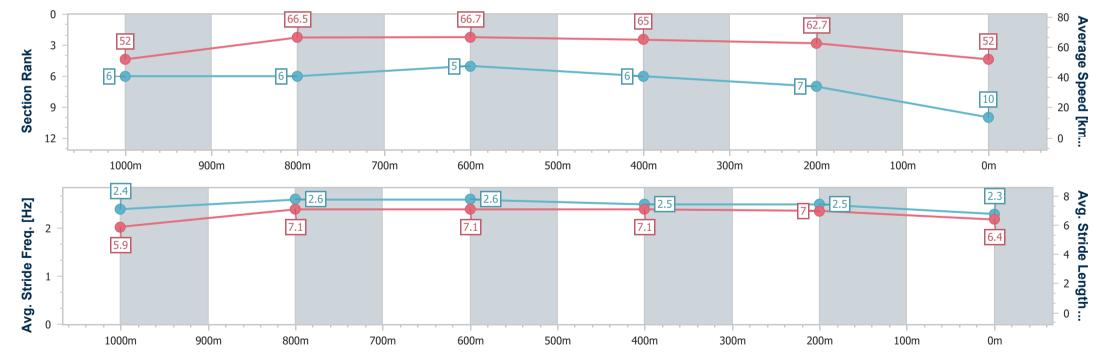
Race 9: PROSECCO HOUR MARCH 5TH @ CLUDEN PARK

Class 6 Plate - 1200m

20 February 2024 - 16:50 Track Rating: Soft 5, Weather: Fine, Rail Position: +5.5m 1000-W/Post; +2.0m Remainder



Section	Overall	1000m	800m	600m	400m	200m
Section Times	1:11.50 [10] (0:13.93)	0:57.57 [6] (0:10.89)	0:46.68 [6] (0:10.64)	0:36.04 [5] (0:10.77)	0:25.27 [6] (0:11.43)	0:13.84 [7] (0:13.84)
Average Speed [km/h]	52.0	66.5	66.7	65.0	62.7	52.0
Top Speed [km/h]	67.0	67.7	68.0	66.9	65.9	59.3
Avg. Dist. to Rail [m]	4.8	1.1	3.3	5.2	1.6	3.4
Avg. Stride Freq. [Hz]	2.4	2.6	2.6	2.5	2.5	2.3
Avg. Stride Length [m]	5.9	7.1	7.1	7.1	7.0	6.4



Report Created: Tue 20 February 2024 17:15 GMT+10

[] Ranking at each section and finish

No data available at this section -0----

NA No data available



Page 12/14



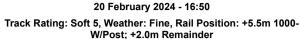
Horse/Jockey Name Bravio **Final Rank** 11 **Fastest Section Time (Section)** 0:10.63 (800m) Top Speed [km/h] (Section) 67.0 (800m) Race State Finished



Townsville QLD Professional

Race 9: PROSECCO HOUR MARCH 5TH @ CLUDEN PARK

Class 6 Plate - 1200m





									VV	/Post; +2.um Rema	ainaer		
	Section	Overall	1000m	800m	600m	400m	200m						
	Section Times	1:12.01 [11] (0:14.37)	0:57.64 [10] (0:10.95)	0:46.69 [11] (0:10.63)	0:36.06 [11] (0:11.05)	0:25.01 [11] (0:11.73)	0:13.28 [11] (0:13.28)						
A	verage Speed [km/h]	50.2	65.9	66.6	63.9	60.9	54.2						
	Top Speed [km/h]	66.3	66.7	67.0	65.8	63.9	60.2		·				
A	Avg. Dist. to Rail [m]	5.8	0.9	3.7	4.0	1.4	0.9						
A	vg. Stride Freq. [Hz]	2.2	2.5	2.5	2.4	2.4	2.2	·					
A	vg. Stride Length [m]	6.3	7.5	7.5	7.3	7.0	6.8						
Section Rank	0 3 - 50.2 6 - 9 12 - 1000m	900m	800		700m	66.6 11 600m	500m	63.9 400m	300m	60.9 11 200m	100m	54.2 11	80 Average Speed [km
Avg. Stride Freq. [Hz]	2.5 - 2.2 2 - 1.5 - 6.3 1 - 0.5 - 0		7	.5		7.5		7.3		7 2.4		6.8	Avg. Stride Length
•	1000m	900m	80	0m	700m	600m	500m	400m	300m	200m	100m	0m	

Report Created: Tue 20 February 2024 17:15 GMT+10

[] Ranking at each section and finish

No data available at this section -:----

NA No data available





Horse/Jockey Name Gaius Julius Final Rank 12 Fastest Section Time (Section) Top Speed [km/h] (Section) 66.4 (800m) Race State Finished



Townsville QLD Professional

Race 9: PROSECCO HOUR MARCH 5TH @ CLUDEN PARK Class 6 Plate - 1200m



20 February 2024 - 16:50

Track Rating: Soft 5, Weather: Fine, Rail Position: +5.5m 1000-W/Post; +2.0m Remainder

200m

300m

Section		Overall	1000m	800m	600m	400m	200m						
Section Time	es	1:14.20 [12] (0:14.69)	0:59.51 [12] (0:11.33)	0:48.18 [12] (0:11.02)	0:37.16 [12] (0:11.49)	0:25.67 [12] (0:12.08)	0:13.59 [12] (0:13.59)						
Average Speed [[km/h]	49.4	64.6	65.1	61.3	59.3	52.9						
Top Speed [kn	n/h]	64.6	66.0	66.4	63.7	60.1	58.1						
Avg. Dist. to Ra	il [m]	9.2	3.6	1.7	3.9	2.2	1.6						
Avg. Stride Freq	j. [Hz]	2.2	2.3	2.3	2.3	2.2	2.1						
Avg. Stride Leng	th [m]	6.3	7.7	7.8	7.5	7.4	6.9						
Section Rank 3 - 6 - 9 - 12 -	12		12			65.1		61.3		59.3		52.9	80 60 80 Em 40 20 60 0 0 0 0 0 0 0 0 0 0 0 0 0 0 0 0
1	.000m	900m	800	m :	700m	600m	500m	400m	300m	200m	100m	0m	
2.5 2.5 1.5 0.5	6.3		7	.7		7.8		7.5		7.4		6.9	8 6 4 2 0

500m

400m

Report Created: Tue 20 February 2024 17:15 GMT+10

900m

800m

700m

600m

[] Ranking at each section and finish

-:--- No data available at this section

1000m

NA No data available



0m

100m