

#### **Townsville QLD Professional**

## Race 3: PROSECCO HOUR MARCH 5TH BENCHMARK 65 Handicap - 1400m



27 February 2024 - 14:20

Track Rating: Soft 7, Weather: , Rail Position: +5.5m 1000m-W/Post, +2m Remainder

Section Field		5				Overall 1:23.27 (0:14.32)	1200m 1:08.95 (0:11.06)	1000m 0:57.89 (0:11.49)	800m 0:46.40 (0:11.30)	600m 0:35.10 (0:11.18)	400m 0:23.92 (0:11.44)	Last 600m 0:35.10	
Rank	TAB	Horse/Jockey	Barrier	Top Speed [km/h]	Fastest Section								Distance Travelled [m]
1	6	SINGLE HONOR	6	67.4	0:11.06	1:23.27 [1]	1:08.95 [1]	0:57.89 [1]	0:46.39 [2]	0:35.10 [1]	0:23.92 [1]	0:35.10	
		Scott Sheargold		Overall	1200m	(0:14.32)	(0:11.06)	(0:11.50)	(0:11.29)	(0:11.18)	(0:11.44)		
2	3	NORTHERN PRIDE	3	66.9	0:10.97	1:23.33 [2]	1:08.59 [5]	0:57.29 [5]	0:45.85 [6]	0:34.88 [5]	0:23.81 [3]	0:34.88	+3
		Gabrielle Semmens		800m	800m	(0:14.74)	(0:11.30)	(0:11.44)	(0:10.97)	(0:11.07)	(0:11.44)		
3	9	COOLMEANS	9	66.6	0:11.11	1:23.55 [3]	1:08.95 [3]	0:57.81 [3]	0:46.28 [4]	0:35.14 [3]	0:24.03 [2]	0:35.14	+2
		Adam Spinks		Overall	600m	(0:14.60)	(0:11.14)	(0:11.53)	(0:11.14)	(0:11.11)	(0:11.42)		
4	2	INVINCIBLE BAY	2	65.4	0:11.13	1:23.90 [4]	1:08.90 [6]	0:57.71 [6]	0:46.45 [5]	0:35.32 [6]	0:24.05 [6]	0:35.32	-1
		Tessa Townsend		800m	800m	(0:15.00)	(0:11.19)	(0:11.26)	(0:11.13)	(0:11.27)	(0:11.62)		
5	5	TIOGA PASS	5	67.3	0:10.94	1:24.17 [5]	1:09.50 [4]	0:58.56 [2]	0:47.30 [1]	0:35.86 [2]	0:24.53 [5]	0:35.86	+2
		Ryan Wiggins		1200m	1200m	(0:14.67)	(0:10.94)	(0:11.26)	(0:11.44)	(0:11.33)	(0:11.65)		
6	7	PRIVATE CHEETAH	7	67.0	0:11.20	1:24.26 [6]	1:09.72 [2]	0:58.51 [4]	0:47.05 [3]	0:35.84 [4]	0:24.64 [4]	0:35.84	-5
		Nathan Thomas		Overall	600m	(0:14.54)	(0:11.21)	(0:11.46)	(0:11.21)	(0:11.20)	(0:11.80)		
7	4	DEEL WITH ME	4	65.3	0:11.17	1:24.48 [7]	1:09.23 [7]	0:57.85 [7]	0:46.45 [7]	0:35.28 [7]	0:24.01 [7]	0:35.28	-1
		Adrian Layt		1000m	800m	(0:15.25)	(0:11.38)	(0:11.40)	(0:11.17)	(0:11.27)	(0:11.64)		

Scratched: Miss Seattle (#1), Aidenabet (#8)

Report Created: Tue 27 February 2024 14:47 GMT (Note: Timing is based on position data)

[] Ranking at each section and finish .:-.- No data available at this section

No data available

NA

SCN Saddle cloth number
DNF Did not finish
DNT Did not track





#### **Townsville QLD Professional**

#### Race 3: PROSECCO HOUR MARCH 5TH BENCHMARK 65 Handicap -1400m



27 February 2024 - 14:20

Track Rating: Soft 7, Weather: , Rail Position: +5.5m 1000m-W/Post, +2m Remainder

Section Field		s				200m 0:12.48 (0:12.48)			Last 600m 0:35.10	
Rank	TAE	B Horse/Jockey	Barrier	Top Speed [km/h]	Fastest Section		Margin			Distance Travelled [m]
1	6	SINGLE HONOR	6	67.4	0:11.06	0:12.48 [1]	1:23.27		0:35.10	
		Scott Sheargold		Overall	1200m	(0:12.48)				
2	3	NORTHERN PRIDE	3	66.9	0:10.97	0:12.37 [3]	0.4L		0:34.88	+3
		Gabrielle Semmens		800m	800m	(0:12.37)				
3	9	COOLMEANS	9	66.6	0:11.11	0:12.61 [2]	1.64L		0:35.14	+2
		Adam Spinks		Overall	600m	(0:12.61)				
4	2	INVINCIBLE BAY	2	65.4	0:11.13	0:12.43 [6]	3.73L		0:35.32	-1
		Tessa Townsend		800m	800m	(0:12.43)				
5	5	TIOGA PASS	5	67.3	0:10.94	0:12.88 [4]	5.31L		0:35.86	+2
		Ryan Wiggins		1200m	1200m	(0:12.88)				
6	7	PRIVATE CHEETAH	7	67.0	0:11.20	0:12.84 [5]	5.82L		0:35.84	-5
		Nathan Thomas		Overall	600m	(0:12.84)				

7.12L

Scratched: Miss Seattle (#1), Aidenabet (#8)

**DEEL WITH ME** 

Adrian Layt



0:35.28

Saddle cloth number

SCN

0:11.17

800m

65.3

1000m

0:12.37 [7]

(0:12.37)



# Horse/Jockey Name Single Honor Final Rank 1 Fastest Section Time (Section) Top Speed [km/h] (Section) Race State Single Honor 67.4 (Overall) Finished



#### **Townsville QLD Professional**

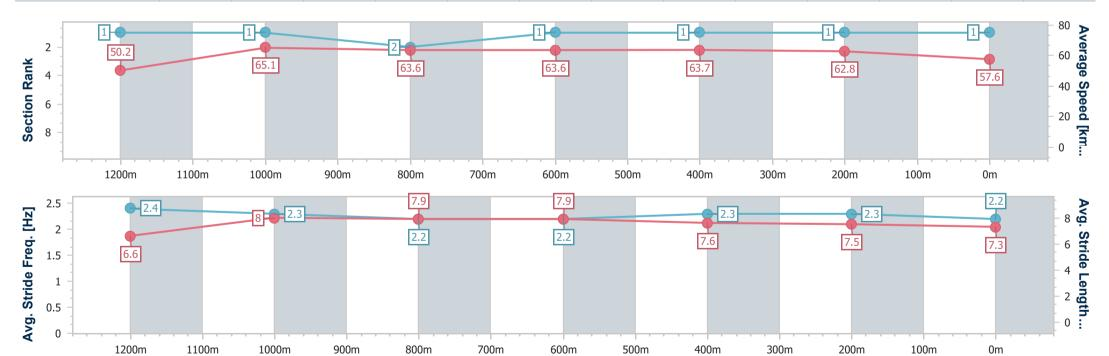
#### Race 3: PROSECCO HOUR MARCH 5TH BENCHMARK 65 Handicap - 1400m



27 February 2024 - 14:20

Track Rating: Soft 7, Weather: , Rail Position: +5.5m 1000m-W/Post, +2m Remainder

Section	Overall	1200m	1000m	800m	600m	400m	200m
Section Times	1:23.27 [1] (0:14.32)	1:08.95 [1] (0:11.06)	0:57.89 [1] (0:11.50)	0:46.39 [2] (0:11.29)	0:35.10 [1] (0:11.18)	0:23.92 [1] (0:11.44)	0:12.48 [1] (0:12.48)
Average Speed [km/h]	50.2	65.1	63.6	63.6	63.7	62.8	57.6
Top Speed [km/h]	67.4	66.7	64.1	64.4	64.0	63.6	61.2
Avg. Dist. to Rail [m]	4.8	2.8	2.4	0.9	2.2	1.6	3.4
Avg. Stride Freq. [Hz]	2.4	2.3	2.2	2.2	2.3	2.3	2.2
Avg. Stride Length [m]	6.6	8.0	7.9	7.9	7.6	7.5	7.3



Report Created: Tue 27 February 2024 14:47 GMT+10

[] Ranking at each section and finish

-:--- No data available at this section

NA No data available





#### Horse/Jockey Name Northern Pride 2 **Final Rank Fastest Section Time (Section)** 0:10.97 (800m) Top Speed [km/h] (Section) 66.9 (800m) Paco Stato Finished



#### Townsville QLD Professional

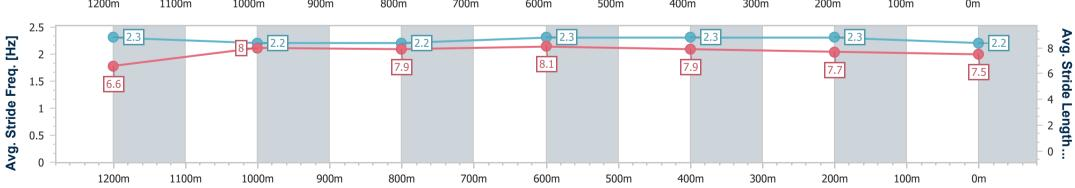
## Race 3: PROSECCO HOUR MARCH 5TH BENCHMARK 65

Handicap - 1400m

27 February 2024 - 14:20 Track Rating: Soft 7 Weather: Rail Position: +5 5m 1000m-W/Post



	Race State		Finished					Track Ratir	ng: Soft 7, Weath +	er: , Rail Positi 2m Remainder		m-W/Post,	
Section	Overall	1200m	1000m	800m	600m	400m	200m						
Section Times	1:23.33 [2] (0:14.74)	1:08.59 [5] (0:11.30)	0:57.29 [5] (0:11.44)	0:45.85 [6] (0:10.97)	0:34.88 [5] (0:11.07)	0:23.81 [3] (0:11.44)	0:12.37 [3] (0:12.37)						
Average Speed [km/	/h] 48.9	63.8	63.9	65.7	65.0	63.0	58.1						
Top Speed [km/h]	64.6	64.6	64.7	66.9	66.5	64.0	61.3						
Avg. Dist. to Rail [n	n] 6.0	3.6	2.9	0.7	0.5	1.2	5.3						
Avg. Stride Freq. [H	[z] 2.3	2.2	2.2	2.3	2.3	2.3	2.2						
Avg. Stride Length [	[m] 6.6	8.0	7.9	8.1	7.9	7.7	7.5						
-		63.8		63.9		65.7		65		63			- 80
2 - 48.9	1 _	05.0		03.5								2	- 60
4 - 5								3		3		58.1	
5		5		6		5							- 40
6 -				6									_ 20
8 -													- 0
1200n	n 1100m	1000m	900m	800m	700m	600m	500m	400m	300m	200m	100m	0m	-



Report Created: Tue 27 February 2024 14:47 GMT+10

Ranking at each section and finish []

No data available at this section -0----

NA No data available



Page 4/9



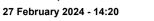
#### Horse/Jockey Name Coolmeans **Final Rank** 3 0:11.11 (600m) **Fastest Section Time (Section)** Top Speed [km/h] (Section) 66.6 (Overall) Race State Finished



#### Townsville QLD Professional

## Race 3: PROSECCO HOUR MARCH 5TH BENCHMARK 65

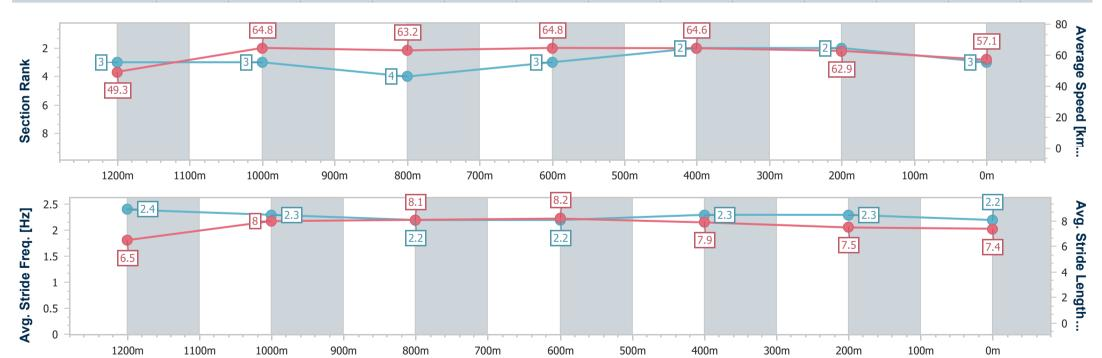
Handicap - 1400m





Track Rating: Soft 7, Weather: , Rail Position: +5.5m 1000m-W/Post, +2m Remainder

Section	Overall	1200m	1000m	800m	600m	400m	200m	
Section Times	1:23.55 [3] (0:14.60)	1:08.95 [3] (0:11.14)	0:57.81 [3] (0:11.53)	0:46.28 [4] (0:11.14)	0:35.14 [3] (0:11.11)	0:24.03 [2] (0:11.42)	0:12.61 [2] (0:12.61)	
Average Speed [km/h]	49.3	64.8	63.2	64.8	64.6	62.9	57.1	
Top Speed [km/h]	66.6	65.7	64.1	65.6	65.7	64.3	61.3	
Avg. Dist. to Rail [m]	4.3	3.2	2.8	0.7	0.7	0.8	4.3	
Avg. Stride Freq. [Hz]	2.4	2.3	2.2	2.2	2.3	2.3	2.2	
Avg. Stride Length [m]	6.5	8.0	8.1	8.2	7.9	7.5	7.4	



Report Created: Tue 27 February 2024 14:47 GMT+10

[] Ranking at each section and finish

No data available at this section -0----

NA No data available



Page 5/9



#### Horse/Jockey Name Invincible Bay **Final Rank Fastest Section Time (Section)** 0:11.13 (800m) Top Speed [km/h] (Section) 65.4 (800m)



#### **Townsville QLD Professional**

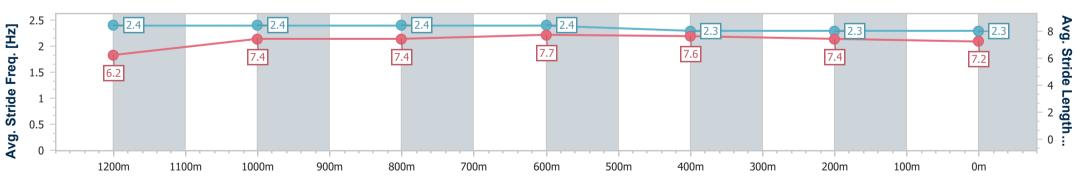
### Race 3: PROSECCO HOUR MARCH 5TH BENCHMARK 65

Handicap - 1400m

27 February 2024 - 14:20



Rac	e State		Finished					Track Rating	g: Soft 7, Weath +	er: , Rail Position 2m Remainder	on: +5.5m 1000	m-W/Post,	
Section	Overall	1200m	1000m	800m	600m	400m	200m						
Section Times	1:23.90 [4] (0:15.00)	1:08.90 [6] (0:11.19)	0:57.71 [6] (0:11.26)	0:46.45 [5] (0:11.13)	0:35.32 [6] (0:11.27)	0:24.05 [6] (0:11.62)	0:12.43 [6] (0:12.43)						
Average Speed [km/h]	48.0	64.2	64.2	64.8	63.5	62.1	57.8						
Top Speed [km/h]	64.1	64.8	65.3	65.4	64.6	63.7	60.7						
Avg. Dist. to Rail [m]	0.9	0.5	1.0	0.7	1.0	1.1	4.4						
Avg. Stride Freq. [Hz]	2.4	2.4	2.4	2.4	2.3	2.3	2.3						
Avg. Stride Length [m]	6.2	7.4	7.4	7.7	7.6	7.4	7.2						
2 4 6 6 8		64.2		5		64.8		63.5		62.1		57.8	- 60 - 40 - 20
1200m	1100m	1000m	900m	800m	700m	600m	500m	400m	300m	200m	100m	0m	- 8



Report Created: Tue 27 February 2024 14:47 GMT+10

Ranking at each section and finish []

No data available at this section -:----

No data available NA



Page 6/9



# Horse/Jockey Name Tioga Pass Final Rank 5 Fastest Section Time (Section) Top Speed [km/h] (Section) 67.3 (1200m) Race State Finished



#### **Townsville QLD Professional**

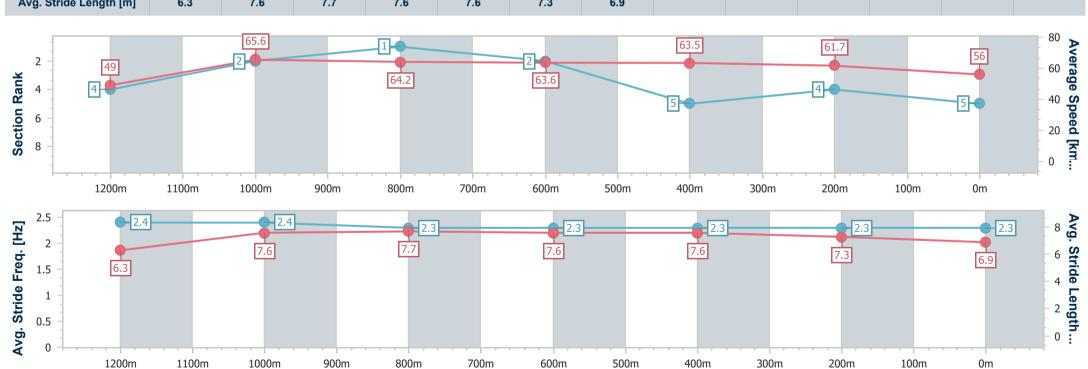
#### Race 3: PROSECCO HOUR MARCH 5TH BENCHMARK 65 Handicap - 1400m



27 February 2024 - 14:20

Track Rating: Soft 7, Weather: , Rail Position: +5.5m 1000m-W/Post, +2m Remainder

Section	Overall	1200m	1000m	800m	600m	400m	200m
Section Times	1:24.17 [5] (0:14.67)	1:09.50 [4] (0:10.94)	0:58.56 [2] (0:11.26)	0:47.30 [1] (0:11.44)	0:35.86 [2] (0:11.33)	0:24.53 [5] (0:11.65)	0:12.88 [4] (0:12.88)
Average Speed [km/h]	49.0	65.6	64.2	63.6	63.5	61.7	56.0
Top Speed [km/h]	67.0	67.3	64.9	65.0	64.5	63.3	59.5
Avg. Dist. to Rail [m]	2.5	1.7	1.8	2.6	0.7	0.6	0.7
Avg. Stride Freq. [Hz]	2.4	2.4	2.3	2.3	2.3	2.3	2.3
Avg. Stride Length [m]	6.3	7.6	7.7	7.6	7.6	7.3	6.9



Report Created: Tue 27 February 2024 14:47 GMT+10

[] Ranking at each section and finish

-:--- No data available at this section

NA No data available





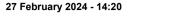
#### Horse/Jockey Name **Private Cheetah Final Rank** 6 **Fastest Section Time (Section)** 0:11.20 (600m) Top Speed [km/h] (Section) 67.0 (Overall) Race State Finished



#### Townsville QLD Professional

## Race 3: PROSECCO HOUR MARCH 5TH BENCHMARK 65

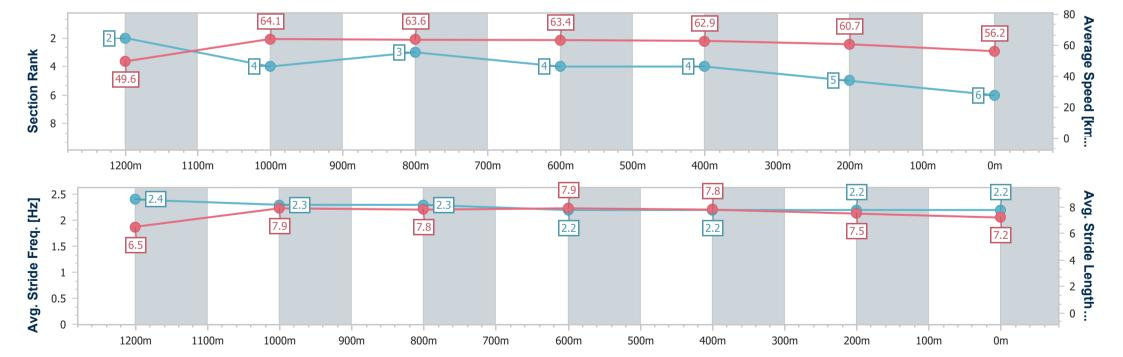
Handicap - 1400m





Track Rating: Soft 7, Weather: , Rail Position: +5.5m 1000m-W/Post, +2m Remainder

Section	Overall	1200m	1000m	800m	600m	400m	200m	
Section Times	1:24.26 [6] (0:14.54)	1:09.72 [2] (0:11.21)	0:58.51 [4] (0:11.46)	0:47.05 [3] (0:11.21)	0:35.84 [4] (0:11.20)	0:24.64 [4] (0:11.80)	0:12.84 [5] (0:12.84)	
Average Speed [km/h]	49.6	64.1	63.6	63.4	62.9	60.7	56.2	
Top Speed [km/h]	67.0	65.2	63.8	65.6	65.6	62.6	59.3	
Avg. Dist. to Rail [m]	2.9	2.1	1.5	2.2	3.8	1.4	3.3	
Avg. Stride Freq. [Hz]	2.4	2.3	2.3	2.2	2.2	2.2	2.2	
Avg. Stride Length [m]	6.5	7.9	7.8	7.9	7.8	7.5	7.2	



Report Created: Tue 27 February 2024 14:47 GMT+10

[] Ranking at each section and finish

No data available at this section -0----

NA No data available



Page 8/9



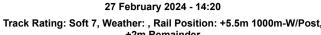
#### Horse/Jockey Name **Deel With Me** 7 **Final Rank Fastest Section Time (Section)** 0:11.17 (800m) Top Speed [km/h] (Section) 65.3 (1000m) Paco Stato Finished



#### Townsville QLD Professional

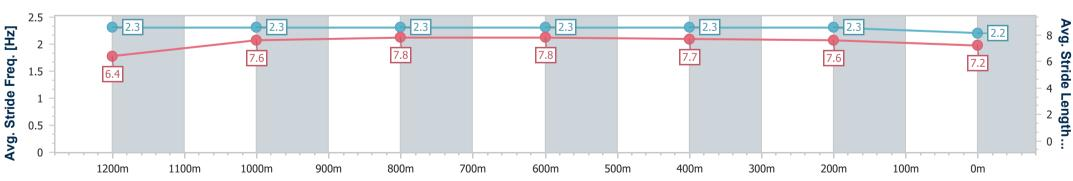
## Race 3: PROSECCO HOUR MARCH 5TH BENCHMARK 65

Handicap - 1400m





The state of the s	Race State		Finished					Track Ratin	g: Soft 7, Weath +	er: , Rail Positio 2m Remainder	on: +5.5m 1000	m-W/Post,	
Section	Overall	1200m	1000m	800m	600m	400m	200m						
Section Times	1:24.48 [7] (0:15.25)	1:09.23 [7] (0:11.38)	0:57.85 [7] (0:11.40)	0:46.45 [7] (0:11.17)	0:35.28 [7] (0:11.27)	0:24.01 [7] (0:11.64)	0:12.37 [7] (0:12.37)						
Average Speed [km/	/h] 47.2	63.3	64.1	64.0	63.2	61.7	58.1						
Top Speed [km/h]	64.9	64.7	65.3	64.6	64.4	62.2	62.1						
Avg. Dist. to Rail [n	n] 4.0	2.9	2.8	1.5	2.9	1.2	0.4						
Avg. Stride Freq. [H	z] 2.3	2.3	2.3	2.3	2.3	2.3	2.2						
Avg. Stride Length [	m] 6.4	7.6	7.8	7.8	7.7	7.6	7.2						
2 - 47.2		63.3		64.1		64		63.2		61.7		58.1	- 60 - 40
8 -		7		7		7		7		7		7	- 20 - 0
1200n	n 1100m	1000m	900m	800m	700m	600m	500m	400m	300m	200m	100m	0m	
2.5	2.3	2.3		2.3		2.3	3	2.3	3	2.3		22	



Report Created: Tue 27 February 2024 14:47 GMT+10

Ranking at each section and finish []

No data available at this section -0----

No data available NA



Page 9/9