

Race 5: LADBROKE IT! QTIS Three-Year-Old Maiden Handicap - 1000m

27 February 2024 - 15:37



Track Rating: Soft 6, Weather: Overcast, Rail Position: +5.5m 1000m-W/Post, +2m Remainder

Sectio Field		3				Overall 0:56.85 (0:10.62)	800m 0:46.23 (0:07.68)	600m 0:38.55 (0:08.53)	400m 0:30.02 (0:14.26)	200m 0:15.76 (0:15.76)		Last 600m 0:38.55	
Rank	TAB	Horse/Jockey	Barrier	Top Speed [km/h]	Fastest Section						Margin		Distance Travelled [m]
1	3	CATALINA DREAMING	3	72.2	0:10.13	0:56.85 [1]	0:43.40 [2]	0:33.27 [2]	0:22.82 [2]	0:11.85 [2]	0:56.85	0:33.27	
		Gabrielle Semmens		800m	800m	(0:13.45)	(0:10.13)	(0:10.45)	(0:10.97)	(0:11.85)			
2	8	KAI COME	8	72.0	0:10.13	0:57.21 [2]	0:43.62 [3]	0:33.49 [3]	0:23.05 [3]	0:11.96 [3]	2.14L	0:33.49	+0
		Adam Sewell		Overall	800m	(0:13.59)	(0:10.13)	(0:10.44)	(0:11.09)	(0:11.96)			
3	4	ROTH 'N' BUBBLE	4	72.4	0:10.24	0:57.63 [3]	0:43.73 [6]	0:33.49 [5]	0:22.97 [5]	0:12.02 [4]	4.62L	0:33.49	+2
		Carl Spry		800m	800m	(0:13.90)	(0:10.24)	(0:10.52)	(0:10.95)	(0:12.02)			
4	7	RIVALON	7	72.4	0:10.38	0:57.88 [4]	0:44.02 [5]	0:33.64 [7]	0:23.11 [6]	0:11.91 [5]	6.05L	0:33.64	-5
		Adrian Layt		800m	800m	(0:13.86)	(0:10.38)	(0:10.53)	(0:11.20)	(0:11.91)			
5	12	GROVERS PREDICTION	12	73.9	0:10.14	0:58.71 [5]	0:44.87 [4]	0:34.73 [4]	0:24.06 [4]	0:12.59 [6]	10.95L	0:34.73	+5
		Beau-Dene Appo		Overall	800m	(0:13.84)	(0:10.14)	(0:10.67)	(0:11.47)	(0:12.59)			
6	11	YANIT	11	70.7	0:10.44	0:59.04 [6]	0:45.14 [7]	0:34.70 [8]	0:23.76 [8]	0:12.16 [8]	12.9L	0:34.70	-1
		Tessa Townsend		Overall	800m	(0:13.90)	(0:10.44)	(0:10.94)	(0:11.60)	(0:12.16)			
7	2	NAHEIGHTKAY	2	69.6	0:10.55	0:59.31 [7]	0:45.08 [9]	0:34.53 [9]	0:23.59 [9]	0:12.12 [9]	14.49L	0:34.53	+3
		Scott Sheargold		800m	800m	(0:14.23)	(0:10.55)	(0:10.94)	(0:11.47)	(0:12.12)			
8	13	TING A LING	13	70.1	0:10.14	0:59.66 [8]	0:45.63 [8]	0:35.49 [6]	0:24.81 [7]	0:12.98 [7]	16.52L	0:35.49	+0
		Amanda Thomson		800m	800m	(0:14.03)	(0:10.14)	(0:10.68)	(0:11.83)	(0:12.98)			
9	10	EARTHA	10	70.5	0:07.68	0:59.73 [9]	0:49.11 [1]	0:41.43 [1]	0:32.90 [1]	0:18.64 [1]	16.97L	0:41.43	+7
		Ryan Wiggins		800m	800m	(0:10.62)	(0:07.68)	(0:08.53)	(0:14.26)	(0:18.64)			

Scratched: Moon Missile (#14), Kobie's Luck (#1), Lady Consort (#9), Jaakuna (#5), Mr Dollar (#6)

Report Created: Tue 27 February 2024 16:15 GMT (Note: Timing is based on position data)

- [] Ranking at each section and finish
- -:--- No data available at this section
- NA No data available

SCNSaddle cloth numberDNFDid not finish

DNT Did not track

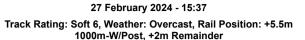


Page 1/10

Horse/Jockey Name	Catalina Dreaming
Final Rank	1
Fastest Section Time (Section)	0:10.13 (800m)
Top Speed [km/h] (Section)	72.2 (800m)
Race State	Finished

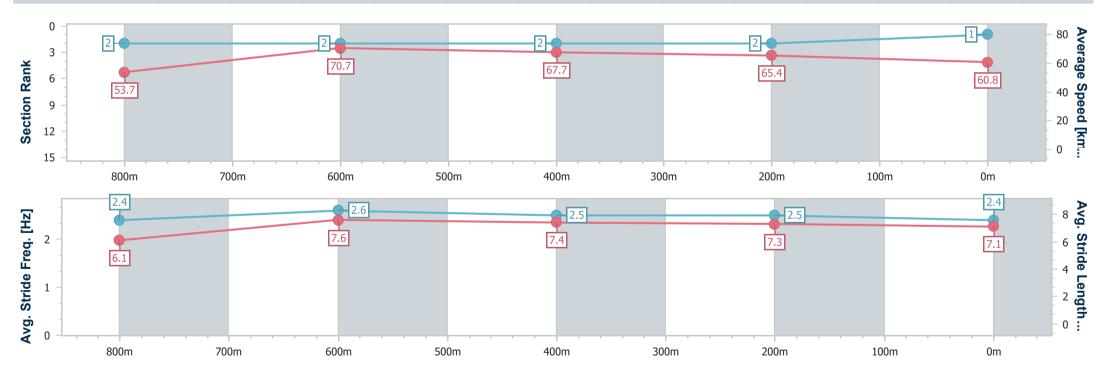
Race 5: LADBROKE IT! QTIS Three-Year-Old Maiden Handicap - 1000m

ADL



Section	Overall	800m	600m	400m	200m				
Section Times	0:56.85 [1] (0:13.45)	0:43.40 [2] (0:10.13)	0:33.27 [2] (0:10.45)	0:22.82 [2] (0:10.97)	0:11.85 [2] (0:11.85)				
Average Speed [km/h]	53.7	70.7	67.7	65.4	60.8				
Top Speed [km/h]	71.5	72.2	70.5	66.3	63.3				
Avg. Dist. to Rail [m]	3.8	1.6	3.4	3.1	1.0				
Avg. Stride Freq. [Hz]	2.4	2.6	2.5	2.5	2.4				
Avg. Stride Length [m]	6.1	7.6	7.4	7.3	7.1				

RACING



Report Created: Tue 27 February 2024 16:15 GMT+10

[] Ranking at each section and finish

-:--- No data available at this section

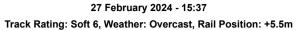
NA No data available



Page 2/10

Horse/Jockey Name	Kai Come
Final Rank	2
Fastest Section Time (Section)	0:10.13 (800m)
Top Speed [km/h] (Section)	72.0 (Overall)
Race State	Finished

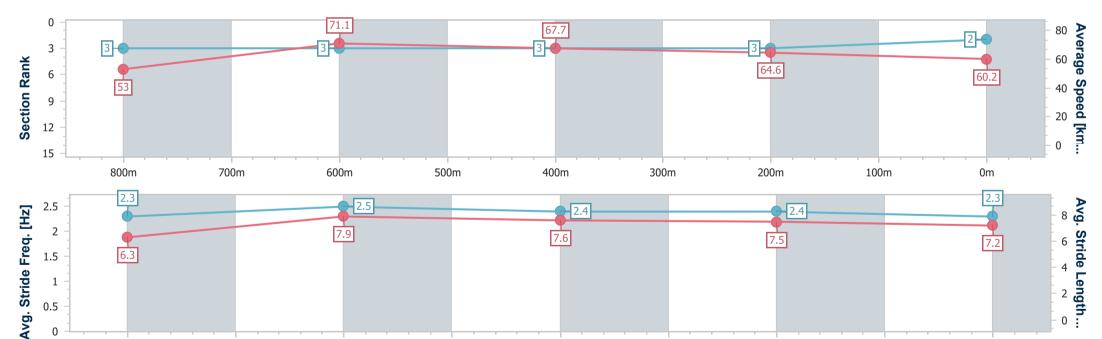
Race 5: LADBROKE IT! QTIS Three-Year-Old Maiden Handicap - 1000m



1000m-W/Post, +2m Remainder

Section	Overall	800m	600m	400m	200m				
Section Times	0:57.21 [2] (0:13.59)	0:43.62 [3] (0:10.13)	0:33.49 [3] (0:10.44)	0:23.05 [3] (0:11.09)	0:11.96 [3] (0:11.96)				
Average Speed [km/h]	53.0	71.1	67.7	64.6	60.2				
Top Speed [km/h]	72.0	72.0	69.3	65.8	62.9				
Avg. Dist. to Rail [m]	6.3	2.0	3.6	1.8	0.4				
Avg. Stride Freq. [Hz]	2.3	2.5	2.4	2.4	2.3				
Avg. Stride Length [m]	6.3	7.9	7.6	7.5	7.2				

RACING



400m

300m

200m

Report Created: Tue 27 February 2024 16:15 GMT+10

700m

600m

500m

Ranking at each section and finish []

No data available at this section $\{a_i^*\}_{i=1,\dots,n-1}$

800m

No data available NA

0



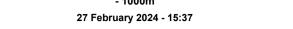
0m

100m

Page 3/10

Horse/Jockey Name	Roth 'N' Bubble
Final Rank	3
Fastest Section Time (Section)	0:10.24 (800m)
Top Speed [km/h] (Section)	72.4 (800m)
Race State	Finished

Race 5: LADBROKE IT! QTIS Three-Year-Old Maiden Handicap - 1000m

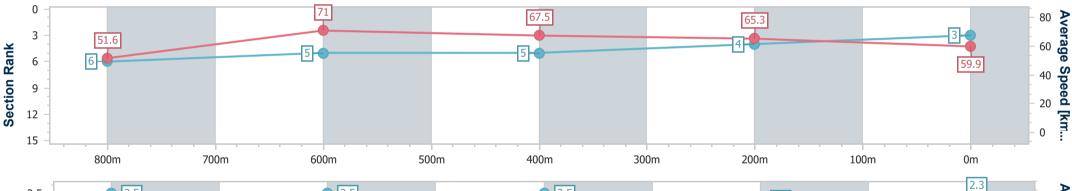


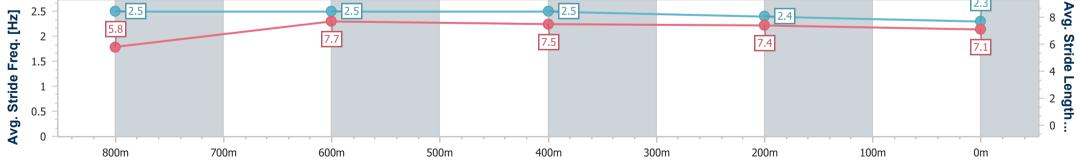
ADL

Track Rating: Soft 6, Weather: Overcast, Rail Position: +5.5m 1000m-W/Post, +2m Remainder

Section	Overall	800m	600m	400m	200m				
Section Times	0:57.63 [3] (0:13.90)	0:43.73 [6] (0:10.24)	0:33.49 [5] (0:10.52)	0:22.97 [5] (0:10.95)	0:12.02 [4] (0:12.02)				
Average Speed [km/h]	51.6	71.0	67.5	65.3	59.9				
Top Speed [km/h]	71.0	72.4	69.3	66.7	63.6				
Avg. Dist. to Rail [m]	3.7	2.3	3.1	2.6	1.0				
Avg. Stride Freq. [Hz]	2.5	2.5	2.5	2.4	2.3				
Avg. Stride Length [m]	5.8	7.7	7.5	7.4	7.1				

RACING





Report Created: Tue 27 February 2024 16:15 GMT+10

[] Ranking at each section and finish

-:--- No data available at this section

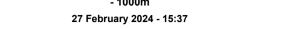
NA No data available



Page 4/10

Horse/Jockey Name	Rivalon
Final Rank	4
Fastest Section Time (Section)	0:10.38 (800m)
Top Speed [km/h] (Section)	72.4 (800m)
Race State	Finished

Race 5: LADBROKE IT! QTIS Three-Year-Old Maiden Handicap - 1000m



ADL

Page 5/10

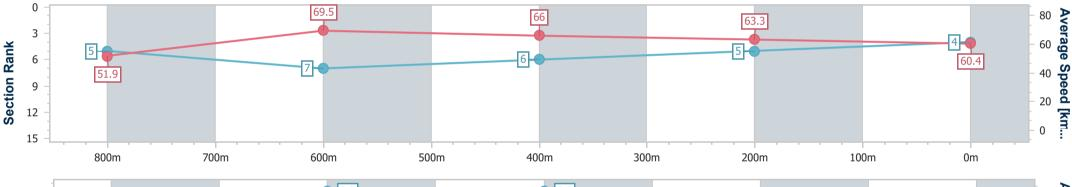
TRIPLESDATA

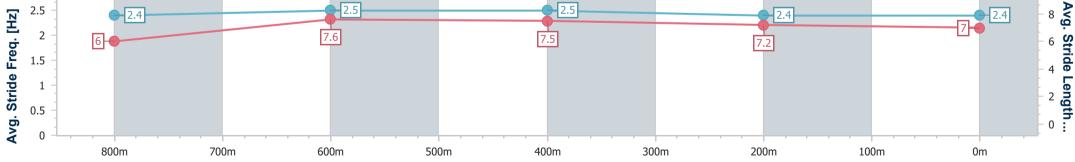
Track Rating: Soft 6, Weather: Overcast, Rail Position: +5.5m 1000m-W/Post, +2m Remainder

data processed by

Section	Overall	800m	600m	400m	200m				
Section Times	0:57.88 [4] (0:13.86)	0:44.02 [5] (0:10.38)	0:33.64 [7] (0:10.53)	0:23.11 [6] (0:11.20)	0:11.91 [5] (0:11.91)				
Average Speed [km/h]	51.9	69.5	66.0	63.3	60.4				
Top Speed [km/h]	71.6	72.4	67.7	64.3	62.5				
Avg. Dist. to Rail [m]	2.1	2.4	7.5	6.8	3.1				
Avg. Stride Freq. [Hz]	2.4	2.5	2.5	2.4	2.4				
Avg. Stride Length [m]	6.0	7.6	7.5	7.2	7.0				

RACING





Report Created: Tue 27 February 2024 16:15 GMT+10

[] Ranking at each section and finish

-:--- No data available at this section

NA No data available

Horse/Joo
Final Ran
Fastest S
Top Spee
Race Stat

orse/Jockey Name	Grovers Prediction
nal Rank	5
estest Section Time (Section)	0:10.14 (800m)
op Speed [km/h] (Section)	73.9 (Overall)
ace State	Finished

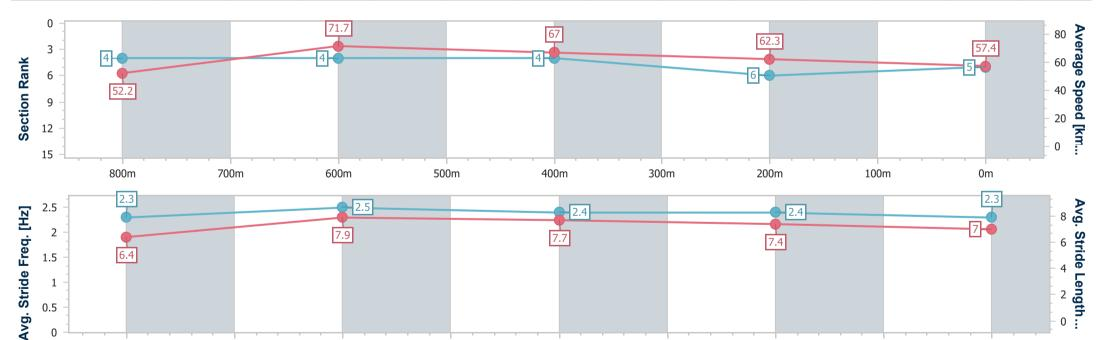
Race 5: LADBROKE IT! QTIS Three-Year-Old Maiden Handicap - 1000m

ADL

27 February 2024 - 15:37 Track Rating: Soft 6, Weather: Overcast, Rail Position: +5.5m 1000m-W/Post, +2m Remainder

Section	Overall	800m	600m	400m	200m				
Section Times	0:58.71 [5] (0:13.84)	0:44.87 [4] (0:10.14)	0:34.73 [4] (0:10.67)	0:24.06 [4] (0:11.47)	0:12.59 [6] (0:12.59)				
Average Speed [km/h]	52.2	71.7	67.0	62.3	57.4				
Top Speed [km/h]	73.9	73.4	71.1	65.9	59.4				
Avg. Dist. to Rail [m]	6.2	3.4	1.9	1.9	0.8				
Avg. Stride Freq. [Hz]	2.3	2.5	2.4	2.4	2.3				
Avg. Stride Length [m]	6.4	7.9	7.7	7.4	7.0				

RACING



400m

300m

200m

100m

data processed by

0m

TRIPLESDATA

Page 6/10

Report Created: Tue 27 February 2024 16:15 GMT+10

700m

600m

500m

[] Ranking at each section and finish

800m

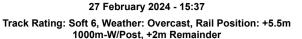
-:--- No data available at this section

NA No data available

1	

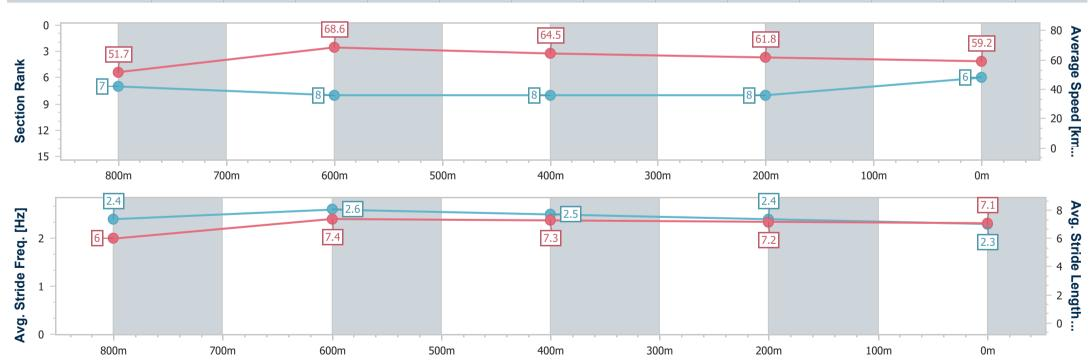
Horse/Jockey Name	Yanit
Final Rank	6
Fastest Section Time (Section)	0:10.44 (800m)
Top Speed [km/h] (Section)	70.7 (Overall)
Race State	Finished

Race 5: LADBROKE IT! QTIS Three-Year-Old Maiden Handicap - 1000m



Section Overall 800m 600m 400m 200m 0:45.14 [7] Section Times 0:59.04 [6] 0:12.16 [8] 0:34.70 [8] 0:23.76 [8] (0:13.90) (0:10.44) (0:10.94) (0:11.60) (0:12.16) Average Speed [km/h] 51.7 59.2 68.6 64.5 61.8 70.7 63.8 Top Speed [km/h] 70.4 66.8 61.5 Avg. Dist. to Rail [m] 2.0 1.4 3.8 1.9 3.1 Avg. Stride Freq. [Hz] 2.6 2.5 2.4 2.3 2.4 Avg. Stride Length [m] 6.0 7.4 7.3 7.2 7.1

RACING



Report Created: Tue 27 February 2024 16:15 GMT+10

[] Ranking at each section and finish

-:--- No data available at this section

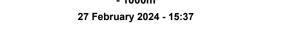
NA No data available



Page 7/10

Horse/Jockey Name	Naheightkay
Final Rank	7
Fastest Section Time (Section)	0:10.55 (800m)
Top Speed [km/h] (Section)	69.6 (800m)
Race State	Finished

Race 5: LADBROKE IT! QTIS Three-Year-Old Maiden Handicap - 1000m



ADV

Page 8/10

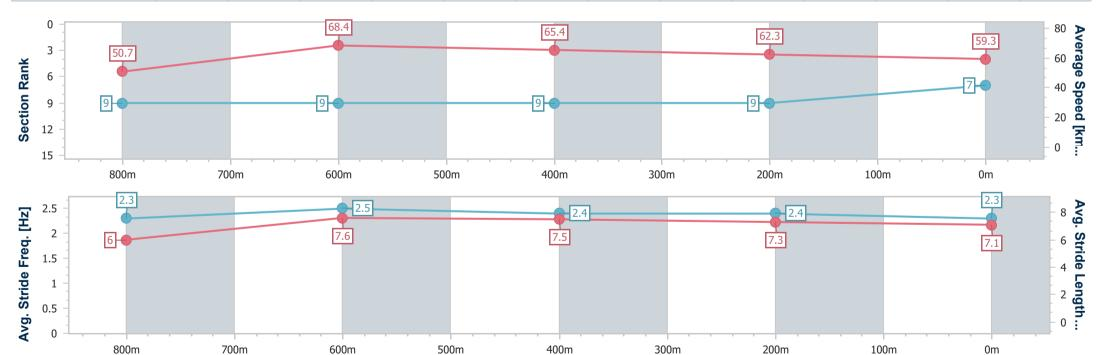
TRIPLESDATA

Track Rating: Soft 6, Weather: Overcast, Rail Position: +5.5m 1000m-W/Post, +2m Remainder

data processed by

Section	Overall	800m	600m	400m	200m				
Section Times	0:59.31 [7] (0:14.23)	0:45.08 [9] (0:10.55)	0:34.53 [9] (0:10.94)	0:23.59 [9] (0:11.47)	0:12.12 [9] (0:12.12)				
Average Speed [km/h]	50.7	68.4	65.4	62.3	59.3				
Top Speed [km/h]	69.4	69.6	67.6	63.4	61.2				
Avg. Dist. to Rail [m]	3.1	1.8	1.9	1.7	0.7				
Avg. Stride Freq. [Hz]	2.3	2.5	2.4	2.4	2.3				
Avg. Stride Length [m]	6.0	7.6	7.5	7.3	7.1				

RACING



Report Created: Tue 27 February 2024 16:15 GMT+10

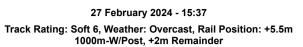
[] Ranking at each section and finish

-:--- No data available at this section

NA No data available

Horse/Jockey Name	Ting A Ling
Final Rank	8
Fastest Section Time (Section)	0:10.14 (800m)
Top Speed [km/h] (Section)	70.1 (800m)
Race State	Finished

Race 5: LADBROKE IT! QTIS Three-Year-Old Maiden Handicap - 1000m



ADV

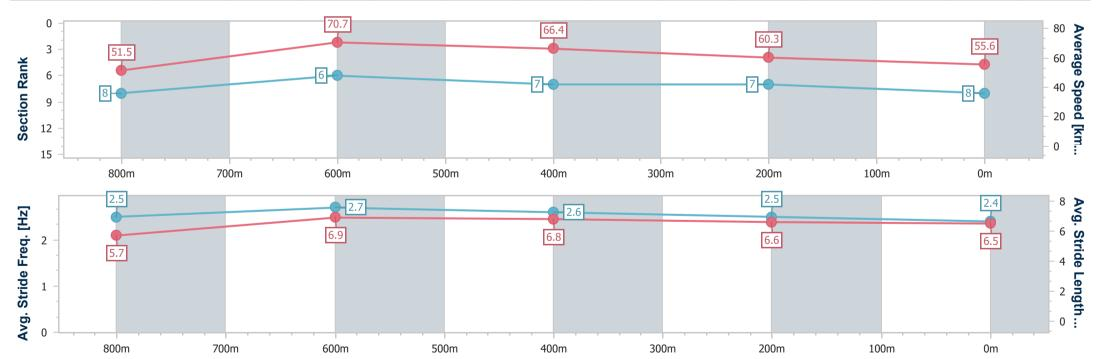
Page 9/10

TRIPLESDATA

data processed by

Section	Overall	800m	600m	400m	200m				
Section Times	0:59.66 [8] (0:14.03)	0:45.63 [8] (0:10.14)	0:35.49 [6] (0:10.68)	0:24.81 [7] (0:11.83)	0:12.98 [7] (0:12.98)				
Average Speed [km/h]	51.5	70.7	66.4	60.3	55.6				
Top Speed [km/h]	69.3	70.1	67.4	63.6	58.3				
Avg. Dist. to Rail [m]	1.7	1.5	3.4	2.1	1.5				
Avg. Stride Freq. [Hz]	2.5	2.7	2.6	2.5	2.4				
Avg. Stride Length [m]	5.7	6.9	6.8	6.6	6.5				

RACING



Report Created: Tue 27 February 2024 16:15 GMT+10

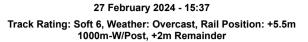
Ranking at each section and finish []

No data available at this section $\{a_i^*\}_{i=1,\dots,n-1}$

No data available NA

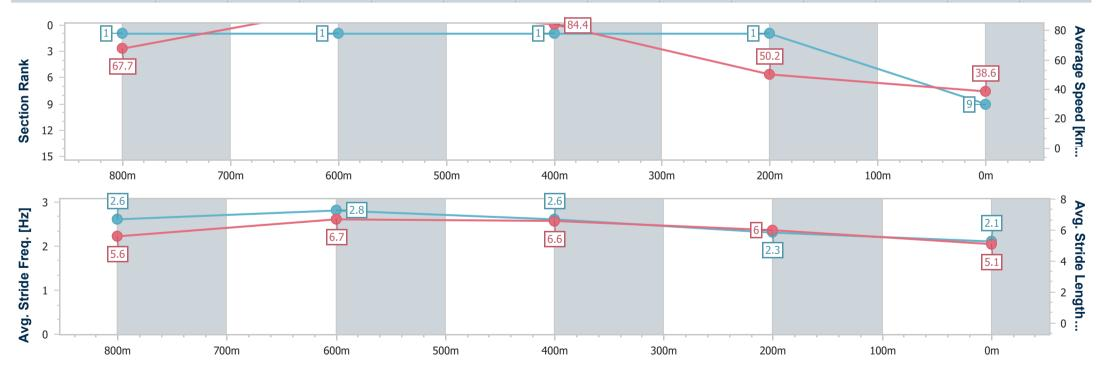
Horse/Jockey Name	Eartha
Final Rank	9
Fastest Section Time (Section)	0:07.68 (800m)
Top Speed [km/h] (Section)	70.5 (800m)
Race State	Finished

Race 5: LADBROKE IT! QTIS Three-Year-Old Maiden Handicap - 1000m



Section	Overall	800m	600m	400m	200m				
Section Times	0:59.73 [9] (0:10.62)	0:49.11 [1] (0:07.68)	0:41.43 [1] (0:08.53)	0:32.90 [1] (0:14.26)	0:18.64 [1] (0:18.64)				
Average Speed [km/h]	67.7	95.2	84.4	50.2	38.6				
Top Speed [km/h]	70.4	70.5	65.1	57.9	44.6				
Avg. Dist. to Rail [m]	5.0	3.5	1.1	1.3	1.5				
Avg. Stride Freq. [Hz]	2.6	2.8	2.6	2.3	2.1				
Avg. Stride Length [m]	5.6	6.7	6.6	6.0	5.1				

RACING



Report Created: Tue 27 February 2024 16:15 GMT+10

[] Ranking at each section and finish

-:--- No data available at this section

NA No data available



Page 10/10