

Race 6: MAGIC MILLIONS 11-12 MARCH BENCHMARK 70 Handicap - 1350m

28 February 2024 - 16:03



Track Rating: Good 3, Weather: Fine, Rail Position: +7m Entire

Section Field	on Times	\$				Overall 1:20.79 (0:11.10)	1200m 1:09.69 (0:11.48)	1000m 0:58.21 (0:12.16)	800m 0:46.05 (0:12.17)	600m 0:33.88 (0:11.54)	400m 0:22.34 (0:10.89)	Last 600m 0:33.88	
Rank	TAE	B Horse/Jockey	Barrier	Top Speed [km/h]	Fastest Section								Distance Travelled [m]
1	8	IVERSON	8	68.2	0:10.85	1:20.79 [1]	1:09.10 [8]	0:57.09 [9]	0:44.93 [10]	0:33.14 [9]	0:21.85 [7]	0:33.14	
		Michael Rodd		400m	400m	(0:11.69)	(0:12.01)	(0:12.16)	(0:11.79)	(0:11.29)	(0:10.85)		
2	4	BANDIT	7	66.6	0:10.89	1:20.89 [2]	1:09.79 [1]	0:58.31 [1]	0:46.15 [1]	0:33.98 [1]	0:22.44 [1]	0:33.98	-7
		Yvette Lewis		400m	400m	(0:11.10)	(0:11.48)	(0:12.16)	(0:12.17)	(0:11.54)	(0:10.89)		
3	6	REGAL EDITION	4	68.3	0:10.77	1:21.01 [3]	1:09.37 [7]	0:57.46 [8]	0:45.31 [8]	0:33.46 [7]	0:21.99 [10]	0:33.46	+1
		Angela Jones		400m	400m	(0:11.64)	(0:11.91)	(0:12.15)	(0:11.85)	(0:11.47)	(0:10.77)		
4	9	SELLING SUNSET	5	68.3	0:10.85	1:21.03 [4]	1:09.13 [9]	0:57.20 [10]	0:45.31 [9]	0:33.35 [10]	0:22.02 [9]	0:33.35	-5
		Casey Waddell		400m	400m	(0:11.90)	(0:11.93)	(0:11.89)	(0:11.96)	(0:11.33)	(0:10.85)		
5	3	THIS'LLBETHEONE	1	66.3	0:11.00	1:21.05 [5]	1:09.84 [2]	0:58.24 [2]	0:46.11 [2]	0:34.02 [2]	0:22.56 [2]	0:34.02	-4
		James Orman		400m	400m	(0:11.21)	(0:11.60)	(0:12.13)	(0:12.09)	(0:11.46)	(0:11.00)		
6	2	TIP OF THE SPEAR	11	66.8	0:10.96	1:21.15 [6]	1:09.79 [4]	0:58.02 [4]	0:45.88 [5]	0:34.00 [3]	0:22.57 [3]	0:34.00	+2
		Ryan Maloney		400m	400m	(0:11.36)	(0:11.77)	(0:12.14)	(0:11.88)	(0:11.43)	(0:10.96)		
7	11	VALLEY'S SISTER	2	66.2	0:11.02	1:21.23 [7]	1:09.65 [5]	0:58.07 [5]	0:46.09 [3]	0:34.05 [4]	0:22.52 [4]	0:34.05	-6
		Melea Castle		400m	400m	(0:11.58)	(0:11.58)	(0:11.98)	(0:12.04)	(0:11.53)	(0:11.02)		
8	7	TIME TO TESTIFY	6	67.6	0:10.93	1:21.31 [8]	1:09.96 [3]	0:58.23 [3]	0:46.15 [4]	0:34.04 [5]	0:22.49 [5]	0:34.04	-2
		Mark Du Plessis		400m	400m	(0:11.35)	(0:11.73)	(0:12.08)	(0:12.11)	(0:11.55)	(0:10.93)		
9	10	QUADRI	12	67.0	0:10.99	1:21.32 [9]	1:09.41 [10]	0:57.94 [7]	0:45.89 [7]	0:33.77 [8]	0:22.38 [8]	0:33.77	-6
		Kyle Wilson-Taylor		400m	400m	(0:11.91)	(0:11.47)	(0:12.05)	(0:12.12)	(0:11.39)	(0:10.99)		
10	1	OUTBACK ACTION	3	68.0	0:10.83	1:21.33 [10]	1:09.74 [6]	0:58.02 [6]	0:45.94 [6]	0:33.88 [6]	0:22.46 [6]	0:33.88	-2
		Bailey Wheeler		400m	400m	(0:11.59)	(0:11.72)	(0:12.08)	(0:12.06)	(0:11.42)	(0:10.83)		

Scratched: Naval Trader (#5), Just Jacky (#12)

Report Created: Wed 28 February 2024 17:39 GMT (Note: Timing is based on position data)

[] Ranking at each section and finish
-:---- No data available at this section

No data available

NA

SCN Saddle cloth number

DNF Did not finishDNT Did not track



Page 1/12



Race 6: MAGIC MILLIONS 11-12 MARCH BENCHMARK 70 Handicap - 1350m

28 February 2024 - 16:03



Track Rating: Good 3, Weather: Fine, Rail Position: +7m Entire

Section	200m	Last 600m
Field Times	0:11.45	0:33.88
	(0:11.45)	

						(0111111)			
Rank	TAB	Horse/Jockey	Barrier	Top Speed [km/h]	Fastest Section		Margin		Distance Travelled [m]
1	8	IVERSON	8	68.2	0:10.85	0:11.00 [7]	1:20.79	0:33.14	
		Michael Rodd		400m	400m	(0:11.00)			
2	4	BANDIT	7	66.6	0:10.89	0:11.55 [1]	0.59L	0:33.98	-7
		Yvette Lewis		400m	400m	(0:11.55)			
3	6	REGAL EDITION	4	68.3	0:10.77	0:11.22 [8]	1.29L	0:33.46	+1
		Angela Jones		400m	400m	(0:11.22)			
4	9	SELLING SUNSET	5	68.3	0:10.85	0:11.17 [9]	1.4L	0:33.35	-5
		Casey Waddell		400m	400m	(0:11.17)			
5	3	THIS'LLBETHEONE	1	66.3	0:11.00	0:11.56 [2]	1.49L	0:34.02	-4
		James Orman		400m	400m	(0:11.56)			
6	2	TIP OF THE SPEAR	11	66.8	0:10.96	0:11.61 [3]	2.11L	0:34.00	+2
		Ryan Maloney		400m	400m	(0:11.61)			
7	11	VALLEY'S SISTER	2	66.2	0:11.02	0:11.50 [5]	2.56L	0:34.05	-6
		Melea Castle		400m	400m	(0:11.50)			
8	7	TIME TO TESTIFY	6	67.6	0:10.93	0:11.56 [6]	3.06L	0:34.04	-2
		Mark Du Plessis		400m	400m	(0:11.56)			
9	10	QUADRI	12	67.0	0:10.99	0:11.39 [10]	3.11L	0:33.77	-6
		Kyle Wilson-Taylor		400m	400m	(0:11.39)			
10	1	OUTBACK ACTION	3	68.0	0:10.83	0:11.63 [4]	3.12L	0:33.88	-2
		Bailey Wheeler		400m	400m	(0:11.63)			

Scratched: Naval Trader (#5), Just Jacky (#12)

Report Created: Wed 28 February 2024 17:39 GMT (Note: Timing is based on position data)

[] Ranking at each section and finish .:-..- No data available at this section

NA

No data available at this se

SCN Saddle cloth number
DNF Did not finish
DNT Did not track

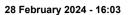




Horse/Jockey Name	Iverson
Final Rank	1
Fastest Section Time (Section)	0:10.85 (400m)
Top Speed [km/h] (Section)	68.2 (400m)
Race State	Finished



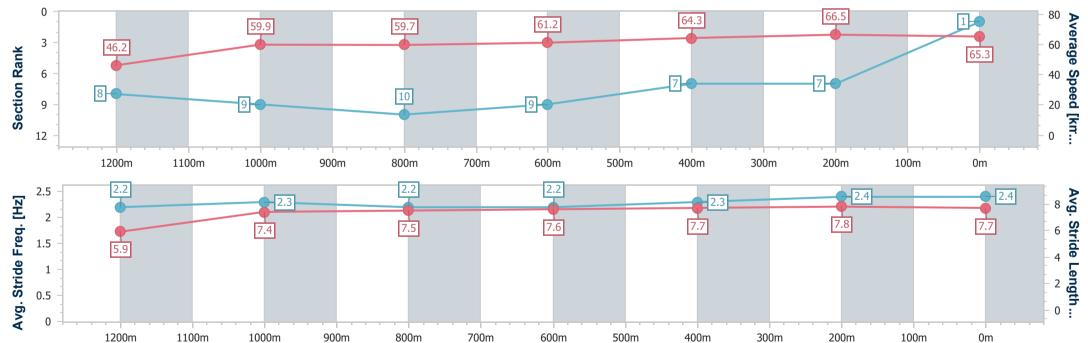
Race 6: MAGIC MILLIONS 11-12 MARCH BENCHMARK 70 Handicap - 1350m



Track Rating: Good 3, Weather: Fine, Rail Position: +7m Entire



Section	Overall	1200m	1000m	800m	600m	400m	200m			
Section Times	1:20.79 [1] (0:11.69)	1:09.10 [8] (0:12.01)	0:57.09 [9] (0:12.16)	0:44.93 [10] (0:11.79)	0:33.14 [9] (0:11.29)	0:21.85 [7] (0:10.85)	0:11.00 [7] (0:11.00)			
Average Speed [km/h]	46.2	59.9	59.7	61.2	64.3	66.5	65.3			
Top Speed [km/h]	60.2	61.5	60.6	64.7	65.0	68.2	67.6			
Avg. Dist. to Rail [m]	6.6	2.8	1.9	1.0	1.1	2.0	4.1			
Avg. Stride Freq. [Hz]	2.2	2.3	2.2	2.2	2.3	2.4	2.4			
Avg. Stride Length [m]	5.9	7.4	7.5	7.6	7.7	7.8	7.7			



Report Created: Wed 28 February 2024 17:39 GMT+10

[] Ranking at each section and finish

-:--- No data available at this section

NA No data available



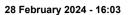
Page 3/12



Horse/Jockey Name	Bandit							
Final Rank	2							
Fastest Section Time (Section)	0:10.89 (400m)							
Top Speed [km/h] (Section)	66.6 (400m)							
Race State	Finished							



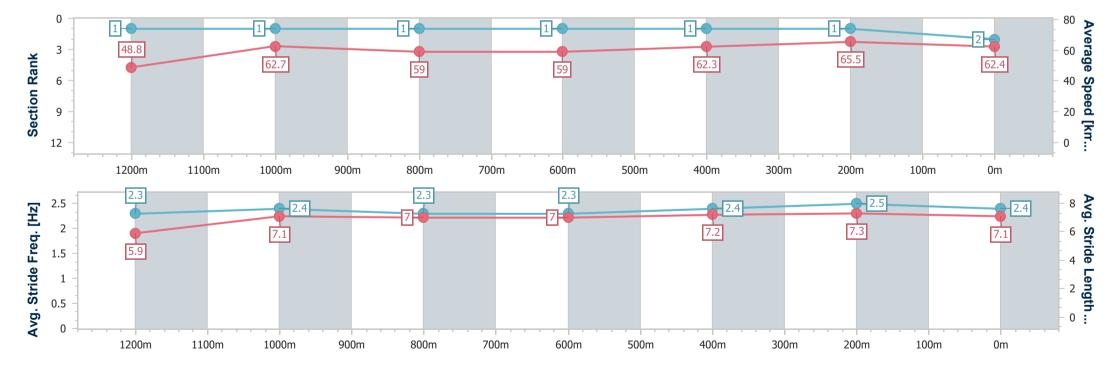
Race 6: MAGIC MILLIONS 11-12 MARCH BENCHMARK 70 Handicap - 1350m



Track Rating: Good 3, Weather: Fine, Rail Position: +7m Entire



Section	Overall	1200m	1000m	800m	600m	400m	200m
Section Times	1:20.89 [2] (0:11.10)	1:09.79 [1] (0:11.48)	0:58.31 [1] (0:12.16)	0:46.15 [1] (0:12.17)	0:33.98 [1] (0:11.54)	0:22.44 [1] (0:10.89)	0:11.55 [1] (0:11.55)
Average Speed [km/h]	48.8	62.7	59.0	59.0	62.3	65.5	62.4
Top Speed [km/h]	63.5	63.5	61.9	61.6	65.6	66.6	64.7
Avg. Dist. to Rail [m]	5.0	0.4	0.5	0.7	1.0	2.6	2.3
Avg. Stride Freq. [Hz]	2.3	2.4	2.3	2.3	2.4	2.5	2.4
Avg. Stride Length [m]	5.9	7.1	7.0	7.0	7.2	7.3	7.1



Report Created: Wed 28 February 2024 17:39 GMT+10

[] Ranking at each section and finish

-:--- No data available at this section

NA No data available



Page 4/12



Horse/Jockey Name	Regal Edition
Final Rank	3
Fastest Section Time (Section)	0:10.77 (400m)
Top Speed [km/h] (Section)	68.3 (400m)
Race State	Finished



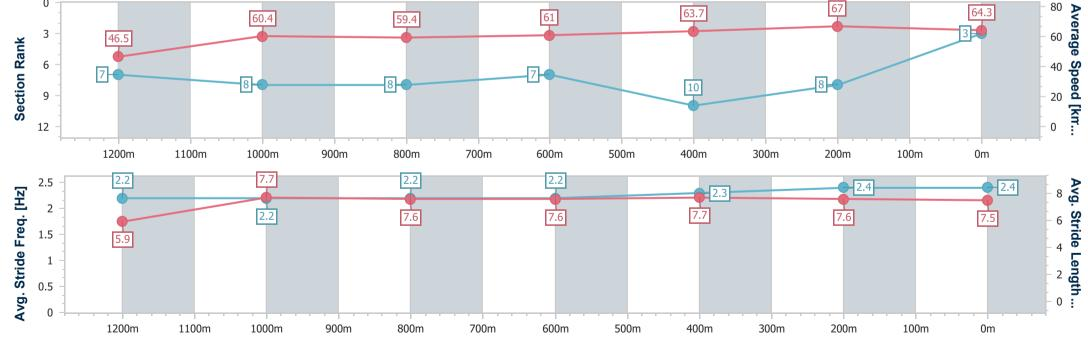
Race 6: MAGIC MILLIONS 11-12 MARCH BENCHMARK 70 Handicap - 1350m

28 February 2024 - 16:03

Track Rating: Good 3, Weather: Fine, Rail Position: +7m Entire



Section	Overall	1200m	1000m	800m	600m	400m	200m			
Section Times	1:21.01 [3] (0:11.64)	1:09.37 [7] (0:11.91)	0:57.46 [8] (0:12.15)	0:45.31 [8] (0:11.85)	0:33.46 [7] (0:11.47)	0:21.99 [10] (0:10.77)	0:11.22 [8] (0:11.22)			
Average Speed [km/h]	46.5	60.4	59.4	61.0	63.7	67.0	64.3			
Top Speed [km/h]	61.2	60.9	60.8	64.7	64.7	68.3	67.4			
Avg. Dist. to Rail [m]	3.7	1.6	0.9	0.9	2.1	3.5	4.8			
Avg. Stride Freq. [Hz]	2.2	2.2	2.2	2.2	2.3	2.4	2.4			
Avg. Stride Length [m]	5.9	7.7	7.6	7.6	7.7	7.6	7.5			



Report Created: Wed 28 February 2024 17:39 GMT+10

[] Ranking at each section and finish

-:--- No data available at this section

NA No data available



Page 5/12



Horse/Jockey Name	Selling Sunset
Final Rank	4
Fastest Section Time (Section)	0:10.85 (400m)
Top Speed [km/h] (Section)	68.3 (400m)
Race State	Finished



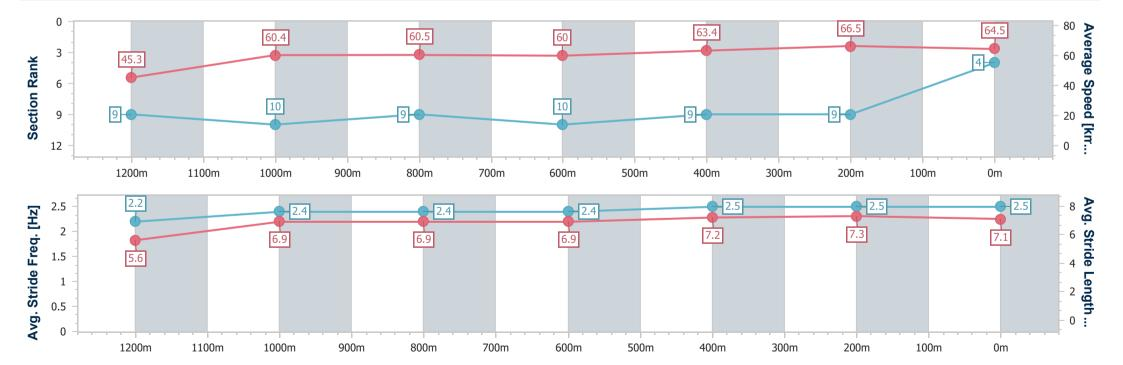
Race 6: MAGIC MILLIONS 11-12 MARCH BENCHMARK 70 Handicap - 1350m

28 February 2024 - 16:03

Track Rating: Good 3, Weather: Fine, Rail Position: +7m Entire



Section	Overall	1200m	1000m	800m	600m	400m	200m			
Section Times	1:21.03 [4] (0:11.90)	1:09.13 [9] (0:11.93)	0:57.20 [10] (0:11.89)	0:45.31 [9] (0:11.96)	0:33.35 [10] (0:11.33)	0:22.02 [9] (0:10.85)	0:11.17 [9] (0:11.17)			
Average Speed [km/h]	45.3	60.4	60.5	60.0	63.4	66.5	64.5			
Top Speed [km/h]	58.5	62.1	62.2	61.9	65.2	68.3	66.3			
Avg. Dist. to Rail [m]	3.6	0.5	0.3	0.6	0.6	1.4	3.4			
Avg. Stride Freq. [Hz]	2.2	2.4	2.4	2.4	2.5	2.5	2.5			
Avg. Stride Length [m]	5.6	6.9	6.9	6.9	7.2	7.3	7.1			



Report Created: Wed 28 February 2024 17:39 GMT+10

[] Ranking at each section and finish

-:--- No data available at this section

NA No data available



Page 6/12



Horse/Jockey Name	This'llbetheone
Final Rank	5
Fastest Section Time (Section)	0:11.00 (400m)
Top Speed [km/h] (Section)	66.3 (400m)
Race State	Finished



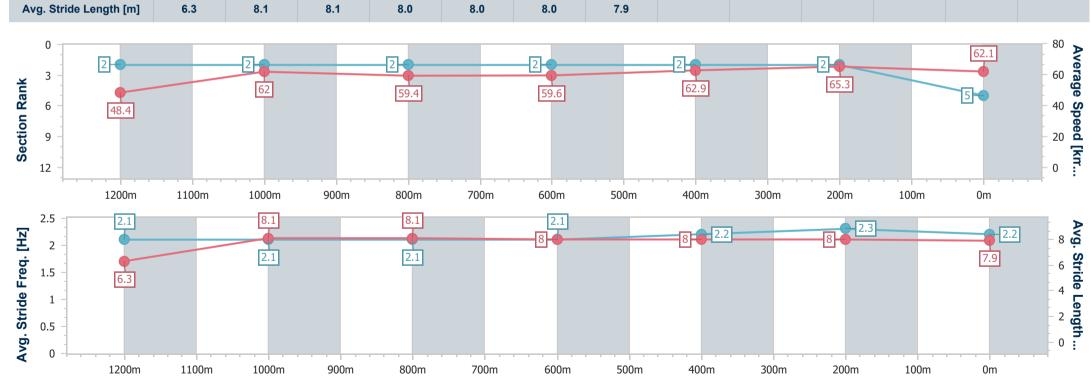
Race 6: MAGIC MILLIONS 11-12 MARCH BENCHMARK 70 Handicap - 1350m

28 February 2024 - 16:03

Track Rating: Good 3, Weather: Fine, Rail Position: +7m Entire



Section	Overall	1200m	1000m	800m	600m	400m	200m		
Section Times	1:21.05 [5] (0:11.21)	1:09.84 [2] (0:11.60)	0:58.24 [2] (0:12.13)	0:46.11 [2] (0:12.09)	0:34.02 [2] (0:11.46)	0:22.56 [2] (0:11.00)	0:11.56 [2] (0:11.56)		
Average Speed [km/h]	48.4	62.0	59.4	59.6	62.9	65.3	62.1		
Top Speed [km/h]	62.7	62.8	61.1	61.1	64.0	66.3	64.9		
Avg. Dist. to Rail [m]	1.7	0.8	1.1	0.3	0.5	0.8	0.2		
Avg. Stride Freq. [Hz]	2.1	2.1	2.1	2.1	2.2	2.3	2.2		
Avg. Stride Length [m]	6.3	8.1	8.1	8.0	8.0	8.0	7.9		



Report Created: Wed 28 February 2024 17:39 GMT+10

[] Ranking at each section and finish

-:--- No data available at this section

NA No data available



Page 7/12



Horse/Jockey Name	Tip Of The Spear
Final Rank	6
Fastest Section Time (Section)	0:10.96 (400m)
Top Speed [km/h] (Section)	66.8 (400m)
Race State	Finished



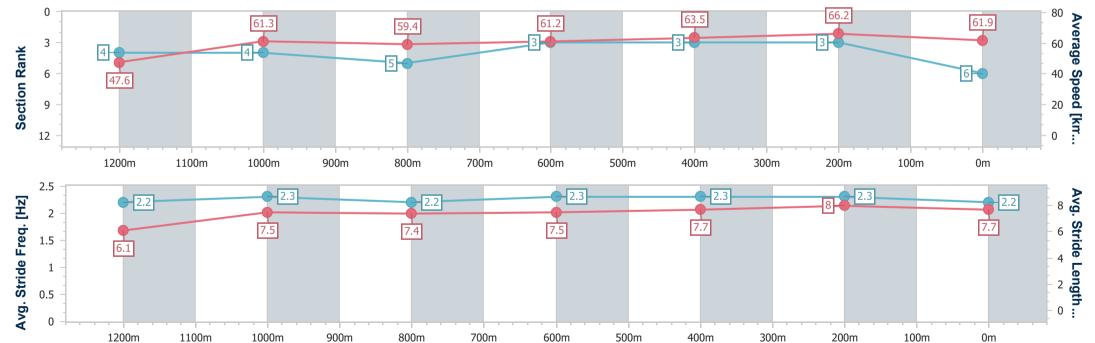
Race 6: MAGIC MILLIONS 11-12 MARCH BENCHMARK 70 Handicap - 1350m

28 February 2024 - 16:03

Track Rating: Good 3, Weather: Fine, Rail Position: +7m Entire



Section	Overall	1200m	1000m	800m	600m	400m	200m	
Section Times	1:21.15 [6] (0:11.36)	1:09.79 [4] (0:11.77)	0:58.02 [4] (0:12.14)	0:45.88 [5] (0:11.88)	0:34.00 [3] (0:11.43)	0:22.57 [3] (0:10.96)	0:11.61 [3] (0:11.61)	
Average Speed [km/h]	47.6	61.3	59.4	61.2	63.5	66.2	61.9	
Top Speed [km/h]	62.7	62.1	60.7	64.4	65.3	66.8	64.6	
Avg. Dist. to Rail [m]	6.2	2.3	2.0	1.7	1.9	2.2	2.0	
Avg. Stride Freq. [Hz]	2.2	2.3	2.2	2.3	2.3	2.3	2.2	
Avg. Stride Length [m]	6.1	7.5	7.4	7.5	7.7	8.0	7.7	



Report Created: Wed 28 February 2024 17:39 GMT+10

[] Ranking at each section and finish

-:--- No data available at this section

NA No data available



Page 8/12



Horse/Jockey Name	Valley's Sister
Final Rank	7
Fastest Section Time (Section)	0:11.02 (400m)
Top Speed [km/h] (Section)	66.2 (400m)
Race State	Finished



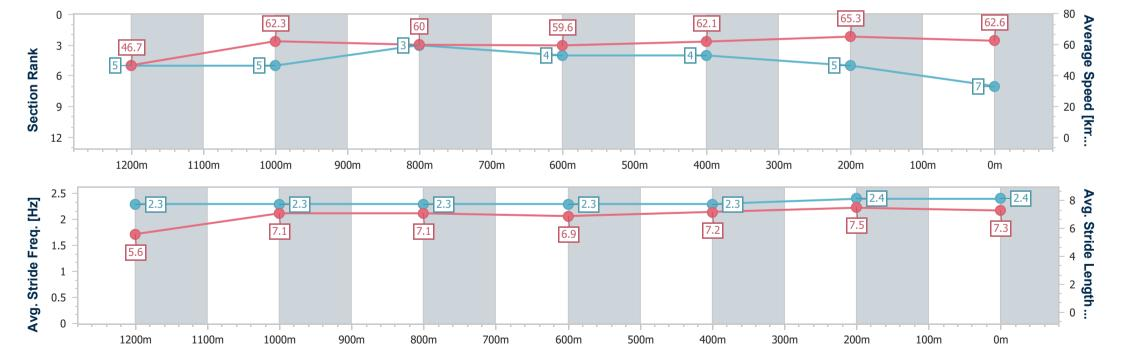
Race 6: MAGIC MILLIONS 11-12 MARCH BENCHMARK 70 Handicap - 1350m

28 February 2024 - 16:03

Track Rating: Good 3, Weather: Fine, Rail Position: +7m Entire



	Section	Overall	1200m	1000m	800m	600m	400m	200m		
	Section Times	1:21.23 [7] (0:11.58)	1:09.65 [5] (0:11.58)	0:58.07 [5] (0:11.98)	0:46.09 [3] (0:12.04)	0:34.05 [4] (0:11.53)	0:22.52 [4] (0:11.02)	0:11.50 [5] (0:11.50)		
A۱	verage Speed [km/h]	46.7	62.3	60.0	59.6	62.1	65.3	62.6		
	Top Speed [km/h]	61.8	63.0	61.3	61.3	64.4	66.2	64.9		
Α	vg. Dist. to Rail [m]	2.6	0.3	0.2	0.4	0.8	1.6	1.8		
A	vg. Stride Freq. [Hz]	2.3	2.3	2.3	2.3	2.3	2.4	2.4		
Av	g. Stride Length [m]	5.6	7.1	7.1	6.9	7.2	7.5	7.3		



Report Created: Wed 28 February 2024 17:39 GMT+10

[] Ranking at each section and finish

-:--- No data available at this section

NA No data available



Page 9/12



Horse/Jockey Name	Time To Testify
Final Rank	8
Fastest Section Time (Section)	0:10.93 (400m)
Top Speed [km/h] (Section)	67.6 (400m)
Pace State	Finished



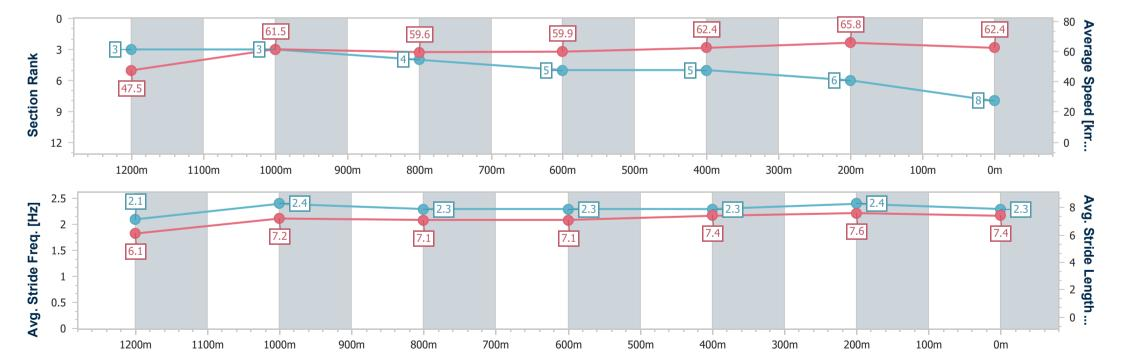
Race 6: MAGIC MILLIONS 11-12 MARCH BENCHMARK 70 Handicap - 1350m

28 February 2024 - 16:03

Track Rating: Good 3, Weather: Fine, Rail Position: +7m Entire



Section	Overall	1200m	1000m	800m	600m	400m	200m			
Section Times	1:21.31 [8] (0:11.35)	1:09.96 [3] (0:11.73)	0:58.23 [3] (0:12.08)	0:46.15 [4] (0:12.11)	0:34.04 [5] (0:11.55)	0:22.49 [5] (0:10.93)	0:11.56 [6] (0:11.56)			
Average Speed [km/h]	47.5	61.5	59.6	59.9	62.4	65.8	62.4			
Top Speed [km/h]	61.1	62.3	61.1	61.9	64.1	67.6	64.9			
Avg. Dist. to Rail [m]	4.5	1.3	0.9	0.7	0.3	1.3	0.5			
Avg. Stride Freq. [Hz]	2.1	2.4	2.3	2.3	2.3	2.4	2.3			
Avg. Stride Length [m]	6.1	7.2	7.1	7.1	7.4	7.6	7.4			



Report Created: Wed 28 February 2024 17:39 GMT+10

[] Ranking at each section and finish

-:--- No data available at this section

NA No data available



Page 10/12



Horse/Jockey Name	Quadri
Final Rank	9
Fastest Section Time (Section)	0:10.99 (400m)
Top Speed [km/h] (Section)	67.0 (400m)
Pace State	Finished



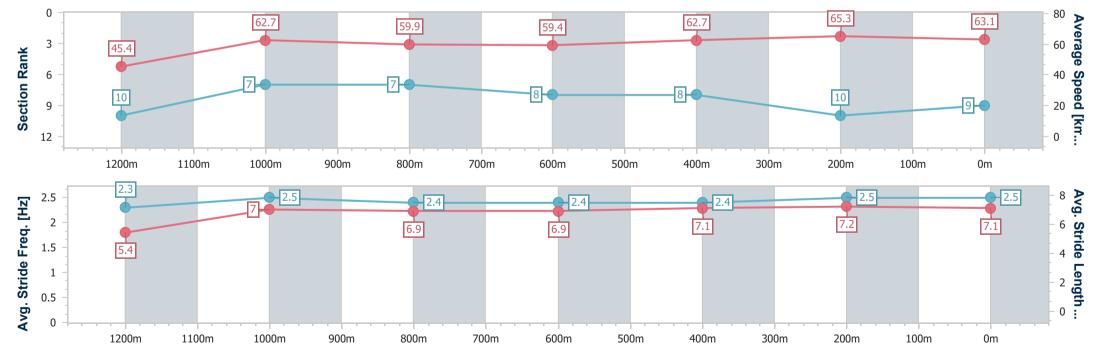
Race 6: MAGIC MILLIONS 11-12 MARCH BENCHMARK 70 Handicap - 1350m

28 February 2024 - 16:03

Track Rating: Good 3, Weather: Fine, Rail Position: +7m Entire



Section	Overall	1200m	1000m	800m	600m	400m	200m			
Section Times	1:21.32 [9] (0:11.91)	1:09.41 [10] (0:11.47)	0:57.94 [7] (0:12.05)	0:45.89 [7] (0:12.12)	0:33.77 [8] (0:11.39)	0:22.38 [8] (0:10.99)	0:11.39 [10] (0:11.39)			
Average Speed [km/h]	45.4	62.7	59.9	59.4	62.7	65.3	63.1			
Top Speed [km/h]	64.0	63.5	61.8	61.4	63.9	67.0	66.2			
Avg. Dist. to Rail [m]	5.3	0.5	0.7	0.7	1.7	2.6	2.5			
Avg. Stride Freq. [Hz]	2.3	2.5	2.4	2.4	2.4	2.5	2.5			
Avg. Stride Length [m]	5.4	7.0	6.9	6.9	7.1	7.2	7.1			



Report Created: Wed 28 February 2024 17:39 GMT+10

[] Ranking at each section and finish

-:--- No data available at this section

NA No data available





Horse/Jockey Name Outback Action Final Rank 10 Fastest Section Time (Section) 0:10.83 (400m) Top Speed [km/h] (Section) 68.0 (400m) Race State Finished



Doomben QLD Professional

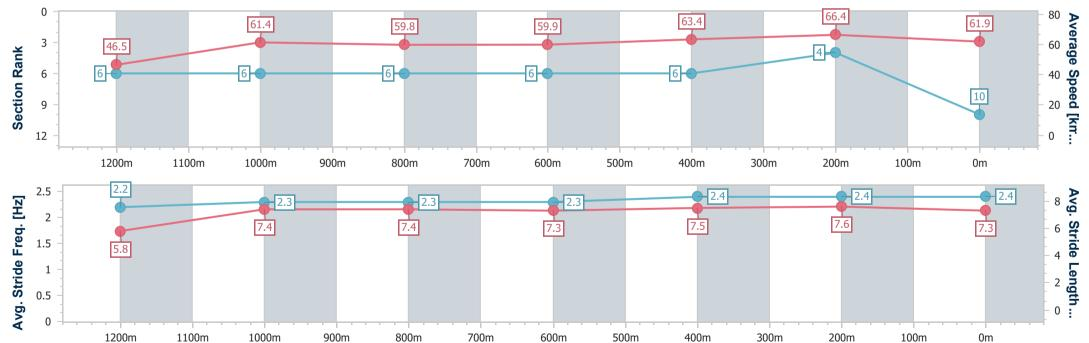
Race 6: MAGIC MILLIONS 11-12 MARCH BENCHMARK 70 Handicap - 1350m

28 February 2024 - 16:03

Track Rating: Good 3, Weather: Fine, Rail Position: +7m Entire



Section	Overall	1200m	1000m	800m	600m	400m	200m
Section Times	1:21.33 [10] (0:11.59)	1:09.74 [6] (0:11.72)	0:58.02 [6] (0:12.08)	0:45.94 [6] (0:12.06)	0:33.88 [6] (0:11.42)	0:22.46 [6] (0:10.83)	0:11.63 [4] (0:11.63)
Average Speed [km/h]	46.5	61.4	59.8	59.9	63.4	66.4	61.9
Top Speed [km/h]	61.0	63.2	61.4	63.7	65.5	68.0	64.9
Avg. Dist. to Rail [m]	2.5	0.6	0.6	0.5	1.4	2.3	3.7
Avg. Stride Freq. [Hz]	2.2	2.3	2.3	2.3	2.4	2.4	2.4
Avg. Stride Length [m]	5.8	7.4	7.4	7.3	7.5	7.6	7.3



Report Created: Wed 28 February 2024 17:39 GMT+10

[] Ranking at each section and finish

-:--- No data available at this section

NA No data available



Page 12/12