

Race 3: KENNARDS HIRE BENCHMARK 62 Handicap - 1400m



01 March 2024 - 19:00

Track Rating: Synthetic, Weather: Fine, Rail Position: True

Section Field		;				Overall 1:25.52 (0:13.89)	1200m 1:11.63 (0:11.63)	1000m 1:00.00 (0:11.87)	800m 0:48.13 (0:12.14)	600m 0:35.99 (0:11.76)	400m 0:24.23 (0:11.65)	Last 600m 0:35.99	
Rank	TAB	Horse/Jockey	Barrier	Top Speed [km/h]	Fastest Section								Distance Travelled [m]
1	6	BAMBALAM	2	64.5	0:11.36	1:25.52 [1]	1:11.17 [5]	0:59.81 [3]	0:48.05 [3]	0:35.89 [3]	0:24.23 [1]	0:35.89	
		Shania Willis		1200m	1200m	(0:14.35)	(0:11.36)	(0:11.76)	(0:12.16)	(0:11.66)	(0:11.65)		
2	3	ENTERPRISE LASSIE	1	63.2	0:11.63	1:25.59 [2]	1:11.70 [1]	1:00.07 [1]	0:48.20 [1]	0:36.06 [1]	0:24.25 [2]	0:36.06	+1
		Robbie Dolan		Overall	1200m	(0:13.89)	(0:11.63)	(0:11.87)	(0:12.14)	(0:11.81)	(0:11.73)		
3	5	SISTA ELENORE	4	64.2	0:11.58	1:25.93 [3]	1:11.62 [4]	1:00.04 [5]	0:48.16 [5]	0:35.96 [5]	0:24.14 [5]	0:35.96	+2
		Jake Bayliss		1200m	1200m	(0:14.31)	(0:11.58)	(0:11.88)	(0:12.20)	(0:11.82)	(0:11.68)		
4	1	GENTLE PRINCE	3	64.0	0:11.51	1:26.17 [4]	1:12.02 [2]	1:00.51 [2]	0:48.70 [2]	0:36.57 [2]	0:24.66 [3]	0:36.57	+4
		Yvette Lewis		1200m	1200m	(0:14.15)	(0:11.51)	(0:11.81)	(0:12.13)	(0:11.91)	(0:11.92)		
5	4	PRETTY LITTLE LASS	6	63.7	0:11.57	1:26.26 [5]	1:11.98 [3]	1:00.41 [4]	0:48.57 [4]	0:36.46 [4]	0:24.51 [4]	0:36.46	+7
		Sean Cormack		1200m	1200m	(0:14.28)	(0:11.57)	(0:11.84)	(0:12.11)	(0:11.95)	(0:11.79)		
6	2	UNLIKELYOCCURRENCE	5	64.4	0:11.42	1:27.50 [6]	1:12.74 [6]	1:01.32 [6]	0:49.56 [6]	0:37.48 [6]	0:25.49 [6]	0:37.48	+3
		Emily Lang		Overall	1200m	(0:14.76)	(0:11.42)	(0:11.76)	(0:12.08)	(0:11.99)	(0:12.00)		

Report Created: Fri 1 March 2024 19:34 GMT+10

[] Ranking at each section and finish .:-..- No data available at this section

No data available

NA

SCN Saddle cloth number
DNF Did not finish
DNT Did not track

(Note: Timing is based on position data)





Race 3: KENNARDS HIRE BENCHMARK 62 Handicap - 1400m



01 March 2024 - 19:00

Track Rating: Synthetic, Weather: Fine, Rail Position: True

 Section
 200m
 Last 600m

 Field Times
 0:12.58 (0:12.58)
 0:35.99

Rank	TAE	B Horse/Jockey	Barrier	Top Speed [km/h]	Fastest Section		Margin			Distance Travelled [m]
1	6	BAMBALAM	2	64.5	0:11.36	0:12.58 [1]	1:25.52		0:35.89	
		Shania Willis		1200m	1200m	(0:12.58)				
2	3	ENTERPRISE LASSIE	1	63.2	0:11.63	0:12.52 [2]	0.3L		0:36.06	+1
		Robbie Dolan		Overall	1200m	(0:12.52)				
3	5	SISTA ELENORE	4	64.2	0:11.58	0:12.46 [4]	2.3L		0:35.96	+2
		Jake Bayliss		1200m	1200m	(0:12.46)				
4	1	GENTLE PRINCE	3	64.0	0:11.51	0:12.74 [3]	3.6L		0:36.57	+4
		Yvette Lewis		1200m	1200m	(0:12.74)				
5	4	PRETTY LITTLE LASS	6	63.7	0:11.57	0:12.72 [5]	4L		0:36.46	+7
		Sean Cormack		1200m	1200m	(0:12.72)				
6	2	UNLIKELYOCCURRENCE	5	64.4	0:11.42	0:13.49 [6]	11.3L		0:37.48	+3
		Emily Lang		Overall	1200m	(0:13.49)				

Report Created: Fri 1 March 2024 19:34 GMT+10 (Note: Timing is based on position data)

[] Ranking at each section and finish:---- No data available at this sectionNo data available

SCN Saddle cloth number
DNF Did not finish
DNT Did not track





Horse/Jockey Name	Bambalam
Final Rank	1
Fastest Section Time (Section)	0:11.36 (1200m)
Top Speed [km/h] (Section)	64.5 (1200m)
Race State	Finished



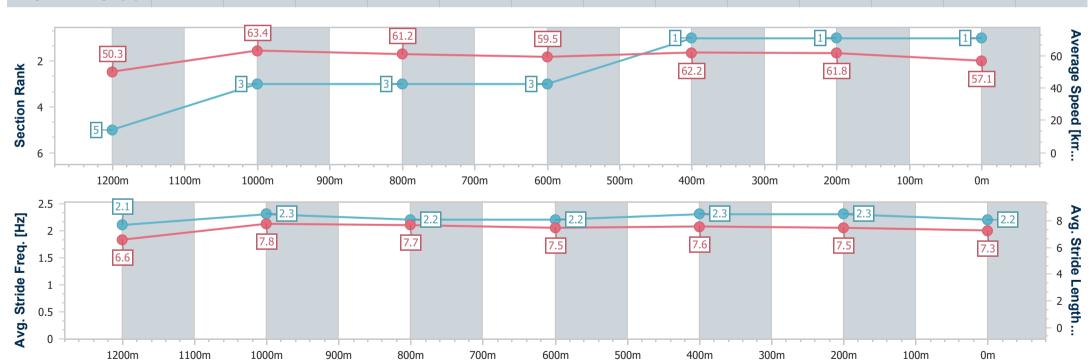
Race 3: KENNARDS HIRE BENCHMARK 62 Handicap - 1400m



01 March 2024 - 19:00

Track Rating: Synthetic, Weather: Fine, Rail Position: True

Section	Overall	1200m	1000m	800m	600m	400m	200m
Section Times	1:25.52 [1] (0:14.35)	1:11.17 [5] (0:11.36)	0:59.81 [3] (0:11.76)	0:48.05 [3] (0:12.16)	0:35.89 [3] (0:11.66)	0:24.23 [1] (0:11.65)	0:12.58 [1] (0:12.58)
Average Speed [km/h]	50.3	63.4	61.2	59.5	62.2	61.8	57.1
Top Speed [km/h]	63.8	64.5	62.1	61.0	63.2	62.7	60.7
Avg. Dist. to Rail [m]	3.4	0.3	0.5	1.0	0.5	1.1	0.8
Avg. Stride Freq. [Hz]	2.1	2.3	2.2	2.2	2.3	2.3	2.2
Avg. Stride Length [m]	6.6	7.8	7.7	7.5	7.6	7.5	7.3



Report Created: Fri 1 March 2024 19:34 GMT+10

[] Ranking at each section and finish

-:--- No data available at this section

NA No data available





Horse/Jockey Name Enterprise Lassie Final Rank 2 Fastest Section Time (Section) 0:11.63 (1200m) Top Speed [km/h] (Section) 63.2 (Overall) Race State Finished



Sunshine Coast Poly Track QLD Professional

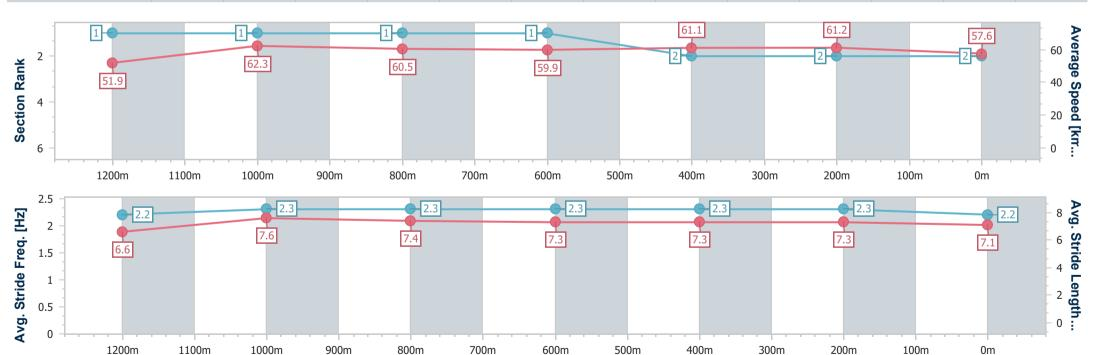
Race 3: KENNARDS HIRE BENCHMARK 62 Handicap - 1400m



01 March 2024 - 19:00

Track Rating: Synthetic, Weather: Fine, Rail Position: True

Section	Overall	1200m	1000m	800m	600m	400m	200m
Section Times	1:25.59 [2] (0:13.89)	1:11.70 [1] (0:11.63)	1:00.07 [1] (0:11.87)	0:48.20 [1] (0:12.14)	0:36.06 [1] (0:11.81)	0:24.25 [2] (0:11.73)	0:12.52 [2] (0:12.52)
Average Speed [km/h]	51.9	62.3	60.5	59.9	61.1	61.2	57.6
Top Speed [km/h]	63.2	63.2	61.6	60.6	61.8	62.5	61.0
Avg. Dist. to Rail [m]	3.1	1.9	1.7	1.2	0.3	1.2	1.0
Avg. Stride Freq. [Hz]	2.2	2.3	2.3	2.3	2.3	2.3	2.2
Avg. Stride Length [m]	6.6	7.6	7.4	7.3	7.3	7.3	7.1



Report Created: Fri 1 March 2024 19:34 GMT+10

[] Ranking at each section and finish

-:--- No data available at this section

NA No data available



Page 4/8



Horse/Jockey Name Sista Elenore Final Rank 3 Fastest Section Time (Section) Top Speed [km/h] (Section) 64.2 (1200m) Race State Finished



Sunshine Coast Poly Track QLD Professional

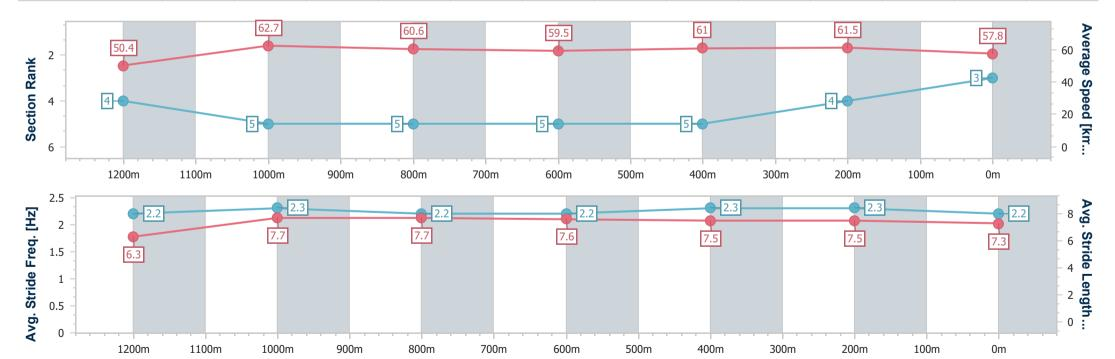
Race 3: KENNARDS HIRE BENCHMARK 62 Handicap - 1400m



01 March 2024 - 19:00

Track Rating: Synthetic, Weather: Fine, Rail Position: True

Section	Overall	1200m	1000m	800m	600m	400m	200m
Section Times	1:25.93 [3] (0:14.31)	1:11.62 [4] (0:11.58)	1:00.04 [5] (0:11.88)	0:48.16 [5] (0:12.20)	0:35.96 [5] (0:11.82)	0:24.14 [5] (0:11.68)	0:12.46 [4] (0:12.46)
Average Speed [km/h]	50.4	62.7	60.6	59.5	61.0	61.5	57.8
Top Speed [km/h]	63.5	64.2	61.6	60.5	61.8	62.5	59.9
Avg. Dist. to Rail [m]	3.8	2.7	2.7	1.4	0.2	0.3	0.6
Avg. Stride Freq. [Hz]	2.2	2.3	2.2	2.2	2.3	2.3	2.2
Avg. Stride Length [m]	6.3	7.7	7.7	7.6	7.5	7.5	7.3



Report Created: Fri 1 March 2024 19:34 GMT+10

No data available at this section

[] Ranking at each section and finish

NA No data available

-0----





Horse/Jockey Name	Gentle Prince
Final Rank	4
Fastest Section Time (Section)	0:11.51 (1200m)
Top Speed [km/h] (Section)	64.0 (1200m)
Race State	Finished



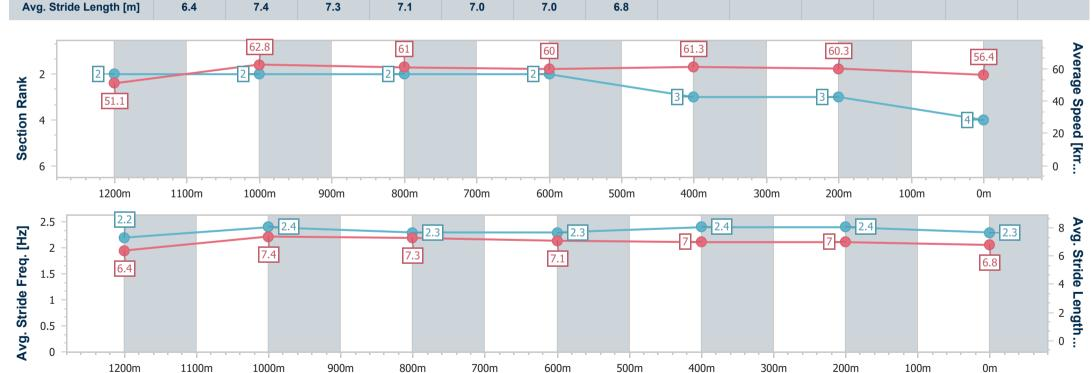
Race 3: KENNARDS HIRE BENCHMARK 62 Handicap - 1400m



01 March 2024 - 19:00

Track Rating: Synthetic, Weather: Fine, Rail Position: True

Section	Overall	1200m	1000m	800m	600m	400m	200m
Section Times	1:26.17 [4] (0:14.15)	1:12.02 [2] (0:11.51)	1:00.51 [2] (0:11.81)	0:48.70 [2] (0:12.13)	0:36.57 [2] (0:11.91)	0:24.66 [3] (0:11.92)	0:12.74 [3] (0:12.74)
Average Speed [km/h]	51.1	62.8	61.0	60.0	61.3	60.3	56.4
Top Speed [km/h]	63.7	64.0	62.1	60.9	62.7	61.7	60.0
Avg. Dist. to Rail [m]	4.6	1.7	1.9	1.6	2.0	3.6	3.6
Avg. Stride Freq. [Hz]	2.2	2.4	2.3	2.3	2.4	2.4	2.3
Avg. Stride Length [m]	6.4	7.4	7.3	7.1	7.0	7.0	6.8



Report Created: Fri 1 March 2024 19:34 GMT+10

[] Ranking at each section and finish

-:--- No data available at this section

NA No data available





Horse/Jockey Name	Pretty Little Lass
Final Rank	5
Fastest Section Time (Section)	0:11.57 (1200m)
Top Speed [km/h] (Section)	63.7 (1200m)
Race State	Finished



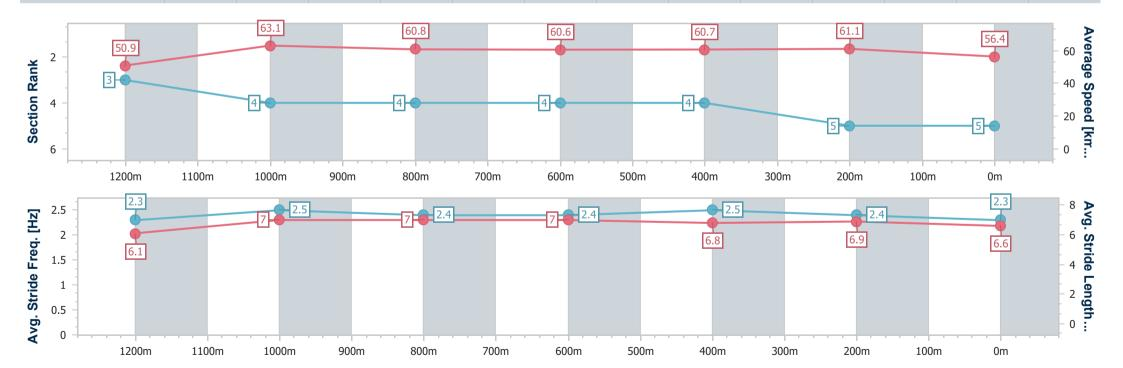
Race 3: KENNARDS HIRE BENCHMARK 62 Handicap - 1400m



01 March 2024 - 19:00

Track Rating: Synthetic, Weather: Fine, Rail Position: True

Section	Overall	1200m	1000m	800m	600m	400m	200m
Section Times	1:26.26 [5] (0:14.28)	1:11.98 [3] (0:11.57)	1:00.41 [4] (0:11.84)	0:48.57 [4] (0:12.11)	0:36.46 [4] (0:11.95)	0:24.51 [4] (0:11.79)	0:12.72 [5] (0:12.72)
Average Speed [km/h]	50.9	63.1	60.8	60.6	60.7	61.1	56.4
Top Speed [km/h]	63.3	63.7	63.2	61.3	61.8	62.6	59.3
Avg. Dist. to Rail [m]	9.8	5.1	3.6	2.6	1.3	2.7	2.7
Avg. Stride Freq. [Hz]	2.3	2.5	2.4	2.4	2.5	2.4	2.3
Avg. Stride Length [m]	6.1	7.0	7.0	7.0	6.8	6.9	6.6



Report Created: Fri 1 March 2024 19:34 GMT+10

[] Ranking at each section and finish

-:--- No data available at this section

NA No data available





Horse/Jockey Name	Unlikelyoccurrence
Final Rank	6
Fastest Section Time (Section)	0:11.42 (1200m)
Top Speed [km/h] (Section)	64.4 (Overall)
Race State	Finished



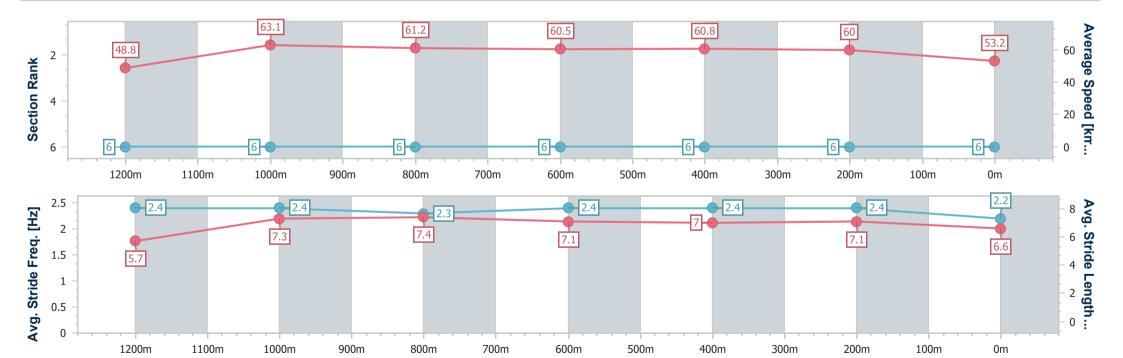
Race 3: KENNARDS HIRE BENCHMARK 62 Handicap - 1400m



01 March 2024 - 19:00

Track Rating: Synthetic, Weather: Fine, Rail Position: True

Section	Overall	1200m	1000m	800m	600m	400m	200m
Section Times	1:27.50 [6] (0:14.76)	1:12.74 [6] (0:11.42)	1:01.32 [6] (0:11.76)	0:49.56 [6] (0:12.08)	0:37.48 [6] (0:11.99)	0:25.49 [6] (0:12.00)	0:13.49 [6] (0:13.49)
Average Speed [km/h]	48.8	63.1	61.2	60.5	60.8	60.0	53.2
Top Speed [km/h]	64.4	64.3	61.9	61.5	61.8	60.9	58.7
Avg. Dist. to Rail [m]	4.2	0.9	0.7	1.9	2.0	2.8	1.6
Avg. Stride Freq. [Hz]	2.4	2.4	2.3	2.4	2.4	2.4	2.2
Avg. Stride Length [m]	5.7	7.3	7.4	7.1	7.0	7.1	6.6



Report Created: Fri 1 March 2024 19:34 GMT+10

[] Ranking at each section and finish

-:--- No data available at this section

NA No data available



Page 8/8