

Race 1: STRADBROKE SEASON ON SALE NOW QTIS Two-Year-Old

Handicap - 1300m 02 March 2024 - 12:14



Track Rating: Good 4, Weather: Fine, Rail Position: +7m Entire

Sectio Field T		5				Overall 1:17.87 (0:07.75)	1200m 1:10.12 (0:11.02)	1000m 0:59.10 (0:11.54)	800m 0:47.56 (0:12.02)	600m 0:35.54 (0:11.95)	400m 0:23.59 (0:11.50)	Last 600m 0:35.54	
Rank	TAB	Horse/Jockey	Barrier	Top Speed [km/h]	Fastest Section								Distance Travelled [m]
1	3	CAN'T RECALL ONE	3	66.9	0:08.57	1:17.87 [1]	1:09.30 [7]	0:58.14 [7]	0:46.46 [7]	0:34.80 [7]	0:23.02 [7]	0:34.80	
		Robbie Dolan		400m	Overall	(0:08.57)	(0:11.16)	(0:11.68)	(0:11.66)	(0:11.78)	(0:10.93)		
2	5	WOWZINO	5	66.2	0:08.07	1:18.09 [2]	1:10.02 [6]	0:58.85 [6]	0:47.19 [6]	0:35.24 [6]	0:23.38 [5]	0:35.24	+5
		Ryan Maloney		1200m	Overall	(0:08.07)	(0:11.17)	(0:11.66)	(0:11.95)	(0:11.86)	(0:11.28)		
3	7	MISHANI REACTOR	7	67.6	0:07.95	1:18.27 [3]	1:10.32 [5]	0:59.28 [3]	0:47.70 [3]	0:35.77 [3]	0:23.74 [4]	0:35.77	-5
		Samantha Collett		1200m	Overall	(0:07.95)	(0:11.04)	(0:11.58)	(0:11.93)	(0:12.03)	(0:11.48)		
4	1	ENTERPRISE DEFENCE	1	65.9	0:07.93	1:18.31 [4]	1:10.38 [4]	0:59.17 [5]	0:47.43 [5]	0:35.55 [5]	0:23.59 [6]	0:35.55	-1
		James Orman		1200m	Overall	(0:07.93)	(0:11.21)	(0:11.74)	(0:11.88)	(0:11.96)	(0:11.31)		
5	2	APPELLANT	2	66.3	0:07.89	1:18.33 [5]	1:10.44 [3]	0:59.25 [4]	0:47.65 [4]	0:35.79 [4]	0:23.90 [2]	0:35.79	+0
		Damien Thornton		1200m	Overall	(0:07.89)	(0:11.19)	(0:11.60)	(0:11.86)	(0:11.89)	(0:11.41)		
6	4	FOOLSAY	4	67.0	0:07.76	1:18.75 [6]	1:10.99 [2]	0:59.90 [2]	0:48.33 [2]	0:36.29 [2]	0:24.26 [3]	0:36.29	+3
		Dan McGillivray		1200m	Overall	(0:07.76)	(0:11.09)	(0:11.57)	(0:12.04)	(0:12.03)	(0:11.64)		
7	6	SIDLED	6	67.2	0:07.75	1:19.44 [7]	1:11.69 [1]	1:00.67 [1]	0:49.13 [1]	0:37.11 [1]	0:25.16 [1]	0:37.11	+0
		Jim Byrne		1200m	Overall	(0:07.75)	(0:11.02)	(0:11.54)	(0:12.02)	(0:11.95)	(0:11.73)		

Report Created: Sat 2 March 2024 12:34 GMT+10 (Note: Timing is based on position data)

[] Ranki

NA

Ranking at each section and finish No data available at this section No data available SCN Saddle cloth number
DNF Did not finish

DNF Did not finishDNT Did not track





Race 1: STRADBROKE SEASON ON SALE NOW QTIS Two-Year-Old Handicap - 1300m

02 March 2024 - 12:14



Track Rating: Good 4, Weather: Fine, Rail Position: +7m Entire

 Section
 200m
 Last 600m

 Field Times
 0:12.09 (0:12.09)
 0:35.54

Rank	TAB	Horse/Jockey	Barrier	Top Speed [km/h]	Fastest Section		Margin			Distance Travelled [m]
1	3	CAN'T RECALL ONE	3	66.9	0:08.57	0:12.09 [1]	1:17.87	0::	34.80	
		Robbie Dolan		400m	Overall	(0:12.09)				
2	5	WOWZINO	5	66.2	0:08.07	0:12.10 [3]	1.3L	0:	35.24	+5
		Ryan Maloney		1200m	Overall	(0:12.10)				
3	7	MISHANI REACTOR	7	67.6	0:07.95	0:12.26 [5]	2.34L	0:3	35.77	-5
		Samantha Collett		1200m	Overall	(0:12.26)				
4	1	ENTERPRISE DEFENCE	1	65.9	0:07.93	0:12.28 [6]	2.56L	0:	35.55	-1
		James Orman		1200m	Overall	(0:12.28)				
5	2	APPELLANT	2	66.3	0:07.89	0:12.49 [2]	2.67L	0:3	35.79	+0
		Damien Thornton		1200m	Overall	(0:12.49)				
6	4	FOOLSAY	4	67.0	0:07.76	0:12.62 [7]	5.14L	0:3	36.29	+3
		Dan McGillivray		1200m	Overall	(0:12.62)				
7	6	SIDLED	6	67.2	0:07.75	0:13.43 [4]	9.24L	0::	37.11	+0
		Jim Byrne		1200m	Overall	(0:13.43)				

Report Created: Sat 2 March 2024 12:34 GMT+10 (Note: Timing is based on position data)

[] Ranking at each section and finish:---- No data available at this sectionNA No data available

SCN Saddle cloth number
DNF Did not finish
DNT Did not track





Horse/Jockey Name	Can't Recall One
Final Rank	1
Fastest Section Time (Section)	0:08.57 (Overall)
Top Speed [km/h] (Section)	66.9 (400m)
Race State	Finished



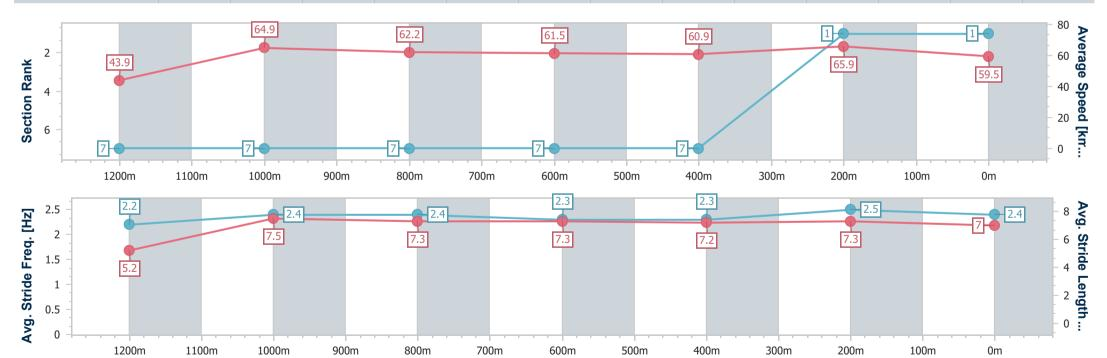
Race 1: STRADBROKE SEASON ON SALE NOW QTIS Two-Year -Old Handicap - 1300m

02 March 2024 - 12:14



Track Rating: Good 4, Weather: Fine, Rail Position: +7m Entire

Section	Overall	1200m	1000m	800m	600m	400m	200m			
Section Times	1:17.87 [1] (0:08.57)	1:09.30 [7] (0:11.16)	0:58.14 [7] (0:11.68)	0:46.46 [7] (0:11.66)	0:34.80 [7] (0:11.78)	0:23.02 [7] (0:10.93)	0:12.09 [1] (0:12.09)			
Average Speed [km/h]	43.9	64.9	62.2	61.5	60.9	65.9	59.5			
Top Speed [km/h]	62.3	66.2	63.8	63.3	64.7	66.9	64.1			
Avg. Dist. to Rail [m]	25.4	8.3	2.2	1.5	1.1	4.0	3.9			
Avg. Stride Freq. [Hz]	2.2	2.4	2.4	2.3	2.3	2.5	2.4			
Avg. Stride Length [m]	5.2	7.5	7.3	7.3	7.2	7.3	7.0			



Report Created: Sat 2 March 2024 12:34 GMT+10

[] Ranking at each section and finish

-:--- No data available at this section **NA** No data available





Horse/Jockey Name Wowzino Final Rank 2 Fastest Section Time (Section) 0:08.07 (Overall) Top Speed [km/h] (Section) 66.2 (1200m) Race State Finished



Eagle Farm QLD Professional

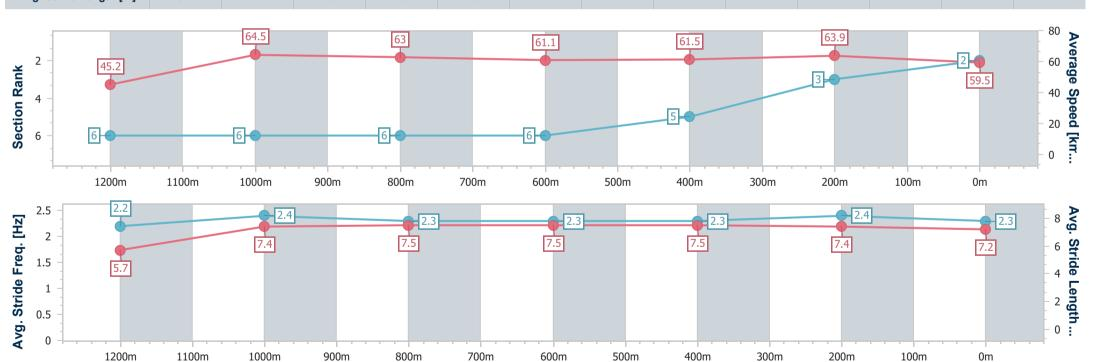
Race 1: STRADBROKE SEASON ON SALE NOW QTIS Two-Year -Old Handicap - 1300m

02 March 2024 - 12:14



Track Rating: Good 4, Weather: Fine, Rail Position: +7m Entire

Section	Overall	1200m	1000m	800m	600m	400m	200m			
Section Times	1:18.09 [2] (0:08.07)	1:10.02 [6] (0:11.17)	0:58.85 [6] (0:11.66)	0:47.19 [6] (0:11.95)	0:35.24 [6] (0:11.86)	0:23.38 [5] (0:11.28)	0:12.10 [3] (0:12.10)			
Average Speed [km/h]	45.2	64.5	63.0	61.1	61.5	63.9	59.5			
Top Speed [km/h]	62.2	66.2	63.7	62.2	63.4	65.0	61.7			
Avg. Dist. to Rail [m]	9.7	3.4	3.7	3.4	2.9	4.0	4.8			
Avg. Stride Freq. [Hz]	2.2	2.4	2.3	2.3	2.3	2.4	2.3			
Avg. Stride Length [m]	5.7	7.4	7.5	7.5	7.5	7.4	7.2			



Report Created: Sat 2 March 2024 12:34 GMT+10

[] Ranking at each section and finish

-:--- No data available at this section

NA No data available



Page 4/9



Horse/Jockey Name Mishani Reactor Final Rank 3 Fastest Section Time (Section) 0:07.95 (Overall) Top Speed [km/h] (Section) 67.6 (1200m) Race State Finished



Eagle Farm QLD Professional

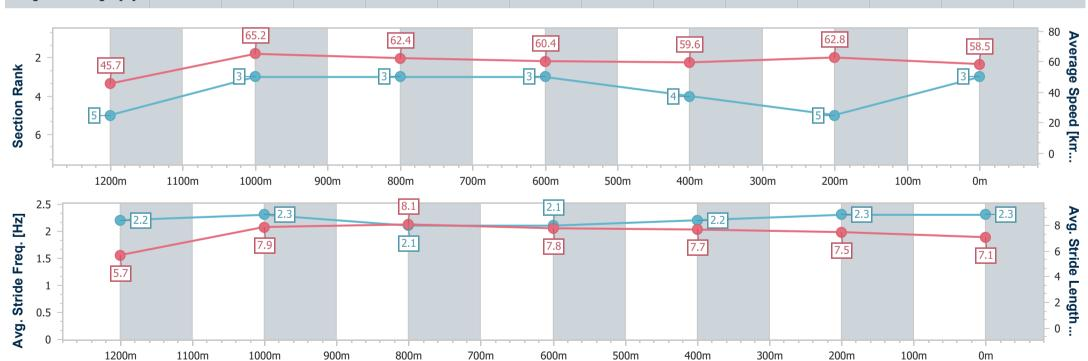
Race 1: STRADBROKE SEASON ON SALE NOW QTIS Two-Year -Old Handicap - 1300m

02 March 2024 - 12:14



Track Rating: Good 4, Weather: Fine, Rail Position: +7m Entire

Section	Overall	1200m	1000m	800m	600m	400m	200m	
Section Times	1:18.27 [3] (0:07.95)	1:10.32 [5] (0:11.04)	0:59.28 [3] (0:11.58)	0:47.70 [3] (0:11.93)	0:35.77 [3] (0:12.03)	0:23.74 [4] (0:11.48)	0:12.26 [5] (0:12.26)	
Average Speed [km/h]	45.7	65.2	62.4	60.4	59.6	62.8	58.5	
Top Speed [km/h]	63.8	67.6	63.4	61.4	61.5	63.8	61.9	
Avg. Dist. to Rail [m]	9.9	2.2	0.7	0.2	1.0	0.2	0.5	
Avg. Stride Freq. [Hz]	2.2	2.3	2.1	2.1	2.2	2.3	2.3	
Avg. Stride Length [m]	5.7	7.9	8.1	7.8	7.7	7.5	7.1	



Report Created: Sat 2 March 2024 12:34 GMT+10

[] Ranking at each section and finish

-:--- No data available at this section **NA** No data available





Horse/Jockey Name Enterprise Defence Final Rank 4 Fastest Section Time (Section) 0:07.93 (Overall) Top Speed [km/h] (Section) 65.9 (1200m) Race State Finished



Eagle Farm QLD Professional

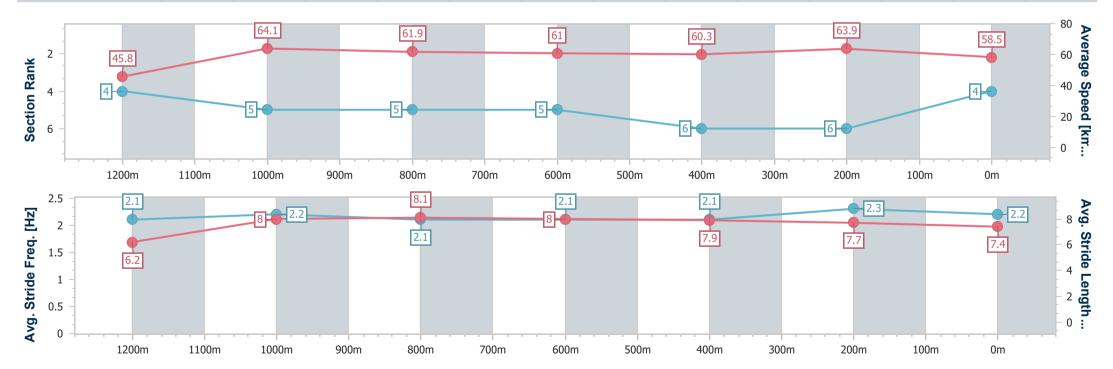
Race 1: STRADBROKE SEASON ON SALE NOW QTIS Two-Year -Old Handicap - 1300m

02 March 2024 - 12:14



Track Rating: Good 4, Weather: Fine, Rail Position: +7m Entire

Section	Overall	1200m	1000m	800m	600m	400m	200m			
Section Times	1:18.31 [4] (0:07.93)	1:10.38 [4] (0:11.21)	0:59.17 [5] (0:11.74)	0:47.43 [5] (0:11.88)	0:35.55 [5] (0:11.96)	0:23.59 [6] (0:11.31)	0:12.28 [6] (0:12.28)			
Average Speed [km/h]	45.8	64.1	61.9	61.0	60.3	63.9	58.5			
Top Speed [km/h]	63.9	65.9	62.7	62.4	63.6	65.4	61.7			
Avg. Dist. to Rail [m]	7.6	1.4	1.7	1.2	0.7	3.1	3.7			
Avg. Stride Freq. [Hz]	2.1	2.2	2.1	2.1	2.1	2.3	2.2			
Avg. Stride Length [m]	6.2	8.0	8.1	8.0	7.9	7.7	7.4			



Report Created: Sat 2 March 2024 12:34 GMT+10

[] Ranking at each section and finish

-:--- No data available at this section

No data available

NA





Horse/Jockey Name Final Rank Fastest Section Time (Section) Top Speed [km/h] (Section) Race State Appellant 5 0:07.89 (Overall) 66.3 (1200m) Finished



Eagle Farm QLD Professional

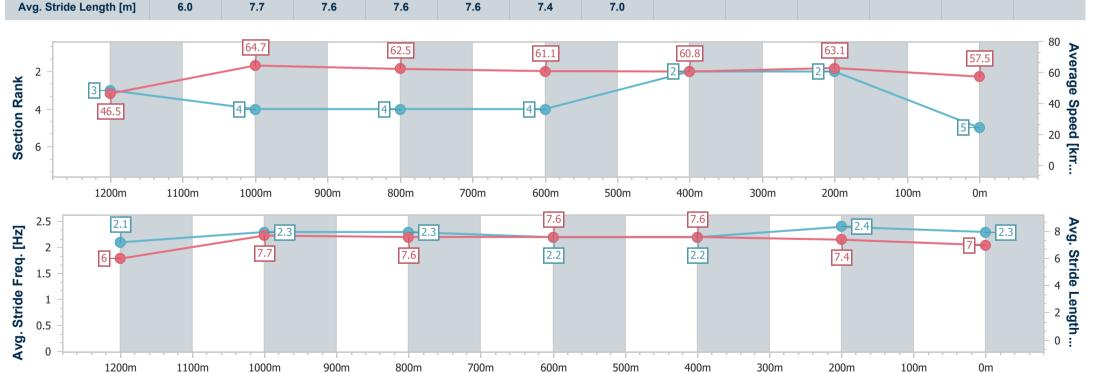
Race 1: STRADBROKE SEASON ON SALE NOW QTIS Two-Year -Old Handicap - 1300m

02 March 2024 - 12:14



Track Rating: Good 4, Weather: Fine, Rail Position: +7m Entire

Section	Overall	1200m	1000m	800m	600m	400m	200m
Section Times	1:18.33 [5] (0:07.89)	1:10.44 [3] (0:11.19)	0:59.25 [4] (0:11.60)	0:47.65 [4] (0:11.86)	0:35.79 [4] (0:11.89)	0:23.90 [2] (0:11.41)	0:12.49 [2] (0:12.49)
Average Speed [km/h]	46.5	64.7	62.5	61.1	60.8	63.1	57.5
Top Speed [km/h]	62.9	66.3	63.1	62.0	62.5	64.6	61.3
Avg. Dist. to Rail [m]	14.0	4.0	1.4	1.0	1.0	2.8	4.7
Avg. Stride Freq. [Hz]	2.1	2.3	2.3	2.2	2.2	2.4	2.3
Avg. Stride Length [m]	6.0	7.7	7.6	7.6	7.6	7.4	7.0



Report Created: Sat 2 March 2024 12:34 GMT+10

[] Ranking at each section and finish

-:--- No data available at this section

NA No data available





Horse/Jockey Name Foolsay Final Rank 6 Fastest Section Time (Section) 0:07.76 (Overall) Top Speed [km/h] (Section) 67.0 (1200m) Race State Finished



Eagle Farm QLD Professional

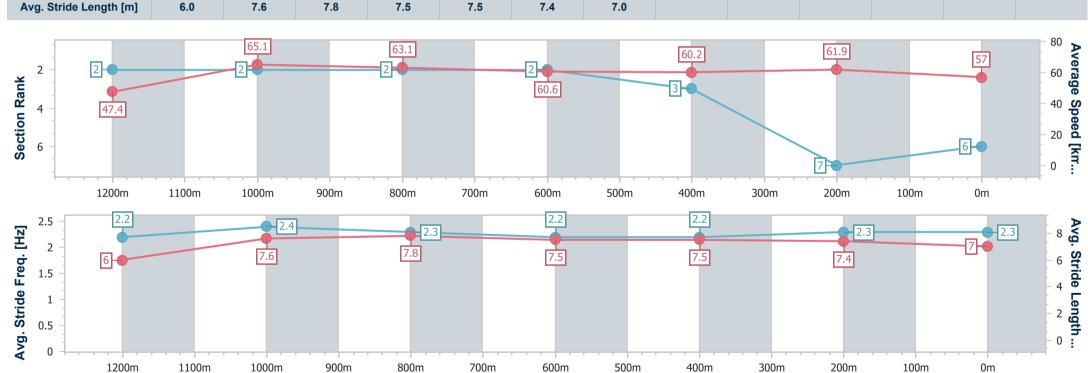
Race 1: STRADBROKE SEASON ON SALE NOW QTIS Two-Year
-Old Handicap - 1300m

02 March 2024 - 12:14



Track Rating: Good 4, Weather: Fine, Rail Position: +7m Entire

Section	Overall	1200m	1000m	800m	600m	400m	200m
Section Times	1:18.75 [6] (0:07.76)	1:10.99 [2] (0:11.09)	0:59.90 [2] (0:11.57)	0:48.33 [2] (0:12.04)	0:36.29 [2] (0:12.03)	0:24.26 [3] (0:11.64)	0:12.62 [7] (0:12.62)
Average Speed [km/h]	47.4	65.1	63.1	60.6	60.2	61.9	57.0
Top Speed [km/h]	63.7	67.0	64.1	61.6	62.8	62.9	60.5
Avg. Dist. to Rail [m]	13.1	4.5	2.8	2.9	1.2	1.0	0.7
Avg. Stride Freq. [Hz]	2.2	2.4	2.3	2.2	2.2	2.3	2.3
Avg. Stride Length [m]	6.0	7.6	7.8	7.5	7.5	7.4	7.0



Report Created: Sat 2 March 2024 12:34 GMT+10

[] Ranking at each section and finish

-:--- No data available at this section

NA No data available



Page 8/9



Horse/Jockey Name Final Rank 7 Fastest Section Time (Section) Top Speed [km/h] (Section) Race State Sidled 7 67.2 (1200m) Finished



Eagle Farm QLD Professional

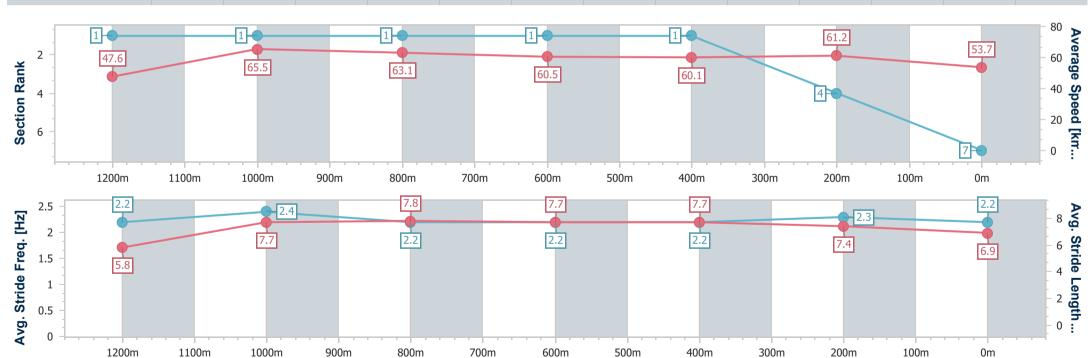
Race 1: STRADBROKE SEASON ON SALE NOW QTIS Two-Year -Old Handicap - 1300m

02 March 2024 - 12:14



Track Rating: Good 4, Weather: Fine, Rail Position: +7m Entire

Section	Overall	1200m	1000m	800m	600m	400m	200m	
Section Times	1:19.44 [7] (0:07.75)	1:11.69 [1] (0:11.02)	1:00.67 [1] (0:11.54)	0:49.13 [1] (0:12.02)	0:37.11 [1] (0:11.95)	0:25.16 [1] (0:11.73)	0:13.43 [4] (0:13.43)	
Average Speed [km/h]	47.6	65.5	63.1	60.5	60.1	61.2	53.7	
Top Speed [km/h]	64.7	67.2	64.6	62.3	62.3	62.7	59.0	
Avg. Dist. to Rail [m]	12.4	4.4	2.8	1.9	0.8	0.5	1.1	
Avg. Stride Freq. [Hz]	2.2	2.4	2.2	2.2	2.2	2.3	2.2	
Avg. Stride Length [m]	5.8	7.7	7.8	7.7	7.7	7.4	6.9	



Report Created: Sat 2 March 2024 12:34 GMT+10

[] Ranking at each section and finish

-:--- No data available at this section

NA No data available



Page 9/9



Race 2: MOUNT FRANKLIN QTIS Three-Year-Old Handicap - 1835m



02 March 2024 - 12:48

Track Rating: Good 4, Weather: Fine, Rail Position: +7m Entire

Sectio Field 1						Overall 1:51.13 (0:16.45)	1600m 1:34.68 (0:11.49)	1400m 1:23.19 (0:11.18)	1200m 1:12.01 (0:11.65)	1000m 1:00.36 (0:12.05)	800m 0:48.31 (0:12.11)	600m 0:36.20 (0:12.08)	Last 600m 0:36.20	
Rank	TAB	Horse/Jockey	Barrier	Top Speed [km/h]	Fastest Section									Distance Travelled [m]
1	4	TEXAS FIREBALL	4	64.6	0:11.42	1:51.13 [1]	1:34.43 [4]	1:22.85 [4]	1:11.43 [4]	0:59.58 [4]	0:47.75 [4]	0:35.68 [4]	0:35.68	
		James Orman		1400m	1400m	(0:16.70)	(0:11.58)	(0:11.42)	(0:11.85)	(0:11.83)	(0:12.07)	(0:12.04)		
2	5	NEW JOY	5	64.5	0:11.51	1:51.24 [2]	1:34.79 [1]	1:23.20 [2]	1:11.69 [3]	1:00.05 [3]	0:48.08 [3]	0:36.03 [2]	0:36.03	+0
		Cejay Graham		1400m	1400m	(0:16.45)	(0:11.59)	(0:11.51)	(0:11.64)	(0:11.97)	(0:12.05)	(0:12.10)		
3	2	HE'S FOR THE GIRLS	2	66.0	0:11.30	1:51.27 [3]	1:34.30 [7]	1:22.69 [6]	1:11.39 [6]	0:59.50 [6]	0:47.48 [6]	0:35.54 [6]	0:35.54	+12
		Taylor Marshall		1400m	1400m	(0:16.97)	(0:11.61)	(0:11.30)	(0:11.89)	(0:12.02)	(0:11.94)	(0:11.98)		
4	3	JUNGLE PRINCE	3	65.6	0:11.18	1:51.32 [4]	1:34.87 [2]	1:23.38 [1]	1:12.20 [1]	1:00.55 [1]	0:48.50 [1]	0:36.39 [1]	0:36.39	+4
		Ryan Maloney		1400m	1400m	(0:16.45)	(0:11.49)	(0:11.18)	(0:11.65)	(0:12.05)	(0:12.11)	(0:12.08)		
5	8	BILPA MOREA	8	65.0	0:11.55	1:51.57 [5]	1:34.80 [5]	1:23.25 [5]	1:11.70 [5]	0:59.85 [5]	0:47.97 [5]	0:36.05 [5]	0:36.05	-4
		Samantha Collett		1400m	1600m	(0:16.77)	(0:11.55)	(0:11.55)	(0:11.85)	(0:11.88)	(0:11.92)	(0:11.94)		
6	7	KENSHIN MARU	7	64.3	0:11.50	1:51.77 [6]	1:34.82 [6]	1:23.03 [7]	1:11.53 [7]	0:59.63 [7]	0:47.73 [7]	0:35.86 [7]	0:35.86	-1
		Robbie Dolan		1400m	1400m	(0:16.95)	(0:11.79)	(0:11.50)	(0:11.90)	(0:11.90)	(0:11.87)	(0:11.95)		
7	6	BEAN ALL OVA	6	66.1	0:11.26	1:53.89 [7]	1:37.23 [3]	1:25.79 [3]	1:14.53 [2]	1:02.86 [2]	0:50.75 [2]	0:38.58 [3]	0:38.58	+12
		Jim Byrne		1400m	1400m	(0:16.66)	(0:11.44)	(0:11.26)	(0:11.67)	(0:12.11)	(0:12.17)	(0:12.08)		

Scratched: Sharp Dazzler (#1)

Report Created: Sat 2 March 2024 13:03 GMT+10 (Note: Timing is based on position data)

[] Ranking at each section and finish .:-..- No data available at this section

No data available

NA

SCN Saddle cloth number
DNF Did not finish
DNT Did not track





Race 2: MOUNT FRANKLIN QTIS Three-Year-Old Handicap - 1835m



02 March 2024 - 12:48

Track Rating: Good 4, Weather: Fine, Rail Position: +7m Entire

Section Field		5				400m 0:24.12 (0:11.80)	200m 0:12.32 (0:12.32)			Last 600n 0:36.20	1
Rank	TAB	B Horse/Jockey	Barrier	Top Speed [km/h]	Fastest Section			Margin			Distance Travelled [m]
1	4	TEXAS FIREBALL	4	64.6	0:11.42	0:23.64 [5]	0:12.09 [3]	1:51.13		0:35.68	
		James Orman		1400m	1400m	(0:11.55)	(0:12.09)				
2	5	NEW JOY	5	64.5	0:11.51	0:23.93 [2]	0:12.33 [2]	0.69L		0:36.03	+0
		Cejay Graham		1400m	1400m	(0:11.60)	(0:12.33)				
3	2	HE'S FOR THE GIRLS	2	66.0	0:11.30	0:23.56 [6]	0:12.19 [5]	0.84L		0:35.54	+12
		Taylor Marshall		1400m	1400m	(0:11.37)	(0:12.19)				
4	3	JUNGLE PRINCE	3	65.6	0:11.18	0:24.31 [1]	0:12.51 [1]	1.13L		0:36.39	+4
		Ryan Maloney		1400m	1400m	(0:11.80)	(0:12.51)				
5	8	BILPA MOREA	8	65.0	0:11.55	0:24.11 [4]	0:12.51 [4]	2.6L		0:36.05	-4
		Samantha Collett		1400m	1600m	(0:11.60)	(0:12.51)				
6	7	KENSHIN MARU	7	64.3	0:11.50	0:23.91 [7]	0:12.28 [6]	3.81L	'	0:35.86	-1
		Robbie Dolan		1400m	1400m	(0:11.63)	(0:12.28)				
7	6	BEAN ALL OVA	6	66.1	0:11.26	0:26.50 [3]	0:13.87 [7]	16.26L		0:38.58	+12
		Jim Byrne		1400m	1400m	(0:12.63)	(0:13.87)				

Scratched: Sharp Dazzler (#1)

Report Created: Sat 2 March 2024 13:03 GMT+10 (Note: Timing is based on position data)

[] Ranking at each section and finish:---- No data available at this sectionNA No data available

SCN Saddle cloth number
DNF Did not finish
DNT Did not track






Horse/Jockey Name Texas Fireball **Final Rank Fastest Section Time (Section)** 0:11.42 (1400m) Top Speed [km/h] (Section) 64.6 (1400m) Race State Finished



Eagle Farm QLD Professional

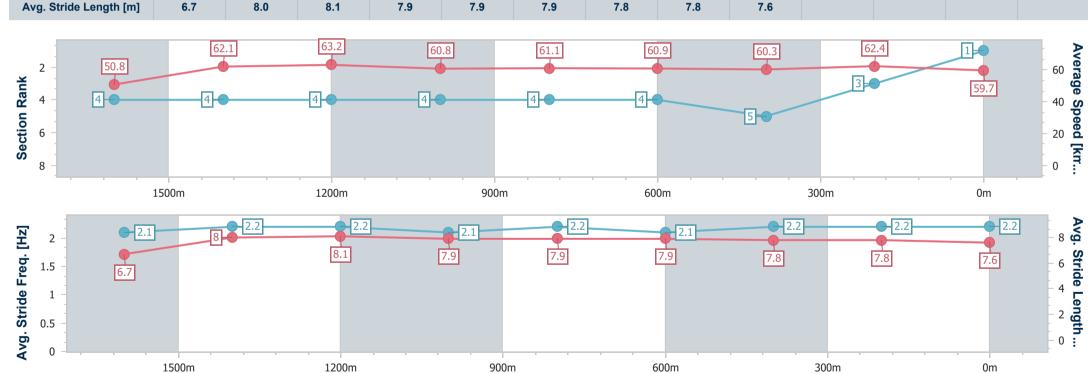
Race 2: MOUNT FRANKLIN QTIS Three-Year-Old Handicap -1835m



BRISBANE RACING CLUB

Track Rating: Good 4, Weather: Fine, Rail Position: +7m Entire

Section	Overall	1600m	1400m	1200m	1000m	800m	600m	400m	200m		
Section Times	1:51.13 [1] (0:16.70)	1:34.43 [4] (0:11.58)	1:22.85 [4] (0:11.42)	1:11.43 [4] (0:11.85)	0:59.58 [4] (0:11.83)	0:47.75 [4] (0:12.07)	0:35.68 [4] (0:12.04)	0:23.64 [5] (0:11.55)	0:12.09 [3] (0:12.09)		
Average Speed [km/h]	50.8	62.1	63.2	60.8	61.1	60.9	60.3	62.4	59.7		
Top Speed [km/h]	61.2	64.5	64.6	61.2	62.2	62.0	61.8	63.5	63.1		
Avg. Dist. to Rail [m]	2.8	0.8	0.9	0.3	1.4	3.8	2.5	4.3	4.6		
Avg. Stride Freq. [Hz]	2.1	2.2	2.2	2.1	2.2	2.1	2.2	2.2	2.2		
Avg. Stride Length [m]	6.7	8.0	8.1	7.9	7.9	7.9	7.8	7.8	7.6		



Report Created: Sat 2 March 2024 13:03 GMT+10

[] Ranking at each section and finish No data available at this section

NA No data available

-0----





Horse/Jockey Name Final Rank Fastest Section Time (Section) Top Speed [km/h] (Section) Race State New Joy 0:11.51 (1400m) 64.5 (1400m) Finished



Eagle Farm QLD Professional

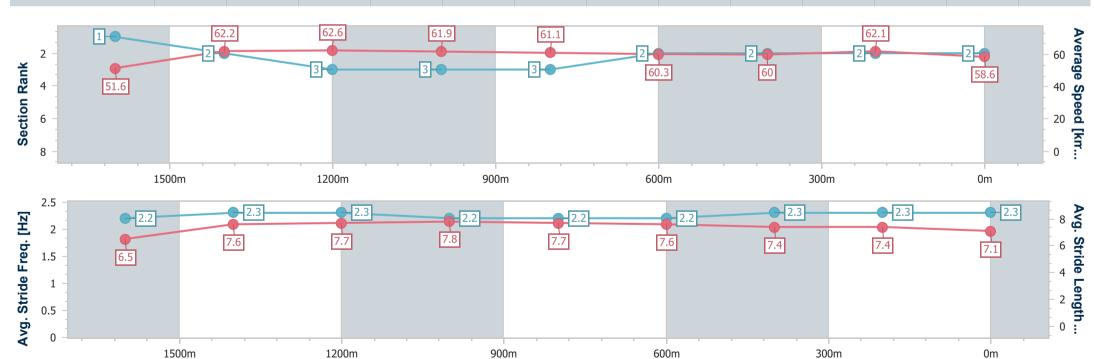
Race 2: MOUNT FRANKLIN QTIS Three-Year-Old Handicap - 1835m



02 March 2024 - 12:48

Track Rating: Good 4, Weather: Fine, Rail Position: +7m Entire

Section	Overall	1600m	1400m	1200m	1000m	800m	600m	400m	200m		
Section Times	1:51.24 [2] (0:16.45)	1:34.79 [1] (0:11.59)	1:23.20 [2] (0:11.51)	1:11.69 [3] (0:11.64)	1:00.05 [3] (0:11.97)	0:48.08 [3] (0:12.05)	0:36.03 [2] (0:12.10)	0:23.93 [2] (0:11.60)	0:12.33 [2] (0:12.33)		
Average Speed [km/h]	51.6	62.2	62.6	61.9	61.1	60.3	60.0	62.1	58.6		
Top Speed [km/h]	61.6	64.4	64.5	63.2	61.5	61.1	61.6	62.7	61.4		
Avg. Dist. to Rail [m]	3.4	0.9	1.8	2.2	2.6	2.0	1.8	2.5	1.4		
Avg. Stride Freq. [Hz]	2.2	2.3	2.3	2.2	2.2	2.2	2.3	2.3	2.3		
Avg. Stride Length [m]	6.5	7.6	7.7	7.8	7.7	7.6	7.4	7.4	7.1		



Report Created: Sat 2 March 2024 13:03 GMT+10

[] Ranking at each section and finish

-:--- No data available at this section

NA No data available





Horse/Jockey Name He's For The Girls **Final Rank** 3 **Fastest Section Time (Section)** 0:11.30 (1400m) Top Speed [km/h] (Section) 66.0 (1400m) Race State Finished



Eagle Farm QLD Professional

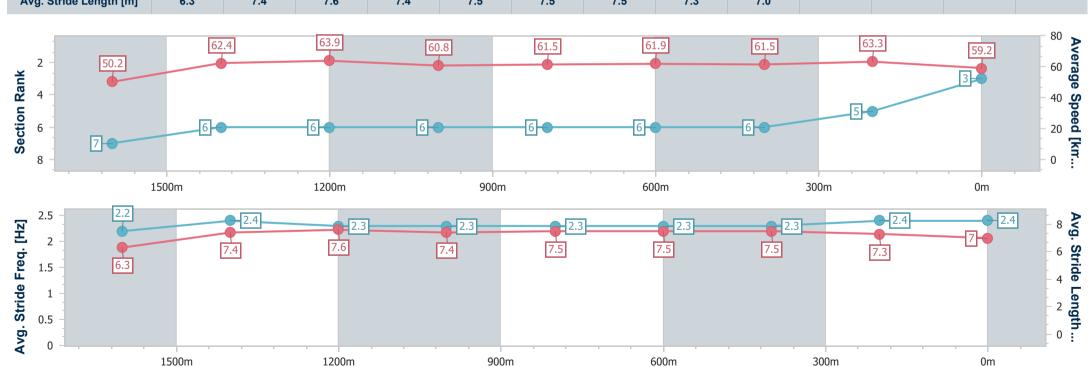
Race 2: MOUNT FRANKLIN QTIS Three-Year-Old Handicap -1835m



02 March 2024 - 12:48

Track Rating: Good 4, Weather: Fine, Rail Position: +7m Entire

Section	Overall	1600m	1400m	1200m	1000m	800m	600m	400m	200m		
Section Times	1:51.27 [3] (0:16.97)	1:34.30 [7] (0:11.61)	1:22.69 [6] (0:11.30)	1:11.39 [6] (0:11.89)	0:59.50 [6] (0:12.02)	0:47.48 [6] (0:11.94)	0:35.54 [6] (0:11.98)	0:23.56 [6] (0:11.37)	0:12.19 [5] (0:12.19)		
Average Speed [km/h]	50.2	62.4	63.9	60.8	61.5	61.9	61.5	63.3	59.2		
Top Speed [km/h]	59.8	65.6	66.0	61.4	62.3	62.8	63.0	65.5	63.7		
Avg. Dist. to Rail [m]	4.2	1.9	2.8	3.7	5.7	5.6	4.0	6.8	4.5		
Avg. Stride Freq. [Hz]	2.2	2.4	2.3	2.3	2.3	2.3	2.3	2.4	2.4		
Avg. Stride Length [m]	6.3	7.4	7.6	7.4	7.5	7.5	7.5	7.3	7.0		



Report Created: Sat 2 March 2024 13:03 GMT+10

[] Ranking at each section and finish No data available at this section

NA No data available

-0----





Horse/Jockey Name Final Rank Fastest Section Time (Section) Top Speed [km/h] (Section) Race State Jungle Prince 4 0:11.18 (1400m) Finished



Eagle Farm QLD Professional

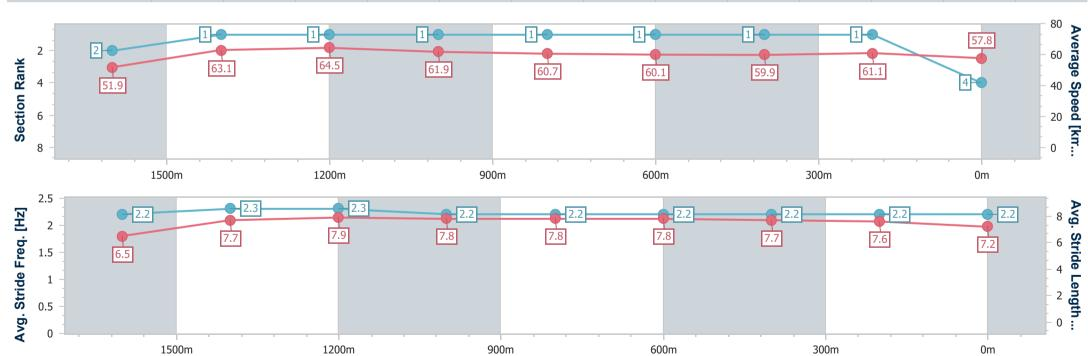
Race 2: MOUNT FRANKLIN QTIS Three-Year-Old Handicap - 1835m



02 March 2024 - 12:48

Track Rating: Good 4, Weather: Fine, Rail Position: +7m Entire

Section	Overall	1600m	1400m	1200m	1000m	800m	600m	400m	200m		
Section Times	1:51.32 [4] (0:16.45)	1:34.87 [2] (0:11.49)	1:23.38 [1] (0:11.18)	1:12.20 [1] (0:11.65)	1:00.55 [1] (0:12.05)	0:48.50 [1] (0:12.11)	0:36.39 [1] (0:12.08)	0:24.31 [1] (0:11.80)	0:12.51 [1] (0:12.51)		
Average Speed [km/h]	51.9	63.1	64.5	61.9	60.7	60.1	59.9	61.1	57.8		
Top Speed [km/h]	61.2	65.6	65.6	62.5	61.4	61.5	61.8	62.1	60.5		
Avg. Dist. to Rail [m]	4.7	2.0	2.6	2.4	2.8	2.8	0.9	0.9	0.9		
Avg. Stride Freq. [Hz]	2.2	2.3	2.3	2.2	2.2	2.2	2.2	2.2	2.2		
Avg. Stride Length [m]	6.5	7.7	7.9	7.8	7.8	7.8	7.7	7.6	7.2		



Report Created: Sat 2 March 2024 13:03 GMT+10

[] Ranking at each section and finish

-:--- No data available at this section

NA No data available



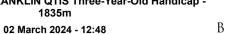


Horse/Jockey Name Bilpa Morea **Final Rank** 5 0:11.55 (1600m) **Fastest Section Time (Section)** Top Speed [km/h] (Section) 65.0 (1400m) Race State Finished



Eagle Farm QLD Professional

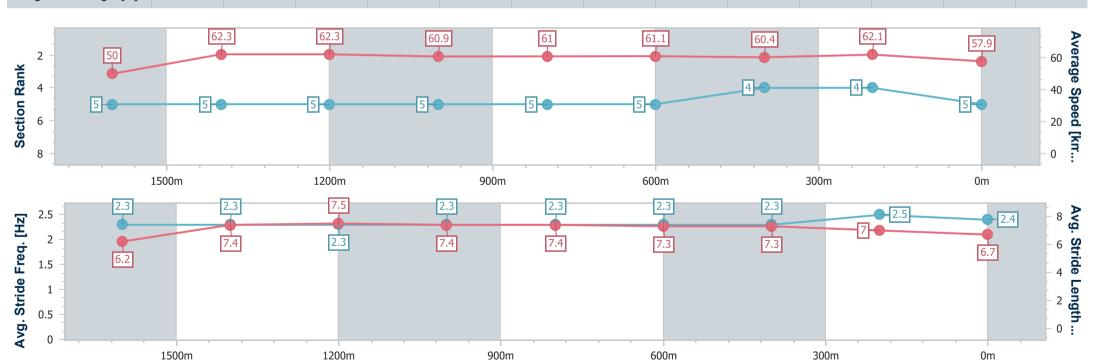
Race 2: MOUNT FRANKLIN QTIS Three-Year-Old Handicap -1835m



BRISBANE RACING CLUB

Track Rating: Good 4, Weather: Fine, Rail Position: +7m Entire

Section	Overall	1600m	1400m	1200m	1000m	800m	600m	400m	200m		
Section Times	1:51.57 [5] (0:16.77)	1:34.80 [5] (0:11.55)	1:23.25 [5] (0:11.55)	1:11.70 [5] (0:11.85)	0:59.85 [5] (0:11.88)	0:47.97 [5] (0:11.92)	0:36.05 [5] (0:11.94)	0:24.11 [4] (0:11.60)	0:12.51 [4] (0:12.51)		
Average Speed [km/h]	50.0	62.3	62.3	60.9	61.0	61.1	60.4	62.1	57.9		
Top Speed [km/h]	61.2	63.5	65.0	61.7	62.4	62.1	62.0	63.0	59.8		
Avg. Dist. to Rail [m]	3.0	0.9	1.0	0.9	2.0	2.5	0.5	1.3	2.5		
Avg. Stride Freq. [Hz]	2.3	2.3	2.3	2.3	2.3	2.3	2.3	2.5	2.4		
Avg. Stride Length [m]	6.2	7.4	7.5	7.4	7.4	7.3	7.3	7.0	6.7		



Report Created: Sat 2 March 2024 13:03 GMT+10

[] Ranking at each section and finish

No data available at this section -0----

NA No data available





Horse/Jockey Name Final Rank Fastest Section Time (Section) Top Speed [km/h] (Section) Race State Kenshin Maru 6 0:11.50 (1400m) Finished



Eagle Farm QLD Professional

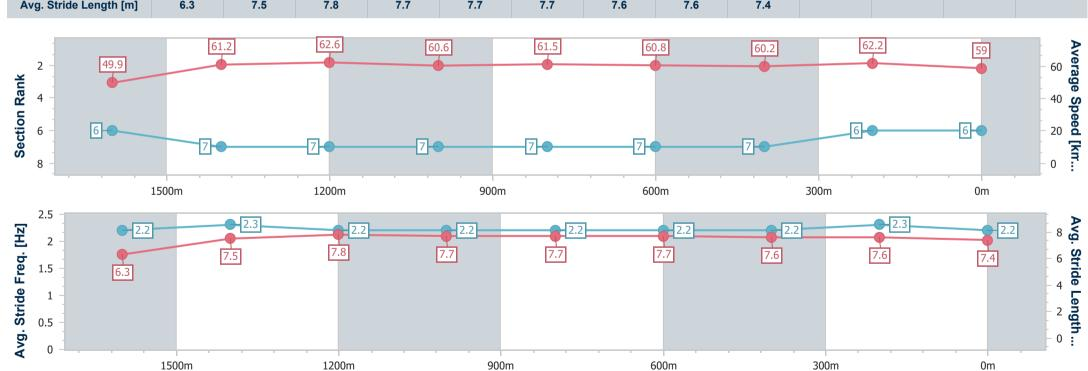
Race 2: MOUNT FRANKLIN QTIS Three-Year-Old Handicap - 1835m



02 March 2024 - 12:48

Track Rating: Good 4, Weather: Fine, Rail Position: +7m Entire

Section	Overall	1600m	1400m	1200m	1000m	800m	600m	400m	200m		
Section Times	1:51.77 [6] (0:16.95)	1:34.82 [6] (0:11.79)	1:23.03 [7] (0:11.50)	1:11.53 [7] (0:11.90)	0:59.63 [7] (0:11.90)	0:47.73 [7] (0:11.87)	0:35.86 [7] (0:11.95)	0:23.91 [7] (0:11.63)	0:12.28 [6] (0:12.28)		
Average Speed [km/h]	49.9	61.2	62.6	60.6	61.5	60.8	60.2	62.2	59.0		
Top Speed [km/h]	60.2	62.8	64.3	61.4	62.2	62.1	62.3	62.9	61.4		
Avg. Dist. to Rail [m]	2.5	1.1	0.6	1.9	2.8	1.3	0.5	4.8	5.6		
Avg. Stride Freq. [Hz]	2.2	2.3	2.2	2.2	2.2	2.2	2.2	2.3	2.2		
Avg. Stride Length [m]	6.3	7.5	7.8	7.7	7.7	7.7	7.6	7.6	7.4		



Report Created: Sat 2 March 2024 13:03 GMT+10

[] Ranking at each section and finish

-:--.- No data available at this section

NA No data available





Horse/Jockey Name Bean All Ova **Final Rank** 7 **Fastest Section Time (Section)** 0:11.26 (1400m) Top Speed [km/h] (Section) 66.1 (1400m) Race State Finished



Eagle Farm QLD Professional

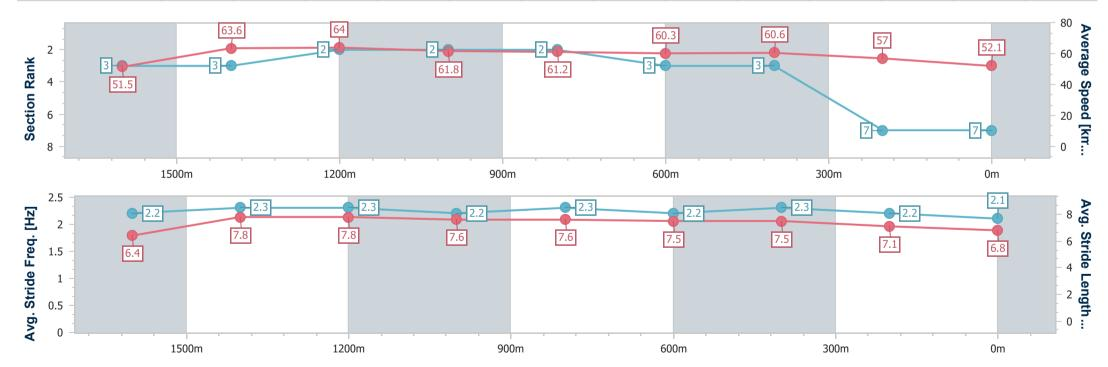
Race 2: MOUNT FRANKLIN QTIS Three-Year-Old Handicap -1835m



02 March 2024 - 12:48

Track Rating: Good 4, Weather: Fine, Rail Position: +7m Entire

Section	Overall	1600m	1400m	1200m	1000m	800m	600m	400m	200m		
Section Times	1:53.89 [7] (0:16.66)	1:37.23 [3] (0:11.44)	1:25.79 [3] (0:11.26)	1:14.53 [2] (0:11.67)	1:02.86 [2] (0:12.11)	0:50.75 [2] (0:12.17)	0:38.58 [3] (0:12.08)	0:26.50 [3] (0:12.63)	0:13.87 [7] (0:13.87)		
Average Speed [km/h]	51.5	63.6	64.0	61.8	61.2	60.3	60.6	57.0	52.1		
Top Speed [km/h]	61.5	65.1	66.1	62.5	61.6	61.7	61.0	60.3	55.2		
Avg. Dist. to Rail [m]	5.8	3.6	3.3	3.7	5.4	4.9	2.9	3.9	3.5		
Avg. Stride Freq. [Hz]	2.2	2.3	2.3	2.2	2.3	2.2	2.3	2.2	2.1		
Avg. Stride Length [m]	6.4	7.8	7.8	7.6	7.6	7.5	7.5	7.1	6.8		



Report Created: Sat 2 March 2024 13:03 GMT+10

[] Ranking at each section and finish

No data available at this section NA No data available

-0----





Race 3: OPERA QLD REGIONAL TOUR AT EF OPEN Handicap - Weights Raised 1KG - 1000m

02 March 2024 - 13:23



Track Rating: Good 4, Weather: Fine, Rail Position: +7m Entire

Section Field		s				Overall 0:56.77 (0:13.50)	800m 0:43.27 (0:11.00)	600m 0:32.27 (0:10.74)	400m 0:21.53 (0:10.41)	200m 0:11.12 (0:11.12)		Last 600m 0:32.27	
Rank	TAE	B Horse/Jockey	Barrier	Top Speed [km/h]	Fastest Section						Margin		Distance Travelled [m]
1	2	HOLD ON HONEY	2	69.7	0:10.41	0:56.77 [1]	0:43.27 [1]	0:32.27 [1]	0:21.53 [1]	0:11.12 [1]	0:56.77	0:32.27	
		Cejay Graham		400m	400m	(0:13.50)	(0:11.00)	(0:10.74)	(0:10.41)	(0:11.12)			
2	1	MISHANI SNIPER	1	69.6	0:10.45	0:57.08 [2]	0:43.00 [4]	0:32.23 [4]	0:21.68 [3]	0:11.23 [2]	1.82L	0:32.23	-5
		Jim Byrne		400m	400m	(0:14.08)	(0:10.77)	(0:10.55)	(0:10.45)	(0:11.23)			
3	6	RED RUBI	6	69.6	0:10.33	0:57.13 [3]	0:42.74 [6]	0:31.88 [6]	0:21.55 [5]	0:11.09 [5]	2.09L	0:31.88	-3
		Nikita Beriman		400m	600m	(0:14.39)	(0:10.86)	(0:10.33)	(0:10.46)	(0:11.09)			
4	5	FETCH	5	70.5	0:10.41	0:57.37 [4]	0:43.56 [3]	0:32.64 [3]	0:21.91 [4]	0:11.50 [3]	3.5L	0:32.64	+1
		Kyle Wilson-Taylor		400m	400m	(0:13.81)	(0:10.92)	(0:10.73)	(0:10.41)	(0:11.50)			
5	7	CHARGE ON	7	69.3	0:10.53	0:57.54 [5]	0:43.45 [5]	0:32.55 [5]	0:21.93 [6]	0:11.40 [6]	4.5L	0:32.55	+1
		Taylor Marshall		400m	400m	(0:14.09)	(0:10.90)	(0:10.62)	(0:10.53)	(0:11.40)			
6	4	CELESTIAL SOL	4	69.1	0:10.60	0:57.58 [6]	0:43.84 [2]	0:33.03 [2]	0:22.18 [2]	0:11.58 [4]	4.78L	0:33.03	-3
		Rikki Jamieson		400m	400m	(0:13.74)	(0:10.81)	(0:10.85)	(0:10.60)	(0:11.58)			

Scratched: Maximum Output (#3)

Report Created: Sat 2 March 2024 13:34 GMT+10 (Note: Timing is based on position data)

[] Ranking at each section and finish:---- No data available at this sectionNA No data available

SCN Saddle cloth number
DNF Did not finish
DNT Did not track





Horse/Jockey Name	Hold On Honey
Final Rank	1
Fastest Section Time (Section)	0:10.41 (400m)
Top Speed [km/h] (Section)	69.7 (400m)
Race State	Finished

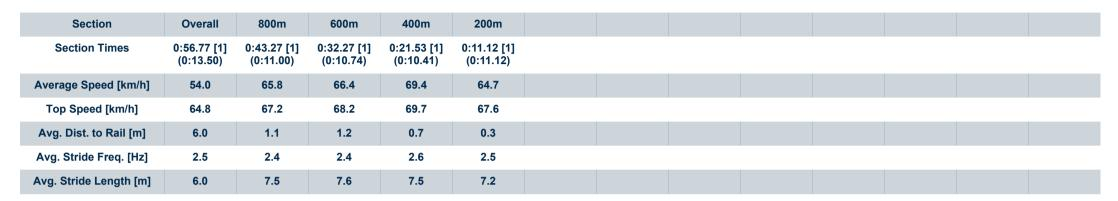


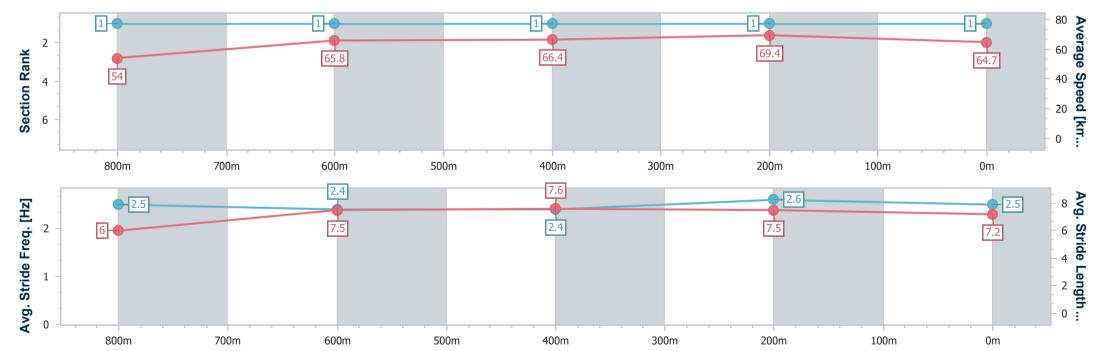
Race 3: OPERA QLD REGIONAL TOUR AT EF OPEN Handicap Weights Raised 1KG - 1000m

02 March 2024 - 13:23

BRISBANE RACING CLUB

Track Rating: Good 4, Weather: Fine, Rail Position: +7m Entire





Report Created: Sat 2 March 2024 13:34 GMT+10

[] Ranking at each section and finish No data available at this section

NA No data available

-:----





Horse/Jockey Name	Mishani Sniper
Final Rank	2
Fastest Section Time (Section)	0:10.45 (400m)
Top Speed [km/h] (Section)	69.6 (400m)
Race State	Finished



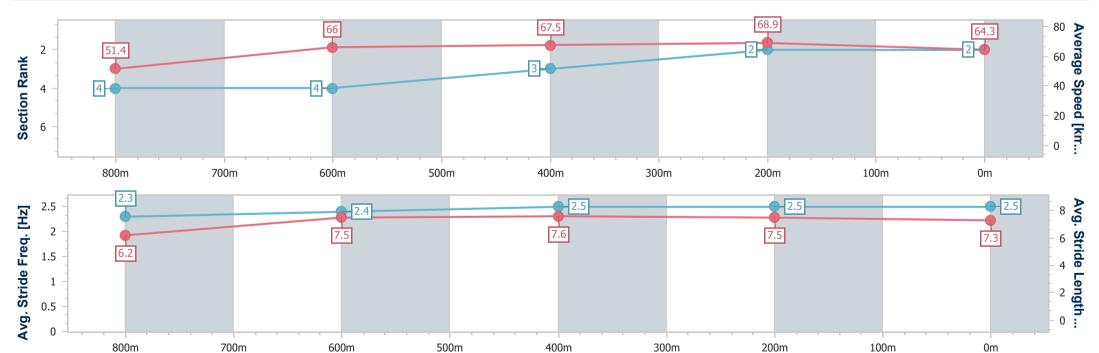
Race 3: OPERA QLD REGIONAL TOUR AT EF OPEN Handicap - Weights Raised 1KG - 1000m

02 March 2024 - 13:23



Track Rating: Good 4, Weather: Fine, Rail Position: +7m Entire

Section	Overall	800m	600m	400m	200m			
Section Times	0:57.08 [2] (0:14.08)	0:43.00 [4] (0:10.77)	0:32.23 [4] (0:10.55)	0:21.68 [3] (0:10.45)	0:11.23 [2] (0:11.23)			
Average Speed [km/h]	51.4	66.0	67.5	68.9	64.3			
Top Speed [km/h]	66.7	67.5	68.6	69.6	67.0			
Avg. Dist. to Rail [m]	3.8	2.1	1.8	0.4	0.7			
Avg. Stride Freq. [Hz]	2.3	2.4	2.5	2.5	2.5			
Avg. Stride Length [m]	6.2	7.5	7.6	7.5	7.3			



Report Created: Sat 2 March 2024 13:34 GMT+10

[] Ranking at each section and finish

-:--- No data available at this section

NA No data available



Page 3/7



Horse/Jockey Name	Red Rubi
Final Rank	3
Fastest Section Time (Section)	0:10.33 (600m)
Top Speed [km/h] (Section)	69.6 (400m)
Race State	Finished



Race 3: OPERA QLD REGIONAL TOUR AT EF OPEN Handicap - Weights Raised 1KG - 1000m

02 March 2024 - 13:23

Track Rating: Good 4, Weather: Fine, Rail Position: +7m Entire



:	Section	Overall	800m	600m	400m	200m						
Sec	ction Times	0:57.13 [3] (0:14.39)	0:42.74 [6] (0:10.86)	0:31.88 [6] (0:10.33)	0:21.55 [5] (0:10.46)	0:11.09 [5] (0:11.09)						
Average	e Speed [km/h]	50.8	66.3	68.1	68.8	65.0						
Top S	Speed [km/h]	66.9	67.5	69.5	69.6	68.8						
Avg. D	ist. to Rail [m]	10.2	1.9	4.1	1.8	3.7						
Avg. St	tride Freq. [Hz]	2.3	2.4	2.4	2.5	2.5						
Avg. Str	ride Length [m]	6.1	7.8	7.8	7.5	7.2						
Section Rank	50.8			66.3			5		5		3	80 Average Speed [km
	800m	700	0m	600m	50	0m	400m	300m	200m	100m	0m	
Avg. Stride Freq. [Hz] 2.5 0.5 0.5	2.3			7.8]		7.8		7.5		7.2	Avg. Stride Length
4	800m	7	'00m	600m	5	00m	400m	300m	200m	100m	0m	

Report Created: Sat 2 March 2024 13:34 GMT+10

[] Ranking at each section and finish

-:--- No data available at this section

NA No data available



Page 4/7



Horse/Jockey Name	Fetch
Final Rank	4
Fastest Section Time (Section)	0:10.41 (400m)
Top Speed [km/h] (Section)	70.5 (400m)
Pace State	Finished



Race 3: OPERA QLD REGIONAL TOUR AT EF OPEN Handicap - Weights Raised 1KG - 1000m

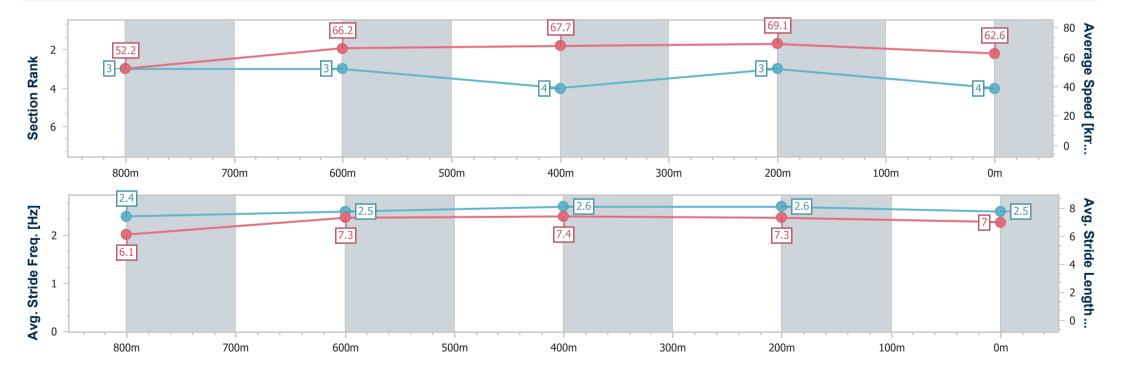
02 March 2024 - 13:23

RACING CLUB

BRISBANE

Track Rating: Good 4, Weather: Fine, Rail Position: +7m Entire

Section	Overall	800m	600m	400m	200m
Section Times	0:57.37 [4] (0:13.81)	0:43.56 [3] (0:10.92)	0:32.64 [3] (0:10.73)	0:21.91 [4] (0:10.41)	0:11.50 [3] (0:11.50)
Average Speed [km/h]	52.2	66.2	67.7	69.1	62.6
Top Speed [km/h]	65.3	68.2	70.2	70.5	66.8
Avg. Dist. to Rail [m]	1.9	0.8	1.6	2.4	3.1
Avg. Stride Freq. [Hz]	2.4	2.5	2.6	2.6	2.5
Avg. Stride Length [m]	6.1	7.3	7.4	7.3	7.0



Report Created: Sat 2 March 2024 13:34 GMT+10

[] Ranking at each section and finish

-:--- No data available at this section

NA No data available



Page 5/7



Horse/Jockey Name	Charge On
Final Rank	5
Fastest Section Time (Section)	0:10.53 (400m)
Top Speed [km/h] (Section)	69.3 (400m)
Race State	Finished



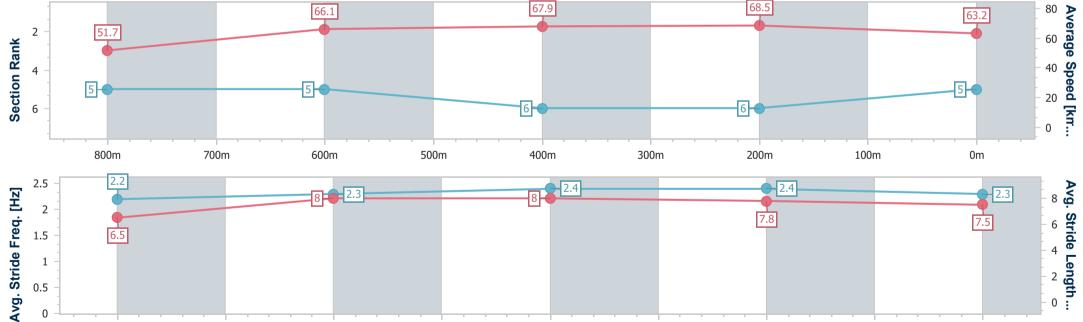
Race 3: OPERA QLD REGIONAL TOUR AT EF OPEN Handicap -Weights Raised 1KG - 1000m

02 March 2024 - 13:23



Track Rating: Good 4, Weather: Fine, Rail Position: +7m Entire

Section	Overall	800m	600m	400m	200m				
Section Times	0:57.54 [5] (0:14.09)	0:43.45 [5] (0:10.90)	0:32.55 [5] (0:10.62)	0:21.93 [6] (0:10.53)	0:11.40 [6] (0:11.40)				
Average Speed [km/h]	51.7	66.1	67.9	68.5	63.2				
Top Speed [km/h]	64.3	67.1	68.9	69.3	66.8				
Avg. Dist. to Rail [m]	4.9	0.5	0.8	3.2	3.6				
Avg. Stride Freq. [Hz]	2.2	2.3	2.4	2.4	2.3				
Avg. Stride Length [m]	6.5	8.0	8.0	7.8	7.5				



400m

300m

200m

Report Created: Sat 2 March 2024 13:34 GMT+10

700m

600m

500m

[] Ranking at each section and finish

No data available at this section -:----

800m

No data available NA

0



0m

100m



Horse/Jockey Name	Celestial Sol
Final Rank	6
Fastest Section Time (Section)	0:10.60 (400m)
Top Speed [km/h] (Section)	69.1 (400m)
Race State	Finished



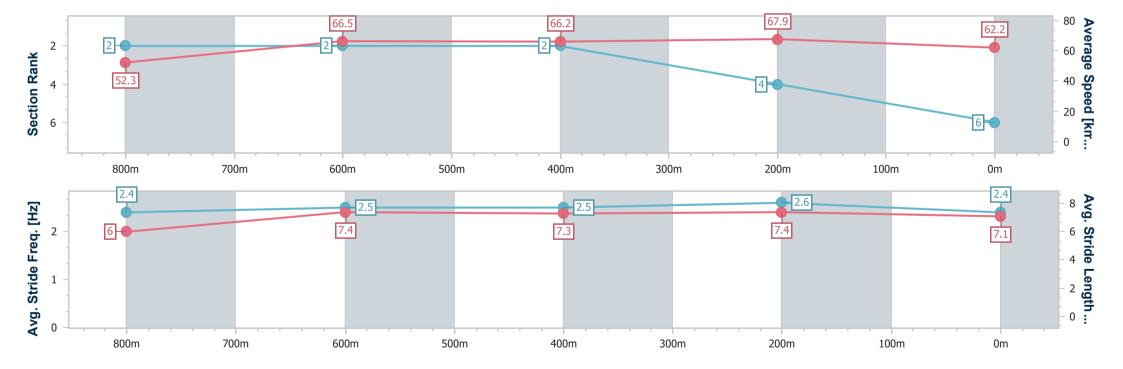
Race 3: OPERA QLD REGIONAL TOUR AT EF OPEN Handicap - Weights Raised 1KG - 1000m

02 March 2024 - 13:23



BRISBANE RACING CLUB

Section Overall 800m 600m 400m 200m 0:11.58 [4] **Section Times** 0:57.58 [6] 0:43.84 [2] 0:33.03 [2] 0:22.18 [2] (0:10.81) (0:13.74)(0:10.85)(0:10.60)(0:11.58)Average Speed [km/h] 52.3 66.2 62.2 66.5 67.9 Top Speed [km/h] 67.8 67.1 68.4 69.1 66.1 Avg. Dist. to Rail [m] 1.3 0.6 0.4 1.1 1.6 Avg. Stride Freq. [Hz] 2.4 2.5 2.5 2.6 2.4 Avg. Stride Length [m] 6.0 7.4 7.3 7.4 7.1



Report Created: Sat 2 March 2024 13:34 GMT+10

[] Ranking at each section and finish

-:--- No data available at this section

NA No data available



Page 7/7



Race 4: BECOME A BRC MEMBER BENCHMARK 78 Handicap - 2206m



02 March 2024 - 14:00

Track Rating: Good 4, Weather: Fine, Rail Position: +7m Entire

Sectio Field T						Overall 2:20.43 (0:17.34)	2000m 2:03.09 (0:13.10)	1800m 1:49.99 (0:13.68)	1600m 1:36.31 (0:12.51)	1400m 1:23.80 (0:11.86)	1200m 1:11.94 (0:12.10)	1000m 0:59.84 (0:12.03)	Last 600m 0:35.84	
Rank	TAB	Horse/Jockey	Barrier	Top Speed [km/h]	Fastest Section									Distance Travelled [m]
1	8	DISPUTED RIVER	8	65.5	0:11.37	2:20.43 [1]	2:02.83 [3]	1:49.66 [3]	1:35.95 [4]	1:23.28 [5]	1:11.32 [5]	0:59.28 [6]	0:35.44	
		Jake Bayliss		600m	400m	(0:17.60)	(0:13.17)	(0:13.71)	(0:12.67)	(0:11.96)	(0:12.04)	(0:12.00)		
2	6	OAKFIELD WALLABY	6	65.2	0:11.57	2:20.62 [2]	2:02.75 [5]	1:49.56 [5]	1:35.90 [6]	1:23.27 [6]	1:11.42 [6]	0:59.50 [5]	0:35.89	+4
		Andrew Mallyon		600m	600m	(0:17.87)	(0:13.19)	(0:13.66)	(0:12.63)	(0:11.85)	(0:11.92)	(0:11.93)		
3	4	CLYDE	4	63.7	0:11.53	2:20.62 [3]	2:03.22 [2]	1:50.18 [1]	1:36.50 [1]	1:23.83 [2]	1:11.87 [2]	0:59.78 [2]	0:35.81	-5
		Marnu Potgieter		600m	600m	(0:17.40)	(0:13.04)	(0:13.68)	(0:12.67)	(0:11.96)	(0:12.09)	(0:12.02)		
4	9	HAROLD THE GREAT	9	64.9	0:11.45	2:20.64 [4]	2:02.77 [7]	1:49.32 [7]	1:35.65 [7]	1:22.97 [7]	1:11.21 [7]	0:59.25 [7]	0:35.59	+6
		Mark Du Plessis		600m	600m	(0:17.87)	(0:13.45)	(0:13.67)	(0:12.68)	(0:11.76)	(0:11.96)	(0:11.95)		
5	2	AIN'T HE GRAND	2	63.7	0:11.48	2:20.68 [5]	2:03.34 [1]	1:50.08 [2]	1:36.31 [2]	1:23.78 [3]	1:11.83 [3]	0:59.78 [4]	0:35.94	+4
		Bailey Wheeler		600m	600m	(0:17.34)	(0:13.26)	(0:13.77)	(0:12.53)	(0:11.95)	(0:12.05)	(0:12.03)		
6	5	DENILIQUIN	5	63.5	0:11.61	2:20.86 [6]	2:02.99 [5]	1:49.80 [6]	1:36.29 [5]	1:24.23 [1]	1:12.37 [1]	1:00.27 [1]	0:36.27	+4
		Michael Rodd		600m	600m	(0:17.87)	(0:13.19)	(0:13.51)	(0:12.06)	(0:11.86)	(0:12.10)	(0:12.03)		
7	1	FLYING JOY	1	64.2	0:11.56	2:20.90 [7]	2:03.24 [4]	1:50.12 [4]	1:36.47 [3]	1:23.88 [4]	1:12.04 [4]	1:00.05 [3]	0:36.30	-2
		Cejay Graham		600m	600m	(0:17.66)	(0:13.12)	(0:13.65)	(0:12.59)	(0:11.84)	(0:11.99)	(0:11.95)		

Scratched: Sea Treasures (#11), Chayse 'N' Artie (#3), Beckford (#7), Shezadandi (#10)

Report Created: Sat 2 March 2024 14:13 GMT+10 (Note: Timing is based on position data)

[] Ranking at each section and finish .:-..- No data available at this section

No data available

NA

DNF Did not finish
DNT Did not track

Saddle cloth number

SCN





Race 4: BECOME A BRC MEMBER BENCHMARK 78 Handicap - 2206m



02 March 2024 - 14:00

Track Rating: Good 4, Weather: Fine, Rail Position: +7m Entire

Sectio Field T		5				800m 0:47.81 (0:11.97)	600m 0:35.84 (0:11.57)	400m 0:24.27 (0:11.69)	200m 0:12.58 (0:12.58)		Last 600m 0:35.84	
Rank	TAB	Horse/Jockey	Barrier	Top Speed [km/h]	Fastest Section					Margin		Distance Travelled [m]
1	8	DISPUTED RIVER	8	65.5	0:11.37	0:47.28 [6]	0:35.44 [6]	0:23.95 [6]	0:12.58 [1]	2:20.43	0:35.44	
		Jake Bayliss		600m	400m	(0:11.84)	(0:11.49)	(0:11.37)	(0:12.58)			
2	6	OAKFIELD WALLABY	6	65.2	0:11.57	0:47.57 [5]	0:35.89 [3]	0:24.32 [4]	0:12.65 [5]	1.09L	0:35.89	+4
		Andrew Mallyon		600m	600m	(0:11.68)	(0:11.57)	(0:11.67)	(0:12.65)			
3	4	CLYDE	4	63.7	0:11.53	0:47.76 [3]	0:35.81 [5]	0:24.28 [5]	0:12.71 [2]	1.12L	0:35.81	-5
		Marnu Potgieter		600m	600m	(0:11.95)	(0:11.53)	(0:11.57)	(0:12.71)			
4	9	HAROLD THE GREAT	9	64.9	0:11.45	0:47.30 [7]	0:35.59 [7]	0:24.14 [7]	0:12.62 [7]	1.26L	0:35.59	+6
		Mark Du Plessis		600m	600m	(0:11.71)	(0:11.45)	(0:11.52)	(0:12.62)			
5	2	AIN'T HE GRAND	2	63.7	0:11.48	0:47.75 [4]	0:35.94 [4]	0:24.46 [3]	0:12.75 [3]	1.44L	0:35.94	+4
		Bailey Wheeler		600m	600m	(0:11.81)	(0:11.48)	(0:11.71)	(0:12.75)			
6	5	DENILIQUIN	5	63.5	0:11.61	0:48.24 [1]	0:36.27 [1]	0:24.66 [2]	0:12.89 [6]	2.51L	0:36.27	+4
		Michael Rodd		600m	600m	(0:11.97)	(0:11.61)	(0:11.77)	(0:12.89)			
7	1	FLYING JOY	1	64.2	0:11.56	0:48.10 [2]	0:36.30 [2]	0:24.74 [1]	0:12.94 [4]	2.79L	0:36.30	-2
		Cejay Graham		600m	600m	(0:11.80)	(0:11.56)	(0:11.80)	(0:12.94)			

Scratched: Sea Treasures (#11), Chayse 'N' Artie (#3), Beckford (#7), Shezadandi (#10)





No data available

NA

SCN Saddle cloth number
DNF Did not finish

DNF Did not finishDNT Did not track





Horse/Jockey Name	Disputed River
Final Rank	1
Fastest Section Time (Section)	0:11.37 (400m)
Top Speed [km/h] (Section)	65.5 (600m)
Race State	Finished



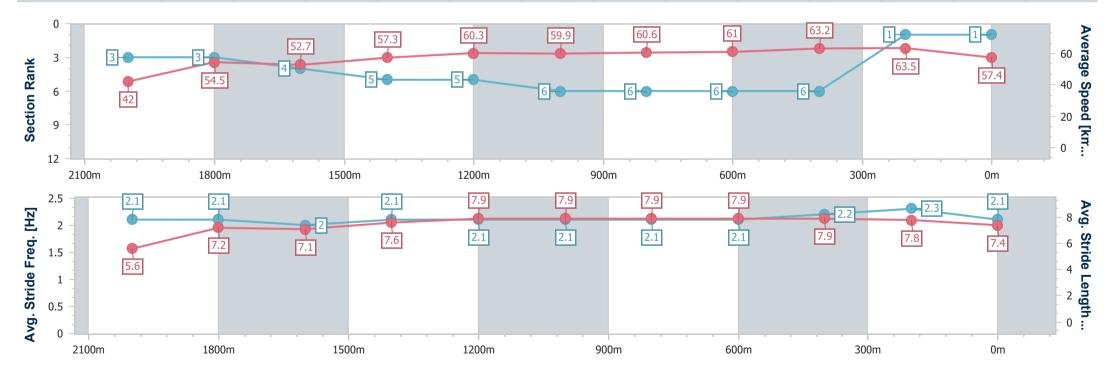
Race 4: BECOME A BRC MEMBER BENCHMARK 78 Handicap - 2206m

02 March 2024 - 14:00 B R I S



Track Rating: Good 4, Weather: Fine, Rail Position: +7m Entire

Section	Overall	2000m	1800m	1600m	1400m	1200m	1000m	800m	600m	400m	200m	
Section Times	2:20.43 [1] (0:17.60)	2:02.83 [3] (0:13.17)	1:49.66 [3] (0:13.71)	1:35.95 [4] (0:12.67)	1:23.28 [5] (0:11.96)	1:11.32 [5] (0:12.04)	0:59.28 [6] (0:12.00)	0:47.28 [6] (0:11.84)	0:35.44 [6] (0:11.49)	0:23.95 [6] (0:11.37)	0:12.58 [1] (0:12.58)	
Average Speed [km/h]	42.0	54.5	52.7	57.3	60.3	59.9	60.6	61.0	63.2	63.5	57.4	
Top Speed [km/h]	58.9	56.2	53.7	60.8	61.2	60.7	62.4	62.0	65.5	65.0	62.2	
Avg. Dist. to Rail [m]	7.8	1.1	1.0	1.8	1.9	2.3	2.0	1.4	1.4	3.4	4.7	
Avg. Stride Freq. [Hz]	2.1	2.1	2.0	2.1	2.1	2.1	2.1	2.1	2.2	2.3	2.1	
Avg. Stride Length [m]	5.6	7.2	7.1	7.6	7.9	7.9	7.9	7.9	7.9	7.8	7.4	



Report Created: Sat 2 March 2024 14:13 GMT+10

[] Ranking at each section and finish

-:--.- No data available at this section

NA No data available



Page 3/9



Horse/Jockey Name	Oakfield Wallaby
Final Rank	2
Fastest Section Time (Section)	0:11.57 (600m)
Top Speed [km/h] (Section)	65.2 (600m)
Race State	Finished



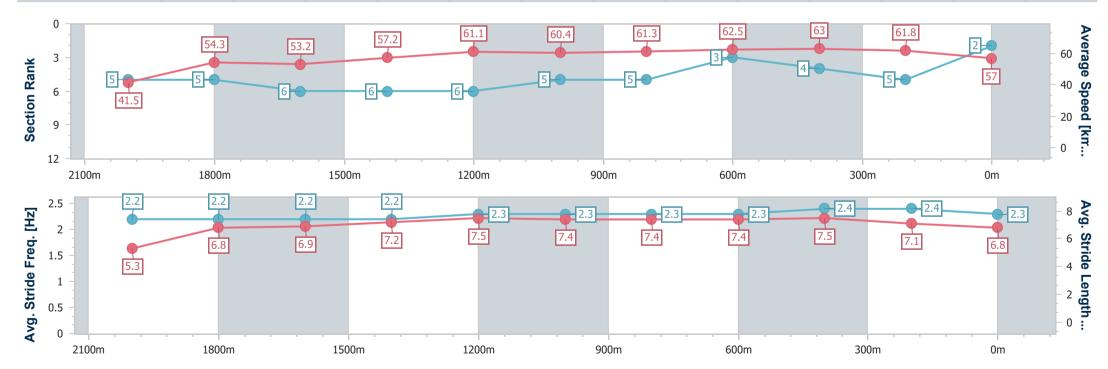
Race 4: BECOME A BRC MEMBER BENCHMARK 78 Handicap - 2206m

BRISBANE
RACING CLUB

02 March 2024 - 14:00

Track Rating: Good 4, Weather: Fine, Rail Position: +7m Entire

Section	Overall	2000m	1800m	1600m	1400m	1200m	1000m	800m	600m	400m	200m	
Section Times	2:20.62 [2] (0:17.87)	2:02.75 [5] (0:13.19)	1:49.56 [5] (0:13.66)	1:35.90 [6] (0:12.63)	1:23.27 [6] (0:11.85)	1:11.42 [6] (0:11.92)	0:59.50 [5] (0:11.93)	0:47.57 [5] (0:11.68)	0:35.89 [3] (0:11.57)	0:24.32 [4] (0:11.67)	0:12.65 [5] (0:12.65)	
Average Speed [km/h]	41.5	54.3	53.2	57.2	61.1	60.4	61.3	62.5	63.0	61.8	57.0	
Top Speed [km/h]	58.0	56.0	54.1	61.8	62.0	61.6	63.0	63.8	65.2	63.8	60.0	
Avg. Dist. to Rail [m]	7.5	1.1	1.3	2.1	2.7	3.3	3.0	2.7	3.0	4.4	4.7	
Avg. Stride Freq. [Hz]	2.2	2.2	2.2	2.2	2.3	2.3	2.3	2.3	2.4	2.4	2.3	
Avg. Stride Length [m]	5.3	6.8	6.9	7.2	7.5	7.4	7.4	7.4	7.5	7.1	6.8	



Report Created: Sat 2 March 2024 14:13 GMT+10

[] Ranking at each section and finish

-:--- No data available at this section

NA No data available



Page 4/9



Horse/Jockey Name Clyde Final Rank 3 Fastest Section Time (Section) Top Speed [km/h] (Section) Race State Clyde 63.7 (600m) Finished



Eagle Farm QLD Professional

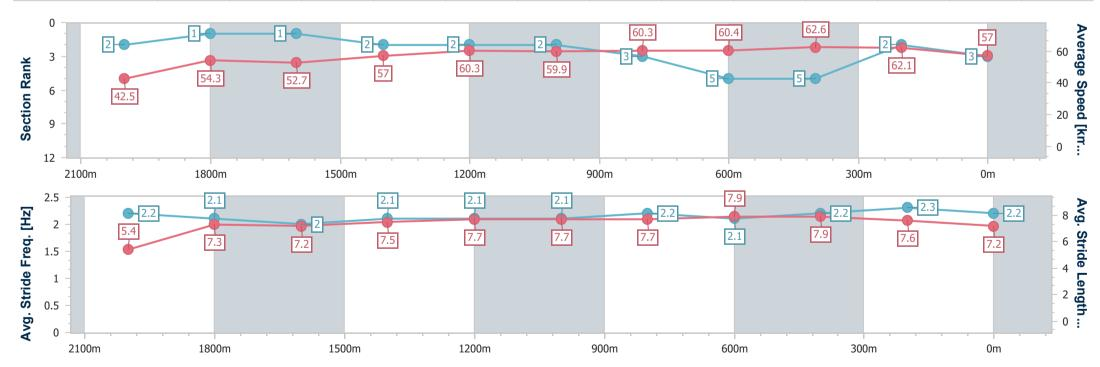
Race 4: BECOME A BRC MEMBER BENCHMARK 78 Handicap - 2206m



02 March 2024 - 14:00

Track Rating: Good 4, Weather: Fine, Rail Position: +7m Entire

Section	Overall	2000m	1800m	1600m	1400m	1200m	1000m	800m	600m	400m	200m	
Section Times	2:20.62 [3] (0:17.40)	2:03.22 [2] (0:13.04)	1:50.18 [1] (0:13.68)	1:36.50 [1] (0:12.67)	1:23.83 [2] (0:11.96)	1:11.87 [2] (0:12.09)	0:59.78 [2] (0:12.02)	0:47.76 [3] (0:11.95)	0:35.81 [5] (0:11.53)	0:24.28 [5] (0:11.57)	0:12.71 [2] (0:12.71)	
Average Speed [km/h]	42.5	54.3	52.7	57.0	60.3	59.9	60.3	60.4	62.6	62.1	57.0	
Top Speed [km/h]	61.1	55.7	53.5	60.6	60.9	60.5	62.3	61.1	63.7	63.1	60.3	
Avg. Dist. to Rail [m]	9.5	2.5	0.5	1.3	1.6	2.1	1.8	1.0	0.3	1.2	2.8	
Avg. Stride Freq. [Hz]	2.2	2.1	2.0	2.1	2.1	2.1	2.2	2.1	2.2	2.3	2.2	
Avg. Stride Length [m]	5.4	7.3	7.2	7.5	7.7	7.7	7.7	7.9	7.9	7.6	7.2	



Report Created: Sat 2 March 2024 14:13 GMT+10

[] Ranking at each section and finish

-:--- No data available at this section

NA No data available



Page 5/9



Horse/Jockey Name **Harold The Great Final Rank** 0:11.45 (600m) **Fastest Section Time (Section)** Top Speed [km/h] (Section) 64.9 (600m) Race State Finished



Eagle Farm QLD Professional

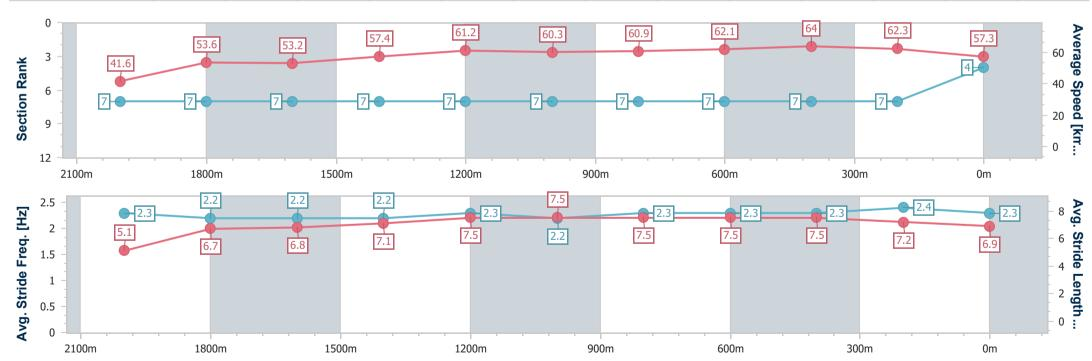
Race 4: BECOME A BRC MEMBER BENCHMARK 78 Handicap -2206m

BRISBANE RACING CLUB

02 March 2024 - 14:00

Track Rating: Good 4, Weather: Fine, Rail Position: +7m Entire

Section	Overall	2000m	1800m	1600m	1400m	1200m	1000m	800m	600m	400m	200m	
Section Times	2:20.64 [4] (0:17.87)	2:02.77 [7] (0:13.45)	1:49.32 [7] (0:13.67)	1:35.65 [7] (0:12.68)	1:22.97 [7] (0:11.76)	1:11.21 [7] (0:11.96)	0:59.25 [7] (0:11.95)	0:47.30 [7] (0:11.71)	0:35.59 [7] (0:11.45)	0:24.14 [7] (0:11.52)	0:12.62 [7] (0:12.62)	
Average Speed [km/h]	41.6	53.6	53.2	57.4	61.2	60.3	60.9	62.1	64.0	62.3	57.3	
Top Speed [km/h]	57.9	56.6	54.2	62.1	62.4	61.4	63.4	63.4	64.9	64.8	59.7	
Avg. Dist. to Rail [m]	8.3	0.6	2.1	2.5	1.8	2.3	2.3	2.2	2.7	4.5	7.1	
Avg. Stride Freq. [Hz]	2.3	2.2	2.2	2.2	2.3	2.2	2.3	2.3	2.3	2.4	2.3	
Avg. Stride Length [m]	5.1	6.7	6.8	7.1	7.5	7.5	7.5	7.5	7.5	7.2	6.9	



Report Created: Sat 2 March 2024 14:13 GMT+10

[] Ranking at each section and finish

No data available at this section -0----

NA No data available



Page 6/9



Horse/Jockey Name Ain't He Grand Final Rank 5 Fastest Section Time (Section) Top Speed [km/h] (Section) Race State Ain't He Grand 63.7 (600m) Finished



Eagle Farm QLD Professional

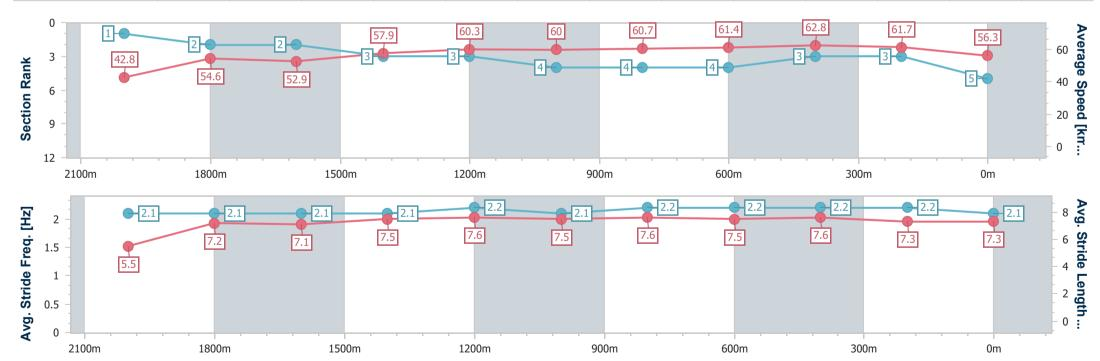
Race 4: BECOME A BRC MEMBER BENCHMARK 78 Handicap - 2206m



02 March 2024 - 14:00

Track Rating: Good 4, Weather: Fine, Rail Position: +7m Entire

Section	Overall	2000m	1800m	1600m	1400m	1200m	1000m	800m	600m	400m	200m	
Section Times	2:20.68 [5] (0:17.34)	2:03.34 [1] (0:13.26)	1:50.08 [2] (0:13.77)	1:36.31 [2] (0:12.53)	1:23.78 [3] (0:11.95)	1:11.83 [3] (0:12.05)	0:59.78 [4] (0:12.03)	0:47.75 [4] (0:11.81)	0:35.94 [4] (0:11.48)	0:24.46 [3] (0:11.71)	0:12.75 [3] (0:12.75)	
Average Speed [km/h]	42.8	54.6	52.9	57.9	60.3	60.0	60.7	61.4	62.8	61.7	56.3	
Top Speed [km/h]	61.3	56.5	53.5	61.6	61.1	61.5	61.4	62.4	63.7	63.7	59.5	
Avg. Dist. to Rail [m]	9.4	0.9	2.7	2.7	2.8	3.4	2.9	1.5	0.3	1.5	4.2	
Avg. Stride Freq. [Hz]	2.1	2.1	2.1	2.1	2.2	2.1	2.2	2.2	2.2	2.2	2.1	
Avg. Stride Length [m]	5.5	7.2	7.1	7.5	7.6	7.5	7.6	7.5	7.6	7.3	7.3	



Report Created: Sat 2 March 2024 14:13 GMT+10

[] Ranking at each section and finish

-:--- No data available at this section

NA No data available



Page 7/9



Horse/Jockey Name	Deniliquin
Final Rank	6
Fastest Section Time (Section)	0:11.61 (600m)
Top Speed [km/h] (Section)	63.5 (600m)
Race State	Finished



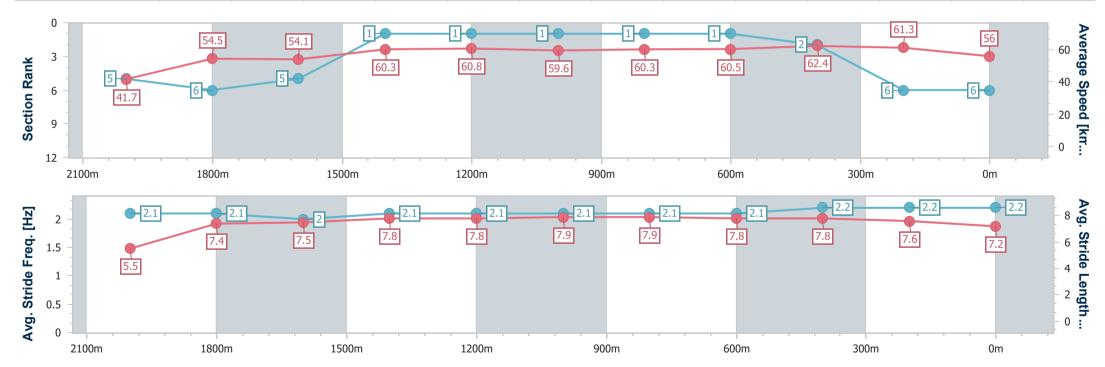
Race 4: BECOME A BRC MEMBER BENCHMARK 78 Handicap - 2206m



02 March 2024 - 14:00

Track Rating: Good 4, Weather: Fine, Rail Position: +7m Entire

Section	Overall	2000m	1800m	1600m	1400m	1200m	1000m	800m	600m	400m	200m	
Section Times	2:20.86 [6] (0:17.87)	2:02.99 [5] (0:13.19)	1:49.80 [6] (0:13.51)	1:36.29 [5] (0:12.06)	1:24.23 [1] (0:11.86)	1:12.37 [1] (0:12.10)	1:00.27 [1] (0:12.03)	0:48.24 [1] (0:11.97)	0:36.27 [1] (0:11.61)	0:24.66 [2] (0:11.77)	0:12.89 [6] (0:12.89)	
Average Speed [km/h]	41.7	54.5	54.1	60.3	60.8	59.6	60.3	60.5	62.4	61.3	56.0	
Top Speed [km/h]	57.7	57.8	58.7	61.2	63.0	60.1	60.7	60.9	63.5	63.1	59.2	
Avg. Dist. to Rail [m]	8.0	0.5	2.3	2.6	1.8	2.2	2.0	1.5	1.5	1.5	2.1	
Avg. Stride Freq. [Hz]	2.1	2.1	2.0	2.1	2.1	2.1	2.1	2.1	2.2	2.2	2.2	
Avg. Stride Length [m]	5.5	7.4	7.5	7.8	7.8	7.9	7.9	7.8	7.8	7.6	7.2	



Report Created: Sat 2 March 2024 14:13 GMT+10

[] Ranking at each section and finish

-:---- No data available at this section

NA No data available



Page 8/9



Horse/Jockey Name Flying Joy Final Rank 7 Fastest Section Time (Section) 0:11.56 (600m) Top Speed [km/h] (Section) 64.2 (600m) Race State Finished



Eagle Farm QLD Professional

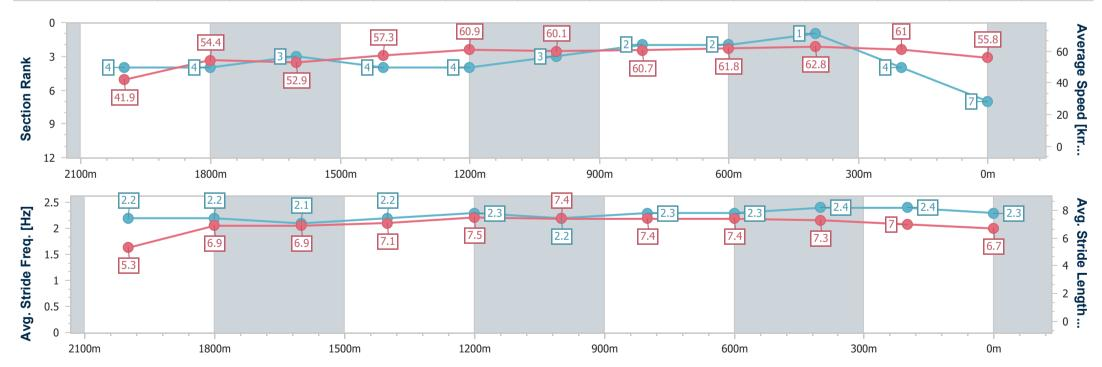
Race 4: BECOME A BRC MEMBER BENCHMARK 78 Handicap - 2206m



02 March 2024 - 14:00

Track Rating: Good 4, Weather: Fine, Rail Position: +7m Entire

Section	Overall	2000m	1800m	1600m	1400m	1200m	1000m	800m	600m	400m	200m	
Section Times	2:20.90 [7] (0:17.66)	2:03.24 [4] (0:13.12)	1:50.12 [4] (0:13.65)	1:36.47 [3] (0:12.59)	1:23.88 [4] (0:11.84)	1:12.04 [4] (0:11.99)	1:00.05 [3] (0:11.95)	0:48.10 [2] (0:11.80)	0:36.30 [2] (0:11.56)	0:24.74 [1] (0:11.80)	0:12.94 [4] (0:12.94)	
Average Speed [km/h]	41.9	54.4	52.9	57.3	60.9	60.1	60.7	61.8	62.8	61.0	55.8	
Top Speed [km/h]	57.4	55.9	54.4	61.7	61.6	61.5	62.2	62.5	64.2	63.8	58.0	
Avg. Dist. to Rail [m]	7.8	1.3	0.5	1.6	0.6	1.0	1.6	2.7	1.7	1.0	3.5	
Avg. Stride Freq. [Hz]	2.2	2.2	2.1	2.2	2.3	2.2	2.3	2.3	2.4	2.4	2.3	
Avg. Stride Length [m]	5.3	6.9	6.9	7.1	7.5	7.4	7.4	7.4	7.3	7.0	6.7	



Report Created: Sat 2 March 2024 14:13 GMT+10

[] Ranking at each section and finish

-:--- No data available at this section

NA No data available





Race 5: NOVA 106.9 BENCHMARK 78 Handicap - 1400m





Track Rating: Good 4, Weather: Fine, Rail Position: +7m Entire

Section Field		i				Overall 1:22.54 (0:13.40)	1200m 1:09.14 (0:11.54)	1000m 0:57.60 (0:11.46)	800m 0:46.14 (0:11.51)	600m 0:34.63 (0:11.37)	400m 0:23.26 (0:11.16)	Last 600m 0:34.63	
Rank	TAB	Horse/Jockey	Barrier	Top Speed [km/h]	Fastest Section								Distance Travelled [m]
1	9	HELLAVADANCER	9	67.4	0:10.96	1:22.54 [1]	1:08.58 [4]	0:57.23 [4]	0:45.62 [4]	0:34.23 [3]	0:23.03 [3]	0:34.23	
		Andrew Mallyon		400m	400m	(0:13.96)	(0:11.35)	(0:11.61)	(0:11.39)	(0:11.20)	(0:10.96)		
1	8	WINSTON SMURFHILL	8	66.1	0:11.16	1:22.54 [1]	1:08.90 [2]	0:57.60 [1]	0:46.14 [1]	0:34.63 [1]	0:23.26 [1]	0:34.63	-4
		Nikita Beriman		400m	400m	(0:13.64)	(0:11.30)	(0:11.46)	(0:11.51)	(0:11.37)	(0:11.16)		
3	11	NAVAL TRADER	11	67.2	0:10.97	1:22.59 [3]	1:08.36 [6]	0:56.95 [6]	0:45.41 [6]	0:34.04 [5]	0:22.84 [5]	0:34.04	-5
		Boris Thornton		400m	400m	(0:14.23)	(0:11.41)	(0:11.54)	(0:11.37)	(0:11.20)	(0:10.97)		
4	3	PATTON	3	66.8	0:10.95	1:22.79 [4]	1:08.72 [5]	0:57.16 [5]	0:45.62 [5]	0:34.24 [6]	0:23.04 [6]	0:34.24	-1
		Ryan Maloney		400m	400m	(0:14.07)	(0:11.56)	(0:11.54)	(0:11.38)	(0:11.20)	(0:10.95)		
5	6	RENOUF	6	66.3	0:11.15	1:22.85 [5]	1:09.12 [3]	0:57.67 [3]	0:46.02 [3]	0:34.43 [4]	0:23.22 [4]	0:34.43	+2
		Sean Cormack		600m	400m	(0:13.73)	(0:11.45)	(0:11.65)	(0:11.59)	(0:11.21)	(0:11.15)		
6	5	CENTRESTONE	5	67.5	0:11.04	1:22.98 [6]	1:08.68 [8]	0:57.13 [7]	0:45.59 [7]	0:34.26 [7]	0:23.19 [7]	0:34.26	-2
		James Orman		400m	400m	(0:14.30)	(0:11.55)	(0:11.54)	(0:11.33)	(0:11.07)	(0:11.04)		
7	7	AFRICAN DAISY	7	66.6	0:11.25	1:23.36 [7]	1:09.96 [1]	0:58.41 [2]	0:46.79 [2]	0:35.27 [2]	0:23.91 [2]	0:35.27	+7
		Bailey Wheeler		400m	400m	(0:13.40)	(0:11.55)	(0:11.62)	(0:11.52)	(0:11.36)	(0:11.25)		
8	2	HARD REYVA	2	68.4	0:10.99	1:23.53 [8]	1:09.05 [9]	0:57.46 [10]	0:45.85 [10]	0:34.48 [10]	0:23.37 [9]	0:34.48	-3
		Robbie Dolan		400m	400m	(0:14.48)	(0:11.59)	(0:11.61)	(0:11.37)	(0:11.11)	(0:10.99)		
9	4	SIREN ROCK	4	67.5	0:11.09	1:23.67 [9]	1:09.39 [7]	0:57.66 [9]	0:46.03 [9]	0:34.64 [9]	0:23.43 [10]	0:34.64	+4
		Cejay Graham		600m	400m	(0:14.28)	(0:11.73)	(0:11.63)	(0:11.39)	(0:11.21)	(0:11.09)		
10	10	TEXAS	10	66.2	0:11.15	1:23.76 [10]	1:09.22 [10]	0:57.79 [8]	0:46.25 [8]	0:34.87 [8]	0:23.66 [8]	0:34.87	-8
		Jake Bayliss		400m	400m	(0:14.54)	(0:11.43)	(0:11.54)	(0:11.38)	(0:11.21)	(0:11.15)		

Scratched: Rejoiced (#1)

Report Created: Sat 2 March 2024 15:23 GMT+10 (Note: Timing is based on position data)

[] Ranking at each section and finish No data available at this section

No data available NA

SCN Saddle cloth number DNF Did not finish Did not track

DNT

Page 1/12



Race 5: NOVA 106.9 BENCHMARK 78 Handicap - 1400m





Track Rating: Good 4, Weather: Fine, Rail Position: +7m Entire

Section	200m	Last 600m
Field Times	0:12.10	0:34.63
	(0:12.10)	

						(0112110)			
Rank	TAB	B Horse/Jockey	Barrier	Top Speed [km/h]	Fastest Section		Margin		Distance Travelled [m]
1	9	HELLAVADANCER	9	67.4	0:10.96	0:12.07 [2]	1:22.54	0:34.23	
		Andrew Mallyon		400m	400m	(0:12.07)			
1	8	WINSTON SMURFHILL	8	66.1	0:11.16	0:12.10 [1]	1:22.54	0:34.63	-4
		Nikita Beriman		400m	400m	(0:12.10)			
3	11	NAVAL TRADER	11	67.2	0:10.97	0:11.87 [5]	0.3L	0:34.04	-5
		Boris Thornton		400m	400m	(0:11.87)			
4	3	PATTON	3	66.8	0:10.95	0:12.09 [4]	1.45L	0:34.24	-1
		Ryan Maloney		400m	400m	(0:12.09)			
5	6	RENOUF	6	66.3	0:11.15	0:12.07 [6]	1.84L	0:34.43	+2
		Sean Cormack		600m	400m	(0:12.07)			
6	5	CENTRESTONE	5	67.5	0:11.04	0:12.15 [7]	2.6L	0:34.26	-2
		James Orman		400m	400m	(0:12.15)			
7	7	AFRICAN DAISY	7	66.6	0:11.25	0:12.66 [3]	4.8L	0:35.27	+7
		Bailey Wheeler		400m	400m	(0:12.66)			
8	2	HARD REYVA	2	68.4	0:10.99	0:12.38 [8]	5.84L	0:34.48	-3
		Robbie Dolan		400m	400m	(0:12.38)			
9	4	SIREN ROCK	4	67.5	0:11.09	0:12.34 [10]	6.64L	0:34.64	+4
		Cejay Graham		600m	400m	(0:12.34)			
10	10	TEXAS	10	66.2	0:11.15	0:12.51 [9]	7.19L	0:34.87	-8
		Jake Bayliss		400m	400m	(0:12.51)			

Scratched: Rejoiced (#1)

NA

Report Created: Sat 2 March 2024 15:23 GMT+10 (Note: Timing is based on position data)

[] Ranking at each section and finish
---- No data available at this section

No data available at this section
No data available

SCN Saddle cloth number
DNF Did not finish
DNT Did not track





Horse/Jockey Name	Hellavadancer
Final Rank	1
Fastest Section Time (Section)	0:10.96 (400m)
Top Speed [km/h] (Section)	67.4 (400m)
Race State	Finished



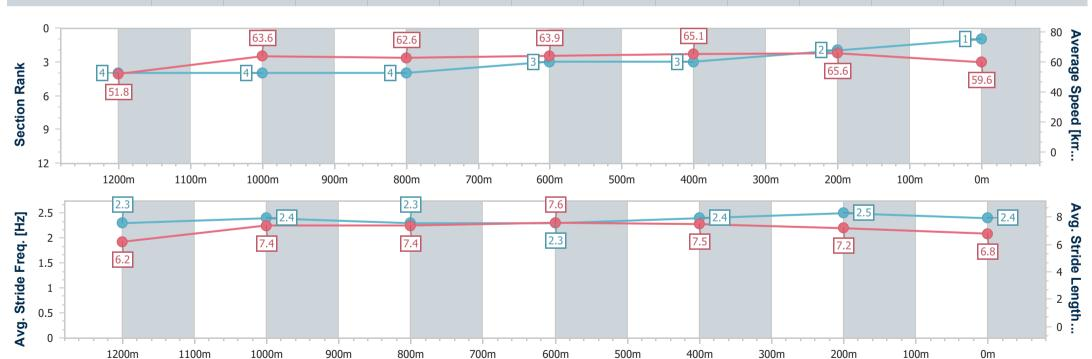
Race 5: NOVA 106.9 BENCHMARK 78 Handicap - 1400m



02 March 2024 - 14:33

Track Rating: Good 4, Weather: Fine, Rail Position: +7m Entire

Section	Overall	1200m	1000m	800m	600m	400m	200m	
Section Times	1:22.54 [1] (0:13.96)	1:08.58 [4] (0:11.35)	0:57.23 [4] (0:11.61)	0:45.62 [4] (0:11.39)	0:34.23 [3] (0:11.20)	0:23.03 [3] (0:10.96)	0:12.07 [2] (0:12.07)	
Average Speed [km/h]	51.8	63.6	62.6	63.9	65.1	65.6	59.6	
Top Speed [km/h]	64.8	64.7	63.9	64.5	66.5	67.4	63.8	
Avg. Dist. to Rail [m]	6.6	2.5	2.2	2.4	2.5	4.7	4.9	
Avg. Stride Freq. [Hz]	2.3	2.4	2.3	2.3	2.4	2.5	2.4	
Avg. Stride Length [m]	6.2	7.4	7.4	7.6	7.5	7.2	6.8	



Report Created: Sat 2 March 2024 15:23 GMT+10

[] Ranking at each section and finish

-:--- No data available at this section

NA No data available



Page 3/12



Horse/Jockey Name	Winston Smurfhill
Final Rank	1
Fastest Section Time (Section)	0:11.16 (400m)
Top Speed [km/h] (Section)	66.1 (400m)
Race State	Finished



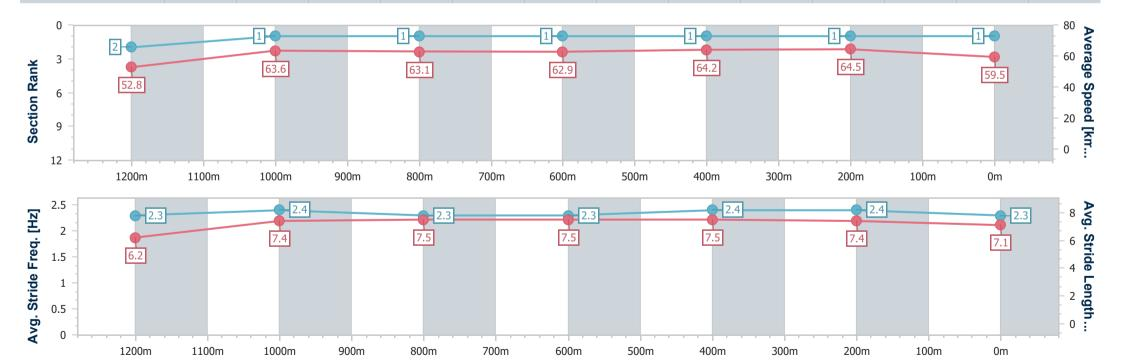
Race 5: NOVA 106.9 BENCHMARK 78 Handicap - 1400m



02 March 2024 - 14:33

Track Rating: Good 4, Weather: Fine, Rail Position: +7m Entire

Section	Overall	1200m	1000m	800m	600m	400m	200m
Section Times	1:22.54 [1] (0:13.64)	1:08.90 [2] (0:11.30)	0:57.60 [1] (0:11.46)	0:46.14 [1] (0:11.51)	0:34.63 [1] (0:11.37)	0:23.26 [1] (0:11.16)	0:12.10 [1] (0:12.10)
Average Speed [km/h]	52.8	63.6	63.1	62.9	64.2	64.5	59.5
Top Speed [km/h]	65.5	65.4	64.0	64.1	65.3	66.1	62.3
Avg. Dist. to Rail [m]	2.2	0.4	0.4	1.7	2.6	2.8	2.1
Avg. Stride Freq. [Hz]	2.3	2.4	2.3	2.3	2.4	2.4	2.3
Avg. Stride Length [m]	6.2	7.4	7.5	7.5	7.5	7.4	7.1



Report Created: Sat 2 March 2024 15:23 GMT+10

[] Ranking at each section and finish

-:--- No data available at this section

NA No data available



Page 4/12



Horse/Jockey Name	Naval Trader
Final Rank	3
Fastest Section Time (Section)	0:10.97 (400m)
Top Speed [km/h] (Section)	67.2 (400m)
Race State	Finished



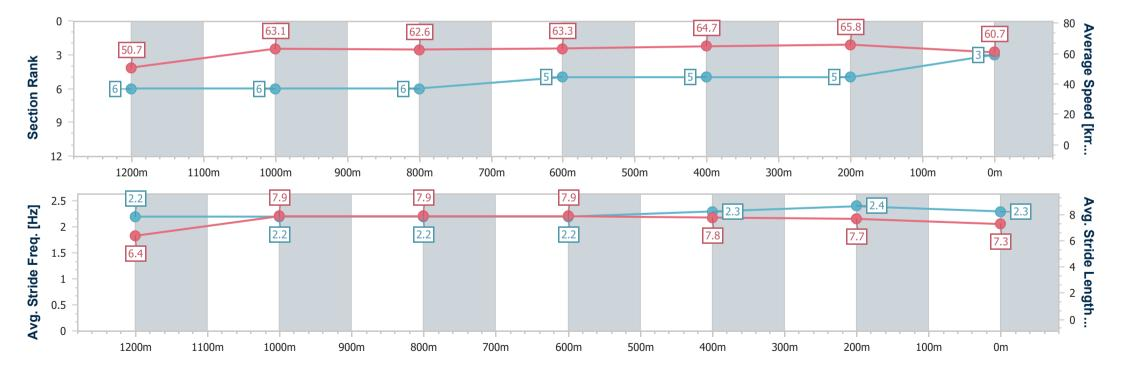
Race 5: NOVA 106.9 BENCHMARK 78 Handicap - 1400m



02 March 2024 - 14:33

Track Rating: Good 4, Weather: Fine, Rail Position: +7m Entire

Section	Overall	1200m	1000m	800m	600m	400m	200m			
Section Times	1:22.59 [3] (0:14.23)	1:08.36 [6] (0:11.41)	0:56.95 [6] (0:11.54)	0:45.41 [6] (0:11.37)	0:34.04 [5] (0:11.20)	0:22.84 [5] (0:10.97)	0:11.87 [5] (0:11.87)			
Average Speed [km/h]	50.7	63.1	62.6	63.3	64.7	65.8	60.7			
Top Speed [km/h]	64.1	64.7	63.4	63.8	67.0	67.2	63.6			
Avg. Dist. to Rail [m]	1.2	1.4	0.7	0.2	1.1	2.2	4.0			
Avg. Stride Freq. [Hz]	2.2	2.2	2.2	2.2	2.3	2.4	2.3			
Avg. Stride Length [m]	6.4	7.9	7.9	7.9	7.8	7.7	7.3			



Report Created: Sat 2 March 2024 15:23 GMT+10

[] Ranking at each section and finish

-:--- No data available at this section

NA No data available



Page 5/12



Horse/Jockey Name	Patton
Final Rank	4
Fastest Section Time (Section)	0:10.95 (400m)
Top Speed [km/h] (Section)	66.8 (400m)
Race State	Finished



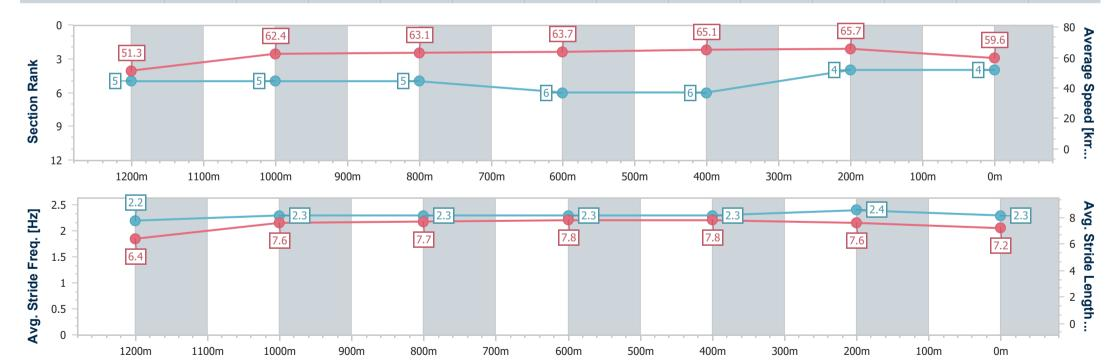
Race 5: NOVA 106.9 BENCHMARK 78 Handicap - 1400m



02 March 2024 - 14:33

Track Rating: Good 4, Weather: Fine, Rail Position: +7m Entire

Section	Overall	1200m	1000m	800m	600m	400m	200m			
Section Times	1:22.79 [4] (0:14.07)	1:08.72 [5] (0:11.56)	0:57.16 [5] (0:11.54)	0:45.62 [5] (0:11.38)	0:34.24 [6] (0:11.20)	0:23.04 [6] (0:10.95)	0:12.09 [4] (0:12.09)			
Average Speed [km/h]	51.3	62.4	63.1	63.7	65.1	65.7	59.6			
Top Speed [km/h]	63.3	63.7	63.8	64.4	66.3	66.8	63.9			
Avg. Dist. to Rail [m]	2.9	2.3	2.1	1.9	2.4	5.9	7.1			
Avg. Stride Freq. [Hz]	2.2	2.3	2.3	2.3	2.3	2.4	2.3			
Avg. Stride Length [m]	6.4	7.6	7.7	7.8	7.8	7.6	7.2			



Report Created: Sat 2 March 2024 15:23 GMT+10

[] Ranking at each section and finish

-:--- No data available at this section

NA No data available



Page 6/12



Horse/Jockey Name	Renouf
Final Rank	5
Fastest Section Time (Section)	0:11.15 (400m)
Top Speed [km/h] (Section)	66.3 (600m)
Race State	Finished



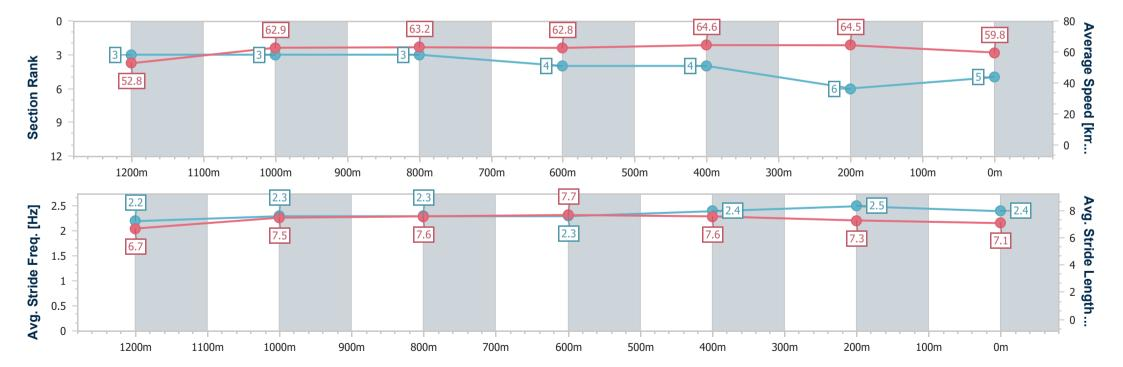
Race 5: NOVA 106.9 BENCHMARK 78 Handicap - 1400m



02 March 2024 - 14:33

Track Rating: Good 4, Weather: Fine, Rail Position: +7m Entire

Section	Overall	1200m	1000m	800m	600m	400m	200m
Section Times	1:22.85 [5] (0:13.73)	1:09.12 [3] (0:11.45)	0:57.67 [3] (0:11.65)	0:46.02 [3] (0:11.59)	0:34.43 [4] (0:11.21)	0:23.22 [4] (0:11.15)	0:12.07 [6] (0:12.07)
Average Speed [km/h]	52.8	62.9	63.2	62.8	64.6	64.5	59.8
Top Speed [km/h]	63.5	64.2	64.6	63.8	66.3	65.2	62.8
Avg. Dist. to Rail [m]	4.8	4.8	3.9	2.6	1.4	4.6	5.2
Avg. Stride Freq. [Hz]	2.2	2.3	2.3	2.3	2.4	2.5	2.4
Avg. Stride Length [m]	6.7	7.5	7.6	7.7	7.6	7.3	7.1



Report Created: Sat 2 March 2024 15:23 GMT+10

[] Ranking at each section and finish

-:--- No data available at this section

NA No data available



Page 7/12



Horse/Jockey Name	Centrestone
Final Rank	6
Fastest Section Time (Section)	0:11.04 (400m)
Top Speed [km/h] (Section)	67.5 (400m)
Race State	Finished



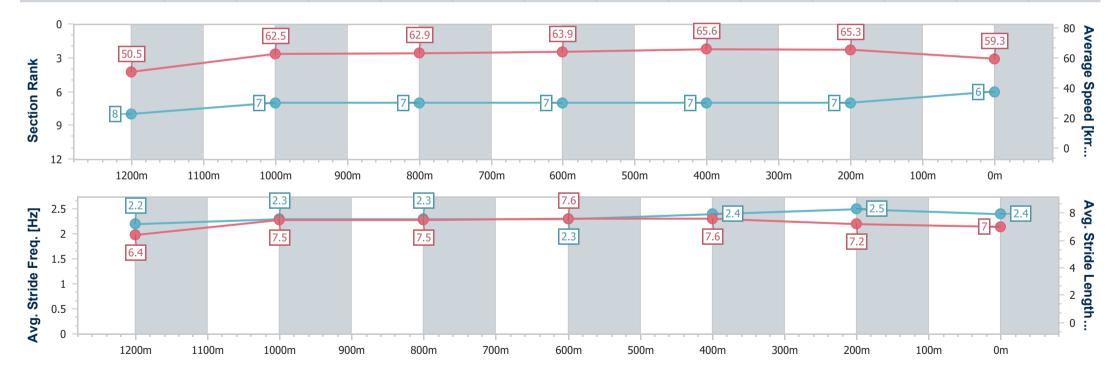
Race 5: NOVA 106.9 BENCHMARK 78 Handicap - 1400m



02 March 2024 - 14:33

Track Rating: Good 4, Weather: Fine, Rail Position: +7m Entire

Section	Overall	1200m	1000m	800m	600m	400m	200m	
Section Times	1:22.98 [6] (0:14.30)	1:08.68 [8] (0:11.55)	0:57.13 [7] (0:11.54)	0:45.59 [7] (0:11.33)	0:34.26 [7] (0:11.07)	0:23.19 [7] (0:11.04)	0:12.15 [7] (0:12.15)	
Average Speed [km/h]	50.5	62.5	62.9	63.9	65.6	65.3	59.3	
Top Speed [km/h]	62.6	64.0	63.8	65.0	67.3	67.5	62.2	
Avg. Dist. to Rail [m]	1.7	2.1	2.0	1.5	2.0	5.9	7.3	
Avg. Stride Freq. [Hz]	2.2	2.3	2.3	2.3	2.4	2.5	2.4	
Avg. Stride Length [m]	6.4	7.5	7.5	7.6	7.6	7.2	7.0	



Report Created: Sat 2 March 2024 15:23 GMT+10

No data available at this section

[] Ranking at each section and finish

NA No data available

-0----



Page 8/12



Horse/Jockey Name	African Daisy
Final Rank	7
Fastest Section Time (Section)	0:11.25 (400m)
Top Speed [km/h] (Section)	66.6 (400m)
Race State	Finished



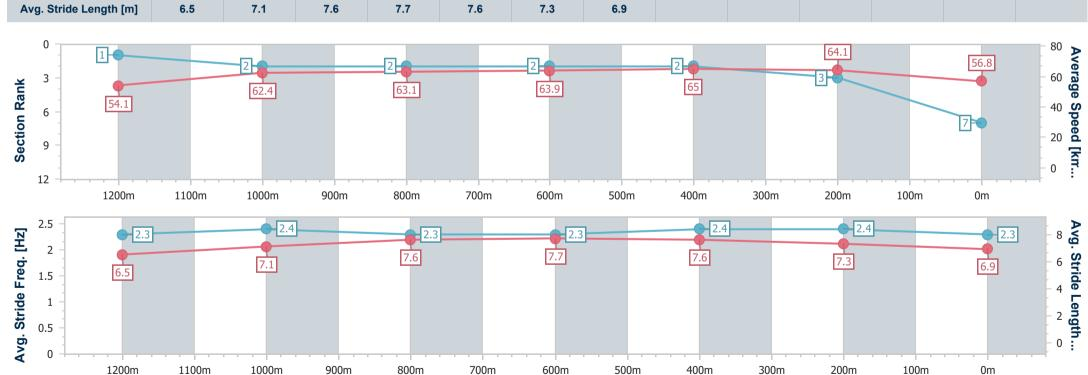
Race 5: NOVA 106.9 BENCHMARK 78 Handicap - 1400m



02 March 2024 - 14:33

Track Rating: Good 4, Weather: Fine, Rail Position: +7m Entire

Section	Overall	1200m	1000m	800m	600m	400m	200m
Section Times	1:23.36 [7] (0:13.40)	1:09.96 [1] (0:11.55)	0:58.41 [2] (0:11.62)	0:46.79 [2] (0:11.52)	0:35.27 [2] (0:11.36)	0:23.91 [2] (0:11.25)	0:12.66 [3] (0:12.66)
Average Speed [km/h]	54.1	62.4	63.1	63.9	65.0	64.1	56.8
Top Speed [km/h]	62.4	64.7	64.7	65.4	66.6	66.6	60.9
Avg. Dist. to Rail [m]	6.4	3.2	3.5	4.7	5.7	6.8	6.9
Avg. Stride Freq. [Hz]	2.3	2.4	2.3	2.3	2.4	2.4	2.3
Avg. Stride Length [m]	6.5	7.1	7.6	7.7	7.6	7.3	6.9



Report Created: Sat 2 March 2024 15:23 GMT+10

[] Ranking at each section and finish

-:--- No data available at this section

NA No data available



Page 9/12



Horse/Jockey Name	Hard Reyva
Final Rank	8
Fastest Section Time (Section)	0:10.99 (400m)
Top Speed [km/h] (Section)	68.4 (400m)
Race State	Finished



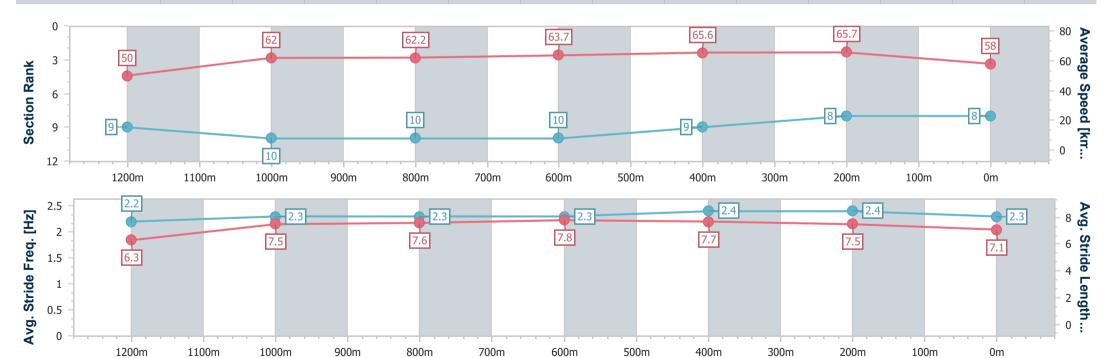
Race 5: NOVA 106.9 BENCHMARK 78 Handicap - 1400m



02 March 2024 - 14:33

Track Rating: Good 4, Weather: Fine, Rail Position: +7m Entire

Section	Overall	1200m	1000m	800m	600m	400m	200m
Section Times	1:23.53 [8] (0:14.48)	1:09.05 [9] (0:11.59)	0:57.46 [10] (0:11.61)	0:45.85 [10] (0:11.37)	0:34.48 [10] (0:11.11)	0:23.37 [9] (0:10.99)	0:12.38 [8] (0:12.38)
Average Speed [km/h]	50.0	62.0	62.2	63.7	65.6	65.7	58.0
Top Speed [km/h]	62.8	64.5	63.4	64.5	67.6	68.4	62.7
Avg. Dist. to Rail [m]	4.6	0.8	0.6	1.6	2.6	5.9	6.7
Avg. Stride Freq. [Hz]	2.2	2.3	2.3	2.3	2.4	2.4	2.3
Avg. Stride Length [m]	6.3	7.5	7.6	7.8	7.7	7.5	7.1



Report Created: Sat 2 March 2024 15:23 GMT+10

[] Ranking at each section and finish

-:--- No data available at this section

NA No data available





Horse/Jockey Name	Siren Rock
Final Rank	9
Fastest Section Time (Section)	0:11.09 (400m)
Top Speed [km/h] (Section)	67.5 (600m)
Paca Stata	Finished



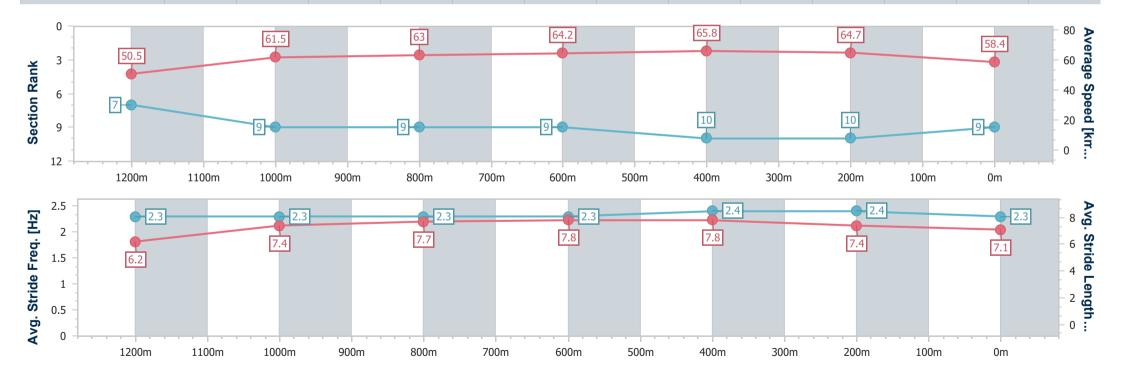
Race 5: NOVA 106.9 BENCHMARK 78 Handicap - 1400m



02 March 2024 - 14:33

Track Rating: Good 4, Weather: Fine, Rail Position: +7m Entire

Section	Overall	1200m	1000m	800m	600m	400m	200m
Section Times	1:23.67 [9] (0:14.28)	1:09.39 [7] (0:11.73)	0:57.66 [9] (0:11.63)	0:46.03 [9] (0:11.39)	0:34.64 [9] (0:11.21)	0:23.43 [10] (0:11.09)	0:12.34 [10] (0:12.34)
Average Speed [km/h]	50.5	61.5	63.0	64.2	65.8	64.7	58.4
Top Speed [km/h]	62.6	64.1	64.0	65.2	67.5	67.4	61.6
Avg. Dist. to Rail [m]	4.8	2.8	2.8	3.6	4.8	7.1	7.1
Avg. Stride Freq. [Hz]	2.3	2.3	2.3	2.3	2.4	2.4	2.3
Avg. Stride Length [m]	6.2	7.4	7.7	7.8	7.8	7.4	7.1



Report Created: Sat 2 March 2024 15:23 GMT+10

[] Ranking at each section and finish

-:--.- No data available at this section **NA** No data available





Horse/Jockey Name	Texas
Final Rank	10
Fastest Section Time (Section)	0:11.15 (400m)
Top Speed [km/h] (Section)	66.2 (400m)
Race State	Finished



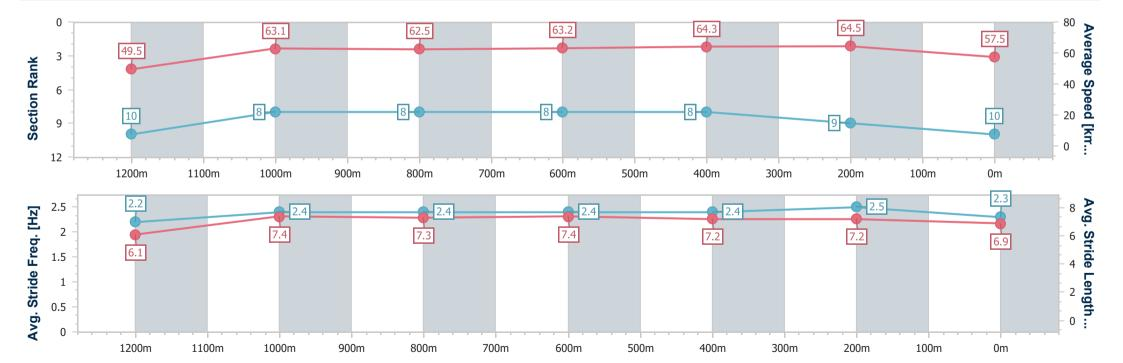
Race 5: NOVA 106.9 BENCHMARK 78 Handicap - 1400m



02 March 2024 - 14:33

Track Rating: Good 4, Weather: Fine, Rail Position: +7m Entire

Section	Overall	1200m	1000m	800m	600m	400m	200m			
Section Times	1:23.76 [10] (0:14.54)	1:09.22 [10] (0:11.43)	0:57.79 [8] (0:11.54)	0:46.25 [8] (0:11.38)	0:34.87 [8] (0:11.21)	0:23.66 [8] (0:11.15)	0:12.51 [9] (0:12.51)			
Average Speed [km/h]	49.5	63.1	62.5	63.2	64.3	64.5	57.5			
Top Speed [km/h]	63.9	64.2	63.8	64.4	66.1	66.2	61.0			
Avg. Dist. to Rail [m]	2.1	1.0	0.4	0.7	0.6	3.3	3.8			
Avg. Stride Freq. [Hz]	2.2	2.4	2.4	2.4	2.4	2.5	2.3			
Avg. Stride Length [m]	6.1	7.4	7.3	7.4	7.2	7.2	6.9			



Report Created: Sat 2 March 2024 15:23 GMT+10

[] Ranking at each section and finish

-:--- No data available at this section

NA No data available



Page 12/12



Race 6: ROKU GIN Class 1 Handicap - 1400m

02 March 2024 - 15:11



Track Rating: Good 4, Weather: Fine, Rail Position: +7m Entire

Section Field		;				Overall 1:23.61 (0:13.86)	1200m 1:09.75 (0:11.80)	1000m 0:57.95 (0:11.84)	800m 0:46.11 (0:11.50)	600m 0:34.61 (0:11.25)	400m 0:23.36 (0:11.20)	Last 600m 0:34.61	
Rank	TAB	B Horse/Jockey	Barrier	Top Speed [km/h]	Fastest Section								Distance Travelled [m]
1	9	MILIARENSE	9	65.8	0:11.20	1:23.61 [1]	1:09.75 [1]	0:57.95 [1]	0:46.11 [1]	0:34.61 [1]	0:23.36 [1]	0:34.61	
		Samantha Collett		400m	400m	(0:13.86)	(0:11.80)	(0:11.84)	(0:11.50)	(0:11.25)	(0:11.20)		
2	17	WHO ORDERED DAFISH	17	68.3	0:10.93	1:23.66 [2]	1:09.03 [8]	0:57.27 [7]	0:45.41 [7]	0:33.86 [8]	0:22.93 [6]	0:33.86	+1
		Cejay Graham		600m	600m	(0:14.63)	(0:11.76)	(0:11.86)	(0:11.55)	(0:10.93)	(0:11.03)		
3	8	VICTORIA ROC	8	65.4	0:11.15	1:23.74 [3]	1:09.51 [3]	0:57.73 [4]	0:45.86 [4]	0:34.31 [4]	0:23.16 [4]	0:34.31	+0
		Marnu Potgieter		400m	600m	(0:14.23)	(0:11.78)	(0:11.87)	(0:11.55)	(0:11.15)	(0:11.24)		
4	1	QUARANTINE DREAMS	1	66.7	0:11.04	1:23.78 [4]	1:09.43 [5]	0:57.56 [6]	0:45.80 [5]	0:34.21 [6]	0:23.17 [5]	0:34.21	+9
		Bailey Wheeler		400m	600m	(0:14.35)	(0:11.87)	(0:11.76)	(0:11.59)	(0:11.04)	(0:11.11)		
5	13	MORE LOVE	13	67.3	0:11.14	1:23.90 [5]	1:09.59 [4]	0:58.03 [3]	0:46.11 [3]	0:34.59 [3]	0:23.45 [3]	0:34.59	+8
		Rikki Jamieson		600m	600m	(0:14.31)	(0:11.56)	(0:11.92)	(0:11.52)	(0:11.14)	(0:11.25)		
6	14	UNLEASH	14	66.4	0:11.21	1:24.03 [6]	1:09.90 [2]	0:58.16 [2]	0:46.45 [2]	0:34.84 [2]	0:23.63 [2]	0:34.84	+6
		Mark Du Plessis		400m	600m	(0:14.13)	(0:11.74)	(0:11.71)	(0:11.61)	(0:11.21)	(0:11.22)		
7	4	TRANSATLANTIC	4	67.8	0:10.94	1:24.14 [7]	1:09.44 [9]	0:57.55 [11]	0:45.51 [11]	0:33.99 [11]	0:22.80 [11]	0:33.99	+12
		James Orman		600m	400m	(0:14.70)	(0:11.89)	(0:12.04)	(0:11.52)	(0:11.19)	(0:10.94)		
8	10	PETERSHAM	10	68.2	0:11.02	1:24.19 [8]	1:09.26 [12]	0:57.27 [12]	0:45.41 [12]	0:33.85 [12]	0:22.83 [12]	0:33.85	+8
		Angela Jones		400m	600m	(0:14.93)	(0:11.99)	(0:11.86)	(0:11.56)	(0:11.02)	(0:11.03)		
9	6	DARK TANGENT	6	66.6	0:11.11	1:24.23 [9]	1:09.42 [11]	0:57.73 [9]	0:45.97 [8]	0:34.50 [7]	0:23.39 [7]	0:34.50	+5
		Kyle Wilson-Taylor		600m	600m	(0:14.81)	(0:11.69)	(0:11.76)	(0:11.47)	(0:11.11)	(0:11.16)		
10	3	QUOTHQUAN	3	67.2	0:11.13	1:24.36 [10]	1:09.80 [7]	0:57.87 [8]	0:46.01 [9]	0:34.49 [9]	0:23.30 [9]	0:34.49	+8
		Jake Molloy		400m	400m	(0:14.56)	(0:11.93)	(0:11.86)	(0:11.52)	(0:11.19)	(0:11.13)		

Scratched: Deferential (#12), Drialle (#2), Seventies Hit (#7), Prado (#11), In Barcelona (#19), True Fairy (#16), Mister Jonno (#5), Bringme (#20)

Report Created: Sat 2 March 2024 15:32 GMT+10 (Note: Timing is based on position data)

[] Ranking at each section and finish .:-..- No data available at this section

No data available

NA

SCN Saddle cloth number
DNF Did not finish
DNT Did not track





Race 6: ROKU GIN Class 1 Handicap - 1400m

02 March 2024 - 15:11



Track Rating: Good 4, Weather: Fine, Rail Position: +7m Entire

Section Field		S				Overall 1:23.61 (0:13.86)	1200m 1:09.75 (0:11.80)	1000m 0:57.95 (0:11.84)	800m 0:46.11 (0:11.50)	600m 0:34.61 (0:11.25)	400m 0:23.36 (0:11.20)	Last 600m 0:34.61	
Rank	TAE	3 Horse/Jockey	Barrier	Top Speed [km/h]	Fastest Section								Distance Travelled [m]
11	18	SIR LEONIDAS	18	66.2	0:11.28	1:24.57 [11]	1:10.17 [6]	0:58.40 [5]	0:46.58 [6]	0:35.01 [5]	0:23.71 [8]	0:35.01	+11
		Robbie Dolan		600m	400m	(0:14.40)	(0:11.77)	(0:11.82)	(0:11.57)	(0:11.30)	(0:11.28)		
12	15	REEL WILD	15	67.6	0:11.12	1:24.81 [12]	1:10.08 [10]	0:58.23 [10]	0:46.29 [10]	0:34.76 [10]	0:23.64 [10]	0:34.76	+1
		Jake Bayliss		400m	600m	(0:14.73)	(0:11.85)	(0:11.94)	(0:11.53)	(0:11.12)	(0:11.16)		

Scratched: Deferential (#12), Drialle (#2), Seventies Hit (#7), Prado (#11), In Barcelona (#19), True Fairy (#16), Mister Jonno (#5), Bringme (#20)

Report Created: Sat 2 March 2024 15:32 GMT+10 (Note: Timing is based on position data)

[] -:--.--NA Ranking at each section and finish No data available at this section No data available SCN Saddle cloth number
DNF Did not finish
DNT Did not track





Race 6: ROKU GIN Class 1 Handicap - 1400m

02 March 2024 - 15:11



Track Rating: Good 4, Weather: Fine, Rail Position: +7m Entire

 Section
 200m
 Last 600m

 Field Times
 0:12.16 (0:12.16)
 0:34.61

						(0.12.10)			
Rank	TAB	Horse/Jockey	Barrier	Top Speed [km/h]	Fastest Section		Margin		Distance Travelled [m]
1	9	MILIARENSE	9	65.8	0:11.20	0:12.16 [1]	1:23.61	0:34.61	
		Samantha Collett		400m	400m	(0:12.16)			
2	17	WHO ORDERED DAFISH	17	68.3	0:10.93	0:11.90 [5]	0.34L	0:33.86	+1
		Cejay Graham		600m	600m	(0:11.90)			
3	8	VICTORIA ROC	8	65.4	0:11.15	0:11.92 [6]	0.77L	0:34.31	+0
		Marnu Potgieter		400m	600m	(0:11.92)			
4	1	QUARANTINE DREAMS	1	66.7	0:11.04	0:12.06 [4]	1.04L	0:34.21	+9
		Bailey Wheeler		400m	600m	(0:12.06)			
5	13	MORE LOVE	13	67.3	0:11.14	0:12.20 [3]	1.71L	0:34.59	+8
		Rikki Jamieson		600m	600m	(0:12.20)			
6	14	UNLEASH	14	66.4	0:11.21	0:12.41 [2]	2.48L	0:34.84	+6
		Mark Du Plessis		400m	600m	(0:12.41)			
7	4	TRANSATLANTIC	4	67.8	0:10.94	0:11.86 [10]	3.11L	0:33.99	+12
		James Orman		600m	400m	(0:11.86)			
8	10	PETERSHAM	10	68.2	0:11.02	0:11.80 [12]	3.42L	0:33.85	+8
		Angela Jones		400m	600m	(0:11.80)			
9	6	DARK TANGENT	6	66.6	0:11.11	0:12.23 [7]	3.7L	0:34.50	+5
		Kyle Wilson-Taylor		600m	600m	(0:12.23)			
10	3	QUOTHQUAN	3	67.2	0:11.13	0:12.17 [9]	4.45L	0:34.49	+8
		Jake Molloy		400m	400m	(0:12.17)			

Scratched: Deferential (#12), Drialle (#2), Seventies Hit (#7), Prado (#11), In Barcelona (#19), True Fairy (#16), Mister Jonno (#5), Bringme (#20)

Report Created: Sat 2 March 2024 15:32 GMT+10 (Note: Timing is based on position data)

[] Ranking at each section and finish .:-..- No data available at this section

NA No data available

SCN Saddle cloth number
DNF Did not finish
DNT Did not track



Page 3/1



Race 6: ROKU GIN Class 1 Handicap - 1400m

02 March 2024 - 15:11



Track Rating: Good 4, Weather: Fine, Rail Position: +7m Entire

Section		7	200m	Last 600m
Field Times			:12.16	0:34.61
		(0	:12.16)	
Rank TAB Horse/Jockey	Barrier Top Speed	Fastest	Margin	Distance
	[km/h]	Section		Travelled [I

		,		[km/h]	Section				Travelled [m]
11	18	SIR LEONIDAS	18	66.2	0:11.28	0:12.43 [8]	5.69L	0:35.01	+11
		Robbie Dolan		600m	400m	(0:12.43)			
12	15	REEL WILD	15	67.6	0:11.12	0:12.48 [11]	7.07L	0:34.76	+1
		Jake Bayliss		400m	600m	(0:12.48)			

Scratched: Deferential (#12), Drialle (#2), Seventies Hit (#7), Prado (#11), In Barcelona (#19), True Fairy (#16), Mister Jonno (#5), Bringme (#20)

Report Created: Sat 2 March 2024 15:32 GMT+10 (Note: Timing is based on position data)





Horse/Jockey Name	Miliarense
Final Rank	1
Fastest Section Time (Section)	0:11.20 (400m)
Top Speed [km/h] (Section)	65.8 (400m)
Race State	Finished



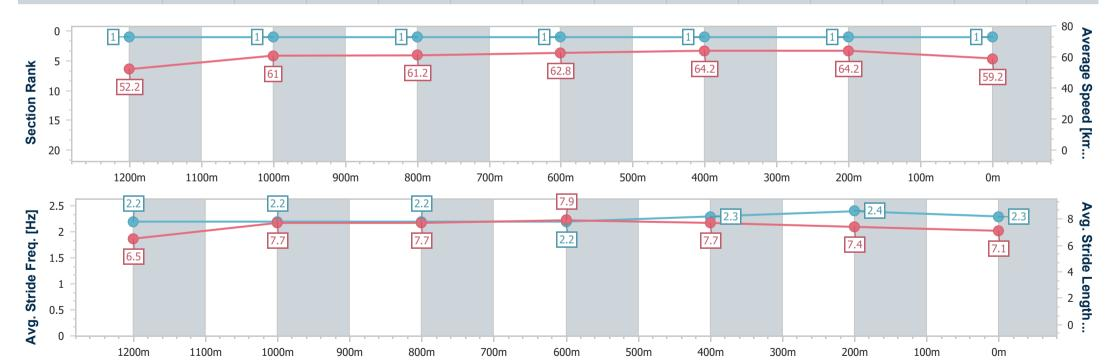
Race 6: ROKU GIN Class 1 Handicap - 1400m



02 March 2024 - 15:11

Track Rating: Good 4, Weather: Fine, Rail Position: +7m Entire

Section	Overall	1200m	1000m	800m	600m	400m	200m
Section Times	1:23.61 [1] (0:13.86)	1:09.75 [1] (0:11.80)	0:57.95 [1] (0:11.84)	0:46.11 [1] (0:11.50)	0:34.61 [1] (0:11.25)	0:23.36 [1] (0:11.20)	0:12.16 [1] (0:12.16)
Average Speed [km/h]	52.2	61.0	61.2	62.8	64.2	64.2	59.2
Top Speed [km/h]	63.5	63.7	62.6	64.0	65.0	65.8	63.0
Avg. Dist. to Rail [m]	1.1	1.8	1.2	0.7	0.4	1.1	0.3
Avg. Stride Freq. [Hz]	2.2	2.2	2.2	2.2	2.3	2.4	2.3
Avg. Stride Length [m]	6.5	7.7	7.7	7.9	7.7	7.4	7.1



Report Created: Sat 2 March 2024 15:32 GMT+10

No data available at this section

[] Ranking at each section and finish

NA No data available

-0----





Horse/Jockey Name Who Ordered Dafish Final Rank 2 Fastest Section Time (Section) 0:10.93 (600m) Top Speed [km/h] (Section) 68.3 (600m) Race State Finished



Eagle Farm QLD Professional

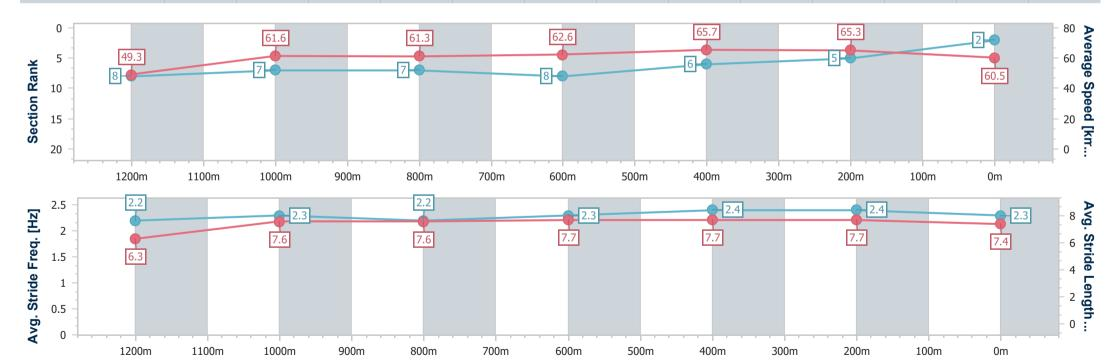
Race 6: ROKU GIN Class 1 Handicap - 1400m



02 March 2024 - 15:11

Track Rating: Good 4, Weather: Fine, Rail Position: +7m Entire

Section	Overall	1200m	1000m	800m	600m	400m	200m	
Section Times	1:23.66 [2] (0:14.63)	1:09.03 [8] (0:11.76)	0:57.27 [7] (0:11.86)	0:45.41 [7] (0:11.55)	0:33.86 [8] (0:10.93)	0:22.93 [6] (0:11.03)	0:11.90 [5] (0:11.90)	
Average Speed [km/h]	49.3	61.6	61.3	62.6	65.7	65.3	60.5	
Top Speed [km/h]	61.5	63.1	63.7	63.5	68.3	67.7	63.1	
Avg. Dist. to Rail [m]	6.8	3.6	1.9	1.0	0.6	2.9	2.3	
Avg. Stride Freq. [Hz]	2.2	2.3	2.2	2.3	2.4	2.4	2.3	
Avg. Stride Length [m]	6.3	7.6	7.6	7.7	7.7	7.7	7.4	



Report Created: Sat 2 March 2024 15:32 GMT+10

[] Ranking at each section and finish

-:--- No data available at this section

NA No data available



Page 6/16



Horse/Jockey Name	Victoria Roc						
Final Rank	3						
Fastest Section Time (Section)	0:11.15 (600m)						
Top Speed [km/h] (Section)	65.4 (400m)						
Race State	Finished						



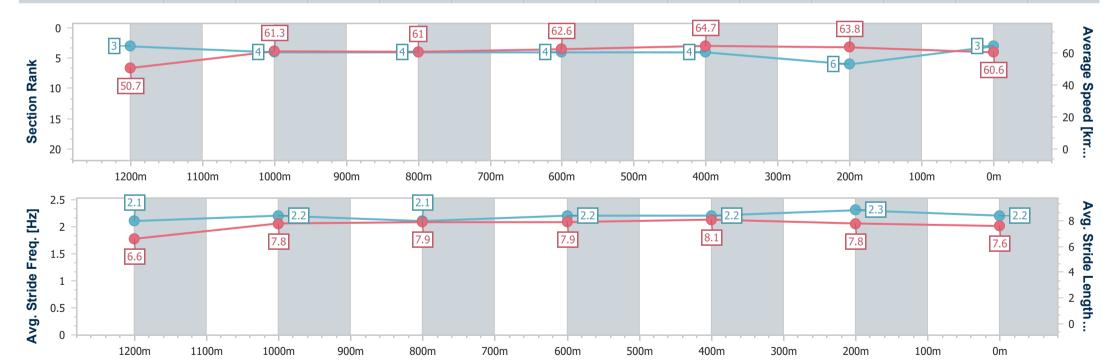
Race 6: ROKU GIN Class 1 Handicap - 1400m



02 March 2024 - 15:11

Track Rating: Good 4, Weather: Fine, Rail Position: +7m Entire

Section	Overall	1200m	1000m	800m	600m	400m	200m			
Section Times	1:23.74 [3] (0:14.23)	1:09.51 [3] (0:11.78)	0:57.73 [4] (0:11.87)	0:45.86 [4] (0:11.55)	0:34.31 [4] (0:11.15)	0:23.16 [4] (0:11.24)	0:11.92 [6] (0:11.92)			
Average Speed [km/h]	50.7	61.3	61.0	62.6	64.7	63.8	60.6			
Top Speed [km/h]	61.8	62.4	62.8	63.5	65.4	65.4	63.0			
Avg. Dist. to Rail [m]	2.4	2.2	1.4	0.7	0.3	1.3	1.2			
Avg. Stride Freq. [Hz]	2.1	2.2	2.1	2.2	2.2	2.3	2.2			
Avg. Stride Length [m]	6.6	7.8	7.9	7.9	8.1	7.8	7.6			



Report Created: Sat 2 March 2024 15:32 GMT+10

[] Ranking at each section and finish

-:--- No data available at this section

NA No data available





Horse/Jockey Name Quarantine Dreams Final Rank 4 Fastest Section Time (Section) Top Speed [km/h] (Section) Race State Quarantine Dreams 6 607 (400m) Finished



Eagle Farm QLD Professional

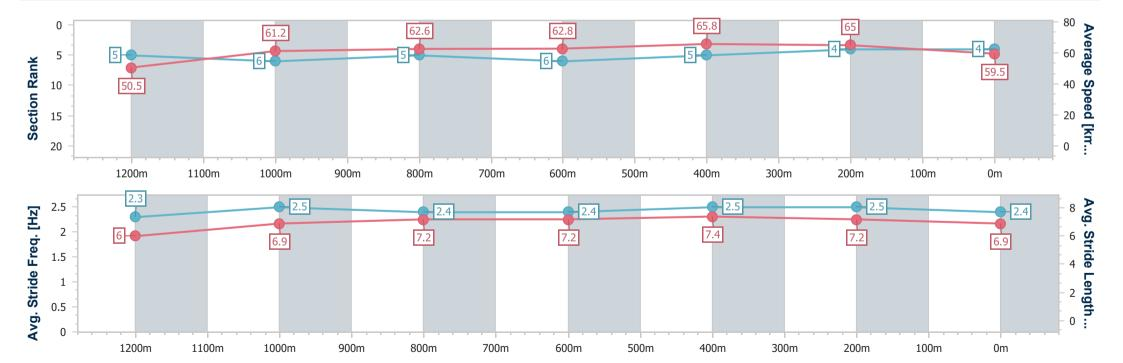
Race 6: ROKU GIN Class 1 Handicap - 1400m



02 March 2024 - 15:11

Track Rating: Good 4, Weather: Fine, Rail Position: +7m Entire

Section	Overall	1200m	1000m	800m	600m	400m	200m			
Section Times	1:23.78 [4] (0:14.35)	1:09.43 [5] (0:11.87)	0:57.56 [6] (0:11.76)	0:45.80 [5] (0:11.59)	0:34.21 [6] (0:11.04)	0:23.17 [5] (0:11.11)	0:12.06 [4] (0:12.06)			
Average Speed [km/h]	50.5	61.2	62.6	62.8	65.8	65.0	59.5			
Top Speed [km/h]	62.6	62.6	64.4	64.4	66.7	66.7	62.9			
Avg. Dist. to Rail [m]	15.3	9.8	4.4	1.9	2.6	6.8	4.9			
Avg. Stride Freq. [Hz]	2.3	2.5	2.4	2.4	2.5	2.5	2.4			
Avg. Stride Length [m]	6.0	6.9	7.2	7.2	7.4	7.2	6.9			



Report Created: Sat 2 March 2024 15:32 GMT+10

[] Ranking at each section and finish

-:--- No data available at this section

NA No data available



Page 8/16



Horse/Jockey Name	More Love							
Final Rank	5							
Fastest Section Time (Section)	0:11.14 (600m)							
Top Speed [km/h] (Section)	67.3 (600m)							
Race State	Finished							



Race 6: ROKU GIN Class 1 Handicap - 1400m



02 March 2024 - 15:11

Track Rating: Good 4, Weather: Fine, Rail Position: +7m Entire

Section	Overall	1200m	1000m	800m	600m	400m	200m	
Section Times	1:23.90 [5] (0:14.31)	1:09.59 [4] (0:11.56)	0:58.03 [3] (0:11.92)	0:46.11 [3] (0:11.52)	0:34.59 [3] (0:11.14)	0:23.45 [3] (0:11.25)	0:12.20 [3] (0:12.20)	
Average Speed [km/h]	50.6	62.5	61.3	63.3	65.9	64.0	59.1	
Top Speed [km/h]	63.0	63.3	63.0	64.5	67.3	66.0	62.6	
Avg. Dist. to Rail [m]	7.0	4.1	3.0	3.2	3.6	7.1	6.9	
Avg. Stride Freq. [Hz]	2.2	2.3	2.2	2.3	2.4	2.4	2.4	
Avg. Stride Length [m]	6.5	7.6	7.6	7.8	7.7	7.3	6.9	



Report Created: Sat 2 March 2024 15:32 GMT+10

[] Ranking at each section and finish

-:--- No data available at this section

NA No data available

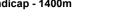




Horse/Jockey Name	Unleash
Final Rank	6
Fastest Section Time (Section)	0:11.21 (600m)
Top Speed [km/h] (Section)	66.4 (400m)
Race State	Finished



Race 6: ROKU GIN Class 1 Handicap - 1400m

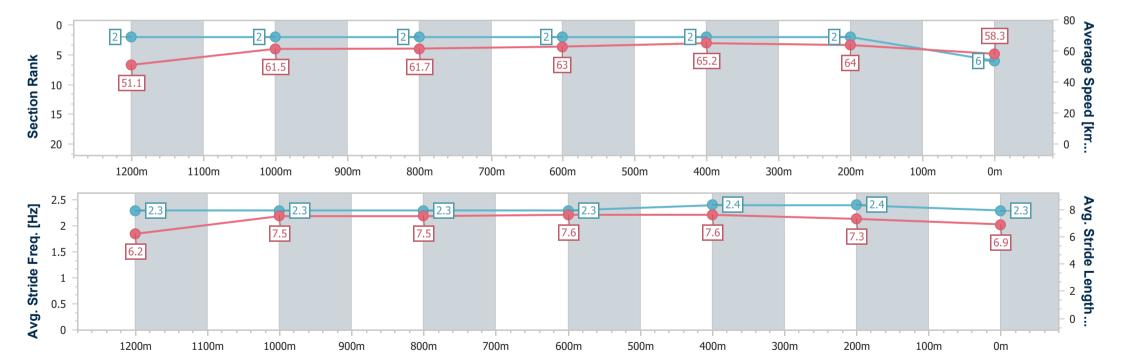


BRISBANE RACING CLUB

02 March 2024 - 15:11

Track Rating: Good 4, Weather: Fine, Rail Position: +7m Entire

Section	Overall	1200m	1000m	800m	600m	400m	200m
Section Times	1:24.03 [6] (0:14.13)	1:09.90 [2] (0:11.74)	0:58.16 [2] (0:11.71)	0:46.45 [2] (0:11.61)	0:34.84 [2] (0:11.21)	0:23.63 [2] (0:11.22)	0:12.41 [2] (0:12.41)
Average Speed [km/h]	51.1	61.5	61.7	63.0	65.2	64.0	58.3
Top Speed [km/h]	63.3	62.2	63.2	64.5	66.3	66.4	61.5
Avg. Dist. to Rail [m]	4.2	1.5	1.2	3.4	3.2	5.9	6.1
Avg. Stride Freq. [Hz]	2.3	2.3	2.3	2.3	2.4	2.4	2.3
Avg. Stride Length [m]	6.2	7.5	7.5	7.6	7.6	7.3	6.9



Report Created: Sat 2 March 2024 15:32 GMT+10

[] Ranking at each section and finish

-:--- No data available at this section

NA No data available



Page 10/16



Horse/Jockey Name	Transatlantic
Final Rank	7
Fastest Section Time (Section)	0:10.94 (400m)
Top Speed [km/h] (Section)	67.8 (600m)
Race State	Finished



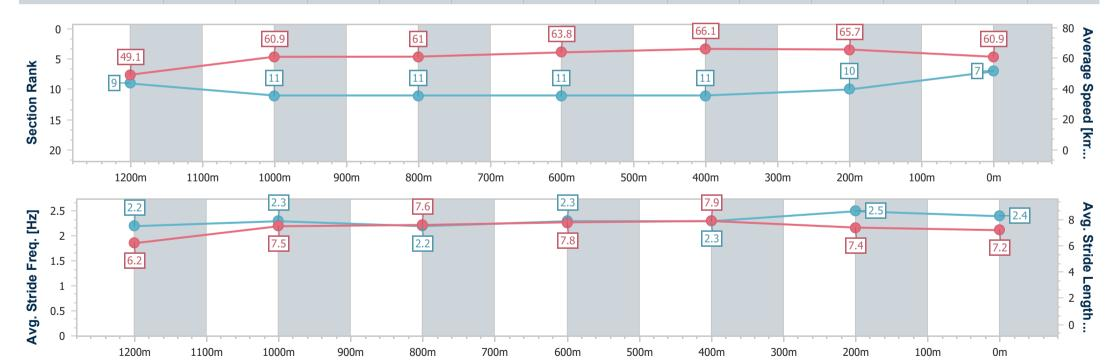
Race 6: ROKU GIN Class 1 Handicap - 1400m



02 March 2024 - 15:11

Track Rating: Good 4, Weather: Fine, Rail Position: +7m Entire

Section	Overall	1200m	1000m	800m	600m	400m	200m	
Section Times	1:24.14 [7] (0:14.70)	1:09.44 [9] (0:11.89)	0:57.55 [11] (0:12.04)	0:45.51 [11] (0:11.52)	0:33.99 [11] (0:11.19)	0:22.80 [11] (0:10.94)	0:11.86 [10] (0:11.86)	
Average Speed [km/h]	49.1	60.9	61.0	63.8	66.1	65.7	60.9	
Top Speed [km/h]	60.5	61.6	63.2	64.8	67.8	67.5	64.8	
Avg. Dist. to Rail [m]	7.5	4.1	4.5	4.8	4.9	10.7	9.4	
Avg. Stride Freq. [Hz]	2.2	2.3	2.2	2.3	2.3	2.5	2.4	'
Avg. Stride Length [m]	6.2	7.5	7.6	7.8	7.9	7.4	7.2	



Report Created: Sat 2 March 2024 15:32 GMT+10

[] Ranking at each section and finish

-:--- No data available at this section

NA No data available





Horse/Jockey Name Petersham Final Rank 8 Fastest Section Time (Section) 0:11.02 (600m) Top Speed [km/h] (Section) 68.2 (400m) Race State Finished



Eagle Farm QLD Professional

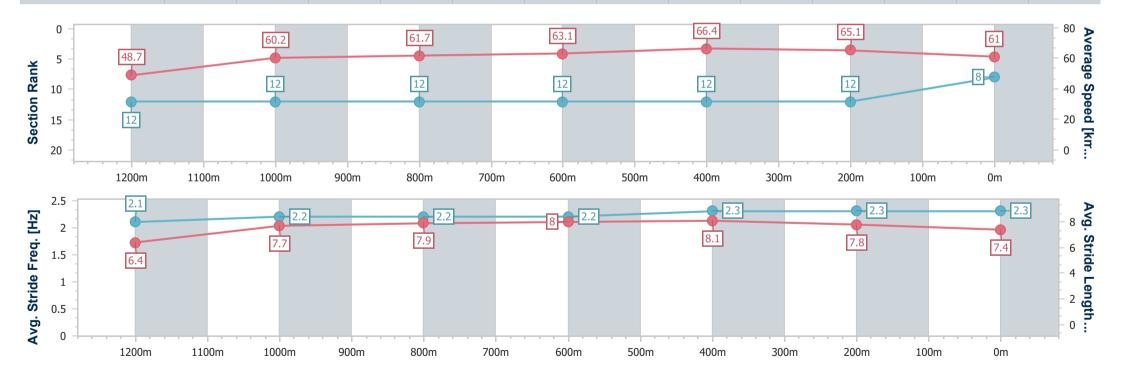
Race 6: ROKU GIN Class 1 Handicap - 1400m



02 March 2024 - 15:11

Track Rating: Good 4, Weather: Fine, Rail Position: +7m Entire

Section	Overall	1200m	1000m	800m	600m	400m	200m
Section Times	1:24.19 [8] (0:14.93)	1:09.26 [12] (0:11.99)	0:57.27 [12] (0:11.86)	0:45.41 [12] (0:11.56)	0:33.85 [12] (0:11.02)	0:22.83 [12] (0:11.03)	0:11.80 [12] (0:11.80)
Average Speed [km/h]	48.7	60.2	61.7	63.1	66.4	65.1	61.0
Top Speed [km/h]	60.7	61.8	64.8	65.0	67.3	68.2	62.7
Avg. Dist. to Rail [m]	14.9	5.8	3.0	2.8	3.4	7.5	9.5
Avg. Stride Freq. [Hz]	2.1	2.2	2.2	2.2	2.3	2.3	2.3
Avg. Stride Length [m]	6.4	7.7	7.9	8.0	8.1	7.8	7.4



Report Created: Sat 2 March 2024 15:32 GMT+10

[] Ranking at each section and finish

-:--- No data available at this section

NA No data available





Horse/Jockey Name	Dark Tangent
Final Rank	9
Fastest Section Time (Section)	0:11.11 (600m)
Top Speed [km/h] (Section)	66.6 (600m)
Race State	Finished



Race 6: ROKU GIN Class 1 Handicap - 1400m

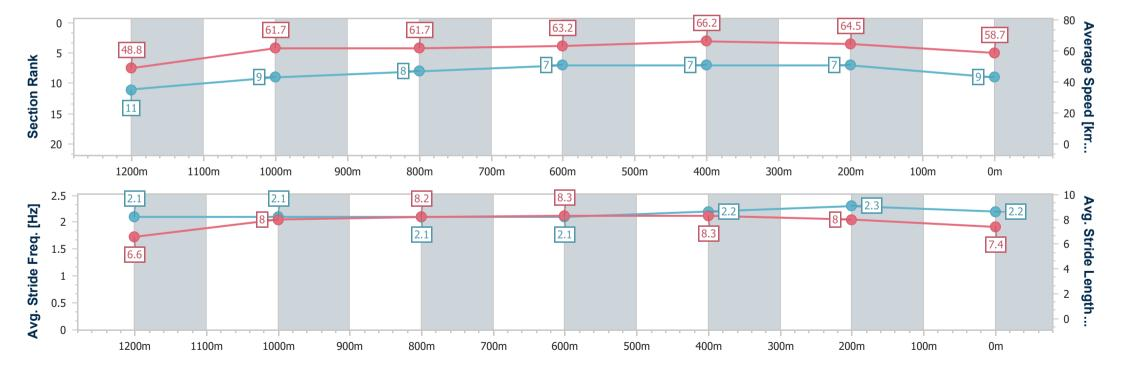


02 March 2024 - 15:11

Track Rating: Good 4, Weather: Fine, Rail Position: +7m Entire



	Section	Overall	1200m	1000m	800m	600m	400m	200m		
Se	ection Times	1:24.23 [9] (0:14.81)	1:09.42 [11] (0:11.69)	0:57.73 [9] (0:11.76)	0:45.97 [8] (0:11.47)	0:34.50 [7] (0:11.11)	0:23.39 [7] (0:11.16)	0:12.23 [7] (0:12.23)		
Avera	ge Speed [km/h]	48.8	61.7	61.7	63.2	66.2	64.5	58.7		
Тор	Speed [km/h]	63.4	62.2	63.1	64.8	66.6	66.2	61.7		
Avg.	Dist. to Rail [m]	1.4	1.6	1.6	2.0	3.7	7.4	6.9		
Avg.	Stride Freq. [Hz]	2.1	2.1	2.1	2.1	2.2	2.3	2.2		
Avg. S	Stride Length [m]	6.6	8.0	8.2	8.3	8.3	8.0	7.4		



Report Created: Sat 2 March 2024 15:32 GMT+10

[] Ranking at each section and finish

-:--- No data available at this section

NA No data available



Page 13/16



Horse/Jockey Name	Quothquan
Final Rank	10
Fastest Section Time (Section)	0:11.13 (400m)
Top Speed [km/h] (Section)	67.2 (400m)
Race State	Finished



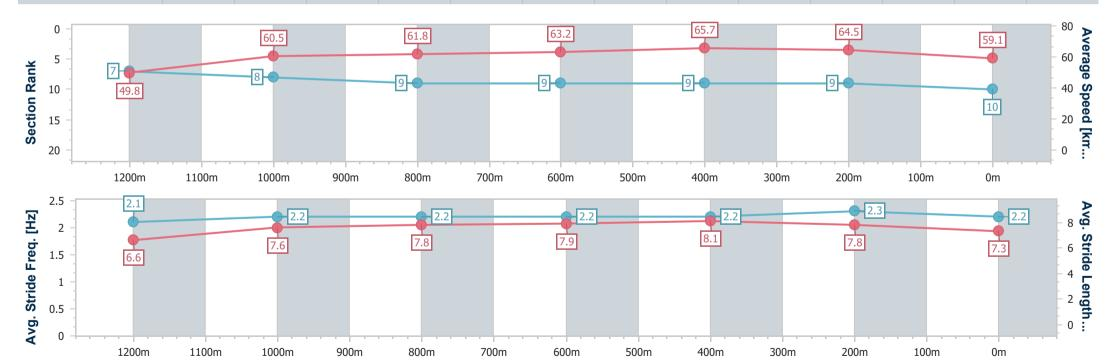
Race 6: ROKU GIN Class 1 Handicap - 1400m



02 March 2024 - 15:11

Track Rating: Good 4, Weather: Fine, Rail Position: +7m Entire

Section	Overall	1200m	1000m	800m	600m	400m	200m
Section Times	1:24.36 [10] (0:14.56)	1:09.80 [7] (0:11.93)	0:57.87 [8] (0:11.86)	0:46.01 [9] (0:11.52)	0:34.49 [9] (0:11.19)	0:23.30 [9] (0:11.13)	0:12.17 [9] (0:12.17)
Average Speed [km/h]	49.8	60.5	61.8	63.2	65.7	64.5	59.1
Top Speed [km/h]	62.0	63.0	64.2	64.9	66.6	67.2	62.3
Avg. Dist. to Rail [m]	8.9	4.3	3.7	2.7	3.7	9.0	8.6
Avg. Stride Freq. [Hz]	2.1	2.2	2.2	2.2	2.2	2.3	2.2
Avg. Stride Length [m]	6.6	7.6	7.8	7.9	8.1	7.8	7.3



Report Created: Sat 2 March 2024 15:32 GMT+10

[] Ranking at each section and finish

-:--- No data available at this section

NA No data available



Page 14/16



Horse/Jockey Name	Sir Leonidas
Final Rank	11
Fastest Section Time (Section)	0:11.28 (400m)
Top Speed [km/h] (Section)	66.2 (600m)
Race State	Finished



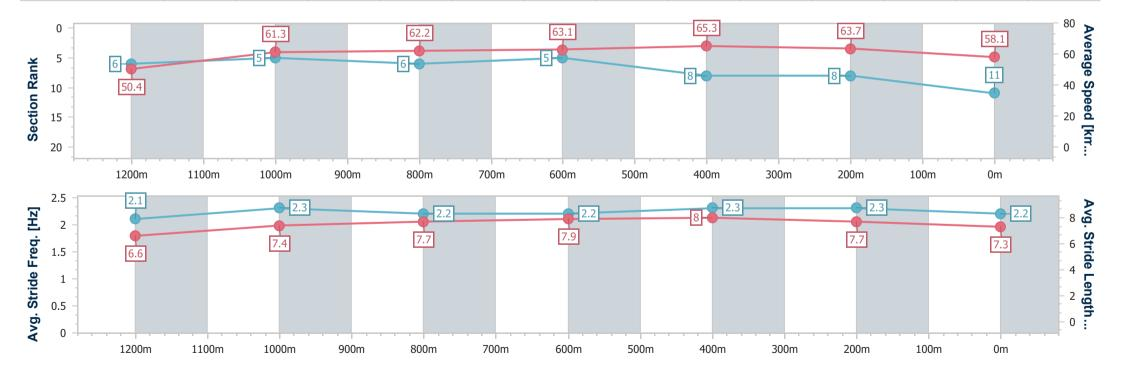
Race 6: ROKU GIN Class 1 Handicap - 1400m



02 March 2024 - 15:11

Track Rating: Good 4, Weather: Fine, Rail Position: +7m Entire

Section	Overall	1200m	1000m	800m	600m	400m	200m			
Section Times	1:24.57 [11] (0:14.40)	1:10.17 [6] (0:11.77)	0:58.40 [5] (0:11.82)	0:46.58 [6] (0:11.57)	0:35.01 [5] (0:11.30)	0:23.71 [8] (0:11.28)	0:12.43 [8] (0:12.43)			
Average Speed [km/h]	50.4	61.3	62.2	63.1	65.3	63.7	58.1			
Top Speed [km/h]	61.1	62.1	64.0	64.4	66.2	65.6	62.0			
Avg. Dist. to Rail [m]	7.4	4.9	3.8	3.6	4.5	7.8	7.0			
Avg. Stride Freq. [Hz]	2.1	2.3	2.2	2.2	2.3	2.3	2.2			
Avg. Stride Length [m]	6.6	7.4	7.7	7.9	8.0	7.7	7.3			



Report Created: Sat 2 March 2024 15:32 GMT+10

[] Ranking at each section and finish

-:--- No data available at this section

NA No data available



Page 15/16



Horse/Jockey Name Reel Wild Final Rank 12 Fastest Section Time (Section) Top Speed [km/h] (Section) Race State Reel Wild 12 6:11.12 (600m) Finished



Eagle Farm QLD Professional

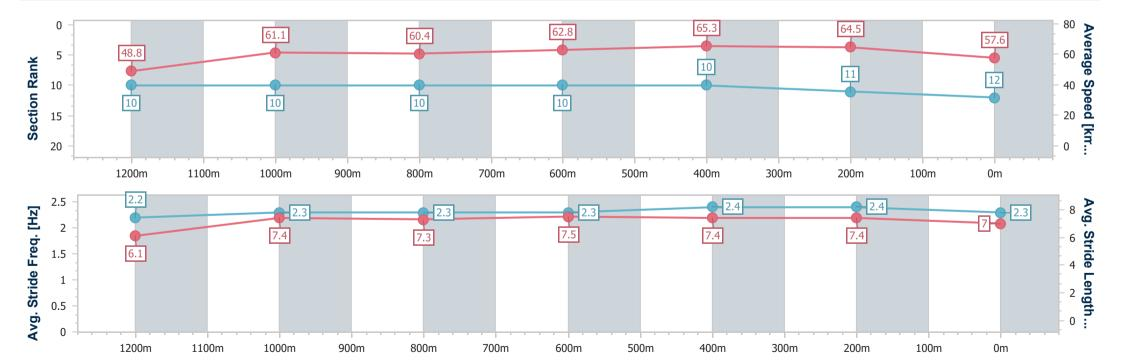
Race 6: ROKU GIN Class 1 Handicap - 1400m



02 March 2024 - 15:11

Track Rating: Good 4, Weather: Fine, Rail Position: +7m Entire

Section	Overall	1200m	1000m	800m	600m	400m	200m			
Section Times	1:24.81 [12] (0:14.73)	1:10.08 [10] (0:11.85)	0:58.23 [10] (0:11.94)	0:46.29 [10] (0:11.53)	0:34.76 [10] (0:11.12)	0:23.64 [10] (0:11.16)	0:12.48 [11] (0:12.48)			
Average Speed [km/h]	48.8	61.1	60.4	62.8	65.3	64.5	57.6			
Top Speed [km/h]	61.3	61.9	62.8	63.8	67.1	67.6	61.4			
Avg. Dist. to Rail [m]	2.3	1.8	1.2	1.2	1.2	4.7	3.8			
Avg. Stride Freq. [Hz]	2.2	2.3	2.3	2.3	2.4	2.4	2.3			
Avg. Stride Length [m]	6.1	7.4	7.3	7.5	7.4	7.4	7.0			



Report Created: Sat 2 March 2024 15:32 GMT+10

[] Ranking at each section and finish

-:--- No data available at this section

NA No data available



Page 16/16



Eagle Farm QLD Professional Race 7: BYRON BAY LEMON SQUASH BENCHMARK 70 Handicap - 1200m



02 March 2024 - 15:48

Track Rating: Good 4, Weather: Fine, Rail Position: +7m Entire

Section Field						Overall 1:09.78 (0:13.23)	1000m 0:56.55 (0:10.54)	800m 0:46.01 (0:10.77)	600m 0:35.24 (0:11.07)	400m 0:24.17 (0:11.63)	200m 0:12.54 (0:12.54)		Last 600m 0:35.24	
Rank	TAB	Horse/Jockey	Barrier	Top Speed [km/h]	Fastest Section							Margin		Distance Travelled [m]
1	8	EVOCATOR	8	70.0	0:10.76	1:09.78 [1]	0:55.31 [11]	0:44.55 [11]	0:33.78 [11]	0:22.83 [11]	0:11.84 [8]	1:09.78	0:33.78	
		Tahlia Fenlon		1000m	1000m	(0:14.47)	(0:10.76)	(0:10.77)	(0:10.95)	(0:10.99)	(0:11.84)			
2	20	DEFERENTIAL	20	68.7	0:10.57	1:09.84 [2]	0:55.40 [10]	0:44.83 [8]	0:34.17 [7]	0:23.09 [8]	0:12.00 [5]	0.36L	0:34.17	-6
		Damien Thornton		800m	1000m	(0:14.44)	(0:10.57)	(0:10.66)	(0:11.08)	(0:11.09)	(0:12.00)			
3	10	STARRY EYES	10	67.8	0:10.88	1:09.93 [3]	0:56.12 [4]	0:45.24 [6]	0:34.35 [6]	0:23.36 [6]	0:12.10 [4]	0.91L	0:34.35	-3
		Robbie Dolan		1000m	1000m	(0:13.81)	(0:10.88)	(0:10.89)	(0:10.99)	(0:11.26)	(0:12.10)			
4	15	BARISTASISTA	15	68.6	0:10.77	1:10.13 [4]	0:56.50 [3]	0:45.73 [3]	0:34.81 [4]	0:23.70 [4]	0:12.39 [3]	2.1L	0:34.81	+1
		Angela Jones		1000m	1000m	(0:13.63)	(0:10.77)	(0:10.92)	(0:11.11)	(0:11.31)	(0:12.39)			
5	13	STRAPPARSI	13	69.8	0:10.82	1:10.26 [5]	0:56.32 [6]	0:45.50 [7]	0:34.57 [8]	0:23.55 [7]	0:12.42 [6]	2.85L	0:34.57	+5
		Bailey Wheeler		600m	1000m	(0:13.94)	(0:10.82)	(0:10.93)	(0:11.02)	(0:11.13)	(0:12.42)			
6	5	TREPORTI	5	68.8	0:10.82	1:10.28 [6]	0:56.24 [7]	0:45.17 [10]	0:34.35 [10]	0:23.41 [10]	0:12.27 [9]	2.97L	0:34.35	+8
		Jake Molloy		600m	800m	(0:14.04)	(0:11.07)	(0:10.82)	(0:10.94)	(0:11.14)	(0:12.27)			
7	14	CAMPAI	14	71.9	0:10.54	1:10.32 [7]	0:57.09 [1]	0:46.55 [1]	0:35.78 [1]	0:24.71 [1]	0:13.08 [1]	3.18L	0:35.78	+7
		Yvette Lewis		1000m	1000m	(0:13.23)	(0:10.54)	(0:10.77)	(0:11.07)	(0:11.63)	(0:13.08)			
8	16	CARRIBEAN KING	16	68.8	0:10.72	1:10.71 [8]	0:56.54 [9]	0:45.65 [9]	0:34.93 [9]	0:23.93 [9]	0:12.68 [11]	5.49L	0:34.93	+3
		Brodie Loy		1000m	800m	(0:14.17)	(0:10.89)	(0:10.72)	(0:11.00)	(0:11.25)	(0:12.68)			
9	17	WHAT A SHAM	17	68.5	0:10.76	1:10.72 [9]	0:56.81 [5]	0:46.03 [5]	0:35.27 [5]	0:24.16 [5]	0:12.70 [10]	5.54L	0:35.27	+3
		Sean Cormack		1000m	800m	(0:13.91)	(0:10.78)	(0:10.76)	(0:11.11)	(0:11.46)	(0:12.70)			
10	9	ORLABENT	9	69.0	0:10.72	1:10.77 [10]	0:57.40 [2]	0:46.68 [2]	0:35.76 [2]	0:24.55 [2]	0:13.08 [2]	5.83L	0:35.76	+1
		James Orman		1000m	1000m	(0:13.37)	(0:10.72)	(0:10.92)	(0:11.21)	(0:11.47)	(0:13.08)			

Scratched: Renouf (#1), Bowrider (#6), Royal Exit (#4), Maximum Vortex (#12), Oakfield Duke (#11), Deep Blast (#7), Princess Tenko (#2), Dune And Dusted (#18), Banana Slide (#19)

Report Created: Sat 2 March 2024 16:03 GMT+10 (Note: Timing is based on position data)

[] Ranking at each section and finish .:-..- No data available at this section

NA No data available

SCN Saddle cloth number
DNF Did not finish
DNT Did not track



Page 1/13



Race 7: BYRON BAY LEMON SQUASH BENCHMARK 70 Handicap - 1200m

02 March 2024 - 15:48



Track Rating: Good 4, Weather: Fine, Rail Position: +7m Entire

Section Field		5				Overall 1:09.78 (0:13.23)	1000m 0:56.55 (0:10.54)	800m 0:46.01 (0:10.77)	600m 0:35.24 (0:11.07)	400m 0:24.17 (0:11.63)	200m 0:12.54 (0:12.54)		Last 600m 0:35.24	
Rank	TAE	B Horse/Jockey	Barrier	Top Speed [km/h]	Fastest Section							Margin		Distance Travelled [m]
11	3	MAGNUS BELLAGIO	3	70.4	0:10.35	1:11.15 [11]	0:57.00 [8]	0:46.65 [4]	0:35.87 [3]	0:24.91 [3]	0:13.31 [6]	8.05L	0:35.87	-8
		Cejay Graham		1000m	1000m	(0:14.15)	(0:10.35)	(0:10.78)	(0:10.96)	(0:11.60)	(0:13.31)			

Scratched: Renouf (#1), Bowrider (#6), Royal Exit (#4), Maximum Vortex (#12), Oakfield Duke (#11), Deep Blast (#7), Princess Tenko (#2), Dune And Dusted (#18), Banana Slide (#19)

Report Created: Sat 2 March 2024 16:03 GMT+10 (Note: Timing is based on position data)

[] Ranking at each section and finish:---- No data available at this sectionNo data available

SCN Saddle cloth number
DNF Did not finish
DNT Did not track





Horse/Jockey Name	Evocator
Final Rank	1
Fastest Section Time (Section)	0:10.76 (1000m)
Top Speed [km/h] (Section)	70.0 (1000m)
Race State	Finished



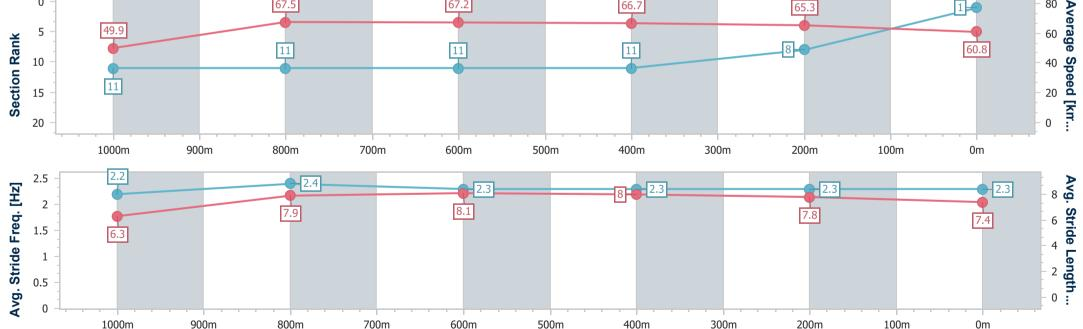
Handicap - 1200m



02 March 2024 - 15:48

Track Rating: Good 4, Weather: Fine, Rail Position: +7m Entire





Report Created: Sat 2 March 2024 16:03 GMT+10

[] Ranking at each section and finish

-:--.- No data available at this section

NA No data available



Page 3/13



Horse/Jockey Name	Deferential	
Final Rank	2	
Fastest Section Time (Section)	0:10.57 (1000m)	
Top Speed [km/h] (Section)	68.7 (800m)	
Race State	Finished	

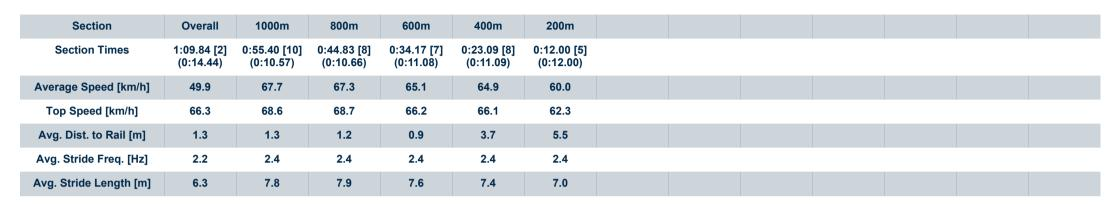


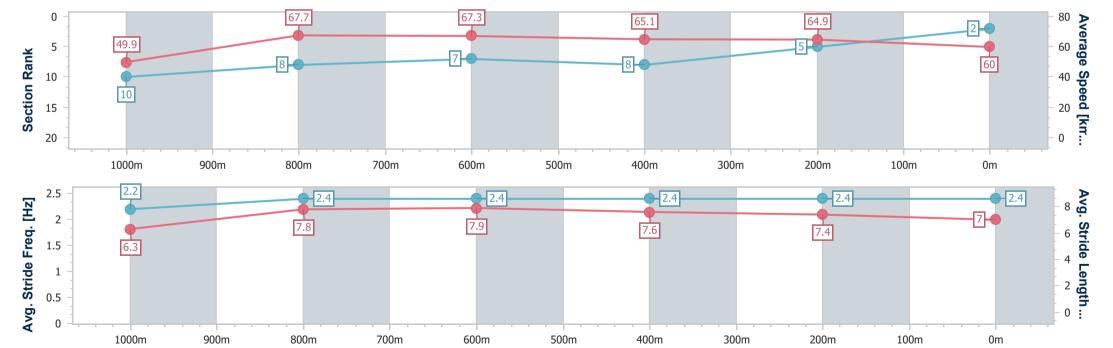
Handicap - 1200m

BRISBANE RACING CLUB

02 March 2024 - 15:48

Track Rating: Good 4, Weather: Fine, Rail Position: +7m Entire





Report Created: Sat 2 March 2024 16:03 GMT+10

[] Ranking at each section and finish

-:--.- No data available at this section

NA No data available





Horse/Jockey Name	Starry Eyes
Final Rank	3
Fastest Section Time (Section)	0:10.88 (1000m)
Top Speed [km/h] (Section)	67.8 (1000m)
Race State	Finished

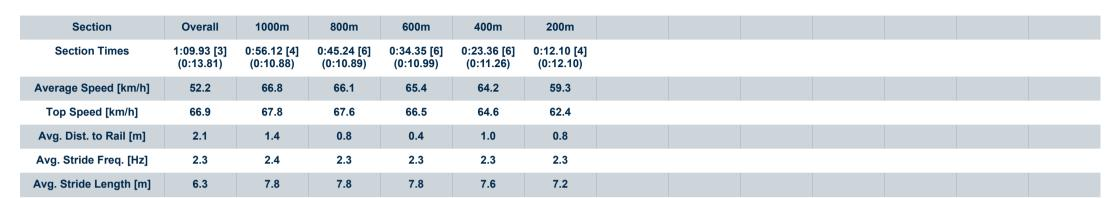


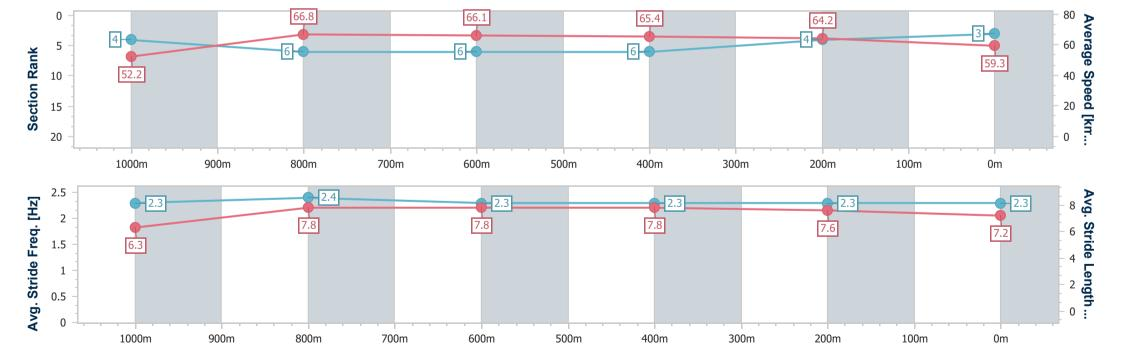
Handicap - 1200m

BRISBANE RACING CLUB

02 March 2024 - 15:48

Track Rating: Good 4, Weather: Fine, Rail Position: +7m Entire





Report Created: Sat 2 March 2024 16:03 GMT+10

[] Ranking at each section and finish

-:--- No data available at this section

NA No data available



Page 5/13



Horse/Jockey Name	Baristasista
Final Rank	4
Fastest Section Time (Section)	0:10.77 (1000m)
Top Speed [km/h] (Section)	68.6 (1000m)
Pace State	Finished

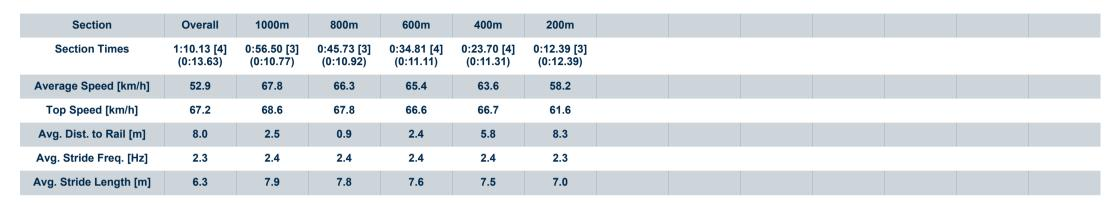


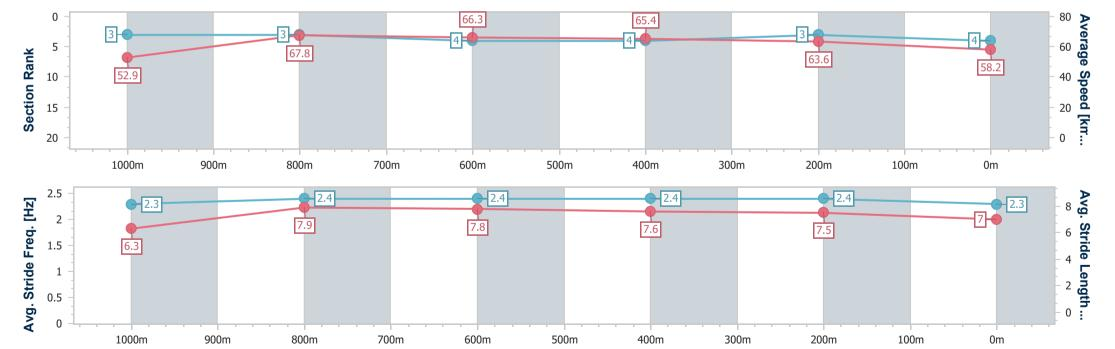
Handicap - 1200m

BRISBANE RACING CLUB

02 March 2024 - 15:48

Track Rating: Good 4, Weather: Fine, Rail Position: +7m Entire





Report Created: Sat 2 March 2024 16:03 GMT+10

[] Ranking at each section and finish

-:--- No data available at this section

NA No data available



Page 6/13



Horse/Jockey Name	Strapparsi
Final Rank	5
Fastest Section Time (Section)	0:10.82 (1000m)
Top Speed [km/h] (Section)	69.8 (600m)
Race State	Finished



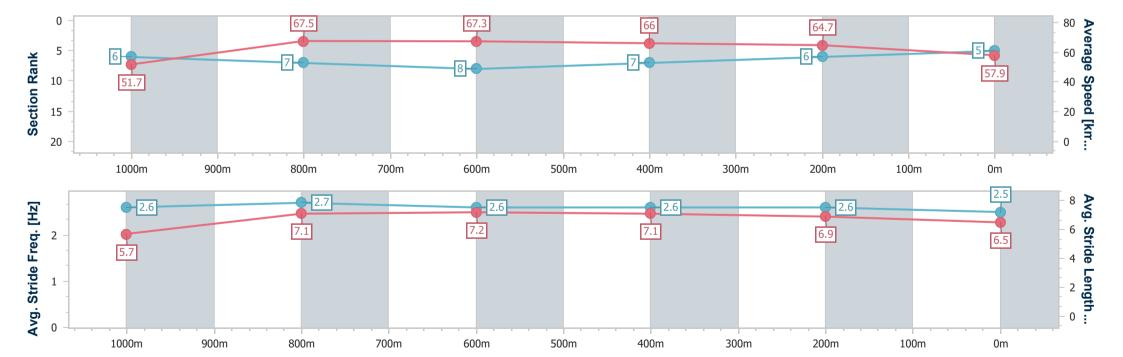
Handicap - 1200m



02 March 2024 - 15:48

Track Rating: Good 4, Weather: Fine, Rail Position: +7m Entire

Section	Overall	1000m	800m	600m	400m	200m			
Section Times	1:10.26 [5] (0:13.94)	0:56.32 [6] (0:10.82)	0:45.50 [7] (0:10.93)	0:34.57 [8] (0:11.02)	0:23.55 [7] (0:11.13)	0:12.42 [6] (0:12.42)			
Average Speed [km/h]	51.7	67.5	67.3	66.0	64.7	57.9			
Top Speed [km/h]	66.2	69.0	69.1	69.8	67.7	62.4			
Avg. Dist. to Rail [m]	6.5	3.1	4.1	2.1	2.3	3.2			
Avg. Stride Freq. [Hz]	2.6	2.7	2.6	2.6	2.6	2.5			
Avg. Stride Length [m]	5.7	7.1	7.2	7.1	6.9	6.5			



Report Created: Sat 2 March 2024 16:03 GMT+10

[] Ranking at each section and finish

-:--- No data available at this section

NA No data available



Page 7/13



Horse/Jockey Name	Treporti
Final Rank	6
Fastest Section Time (Section)	0:10.82 (800m)
Top Speed [km/h] (Section)	68.8 (600m)
Pace State	Finished

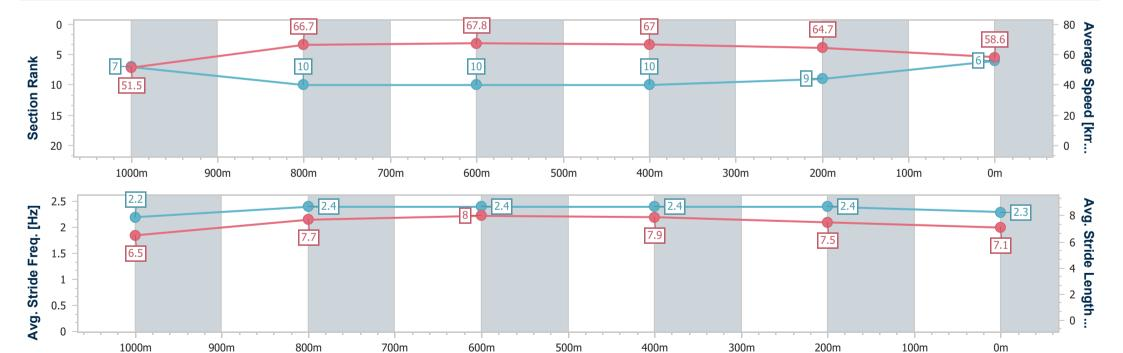


AY LEMON SQUASH BENCHMARK 70 Handicap - 1200m BRISBANE RACING CLUB

02 March 2024 - 15:48

Track Rating: Good 4, Weather: Fine, Rail Position: +7m Entire

Section	Overall	1000m	800m	600m	400m	200m				
Section Times	1:10.28 [6] (0:14.04)	0:56.24 [7] (0:11.07)	0:45.17 [10] (0:10.82)	0:34.35 [10] (0:10.94)	0:23.41 [10] (0:11.14)	0:12.27 [9] (0:12.27)				
Average Speed [km/h]	51.5	66.7	67.8	67.0	64.7	58.6				
Top Speed [km/h]	63.3	67.7	68.5	68.8	65.7	61.4				
Avg. Dist. to Rail [m]	2.3	4.6	4.7	3.3	6.5	8.4				
Avg. Stride Freq. [Hz]	2.2	2.4	2.4	2.4	2.4	2.3	·			
Avg. Stride Length [m]	6.5	7.7	8.0	7.9	7.5	7.1				



Report Created: Sat 2 March 2024 16:03 GMT+10

[] Ranking at each section and finish

-:--- No data available at this section

NA No data available



Page 8/13



Horse/Jockey Name	Campai
Final Rank	7
Fastest Section Time (Section)	0:10.54 (1000m)
Top Speed [km/h] (Section)	71.9 (1000m)
Pace State	Finished



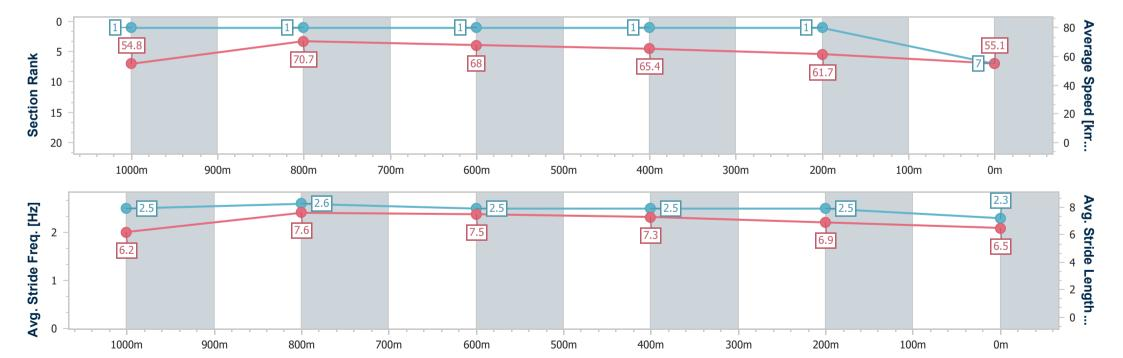
AY LEMON SQUASH BENCHMARK 70 Handicap - 1200m



02 March 2024 - 15:48

Track Rating: Good 4, Weather: Fine, Rail Position: +7m Entire

Section	Overall	1000m	800m	600m	400m	200m
Section Times	1:10.32 [7] (0:13.23)	0:57.09 [1] (0:10.54)	0:46.55 [1] (0:10.77)	0:35.78 [1] (0:11.07)	0:24.71 [1] (0:11.63)	0:13.08 [1] (0:13.08)
Average Speed [km/h]	54.8	70.7	68.0	65.4	61.7	55.1
Top Speed [km/h]	69.6	71.9	70.6	66.8	64.0	58.6
Avg. Dist. to Rail [m]	14.8	6.7	3.2	0.9	3.0	3.0
Avg. Stride Freq. [Hz]	2.5	2.6	2.5	2.5	2.5	2.3
Avg. Stride Length [m]	6.2	7.6	7.5	7.3	6.9	6.5



Report Created: Sat 2 March 2024 16:03 GMT+10

[] Ranking at each section and finish

No data available at this section

NA No data available

-0----





Horse/Jockey Name	Carribean King
Final Rank	8
Fastest Section Time (Section)	0:10.72 (800m)
Top Speed [km/h] (Section)	68.8 (1000m)
Race State	Finished

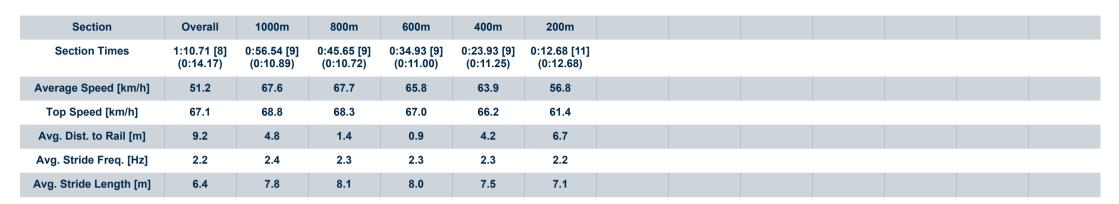


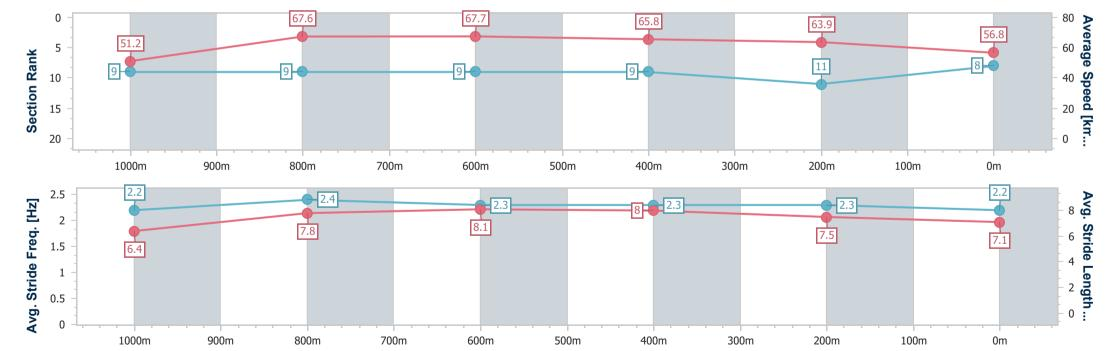
Handicap - 1200m

BRISBANE RACING CLUB

02 March 2024 - 15:48

Track Rating: Good 4, Weather: Fine, Rail Position: +7m Entire





Report Created: Sat 2 March 2024 16:03 GMT+10

[] Ranking at each section and finish

-:--.- No data available at this section

NA No data available





Horse/Jockey Name	What A Sham	
Final Rank	9	
Fastest Section Time (Section)	0:10.76 (800m)	
Top Speed [km/h] (Section)	68.5 (1000m)	
Race State	Finished	



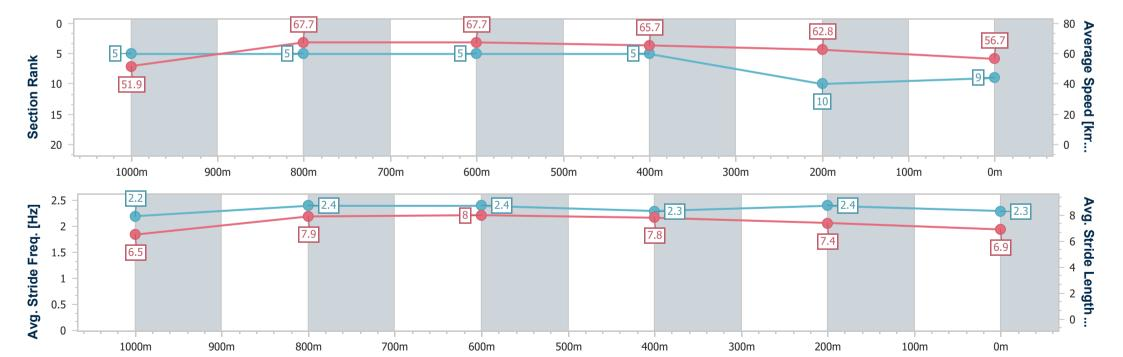
Eagle Farm QLD Professional Race 7: BYRON BAY LEMON SQUASH BENCHMARK 70

Handicap - 1200m

BRISBANE RACING CLUB

02 March 2024 - 15:48 Track Rating: Good 4, Weather: Fine, Rail Position: +7m Entire

Section	Overall	1000m	800m	600m	400m	200m				
Section Times	1:10.72 [9] (0:13.91)	0:56.81 [5] (0:10.78)	0:46.03 [5] (0:10.76)	0:35.27 [5] (0:11.11)	0:24.16 [5] (0:11.46)	0:12.70 [10] (0:12.70)				
Average Speed [km/h]	51.9	67.7	67.7	65.7	62.8	56.7				
Top Speed [km/h]	68.4	68.5	68.4	66.8	66.3	60.2				
Avg. Dist. to Rail [m]	6.3	3.2	1.7	3.1	4.3	2.4				
Avg. Stride Freq. [Hz]	2.2	2.4	2.4	2.3	2.4	2.3				
Avg. Stride Length [m]	6.5	7.9	8.0	7.8	7.4	6.9				



Report Created: Sat 2 March 2024 16:03 GMT+10

[] Ranking at each section and finish No data available at this section

No data available NA

-0----





Horse/Jockey Name	Orlabent
Final Rank	10
Fastest Section Time (Section)	0:10.72 (1000m)
Top Speed [km/h] (Section)	69.0 (1000m)
Race State	Finished



Eagle Farm QLD Professional Race 7: BYRON BAY LEMON SQUASH BENCHMARK 70

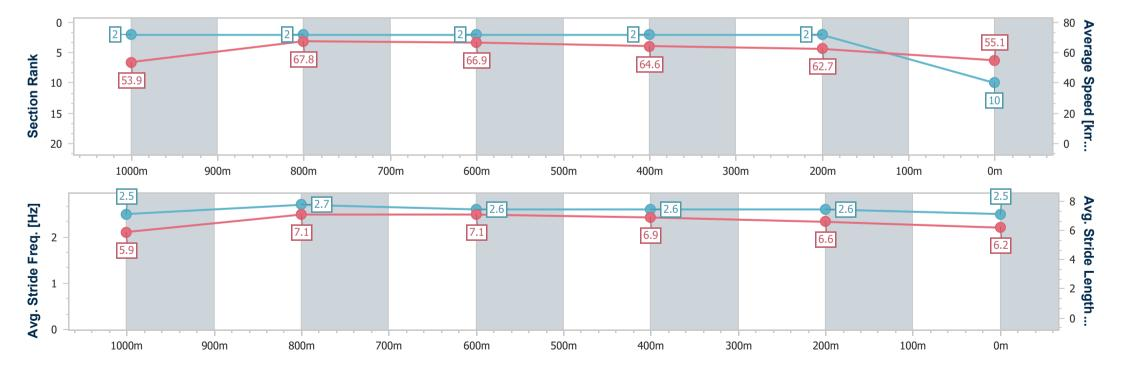
Handicap - 1200m



02 March 2024 - 15:48

Track Rating: Good 4, Weather: Fine, Rail Position: +7m Entire

Section	Overall	1000m	800m	600m	400m	200m				
Section Times	1:10.77 [10] (0:13.37)	0:57.40 [2] (0:10.72)	0:46.68 [2] (0:10.92)	0:35.76 [2] (0:11.21)	0:24.55 [2] (0:11.47)	0:13.08 [2] (0:13.08)	·			
Average Speed [km/h]	53.9	67.8	66.9	64.6	62.7	55.1				
Top Speed [km/h]	68.8	69.0	68.1	65.6	64.3	60.4				
Avg. Dist. to Rail [m]	2.9	2.2	2.5	1.4	2.0	2.6				
Avg. Stride Freq. [Hz]	2.5	2.7	2.6	2.6	2.6	2.5				
Avg. Stride Length [m]	5.9	7.1	7.1	6.9	6.6	6.2				



Report Created: Sat 2 March 2024 16:03 GMT+10

[] Ranking at each section and finish

-:--- No data available at this section

NA No data available



Page 12/13



Horse/Jockey Name	Magnus Bellagio
Final Rank	11
Fastest Section Time (Section)	0:10.35 (1000m)
Top Speed [km/h] (Section)	70.4 (1000m)
Race State	Finished



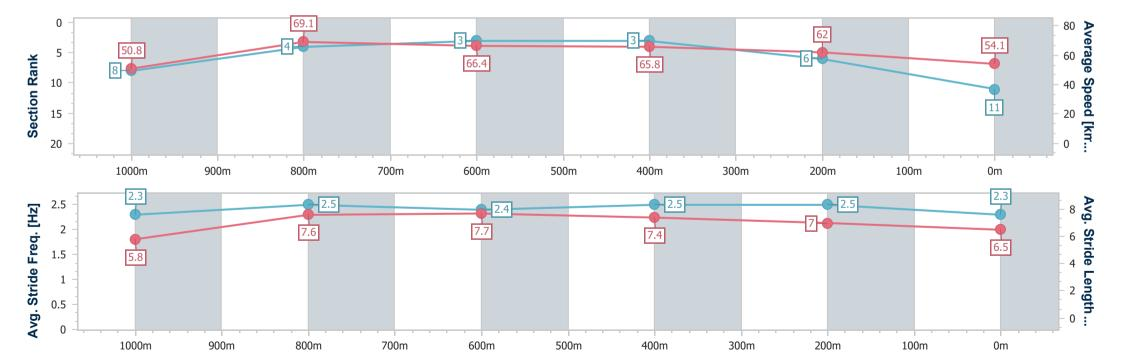
Race 7: BYRON BAY LEMON SQUASH BENCHMARK 70 Handicap - 1200m



02 March 2024 - 15:48

Track Rating: Good 4, Weather: Fine, Rail Position: +7m Entire

Section	Overall	1000m	800m	600m	400m	200m			
Section Times	1:11.15 [11] (0:14.15)	0:57.00 [8] (0:10.35)	0:46.65 [4] (0:10.78)	0:35.87 [3] (0:10.96)	0:24.91 [3] (0:11.60)	0:13.31 [6] (0:13.31)			
Average Speed [km/h]	50.8	69.1	66.4	65.8	62.0	54.1			
Top Speed [km/h]	70.3	70.4	68.1	66.7	65.3	58.0			
Avg. Dist. to Rail [m]	8.5	2.3	2.0	0.6	2.5	3.9			
Avg. Stride Freq. [Hz]	2.3	2.5	2.4	2.5	2.5	2.3			
Avg. Stride Length [m]	5.8	7.6	7.7	7.4	7.0	6.5			



Report Created: Sat 2 March 2024 16:03 GMT+10

[] Ranking at each section and finish

-:--- No data available at this section

NA No data available



Page 13/13



Race 8: LADBROKES ODDS SURGE Class 6 Plate - 1200m





Track Rating: Good 4, Weather: Fine, Rail Position: +7m Entire

Section Field		s				Overall 1:10.34 (0:13.63)	1000m 0:56.71 (0:11.18)	800m 0:45.53 (0:11.39)	600m 0:34.14 (0:11.38)	400m 0:22.76 (0:10.96)	200m 0:11.80 (0:11.80)		Last 600m 0:34.14	
Rank	TAB	B Horse/Jockey	Barrier	Top Speed [km/h]	Fastest Section							Margin		Distance Travelled [m]
1	10	KANAZAWA	10	67.3	0:10.84	1:10.34 [1]	0:56.59 [3]	0:45.25 [3]	0:33.88 [3]	0:22.64 [2]	0:11.80 [1]	1:10.34	0:33.88	
		Cejay Graham		400m	400m	(0:13.75)	(0:11.34)	(0:11.37)	(0:11.24)	(0:10.84)	(0:11.80)			
2	7	OUR MAGNUS	7	66.8	0:10.92	1:10.40 [2]	0:56.35 [5]	0:45.22 [5]	0:33.79 [5]	0:22.44 [6]	0:11.52 [6]	0.31L	0:33.79	+3
		Michael Rodd		400m	400m	(0:14.05)	(0:11.13)	(0:11.43)	(0:11.35)	(0:10.92)	(0:11.52)			
3	9	MAHBABY	9	66.5	0:11.00	1:10.54 [3]	0:56.43 [6]	0:45.23 [7]	0:33.85 [6]	0:22.63 [5]	0:11.63 [7]	1.13L	0:33.85	+7
		Kyle Wilson-Taylor		400m	400m	(0:14.11)	(0:11.20)	(0:11.38)	(0:11.22)	(0:11.00)	(0:11.63)			
4	12	OUTLAWED	12	66.1	0:11.05	1:10.55 [4]	0:56.91 [2]	0:45.54 [2]	0:34.15 [2]	0:22.79 [3]	0:11.74 [3]	1.24L	0:34.15	+7
		Robbie Dolan		400m	400m	(0:13.64)	(0:11.37)	(0:11.39)	(0:11.36)	(0:11.05)	(0:11.74)			
5	8	PRIME ASSET	8	66.8	0:11.15	1:10.60 [5]	0:56.97 [1]	0:45.79 [1]	0:34.40 [1]	0:23.02 [1]	0:11.87 [2]	1.52L	0:34.40	+5
		Jake Bayliss		1000m	400m	(0:13.63)	(0:11.18)	(0:11.39)	(0:11.38)	(0:11.15)	(0:11.87)			
6	5	MILLANE	5	66.6	0:11.00	1:10.65 [6]	0:56.62 [4]	0:45.52 [4]	0:34.11 [4]	0:22.83 [4]	0:11.83 [4]	1.78L	0:34.11	+9
		Ryan Maloney		400m	400m	(0:14.03)	(0:11.10)	(0:11.41)	(0:11.28)	(0:11.00)	(0:11.83)			
7	11	JAYANTHI	11	69.5	0:10.71	1:10.89 [7]	0:56.67 [8]	0:45.60 [6]	0:33.97 [8]	0:22.75 [8]	0:12.04 [5]	3.22L	0:33.97	+9
		Damien Thornton		400m	400m	(0:14.22)	(0:11.07)	(0:11.63)	(0:11.22)	(0:10.71)	(0:12.04)			
8	13	PRINCESS TENKO	13	67.2	0:10.99	1:10.93 [8]	0:56.78 [7]	0:45.41 [8]	0:34.08 [7]	0:22.82 [7]	0:11.83 [8]	3.44L	0:34.08	+7
		Justin Stanley		800m	400m	(0:14.15)	(0:11.37)	(0:11.33)	(0:11.26)	(0:10.99)	(0:11.83)			

Scratched: Sir Warwick (#3), Hard To Say (#1), Crazy Train (#6), Magnus Bellagio (#4), Ned's Gully (#2)

Report Created: Sat 2 March 2024 16:43 GMT+10 (Note: Timing is based on position data)

[] Ranking at each section and finish
:---- No data available at this section

NA

No data available at this section No data available SCN Saddle cloth number
DNF Did not finish
DNT Did not track





Horse/Jockey Name	Kanazawa
Final Rank	1
Fastest Section Time (Section)	0:10.84 (400m)
Top Speed [km/h] (Section)	67.3 (400m)
Race State	Finished



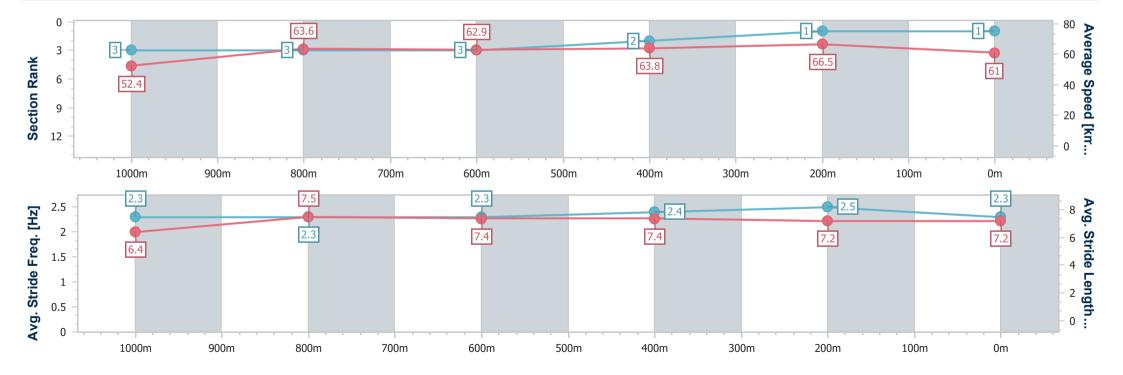
Race 8: LADBROKES ODDS SURGE Class 6 Plate - 1200m



02 March 2024 - 16:28

Track Rating: Good 4, Weather: Fine, Rail Position: +7m Entire

Section	Overall	1000m	800m	600m	400m	200m
Section Times	1:10.34 [1] (0:13.75)	0:56.59 [3] (0:11.34)	0:45.25 [3] (0:11.37)	0:33.88 [3] (0:11.24)	0:22.64 [2] (0:10.84)	0:11.80 [1] (0:11.80)
Average Speed [km/h]	52.4	63.6	62.9	63.8	66.5	61.0
Top Speed [km/h]	64.0	64.7	64.3	66.4	67.3	64.5
Avg. Dist. to Rail [m]	2.4	0.4	0.7	1.0	2.5	3.1
Avg. Stride Freq. [Hz]	2.3	2.3	2.3	2.4	2.5	2.3
Avg. Stride Length [m]	6.4	7.5	7.4	7.4	7.2	7.2



Report Created: Sat 2 March 2024 16:43 GMT+10

[] Ranking at each section and finish

-:--- No data available at this section





Horse/Jockey Name	Our Magnus
Final Rank	2
Fastest Section Time (Section)	0:10.92 (400m)
Top Speed [km/h] (Section)	66.8 (400m)
Race State	Finished



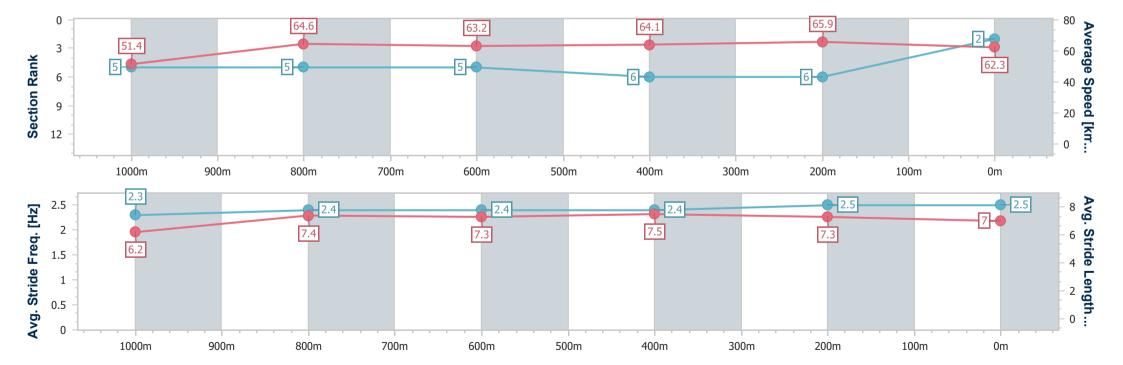
Race 8: LADBROKES ODDS SURGE Class 6 Plate - 1200m



02 March 2024 - 16:28

Track Rating: Good 4, Weather: Fine, Rail Position: +7m Entire

Section	Overall	1000m	800m	600m	400m	200m				
Section Times	1:10.40 [2] (0:14.05)	0:56.35 [5] (0:11.13)	0:45.22 [5] (0:11.43)	0:33.79 [5] (0:11.35)	0:22.44 [6] (0:10.92)	0:11.52 [6] (0:11.52)				
Average Speed [km/h]	51.4	64.6	63.2	64.1	65.9	62.3				
Top Speed [km/h]	64.1	65.7	65.3	65.5	66.8	64.8				
Avg. Dist. to Rail [m]	1.4	0.4	0.9	1.7	2.3	1.8				
Avg. Stride Freq. [Hz]	2.3	2.4	2.4	2.4	2.5	2.5				
Avg. Stride Length [m]	6.2	7.4	7.3	7.5	7.3	7.0				



Report Created: Sat 2 March 2024 16:43 GMT+10

[] Ranking at each section and finish

-:--- No data available at this section





Horse/Jockey Name	Mahbaby
Final Rank	3
Fastest Section Time (Section)	0:11.00 (400m)
Top Speed [km/h] (Section)	66.5 (400m)
Race State	Finished



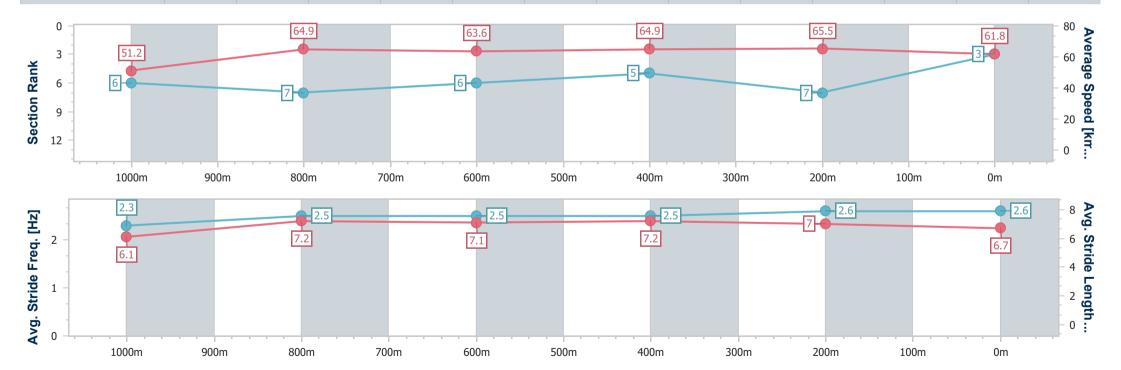
Race 8: LADBROKES ODDS SURGE Class 6 Plate - 1200m



02 March 2024 - 16:28

Track Rating: Good 4, Weather: Fine, Rail Position: +7m Entire

Section	Overall	1000m	800m	600m	400m	200m					
Section Times	1:10.54 [3] (0:14.11)	0:56.43 [6] (0:11.20)	0:45.23 [7] (0:11.38)	0:33.85 [6] (0:11.22)	0:22.63 [5] (0:11.00)	0:11.63 [7] (0:11.63)					
Average Speed [km/h]	51.2	64.9	63.6	64.9	65.5	61.8					
Top Speed [km/h]	64.2	65.6	65.5	65.8	66.5	64.2				'	
Avg. Dist. to Rail [m]	1.3	1.9	1.9	1.9	5.3	5.4					
Avg. Stride Freq. [Hz]	2.3	2.5	2.5	2.5	2.6	2.6					
Avg. Stride Length [m]	6.1	7.2	7.1	7.2	7.0	6.7					



Report Created: Sat 2 March 2024 16:43 GMT+10

No data available at this section

[] Ranking at each section and finish

NA No data available

-:----





Horse/Jockey Name	Outlawed
Final Rank	4
Fastest Section Time (Section)	0:11.05 (400m)
Top Speed [km/h] (Section)	66.1 (400m)
Race State	Finished



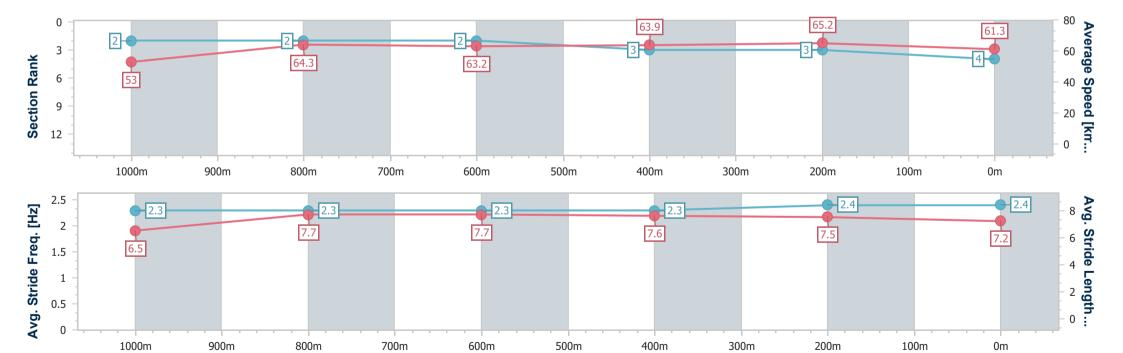
Race 8: LADBROKES ODDS SURGE Class 6 Plate - 1200m



02 March 2024 - 16:28

Track Rating: Good 4, Weather: Fine, Rail Position: +7m Entire

Section	Overall	1000m	800m	600m	400m	200m
Section Times	1:10.55 [4] (0:13.64)	0:56.91 [2] (0:11.37)	0:45.54 [2] (0:11.39)	0:34.15 [2] (0:11.36)	0:22.79 [3] (0:11.05)	0:11.74 [3] (0:11.74)
Average Speed [km/h]	53.0	64.3	63.2	63.9	65.2	61.3
Top Speed [km/h]	66.1	66.1	64.6	64.9	66.1	65.5
Avg. Dist. to Rail [m]	5.5	2.5	1.2	1.3	4.3	4.7
Avg. Stride Freq. [Hz]	2.3	2.3	2.3	2.3	2.4	2.4
Avg. Stride Length [m]	6.5	7.7	7.7	7.6	7.5	7.2



Report Created: Sat 2 March 2024 16:43 GMT+10

[] Ranking at each section and finish

-:--- No data available at this section

NA No data available



Page 5/9



Horse/Jockey Name	Prime Asset
Final Rank	5
Fastest Section Time (Section)	0:11.15 (400m)
Top Speed [km/h] (Section)	66.8 (1000m)
Race State	Finished



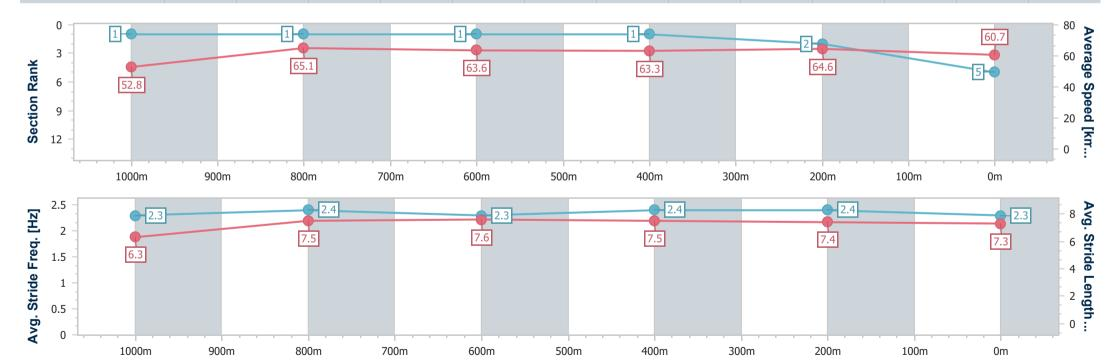
Race 8: LADBROKES ODDS SURGE Class 6 Plate - 1200m



02 March 2024 - 16:28

Track Rating: Good 4, Weather: Fine, Rail Position: +7m Entire

Section	Overall	1000m	800m	600m	400m	200m			
Section Times	1:10.60 [5] (0:13.63)	0:56.97 [1] (0:11.18)	0:45.79 [1] (0:11.39)	0:34.40 [1] (0:11.38)	0:23.02 [1] (0:11.15)	0:11.87 [2] (0:11.87)			
Average Speed [km/h]	52.8	65.1	63.6	63.3	64.6	60.7			
Top Speed [km/h]	66.4	66.8	64.6	64.7	65.2	63.9			
Avg. Dist. to Rail [m]	3.8	2.0	0.8	1.0	4.4	3.5			
Avg. Stride Freq. [Hz]	2.3	2.4	2.3	2.4	2.4	2.3			
Avg. Stride Length [m]	6.3	7.5	7.6	7.5	7.4	7.3			



Report Created: Sat 2 March 2024 16:43 GMT+10

[] Ranking at each section and finish

-:--- No data available at this section





Horse/Jockey Name	Millane
Final Rank	6
Fastest Section Time (Section)	0:11.00 (400m)
Top Speed [km/h] (Section)	66.6 (400m)
Race State	Finished



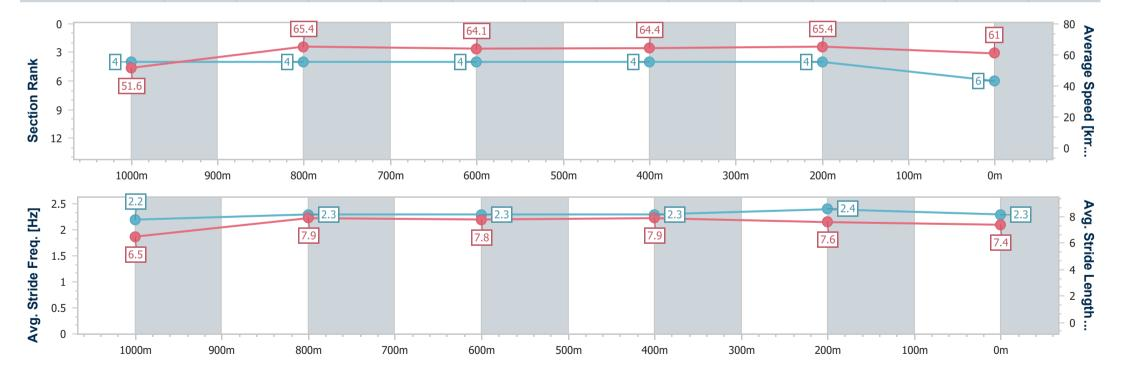
Race 8: LADBROKES ODDS SURGE Class 6 Plate - 1200m



02 March 2024 - 16:28

Track Rating: Good 4, Weather: Fine, Rail Position: +7m Entire

Section	Overall	1000m	800m	600m	400m	200m
Section Times	1:10.65 [6] (0:14.03)	0:56.62 [4] (0:11.10)	0:45.52 [4] (0:11.41)	0:34.11 [4] (0:11.28)	0:22.83 [4] (0:11.00)	0:11.83 [4] (0:11.83)
Average Speed [km/h]	51.6	65.4	64.1	64.4	65.4	61.0
Top Speed [km/h]	64.1	66.4	65.3	66.2	66.6	64.2
Avg. Dist. to Rail [m]	2.8	2.6	2.5	2.5	5.3	5.4
Avg. Stride Freq. [Hz]	2.2	2.3	2.3	2.3	2.4	2.3
Avg. Stride Length [m]	6.5	7.9	7.8	7.9	7.6	7.4



Report Created: Sat 2 March 2024 16:43 GMT+10

[] Ranking at each section and finish

-:--- No data available at this section





Horse/Jockey Name	Jayanthi
Final Rank	7
Fastest Section Time (Section)	0:10.71 (400m)
Top Speed [km/h] (Section)	69.5 (400m)
Race State	Finished



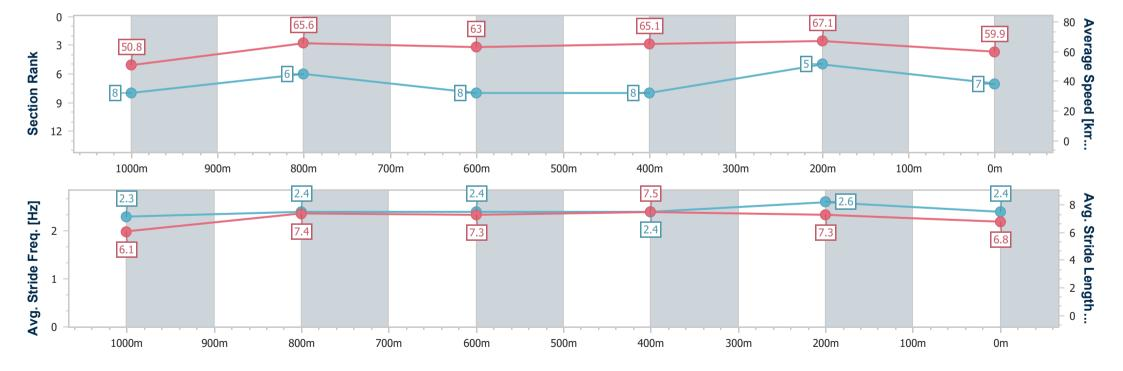
Race 8: LADBROKES ODDS SURGE Class 6 Plate - 1200m



02 March 2024 - 16:28

Track Rating: Good 4, Weather: Fine, Rail Position: +7m Entire

Section	Overall	1000m	800m	600m	400m	200m				
Section Times	1:10.89 [7] (0:14.22)	0:56.67 [8] (0:11.07)	0:45.60 [6] (0:11.63)	0:33.97 [8] (0:11.22)	0:22.75 [8] (0:10.71)	0:12.04 [5] (0:12.04)				
Average Speed [km/h]	50.8	65.6	63.0	65.1	67.1	59.9				
Top Speed [km/h]	64.2	67.5	66.7	68.7	69.5	64.5				
Avg. Dist. to Rail [m]	2.9	1.8	3.3	3.1	7.4	7.4				
Avg. Stride Freq. [Hz]	2.3	2.4	2.4	2.4	2.6	2.4				
Avg. Stride Length [m]	6.1	7.4	7.3	7.5	7.3	6.8				



Report Created: Sat 2 March 2024 16:43 GMT+10

No data available at this section

[] Ranking at each section and finish

NA No data available

-:----





Horse/Jockey Name	Princess Tenko
Final Rank	8
Fastest Section Time (Section)	0:10.99 (400m)
Top Speed [km/h] (Section)	67.2 (800m)
Race State	Finished



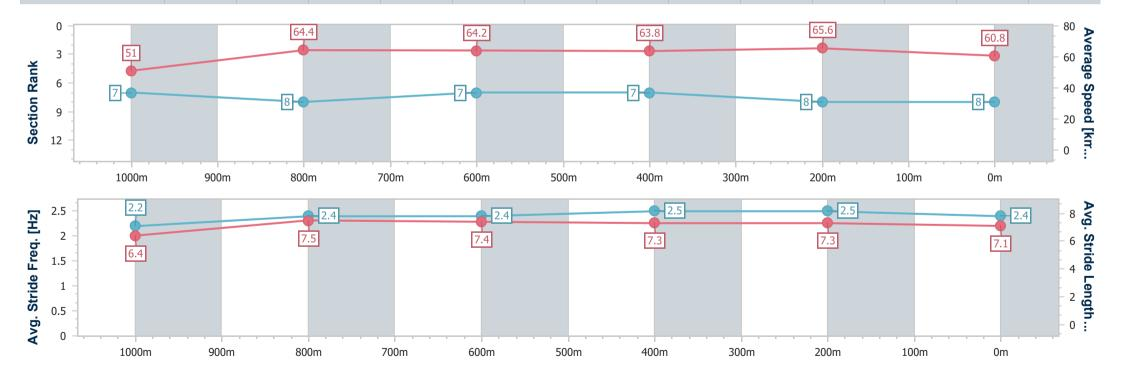
Race 8: LADBROKES ODDS SURGE Class 6 Plate - 1200m



02 March 2024 - 16:28

Track Rating: Good 4, Weather: Fine, Rail Position: +7m Entire

Section	Overall	1000m	800m	600m	400m	200m				
Section Times	1:10.93 [8] (0:14.15)	0:56.78 [7] (0:11.37)	0:45.41 [8] (0:11.33)	0:34.08 [7] (0:11.26)	0:22.82 [7] (0:10.99)	0:11.83 [8] (0:11.83)				
Average Speed [km/h]	51.0	64.4	64.2	63.8	65.6	60.8				
Top Speed [km/h]	63.7	67.1	67.2	65.4	66.5	64.9				
Avg. Dist. to Rail [m]	3.8	3.4	1.3	0.4	0.5	0.2				
Avg. Stride Freq. [Hz]	2.2	2.4	2.4	2.5	2.5	2.4				
Avg. Stride Length [m]	6.4	7.5	7.4	7.3	7.3	7.1				



Report Created: Sat 2 March 2024 16:43 GMT+10

[] Ranking at each section and finish

-:--- No data available at this section





Race 9: BUY A QTIS YEARLING 11-12 MARCH QTIS Three-Year-Old Handicap - 1400m

02 March 2024 - 17:09



Track Rating: Good 4, Weather: Fine, Rail Position: +7m Entire

Section Field		;				Overall 1:23.34 (0:13.79)	1200m 1:09.55 (0:11.19)	1000m 0:58.36 (0:11.79)	800m 0:46.57 (0:11.71)	600m 0:34.86 (0:11.40)	400m 0:23.46 (0:11.37)	Last 600m 0:34.86	
Rank	TAE	B Horse/Jockey	Barrier	Top Speed [km/h]	Fastest Section								Distance Travelled [m]
1	2	SHARP DAZZLER	2	66.9	0:10.99	1:23.34 [1]	1:08.65 [9]	0:57.24 [9]	0:45.71 [8]	0:34.20 [7]	0:22.82 [7]	0:34.20	
		Cejay Graham		400m	400m	(0:14.69)	(0:11.41)	(0:11.53)	(0:11.51)	(0:11.38)	(0:10.99)		
2	8	MAGIC ISLAND	8	68.1	0:11.19	1:23.71 [2]	1:09.84 [2]	0:58.34 [3]	0:46.74 [3]	0:35.08 [3]	0:23.58 [4]	0:35.08	+4
		Kyle Wilson-Taylor		400m	400m	(0:13.87)	(0:11.50)	(0:11.60)	(0:11.66)	(0:11.50)	(0:11.19)		
3	11	GRAND METEOR	11	65.6	0:11.19	1:23.73 [3]	1:09.94 [1]	0:58.75 [1]	0:46.96 [1]	0:35.25 [1]	0:23.73 [2]	0:35.25	-1
		Angela Jones		400m	1200m	(0:13.79)	(0:11.19)	(0:11.79)	(0:11.71)	(0:11.52)	(0:11.25)		
4	5	MEAT PIE ARTIE	5	67.2	0:11.12	1:23.88 [4]	1:09.20 [8]	0:57.84 [8]	0:46.20 [9]	0:34.65 [9]	0:23.24 [9]	0:34.65	+0
		Jake Bayliss		400m	400m	(0:14.68)	(0:11.36)	(0:11.64)	(0:11.55)	(0:11.41)	(0:11.12)		
5	9	MISS SHA BLUE	9	67.4	0:11.19	1:23.90 [5]	1:09.85 [5]	0:58.29 [5]	0:46.43 [5]	0:34.79 [6]	0:23.60 [5]	0:34.79	-1
		Damien Thornton		400m	600m	(0:14.05)	(0:11.56)	(0:11.86)	(0:11.64)	(0:11.19)	(0:11.24)		
6	6	THREE GONGS	6	66.3	0:11.25	1:23.93 [6]	1:10.06 [3]	0:58.81 [2]	0:47.15 [2]	0:35.45 [2]	0:24.05 [1]	0:35.45	+2
		Bailey Wheeler		Overall	1200m	(0:13.87)	(0:11.25)	(0:11.66)	(0:11.70)	(0:11.40)	(0:11.46)		
7	10	CRIMSON WARNING	10	66.1	0:11.23	1:24.03 [7]	1:09.60 [6]	0:58.19 [7]	0:46.54 [6]	0:35.02 [5]	0:23.64 [6]	0:35.02	+2
		Mark Du Plessis		400m	400m	(0:14.43)	(0:11.41)	(0:11.65)	(0:11.52)	(0:11.38)	(0:11.23)		
8	7	WESTOAK	7	64.9	0:11.31	1:24.11 [8]	1:10.09 [4]	0:58.67 [4]	0:46.91 [4]	0:35.31 [4]	0:24.00 [3]	0:35.31	-4
		Taylor Marshall		400m	600m	(0:14.02)	(0:11.42)	(0:11.76)	(0:11.60)	(0:11.31)	(0:11.42)		
9	4	LISSARO	4	65.3	0:11.26	1:24.23 [9]	1:09.78 [7]	0:58.40 [6]	0:46.61 [7]	0:35.01 [8]	0:23.55 [10]	0:35.01	+2
		Rikki Jamieson		400m	400m	(0:14.45)	(0:11.38)	(0:11.79)	(0:11.60)	(0:11.46)	(0:11.26)		
10	3	HYDE PARK	3	65.4	0:11.33	1:25.10 [10]	1:10.38 [10]	0:58.99 [10]	0:47.25 [10]	0:35.80 [10]	0:24.47 [8]	0:35.80	+3
		Jim Byrne		600m	600m	(0:14.72)	(0:11.39)	(0:11.74)	(0:11.45)	(0:11.33)	(0:11.45)		

Scratched: Trifling (#1), Zin Zan Ready (#13), You Kay Squeeze (#12)

Report Created: Sat 2 March 2024 17:30 GMT+10 (Note: Timing is based on position data)

[] Ranking at each section and finish .:-..- No data available at this section

NA No data available

SCN Saddle cloth number
DNF Did not finish

DNT Did not track



Page 1/12



Race 9: BUY A QTIS YEARLING 11-12 MARCH QTIS Three-Year-Old Handicap - 1400m

BRISBANE RACING CLUB

02 March 2024 - 17:09

Track Rating: Good 4, Weather: Fine, Rail Position: +7m Entire

 Section
 200m
 Last 600m

 Field Times
 0:12.09 (0:12.09)
 0:34.86

Rank	TAB	Horse/Jockey	Barrier	Top Speed [km/h]	Fastest Section		Margin			Distance Travelled [m]
1	2	SHARP DAZZLER	2	66.9	0:10.99	0:11.83 [4]	1:23.34	0	0:34.20	
		Cejay Graham		400m	400m	(0:11.83)				
2	8	MAGIC ISLAND	8	68.1	0:11.19	0:12.39 [2]	2.15L	0	0:35.08	+4
		Kyle Wilson-Taylor		400m	400m	(0:12.39)				
3	11	GRAND METEOR	11	65.6	0:11.19	0:12.48 [1]	2.26L	0):35.25	-1
		Angela Jones		400m	1200m	(0:12.48)				
4	5	MEAT PIE ARTIE	5	67.2	0:11.12	0:12.12 [8]	3.14L	0):34.65	+0
		Jake Bayliss		400m	400m	(0:12.12)				
5	9	MISS SHA BLUE	9	67.4	0:11.19	0:12.36 [6]	3.25L	0):34.79	-1
		Damien Thornton		400m	600m	(0:12.36)				
6	6	THREE GONGS	6	66.3	0:11.25	0:12.59 [3]	3.44L	0):35.45	+2
		Bailey Wheeler		Overall	1200m	(0:12.59)				
7	10	CRIMSON WARNING	10	66.1	0:11.23	0:12.41 [7]	4.03L	0	0:35.02	+2
		Mark Du Plessis		400m	400m	(0:12.41)				
8	7	WESTOAK	7	64.9	0:11.31	0:12.58 [5]	4.51L	0	0:35.31	-4
		Taylor Marshall		400m	600m	(0:12.58)				
9	4	LISSARO	4	65.3	0:11.26	0:12.29 [9]	5.21L	0	0:35.01	+2
		Rikki Jamieson		400m	400m	(0:12.29)				
10	3	HYDE PARK	3	65.4	0:11.33	0:13.02 [10]	10.34L	0	0:35.80	+3
		Jim Byrne		600m	600m	(0:13.02)				

Scratched: Trifling (#1), Zin Zan Ready (#13), You Kay Squeeze (#12)

Report Created: Sat 2 March 2024 17:30 GMT+10 (Note: Timing is based on position data)

[] Ranking at each section and finish .:-..- No data available at this section

NA No data available

SCN Saddle cloth number
DNF Did not finish
DNT Did not track



Page 2/12



Horse/Jockey Name	Sharp Dazzler
Final Rank	1
Fastest Section Time (Section)	0:10.99 (400m)
Top Speed [km/h] (Section)	66.9 (400m)
Race State	Finished



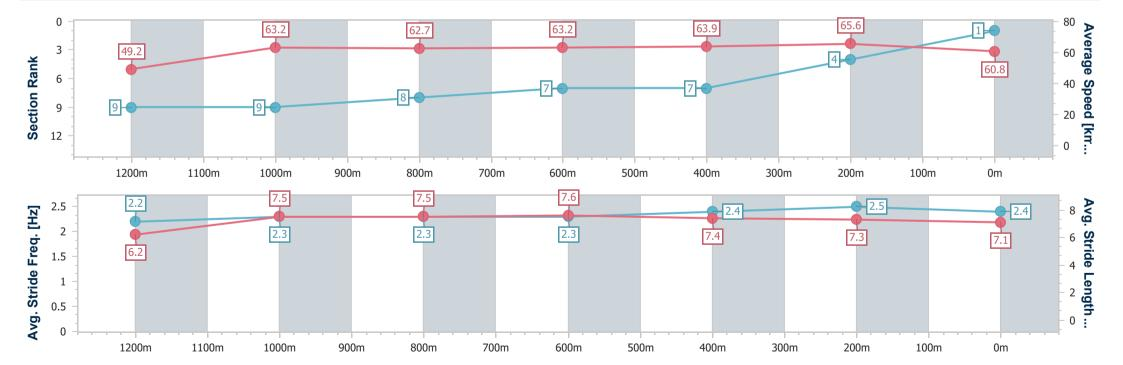
Race 9: BUY A QTIS YEARLING 11-12 MARCH QTIS Three-Year-Old Handicap - 1400m

02 March 2024 - 17:09



Track Rating: Good 4, Weather: Fine, Rail Position: +7m Entire

Section	Overall	1200m	1000m	800m	600m	400m	200m			
Section Times	1:23.34 [1] (0:14.69)	1:08.65 [9] (0:11.41)	0:57.24 [9] (0:11.53)	0:45.71 [8] (0:11.51)	0:34.20 [7] (0:11.38)	0:22.82 [7] (0:10.99)	0:11.83 [4] (0:11.83)			
Average Speed [km/h]	49.2	63.2	62.7	63.2	63.9	65.6	60.8			
Top Speed [km/h]	65.6	65.4	64.2	63.9	65.4	66.9	64.6			
Avg. Dist. to Rail [m]	7.5	2.7	1.7	1.2	2.8	7.6	6.4			
Avg. Stride Freq. [Hz]	2.2	2.3	2.3	2.3	2.4	2.5	2.4			
Avg. Stride Length [m]	6.2	7.5	7.5	7.6	7.4	7.3	7.1			



Report Created: Sat 2 March 2024 17:30 GMT+10

[] Ranking at each section and finish No data available at this section

No data available NA

-0----



Page 3/12



Horse/Jockey Name	Magic Island
Final Rank	2
Fastest Section Time (Section)	0:11.19 (400m)
Top Speed [km/h] (Section)	68.1 (400m)
Race State	Finished



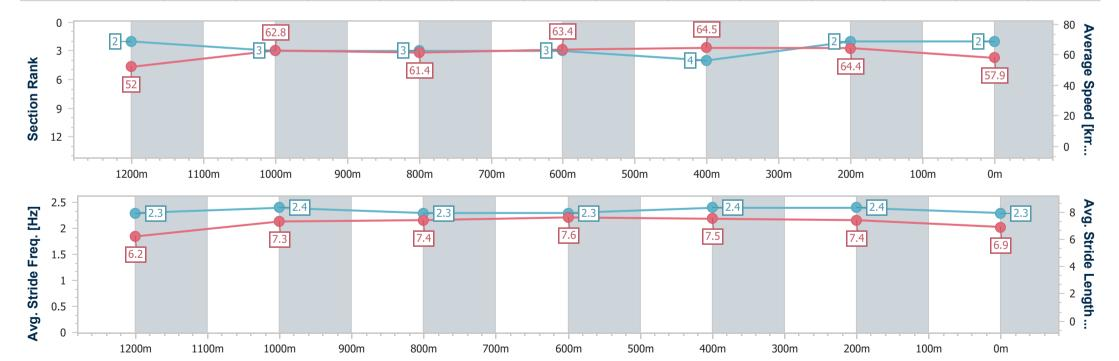
Race 9: BUY A QTIS YEARLING 11-12 MARCH QTIS Three-Year-Old Handicap - 1400m

02 March 2024 - 17:09



Track Rating: Good 4, Weather: Fine, Rail Position: +7m Entire

Section	Overall	1200m	1000m	800m	600m	400m	200m			
Section Times	1:23.71 [2] (0:13.87)	1:09.84 [2] (0:11.50)	0:58.34 [3] (0:11.60)	0:46.74 [3] (0:11.66)	0:35.08 [3] (0:11.50)	0:23.58 [4] (0:11.19)	0:12.39 [2] (0:12.39)			
Average Speed [km/h]	52.0	62.8	61.4	63.4	64.5	64.4	57.9			
Top Speed [km/h]	65.5	63.9	63.3	65.0	67.7	68.1	61.6			
Avg. Dist. to Rail [m]	8.2	2.7	2.9	5.3	6.0	5.3	6.1			
Avg. Stride Freq. [Hz]	2.3	2.4	2.3	2.3	2.4	2.4	2.3			
Avg. Stride Length [m]	6.2	7.3	7.4	7.6	7.5	7.4	6.9			



Report Created: Sat 2 March 2024 17:30 GMT+10

[] Ranking at each section and finish

-:--- No data available at this section

NA No data available



Page 4/12



Horse/Jockey Name Final Rank Fastest Section Time (Section) Top Speed [km/h] (Section) Race State Grand Meteor 0:11.19 (1200m) 65.6 (400m) Finished



Eagle Farm QLD Professional

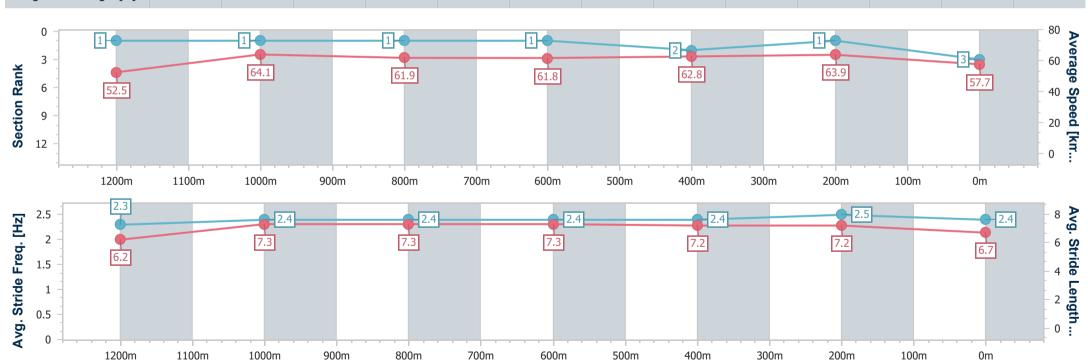
Race 9: BUY A QTIS YEARLING 11-12 MARCH QTIS Three-Year-Old Handicap - 1400m

02 March 2024 - 17:09



Track Rating: Good 4, Weather: Fine, Rail Position: +7m Entire

Section	Overall	1200m	1000m	800m	600m	400m	200m			
Section Times	1:23.73 [3] (0:13.79)	1:09.94 [1] (0:11.19)	0:58.75 [1] (0:11.79)	0:46.96 [1] (0:11.71)	0:35.25 [1] (0:11.52)	0:23.73 [2] (0:11.25)	0:12.48 [1] (0:12.48)			
Average Speed [km/h]	52.5	64.1	61.9	61.8	62.8	63.9	57.7			
Top Speed [km/h]	64.7	65.4	63.0	63.2	65.1	65.6	61.1			
Avg. Dist. to Rail [m]	6.6	1.6	2.1	1.3	0.6	1.7	1.4			
Avg. Stride Freq. [Hz]	2.3	2.4	2.4	2.4	2.4	2.5	2.4			
Avg. Stride Length [m]	6.2	7.3	7.3	7.3	7.2	7.2	6.7			



Report Created: Sat 2 March 2024 17:30 GMT+10

[] Ranking at each section and finish

-:--- No data available at this section

NA No data available



Page 5/12



Horse/Jockey Name	Meat Pie Artie
Final Rank	4
Fastest Section Time (Section)	0:11.12 (400m)
Top Speed [km/h] (Section)	67.2 (400m)
Race State	Finished



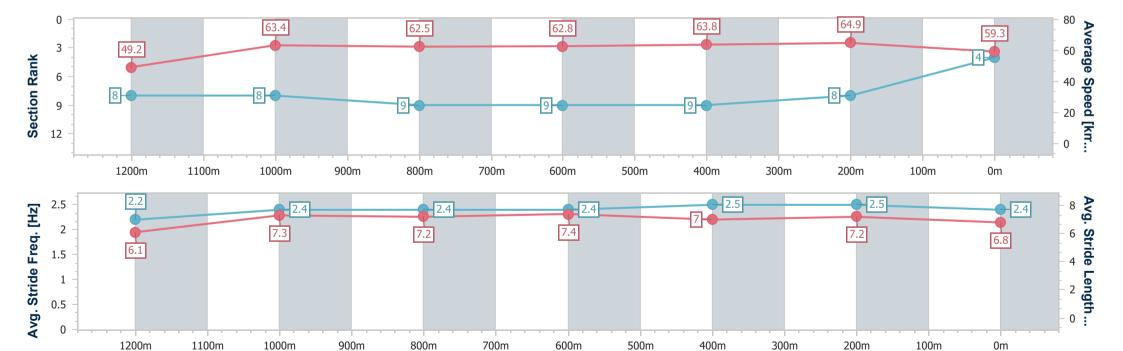
Race 9: BUY A QTIS YEARLING 11-12 MARCH QTIS Three-Year-Old Handicap - 1400m

02 March 2024 - 17:09



Track Rating: Good 4, Weather: Fine, Rail Position: +7m Entire

Section	Overall	1200m	1000m	800m	600m	400m	200m			
Section Times	1:23.88 [4] (0:14.68)	1:09.20 [8] (0:11.36)	0:57.84 [8] (0:11.64)	0:46.20 [9] (0:11.55)	0:34.65 [9] (0:11.41)	0:23.24 [9] (0:11.12)	0:12.12 [8] (0:12.12)			
Average Speed [km/h]	49.2	63.4	62.5	62.8	63.8	64.9	59.3			
Top Speed [km/h]	63.4	64.5	63.4	63.6	65.1	67.2	61.4			
Avg. Dist. to Rail [m]	4.6	2.3	1.8	1.4	2.3	3.8	4.2			
Avg. Stride Freq. [Hz]	2.2	2.4	2.4	2.4	2.5	2.5	2.4			
Avg. Stride Length [m]	6.1	7.3	7.2	7.4	7.0	7.2	6.8			



Report Created: Sat 2 March 2024 17:30 GMT+10

[] Ranking at each section and finish

-:--- No data available at this section

NA No data available



Page 6/12



Horse/Jockey Name	Miss Sha Blue
Final Rank	5
Fastest Section Time (Section)	0:11.19 (600m)
Top Speed [km/h] (Section)	67.4 (400m)
Race State	Finished



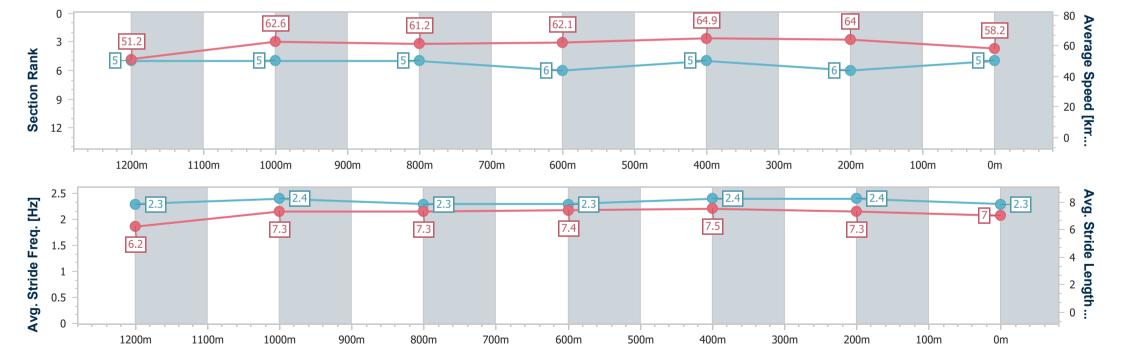
Race 9: BUY A QTIS YEARLING 11-12 MARCH QTIS Three-Year-Old Handicap - 1400m

02 March 2024 - 17:09



Track Rating: Good 4, Weather: Fine, Rail Position: +7m Entire

Section	Overall	1200m	1000m	800m	600m	400m	200m			
Section Times	1:23.90 [5] (0:14.05)	1:09.85 [5] (0:11.56)	0:58.29 [5] (0:11.86)	0:46.43 [5] (0:11.64)	0:34.79 [6] (0:11.19)	0:23.60 [5] (0:11.24)	0:12.36 [6] (0:12.36)			
Average Speed [km/h]	51.2	62.6	61.2	62.1	64.9	64.0	58.2			
Top Speed [km/h]	63.0	64.4	62.7	63.7	66.4	67.4	60.8			
Avg. Dist. to Rail [m]	3.4	1.8	1.8	1.8	1.1	3.7	4.1			
Avg. Stride Freq. [Hz]	2.3	2.4	2.3	2.3	2.4	2.4	2.3			
Avg. Stride Length [m]	6.2	7.3	7.3	7.4	7.5	7.3	7.0			



Report Created: Sat 2 March 2024 17:30 GMT+10

[] Ranking at each section and finish

-:--- No data available at this section

NA No data available



Page 7/12



Horse/Jockey Name Three Gongs Final Rank 6 Fastest Section Time (Section) Top Speed [km/h] (Section) Race State Finished Three Gongs 6 6 6 Countries Finished



Eagle Farm QLD Professional

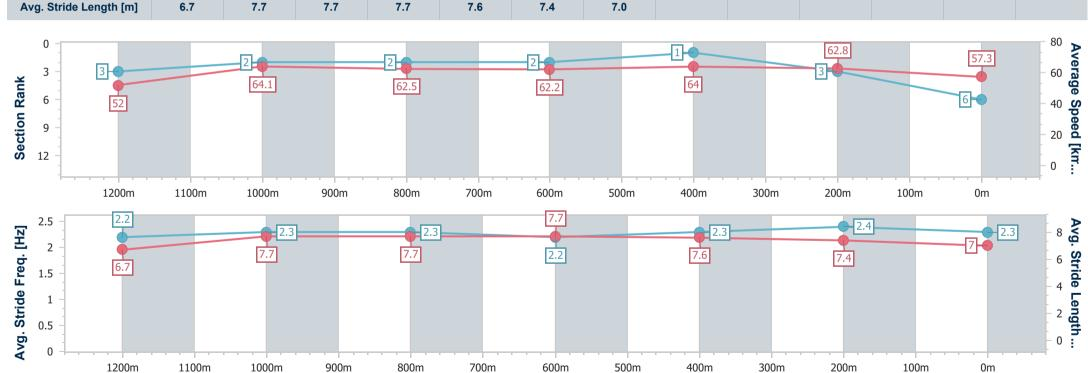
Race 9: BUY A QTIS YEARLING 11-12 MARCH QTIS Three-Year-Old Handicap - 1400m

02 March 2024 - 17:09



Track Rating: Good 4, Weather: Fine, Rail Position: +7m Entire

Section	Overall	1200m	1000m	800m	600m	400m	200m			
Section Times	1:23.93 [6] (0:13.87)	1:10.06 [3] (0:11.25)	0:58.81 [2] (0:11.66)	0:47.15 [2] (0:11.70)	0:35.45 [2] (0:11.40)	0:24.05 [1] (0:11.46)	0:12.59 [3] (0:12.59)			
Average Speed [km/h]	52.0	64.1	62.5	62.2	64.0	62.8	57.3			
Top Speed [km/h]	66.3	66.2	63.1	63.3	65.6	66.2	60.3			
Avg. Dist. to Rail [m]	5.1	2.6	2.1	2.6	3.1	4.8	2.7			
Avg. Stride Freq. [Hz]	2.2	2.3	2.3	2.2	2.3	2.4	2.3			
Avg. Stride Length [m]	6.7	7.7	7.7	7.7	7.6	7.4	7.0			



Report Created: Sat 2 March 2024 17:30 GMT+10

[] Ranking at each section and finish

-:--- No data available at this section

NA No data available



Page 8/12



Horse/Jockey Name	Crimson Warning
Final Rank	7
Fastest Section Time (Section)	0:11.23 (400m)
Top Speed [km/h] (Section)	66.1 (400m)
Race State	Finished



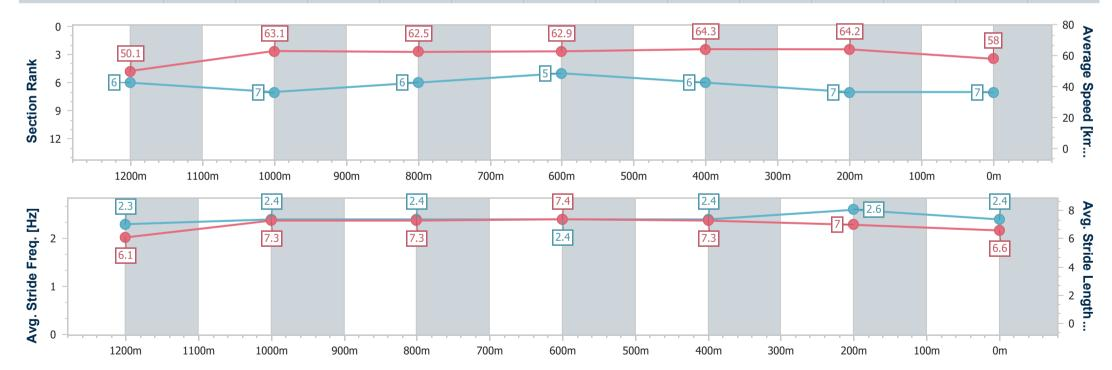
Race 9: BUY A QTIS YEARLING 11-12 MARCH QTIS Three-Year-Old Handicap - 1400m

02 March 2024 - 17:09



Track Rating: Good 4, Weather: Fine, Rail Position: +7m Entire

Section	Overall	1200m	1000m	800m	600m	400m	200m			
Section Times	1:24.03 [7] (0:14.43)	1:09.60 [6] (0:11.41)	0:58.19 [7] (0:11.65)	0:46.54 [6] (0:11.52)	0:35.02 [5] (0:11.38)	0:23.64 [6] (0:11.23)	0:12.41 [7] (0:12.41)			
Average Speed [km/h]	50.1	63.1	62.5	62.9	64.3	64.2	58.0			
Top Speed [km/h]	64.9	65.1	64.0	64.2	65.6	66.1	61.8			
Avg. Dist. to Rail [m]	6.4	1.6	2.0	1.6	2.9	6.1	5.7			
Avg. Stride Freq. [Hz]	2.3	2.4	2.4	2.4	2.4	2.6	2.4			
Avg. Stride Length [m]	6.1	7.3	7.3	7.4	7.3	7.0	6.6			



Report Created: Sat 2 March 2024 17:30 GMT+10

No data available at this section

[] Ranking at each section and finish

NA No data available

-0----



Page 9/12



Horse/Jockey Name	Westoak
Final Rank	8
Fastest Section Time (Section)	0:11.31 (600m)
Top Speed [km/h] (Section)	64.9 (400m)
Race State	Finished



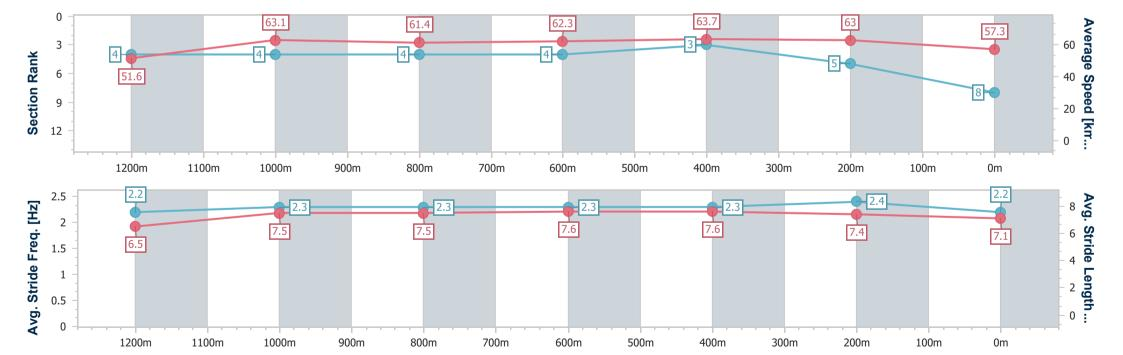
Race 9: BUY A QTIS YEARLING 11-12 MARCH QTIS Three-Year-Old Handicap - 1400m

02 March 2024 - 17:09



Track Rating: Good 4, Weather: Fine, Rail Position: +7m Entire

Section	Overall	1200m	1000m	800m	600m	400m	200m			
Section Times	1:24.11 [8] (0:14.02)	1:10.09 [4] (0:11.42)	0:58.67 [4] (0:11.76)	0:46.91 [4] (0:11.60)	0:35.31 [4] (0:11.31)	0:24.00 [3] (0:11.42)	0:12.58 [5] (0:12.58)			
Average Speed [km/h]	51.6	63.1	61.4	62.3	63.7	63.0	57.3			
Top Speed [km/h]	64.5	64.4	62.6	62.6	64.6	64.9	60.8			
Avg. Dist. to Rail [m]	2.7	1.9	1.2	0.3	0.2	1.4	0.6			
Avg. Stride Freq. [Hz]	2.2	2.3	2.3	2.3	2.3	2.4	2.2			
Avg. Stride Length [m]	6.5	7.5	7.5	7.6	7.6	7.4	7.1			



Report Created: Sat 2 March 2024 17:30 GMT+10

[] Ranking at each section and finish

-:--- No data available at this section

NA No data available



Page 10/12



Horse/Jockey Name	Lissaro
Final Rank	9
Fastest Section Time (Section)	0:11.26 (400m)
Top Speed [km/h] (Section)	65.3 (400m)
Race State	Finished



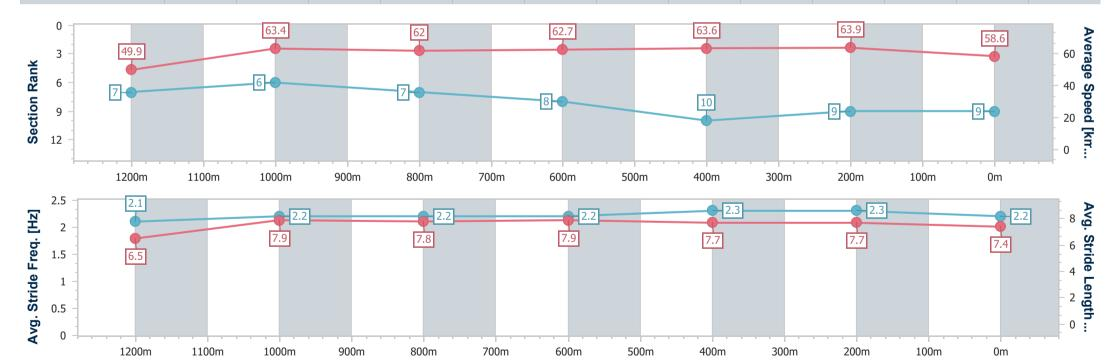
Race 9: BUY A QTIS YEARLING 11-12 MARCH QTIS Three-Year-Old Handicap - 1400m

02 March 2024 - 17:09



Track Rating: Good 4, Weather: Fine, Rail Position: +7m Entire

Section	Overall	1200m	1000m	800m	600m	400m	200m			
Section Times	1:24.23 [9] (0:14.45)	1:09.78 [7] (0:11.38)	0:58.40 [6] (0:11.79)	0:46.61 [7] (0:11.60)	0:35.01 [8] (0:11.46)	0:23.55 [10] (0:11.26)	0:12.29 [9] (0:12.29)			
Average Speed [km/h]	49.9	63.4	62.0	62.7	63.6	63.9	58.6			
Top Speed [km/h]	64.2	64.4	63.5	63.6	65.0	65.3	62.0			
Avg. Dist. to Rail [m]	4.9	1.5	2.8	2.5	2.7	3.1	2.6			
Avg. Stride Freq. [Hz]	2.1	2.2	2.2	2.2	2.3	2.3	2.2			
Avg. Stride Length [m]	6.5	7.9	7.8	7.9	7.7	7.7	7.4			



Report Created: Sat 2 March 2024 17:30 GMT+10

[] Ranking at each section and finish

-:--- No data available at this section

NA No data available



Page 11/12



Horse/Jockey Name Hyde Park Final Rank 10 Fastest Section Time (Section) 0:11.33 (600m) Top Speed [km/h] (Section) 65.4 (600m) Race State Finished



Eagle Farm QLD Professional

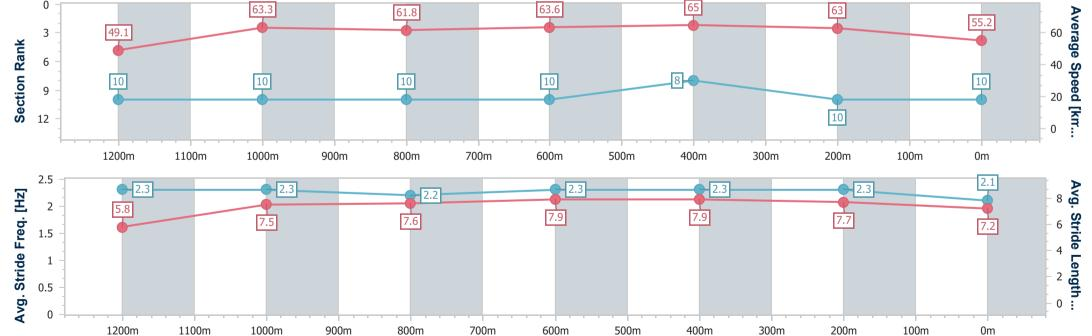
Race 9: BUY A QTIS YEARLING 11-12 MARCH QTIS Three-Year-Old Handicap - 1400m

02 March 2024 - 17:09



Track Rating: Good 4, Weather: Fine, Rail Position: +7m Entire

Section	Overall	1200m	1000m	800m	600m	400m	200m			
Section Times	1:25.10 [10] (0:14.72)	1:10.38 [10] (0:11.39)	0:58.99 [10] (0:11.74)	0:47.25 [10] (0:11.45)	0:35.80 [10] (0:11.33)	0:24.47 [8] (0:11.45)	0:13.02 [10] (0:13.02)			
Average Speed [km/h]	49.1	63.3	61.8	63.6	65.0	63.0	55.2			
Top Speed [km/h]	62.6	64.3	62.3	65.2	65.4	65.1	59.5			
Avg. Dist. to Rail [m]	3.2	1.8	1.6	2.4	4.8	7.9	6.8			
Avg. Stride Freq. [Hz]	2.3	2.3	2.2	2.3	2.3	2.3	2.1			
Avg. Stride Length [m]	5.8	7.5	7.6	7.9	7.9	7.7	7.2			



Report Created: Sat 2 March 2024 17:30 GMT+10

[] Ranking at each section and finish

-:--- No data available at this section

NA No data available



Page 12/12



Race 10: SKY RACING BENCHMARK 68 Handicap - 1600m





Track Rating: Good 4, Weather: Fine, Rail Position: +7m Entire

Section Field		S				Overall 1:36.15 (0:13.71)	1400m 1:22.44 (0:11.65)	1200m 1:10.79 (0:11.85)	1000m 0:58.94 (0:11.95)	800m 0:46.99 (0:11.97)	600m 0:35.02 (0:11.41)	400m 0:23.61 (0:11.44)	Last 600m 0:35.02	
Rank	TAB	B Horse/Jockey	Barrier	Top Speed [km/h]	Fastest Section									Distance Travelled [m]
1	16	THESECONDATPORTSEA	16	65.8	0:11.29	1:36.15 [1]	1:21.71 [6]	1:10.02 [6]	0:58.07 [6]	0:46.19 [5]	0:34.67 [5]	0:23.33 [5]	0:34.67	
		Damien Thornton		400m	400m	(0:14.44)	(0:11.69)	(0:11.95)	(0:11.88)	(0:11.52)	(0:11.34)	(0:11.29)		
2	4	SENESCHAL	4	67.8	0:11.03	1:36.17 [2]	1:21.48 [10]	1:09.82 [8]	0:57.85 [8]	0:45.93 [9]	0:34.14 [11]	0:23.10 [8]	0:34.14	-3
		Robbie Dolan		400m	400m	(0:14.69)	(0:11.66)	(0:11.97)	(0:11.92)	(0:11.79)	(0:11.04)	(0:11.03)		
3	3	SCHMOOZER	3	66.0	0:11.26	1:36.23 [3]	1:22.14 [3]	1:10.65 [2]	0:58.78 [2]	0:46.72 [3]	0:34.95 [3]	0:23.69 [1]	0:34.95	+0
		Marnu Potgieter		600m	600m	(0:14.09)	(0:11.49)	(0:11.87)	(0:12.06)	(0:11.77)	(0:11.26)	(0:11.48)		
4	14	LADY LE DA	14	67.0	0:11.21	1:36.38 [4]	1:21.96 [5]	1:10.38 [5]	0:58.42 [5]	0:46.39 [6]	0:34.77 [6]	0:23.56 [6]	0:34.77	+8
		Jim Byrne		400m	600m	(0:14.42)	(0:11.58)	(0:11.96)	(0:12.03)	(0:11.62)	(0:11.21)	(0:11.26)		
5	6	BELLA TIVACI	6	65.3	0:11.26	1:36.48 [5]	1:22.27 [4]	1:10.60 [4]	0:58.66 [4]	0:46.66 [4]	0:35.13 [4]	0:23.87 [2]	0:35.13	-1
		Dan McGillivray		600m	600m	(0:14.21)	(0:11.67)	(0:11.94)	(0:12.00)	(0:11.53)	(0:11.26)	(0:11.37)		
6	7	ALDEENAARY	7	66.1	0:11.10	1:36.56 [6]	1:21.79 [11]	1:09.94 [11]	0:57.99 [11]	0:46.14 [10]	0:34.56 [9]	0:23.46 [10]	0:34.56	-4
		James Orman		600m	600m	(0:14.77)	(0:11.85)	(0:11.95)	(0:11.85)	(0:11.58)	(0:11.10)	(0:11.27)		
7	8	KINETIC	8	64.7	0:11.44	1:36.57 [7]	1:22.86 [1]	1:11.21 [1]	0:59.36 [1]	0:47.22 [2]	0:35.44 [1]	0:23.87 [4]	0:35.44	+2
		Angela Jones		600m	400m	(0:13.71)	(0:11.65)	(0:11.85)	(0:12.14)	(0:11.78)	(0:11.57)	(0:11.44)		
8	9	OCEAN ZAR	9	66.7	0:11.07	1:36.59 [8]	1:22.12 [8]	1:10.15 [10]	0:58.15 [10]	0:46.11 [11]	0:34.57 [10]	0:23.39 [11]	0:34.57	+12
		Boris Thornton		600m	400m	(0:14.47)	(0:11.97)	(0:12.00)	(0:12.04)	(0:11.54)	(0:11.18)	(0:11.07)		
9	5	FIVE CROWNS	5	65.6	0:11.23	1:36.62 [9]	1:22.17 [7]	1:10.47 [7]	0:58.40 [7]	0:46.41 [8]	0:34.80 [8]	0:23.57 [7]	0:34.80	+4
		Andrew Mallyon		600m	600m	(0:14.45)	(0:11.70)	(0:12.07)	(0:11.99)	(0:11.61)	(0:11.23)	(0:11.29)		
10	12	ALL'S FAIR	12	65.7	0:11.37	1:36.68 [10]	1:22.64 [2]	1:10.96 [3]	0:59.22 [3]	0:47.52 [1]	0:35.54 [2]	0:23.99 [3]	0:35.54	+7
		Rikki Jamieson		600m	400m	(0:14.04)	(0:11.68)	(0:11.74)	(0:11.70)	(0:11.98)	(0:11.55)	(0:11.37)		

Scratched: Northern Decree (#10), Hadouken (#2), Smooth Torque (#15), African Daisy (#1), Russian Mystic (#11)

Report Created: Sat 2 March 2024 18:03 GMT+10 (Note: Timing is based on position data)

[] Ranking at each section and finish .:-..- No data available at this section

NA No data available

SCN Saddle cloth number
DNF Did not finish
DNT Did not track





Race 10: SKY RACING BENCHMARK 68 Handicap - 1600m

02 March 2024 - 17:49



Track Rating: Good 4, Weather: Fine, Rail Position: +7m Entire

Section Field		3				Overall 1:36.15 (0:13.71)	1400m 1:22.44 (0:11.65)	1200m 1:10.79 (0:11.85)	1000m 0:58.94 (0:11.95)	800m 0:46.99 (0:11.97)	600m 0:35.02 (0:11.41)	400m 0:23.61 (0:11.44)	Last 600m 0:35.02	
Rank	TAE	B Horse/Jockey	Barrier	Top Speed [km/h]	Fastest Section									Distance Travelled [m]
11	13	NIPPA'S NIGHTCAP	13	66.0	0:11.34	1:36.94 [11]	1:22.44 [9]	1:10.52 [9]	0:58.59 [9]	0:46.75 [7]	0:35.21 [7]	0:23.87 [9]	0:35.21	+10
		Cejay Graham		600m	600m	(0:14.50)	(0:11.92)	(0:11.93)	(0:11.84)	(0:11.54)	(0:11.34)	(0:11.49)		

Scratched: Northern Decree (#10), Hadouken (#2), Smooth Torque (#15), African Daisy (#1), Russian Mystic (#11)



NA

Report Created: Sat 2 March 2024 18:03 GMT+10 (Note: Timing is based on position data)



Race 10: SKY RACING BENCHMARK 68 Handicap - 1600m





Track Rating: Good 4, Weather: Fine, Rail Position: +7m Entire

 Section
 200m
 Last 600m

 Field Times
 0:12.17 (0:12.17)
 0:35.02

Rank	TAB	Horse/Jockey	Barrier	Top Speed [km/h]	Fastest Section		Margin			Distance Travelled [m]
1	16	THESECONDATPORTSEA	16	65.8	0:11.29	0:12.04 [6]	1:36.15	0:3	34.67	
		Damien Thornton		400m	400m	(0:12.04)				
2	4	SENESCHAL	4	67.8	0:11.03	0:12.07 [5]	0.14L	0:3	34.14	-3
		Robbie Dolan		400m	400m	(0:12.07)				
3	3	SCHMOOZER	3	66.0	0:11.26	0:12.21 [2]	0.45L	0:3	34.95	+0
		Marnu Potgieter		600m	600m	(0:12.21)				
4	14	LADY LE DA	14	67.0	0:11.21	0:12.30 [4]	1.34L	0:3	34.77	+8
		Jim Byrne		400m	600m	(0:12.30)				
5	6	BELLA TIVACI	6	65.3	0:11.26	0:12.50 [1]	1.92L	0:3	35.13	-1
		Dan McGillivray		600m	600m	(0:12.50)				
6	7	ALDEENAARY	7	66.1	0:11.10	0:12.19 [10]	2.42L	0:3	34.56	-4
		James Orman		600m	600m	(0:12.19)				
7	8	KINETIC	8	64.7	0:11.44	0:12.43 [7]	2.49L	0:3	35.44	+2
		Angela Jones		600m	400m	(0:12.43)				
8	9	OCEAN ZAR	9	66.7	0:11.07	0:12.32 [8]	2.61L	0:3	34.57	+12
		Boris Thornton		600m	400m	(0:12.32)				
9	5	FIVE CROWNS	5	65.6	0:11.23	0:12.28 [9]	2.76L	0:3	34.80	+4
		Andrew Mallyon		600m	600m	(0:12.28)				
10	12	ALL'S FAIR	12	65.7	0:11.37	0:12.62 [3]	3.14L	0:3	35.54	+7
		Rikki Jamieson		600m	400m	(0:12.62)				

Scratched: Northern Decree (#10), Hadouken (#2), Smooth Torque (#15), African Daisy (#1), Russian Mystic (#11)

Report Created: Sat 2 March 2024 18:03 GMT+10 (Note: Timing is based on position data)

[] Ranking at each section and finish .:-..- No data available at this section

NA No data available

SCN Saddle cloth number
DNF Did not finish
DNT Did not track



Page 3/1



Race 10: SKY RACING BENCHMARK 68 Handicap - 1600m

02 March 2024 - 17:49



Track Rating: Good 4, Weather: Fine, Rail Position: +7m Entire

Section 200m Last 600m **Field Times** 0:12.17 0:35.02 (0:12.17)

ı	Rank	TAB	Horse/Jockey	Barrier	Top Speed [km/h]	Fastest Section		Margin		Distance Travelled [m]
	11	13	NIPPA'S NIGHTCAP	13	66.0	0:11.34	0:12.38 [11]	4.66L	0:35.21	+10
			Cejay Graham		600m	600m	(0:12.38)			

Scratched: Northern Decree (#10), Hadouken (#2), Smooth Torque (#15), African Daisy (#1), Russian Mystic (#11)

NA

Report Created: Sat 2 March 2024 18:03 GMT+10 (Note: Timing is based on position data)



Horse/Jockey Name	Thesecondatportsea
Final Rank	1
Fastest Section Time (Section)	0:11.29 (400m)
Top Speed [km/h] (Section)	65.8 (400m)
Race State	Finished



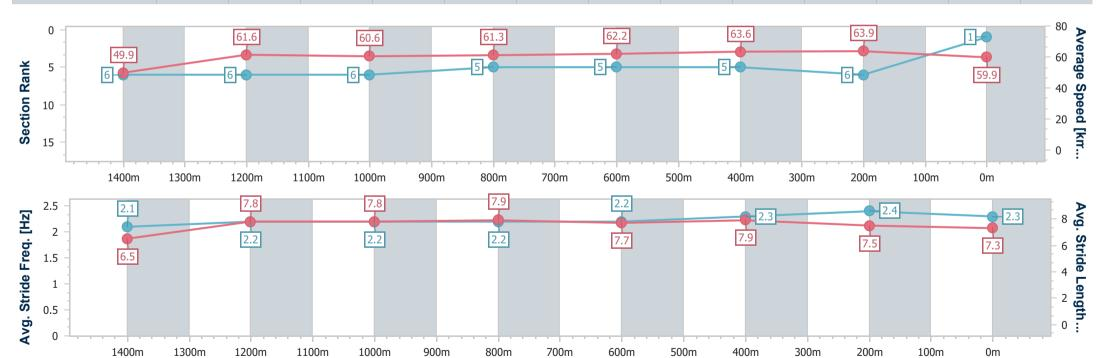
Race 10: SKY RACING BENCHMARK 68 Handicap - 1600m



02 March 2024 - 17:49

Track Rating: Good 4, Weather: Fine, Rail Position: +7m Entire

Section	Overall	1400m	1200m	1000m	800m	600m	400m	200m			
Section Times	1:36.15 [1] (0:14.44)	1:21.71 [6] (0:11.69)	1:10.02 [6] (0:11.95)	0:58.07 [6] (0:11.88)	0:46.19 [5] (0:11.52)	0:34.67 [5] (0:11.34)	0:23.33 [5] (0:11.29)	0:12.04 [6] (0:12.04)			
Average Speed [km/h]	49.9	61.6	60.6	61.3	62.2	63.6	63.9	59.9			
Top Speed [km/h]	62.1	62.5	61.6	62.4	64.1	64.5	65.8	62.4			
Avg. Dist. to Rail [m]	2.6	1.3	2.8	1.6	0.5	0.7	4.4	4.2			
Avg. Stride Freq. [Hz]	2.1	2.2	2.2	2.2	2.2	2.3	2.4	2.3			
Avg. Stride Length [m]	6.5	7.8	7.8	7.9	7.7	7.9	7.5	7.3			



Report Created: Sat 2 March 2024 18:03 GMT+10

[] Ranking at each section and finish

-:--- No data available at this section

NA No data available



Page 5/15



Horse/Jockey Name	Seneschal
Final Rank	2
Fastest Section Time (Section)	0:11.03 (400m)
Top Speed [km/h] (Section)	67.8 (400m)
Race State	Finished



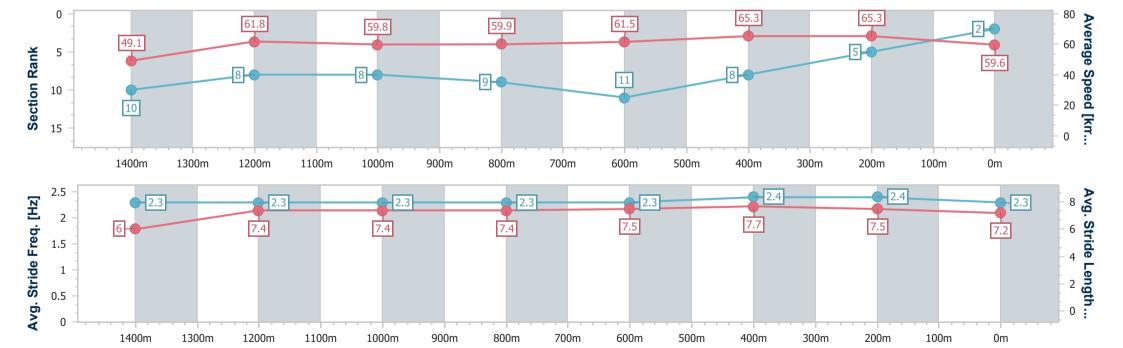
Race 10: SKY RACING BENCHMARK 68 Handicap - 1600m



02 March 2024 - 17:49

Track Rating: Good 4, Weather: Fine, Rail Position: +7m Entire

Section	Overall	1400m	1200m	1000m	800m	600m	400m	200m			
Section Times	1:36.17 [2] (0:14.69)	1:21.48 [10] (0:11.66)	1:09.82 [8] (0:11.97)	0:57.85 [8] (0:11.92)	0:45.93 [9] (0:11.79)	0:34.14 [11] (0:11.04)	0:23.10 [8] (0:11.03)	0:12.07 [5] (0:12.07)			
Average Speed [km/h]	49.1	61.8	59.8	59.9	61.5	65.3	65.3	59.6			
Top Speed [km/h]	62.6	63.6	61.0	61.9	65.1	67.3	67.8	61.5			
Avg. Dist. to Rail [m]	3.4	0.6	0.9	1.8	1.1	1.0	0.8	1.2			
Avg. Stride Freq. [Hz]	2.3	2.3	2.3	2.3	2.3	2.4	2.4	2.3			
Avg. Stride Length [m]	6.0	7.4	7.4	7.4	7.5	7.7	7.5	7.2			



Report Created: Sat 2 March 2024 18:03 GMT+10

[] Ranking at each section and finish

-:--- No data available at this section





Horse/Jockey Name	Schmoozer
Final Rank	3
Fastest Section Time (Section)	0:11.26 (600m)
Top Speed [km/h] (Section)	66.0 (600m)
Race State	Finished



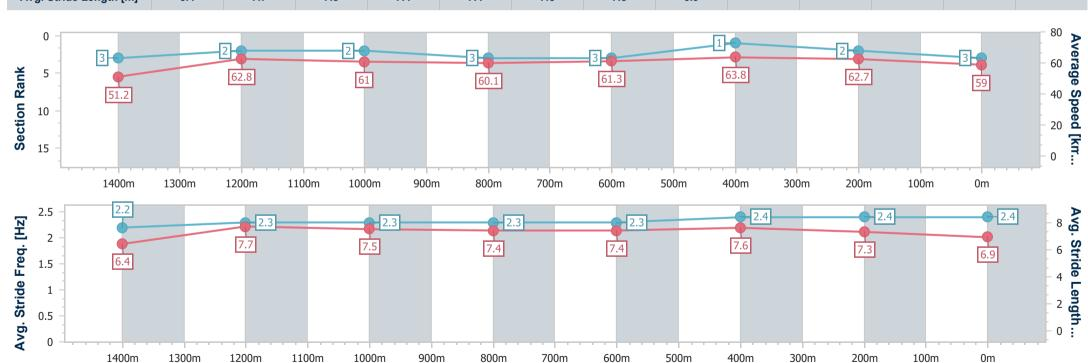
Race 10: SKY RACING BENCHMARK 68 Handicap - 1600m



02 March 2024 - 17:49

Track Rating: Good 4, Weather: Fine, Rail Position: +7m Entire

Section	Overall	1400m	1200m	1000m	800m	600m	400m	200m			
Section Times	1:36.23 [3] (0:14.09)	1:22.14 [3] (0:11.49)	1:10.65 [2] (0:11.87)	0:58.78 [2] (0:12.06)	0:46.72 [3] (0:11.77)	0:34.95 [3] (0:11.26)	0:23.69 [1] (0:11.48)	0:12.21 [2] (0:12.21)			
Average Speed [km/h]	51.2	62.8	61.0	60.1	61.3	63.8	62.7	59.0			
Top Speed [km/h]	64.6	64.4	62.3	61.4	62.3	66.0	65.8	61.3			
Avg. Dist. to Rail [m]	6.7	2.2	2.7	1.4	0.4	0.9	0.4	0.7			
Avg. Stride Freq. [Hz]	2.2	2.3	2.3	2.3	2.3	2.4	2.4	2.4			
Avg. Stride Length [m]	6.4	7.7	7.5	7.4	7.4	7.6	7.3	6.9			



Report Created: Sat 2 March 2024 18:03 GMT+10

[] Ranking at each section and finish

-:--- No data available at this section





Horse/Jockey Name	Lady Le Da
Final Rank	4
Fastest Section Time (Section)	0:11.21 (600m)
Top Speed [km/h] (Section)	67.0 (400m)
Race State	Finished



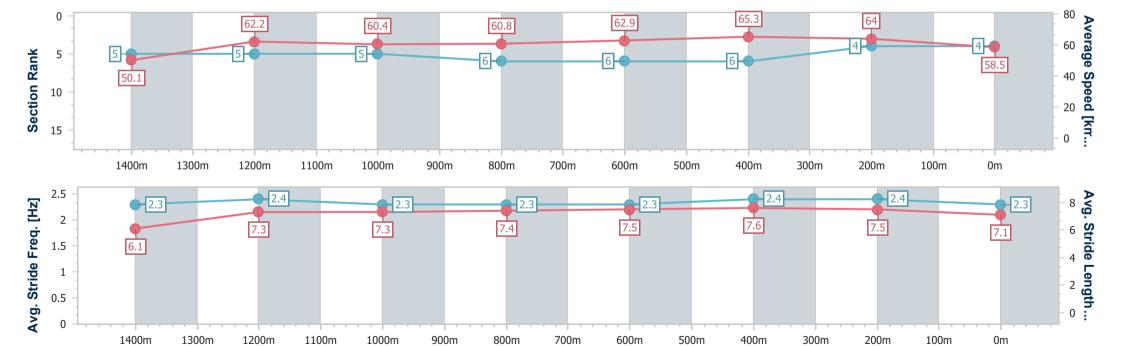
Race 10: SKY RACING BENCHMARK 68 Handicap - 1600m



02 March 2024 - 17:49

Track Rating: Good 4, Weather: Fine, Rail Position: +7m Entire

Section	Overall	1400m	1200m	1000m	800m	600m	400m	200m		
Section Times	1:36.38 [4] (0:14.42)	1:21.96 [5] (0:11.58)	1:10.38 [5] (0:11.96)	0:58.42 [5] (0:12.03)	0:46.39 [6] (0:11.62)	0:34.77 [6] (0:11.21)	0:23.56 [6] (0:11.26)	0:12.30 [4] (0:12.30)		
Average Speed [km/h]	50.1	62.2	60.4	60.8	62.9	65.3	64.0	58.5		
Top Speed [km/h]	62.3	64.0	61.0	61.3	66.1	65.9	67.0	60.9		
Avg. Dist. to Rail [m]	5.6	3.6	3.5	2.8	3.6	3.4	4.7	4.2		
Avg. Stride Freq. [Hz]	2.3	2.4	2.3	2.3	2.3	2.4	2.4	2.3		
Avg. Stride Length [m]	6.1	7.3	7.3	7.4	7.5	7.6	7.5	7.1		



Report Created: Sat 2 March 2024 18:03 GMT+10

[] Ranking at each section and finish

-:--- No data available at this section





Horse/Jockey Name Final Rank Fastest Section Time (Section) Top Speed [km/h] (Section) Race State Bella Tivaci 5 0:11.26 (600m) Finished



Eagle Farm QLD Professional

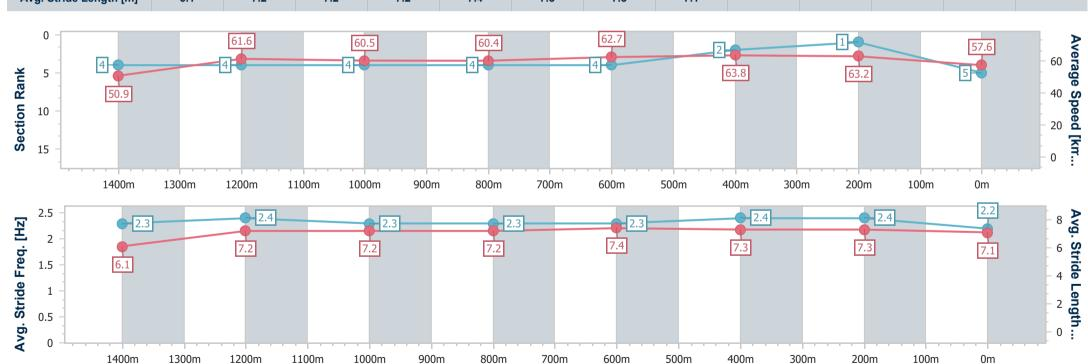
Race 10: SKY RACING BENCHMARK 68 Handicap - 1600m



02 March 2024 - 17:49

Track Rating: Good 4, Weather: Fine, Rail Position: +7m Entire

Section	Overall	1400m	1200m	1000m	800m	600m	400m	200m		
Section Times	1:36.48 [5] (0:14.21)	1:22.27 [4] (0:11.67)	1:10.60 [4] (0:11.94)	0:58.66 [4] (0:12.00)	0:46.66 [4] (0:11.53)	0:35.13 [4] (0:11.26)	0:23.87 [2] (0:11.37)	0:12.50 [1] (0:12.50)		
Average Speed [km/h]	50.9	61.6	60.5	60.4	62.7	63.8	63.2	57.6		
Top Speed [km/h]	61.7	63.1	61.5	62.2	64.6	65.3	65.1	61.0		
Avg. Dist. to Rail [m]	2.5	1.1	1.5	1.2	0.6	0.8	2.2	2.7		
Avg. Stride Freq. [Hz]	2.3	2.4	2.3	2.3	2.3	2.4	2.4	2.2		
Avg. Stride Length [m]	6.1	7.2	7.2	7.2	7.4	7.3	7.3	7.1		



Report Created: Sat 2 March 2024 18:03 GMT+10

[] Ranking at each section and finish

-:--- No data available at this section

NA No data available



Page 9/15



Horse/Jockey Name Aldeenaary Final Rank 6 Fastest Section Time (Section) Top Speed [km/h] (Section) Race State Aldeenaary 6 0:11.10 (600m) Finished



Eagle Farm QLD Professional

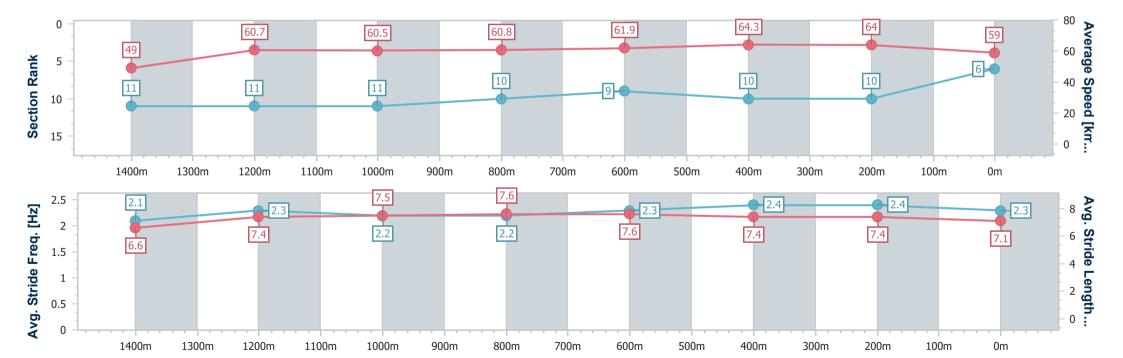
Race 10: SKY RACING BENCHMARK 68 Handicap - 1600m



02 March 2024 - 17:49

Track Rating: Good 4, Weather: Fine, Rail Position: +7m Entire

Section	Overall	1400m	1200m	1000m	800m	600m	400m	200m	
Section Times	1:36.56 [6] (0:14.77)	1:21.79 [11] (0:11.85)	1:09.94 [11] (0:11.95)	0:57.99 [11] (0:11.85)	0:46.14 [10] (0:11.58)	0:34.56 [9] (0:11.10)	0:23.46 [10] (0:11.27)	0:12.19 [10] (0:12.19)	
Average Speed [km/h]	49.0	60.7	60.5	60.8	61.9	64.3	64.0	59.0	
Top Speed [km/h]	61.6	62.2	61.7	62.5	64.3	66.1	66.0	62.4	
Avg. Dist. to Rail [m]	7.2	1.5	1.4	0.6	0.6	1.7	1.4	0.7	
Avg. Stride Freq. [Hz]	2.1	2.3	2.2	2.2	2.3	2.4	2.4	2.3	
Avg. Stride Length [m]	6.6	7.4	7.5	7.6	7.6	7.4	7.4	7.1	



Report Created: Sat 2 March 2024 18:03 GMT+10

[] Ranking at each section and finish

-:--- No data available at this section

NA No data available



Page 10/15



Horse/Jockey Name	Kinetic
Final Rank	7
Fastest Section Time (Section)	0:11.44 (400m)
Top Speed [km/h] (Section)	64.7 (600m)
Race State	Finished



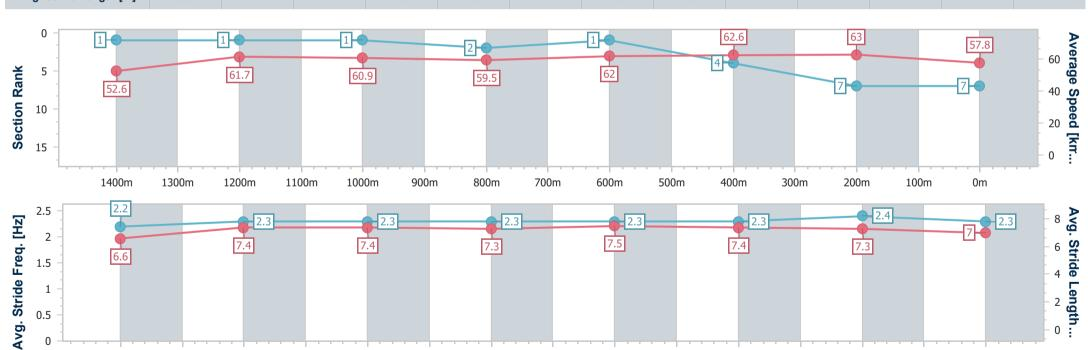
Race 10: SKY RACING BENCHMARK 68 Handicap - 1600m



02 March 2024 - 17:49

Track Rating: Good 4, Weather: Fine, Rail Position: +7m Entire

Section	Overall	1400m	1200m	1000m	800m	600m	400m	200m		
Section Times	1:36.57 [7] (0:13.71)	1:22.86 [1] (0:11.65)	1:11.21 [1] (0:11.85)	0:59.36 [1] (0:12.14)	0:47.22 [2] (0:11.78)	0:35.44 [1] (0:11.57)	0:23.87 [4] (0:11.44)	0:12.43 [7] (0:12.43)		
Average Speed [km/h]	52.6	61.7	60.9	59.5	62.0	62.6	63.0	57.8		
Top Speed [km/h]	62.2	62.6	61.9	60.3	62.8	64.7	64.7	60.6		
Avg. Dist. to Rail [m]	3.2	1.4	0.2	1.3	2.5	1.7	2.1	3.5		
Avg. Stride Freq. [Hz]	2.2	2.3	2.3	2.3	2.3	2.3	2.4	2.3		
Avg. Stride Length [m]	6.6	7.4	7.4	7.3	7.5	7.4	7.3	7.0		



700m

600m

500m

400m

300m

200m

Report Created: Sat 2 March 2024 18:03 GMT+10

1300m

1200m

1100m

1000m

900m

800m

[] Ranking at each section and finish

-:--- No data available at this section

1400m

NA No data available



100m

0m

Page 11/15



Horse/Jockey Name	Ocean Zar
Final Rank	8
Fastest Section Time (Section)	0:11.07 (400m)
Top Speed [km/h] (Section)	66.7 (600m)
Race State	Finished



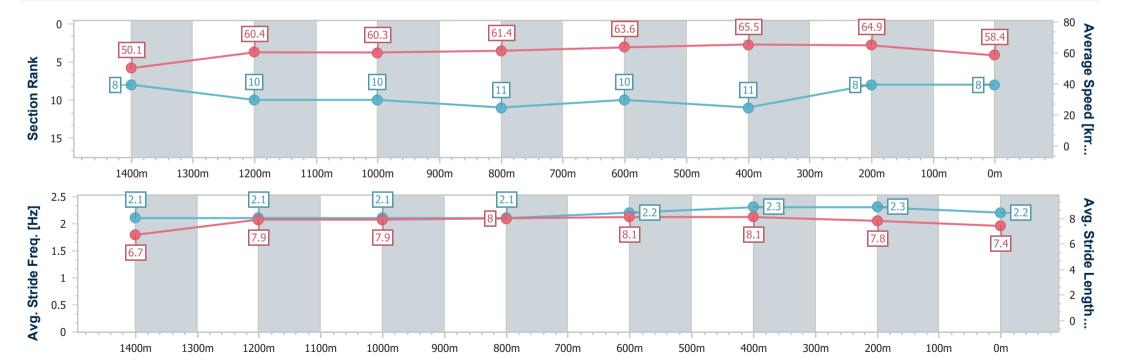
Race 10: SKY RACING BENCHMARK 68 Handicap - 1600m



02 March 2024 - 17:49

Track Rating: Good 4, Weather: Fine, Rail Position: +7m Entire

Section	Overall	1400m	1200m	1000m	800m	600m	400m	200m			
Section Times	1:36.59 [8] (0:14.47)	1:22.12 [8] (0:11.97)	1:10.15 [10] (0:12.00)	0:58.15 [10] (0:12.04)	0:46.11 [11] (0:11.54)	0:34.57 [10] (0:11.18)	0:23.39 [11] (0:11.07)	0:12.32 [8] (0:12.32)			
Average Speed [km/h]	50.1	60.4	60.3	61.4	63.6	65.5	64.9	58.4			
Top Speed [km/h]	60.6	61.7	62.0	62.2	66.2	66.7	66.3	62.5			
Avg. Dist. to Rail [m]	13.3	7.9	6.3	4.8	4.0	3.4	7.3	7.9			
Avg. Stride Freq. [Hz]	2.1	2.1	2.1	2.1	2.2	2.3	2.3	2.2			
Avg. Stride Length [m]	6.7	7.9	7.9	8.0	8.1	8.1	7.8	7.4			



Report Created: Sat 2 March 2024 18:03 GMT+10

[] Ranking at each section and finish

-:--- No data available at this section

NA No data available



Page 12/15



Horse/Jockey Name	Five Crowns
Final Rank	9
Fastest Section Time (Section)	0:11.23 (600m)
Top Speed [km/h] (Section)	65.6 (600m)
Race State	Finished



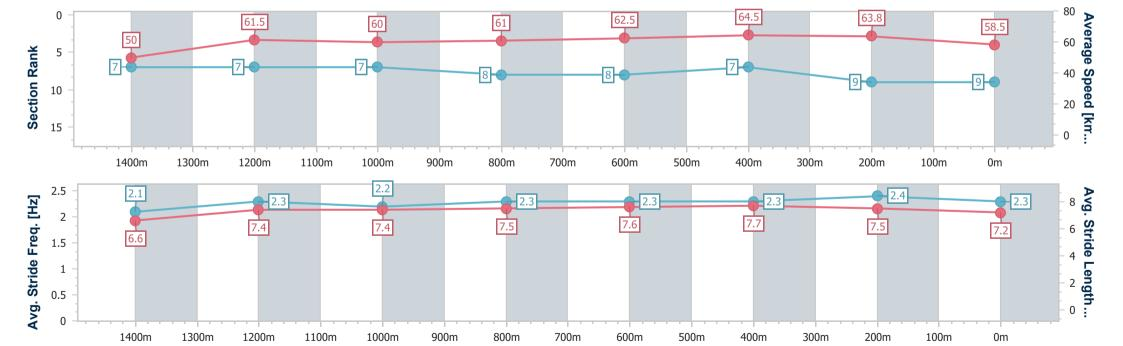
Race 10: SKY RACING BENCHMARK 68 Handicap - 1600m



02 March 2024 - 17:49

Track Rating: Good 4, Weather: Fine, Rail Position: +7m Entire

Section	Overall	1400m	1200m	1000m	800m	600m	400m	200m
Section Times	1:36.62 [9] (0:14.45)	1:22.17 [7] (0:11.70)	1:10.47 [7] (0:12.07)	0:58.40 [7] (0:11.99)	0:46.41 [8] (0:11.61)	0:34.80 [8] (0:11.23)	0:23.57 [7] (0:11.29)	0:12.28 [9] (0:12.28)
Average Speed [km/h]	50.0	61.5	60.0	61.0	62.5	64.5	63.8	58.5
Top Speed [km/h]	62.5	62.7	60.7	62.1	64.8	65.6	65.2	62.5
Avg. Dist. to Rail [m]	3.1	2.5	3.4	3.1	2.0	1.1	3.9	5.2
Avg. Stride Freq. [Hz]	2.1	2.3	2.2	2.3	2.3	2.3	2.4	2.3
Avg. Stride Length [m]	6.6	7.4	7.4	7.5	7.6	7.7	7.5	7.2



Report Created: Sat 2 March 2024 18:03 GMT+10

[] Ranking at each section and finish

-:--- No data available at this section

NA No data available



Page 13/15



Horse/Jockey Name All's Fair Final Rank 10 Fastest Section Time (Section) 0:11.37 (400m) Top Speed [km/h] (Section) 65.7 (600m) Race State Finished



Eagle Farm QLD Professional

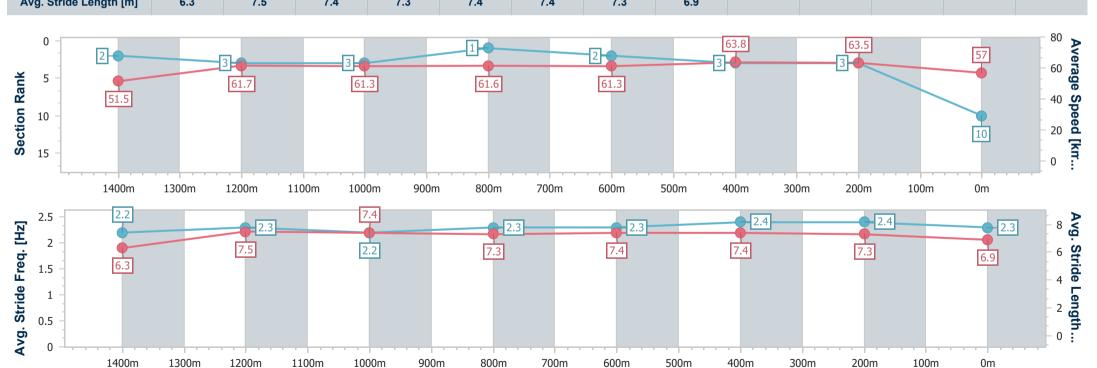
Race 10: SKY RACING BENCHMARK 68 Handicap - 1600m



02 March 2024 - 17:49

Track Rating: Good 4, Weather: Fine, Rail Position: +7m Entire

Section	Overall	1400m	1200m	1000m	800m	600m	400m	200m			
Section Times	1:36.68 [10] (0:14.04)	1:22.64 [2] (0:11.68)	1:10.96 [3] (0:11.74)	0:59.22 [3] (0:11.70)	0:47.52 [1] (0:11.98)	0:35.54 [2] (0:11.55)	0:23.99 [3] (0:11.37)	0:12.62 [3] (0:12.62)			
Average Speed [km/h]	51.5	61.7	61.3	61.6	61.3	63.8	63.5	57.0			
Top Speed [km/h]	63.4	63.1	62.3	63.0	64.1	65.7	65.6	61.6			
Avg. Dist. to Rail [m]	1.4	0.8	1.8	1.2	5.0	4.5	3.9	3.0			
Avg. Stride Freq. [Hz]	2.2	2.3	2.2	2.3	2.3	2.4	2.4	2.3			
Avg. Stride Length [m]	6.3	7.5	7.4	7.3	7.4	7.4	7.3	6.9			



Report Created: Sat 2 March 2024 18:03 GMT+10

[] Ranking at each section and finish

-:--- No data available at this section

NA No data available



Page 14/15



Horse/Jockey Name	Nippa's Nightcap
Final Rank	11
Fastest Section Time (Section)	0:11.34 (600m)
Top Speed [km/h] (Section)	66.0 (600m)
Race State	Finished



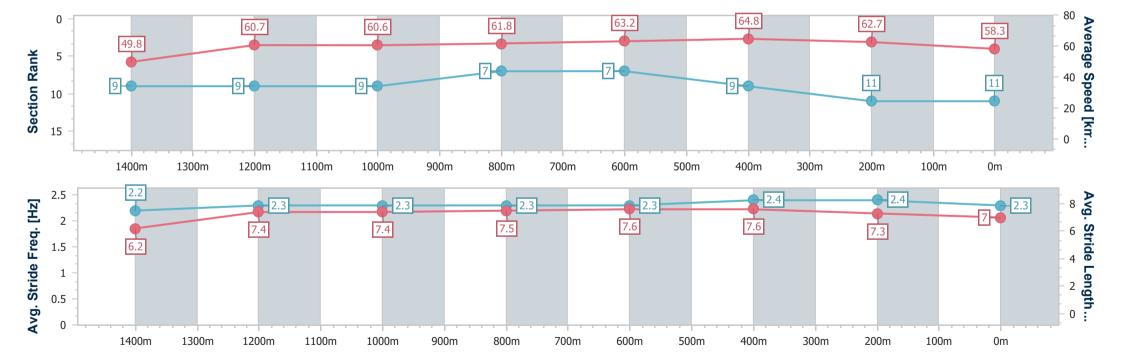
Race 10: SKY RACING BENCHMARK 68 Handicap - 1600m



02 March 2024 - 17:49

Track Rating: Good 4, Weather: Fine, Rail Position: +7m Entire

Section	Overall	1400m	1200m	1000m	800m	600m	400m	200m			
Section Times	1:36.94 [11] (0:14.50)	1:22.44 [9] (0:11.92)	1:10.52 [9] (0:11.93)	0:58.59 [9] (0:11.84)	0:46.75 [7] (0:11.54)	0:35.21 [7] (0:11.34)	0:23.87 [9] (0:11.49)	0:12.38 [11] (0:12.38)			
Average Speed [km/h]	49.8	60.7	60.6	61.8	63.2	64.8	62.7	58.3			
Top Speed [km/h]	61.3	62.1	61.4	62.7	64.9	66.0	65.3	60.7			
Avg. Dist. to Rail [m]	4.2	3.8	5.2	3.3	3.2	4.3	7.4	7.3			
Avg. Stride Freq. [Hz]	2.2	2.3	2.3	2.3	2.3	2.4	2.4	2.3			
Avg. Stride Length [m]	6.2	7.4	7.4	7.5	7.6	7.6	7.3	7.0			



Report Created: Sat 2 March 2024 18:03 GMT+10

[] Ranking at each section and finish

-:--- No data available at this section

NA No data available



Page 15/15