

# Race 1: Gordons Pink Gin Garden Party On Sale Now Maiden Handicap - 950m

03 March 2024 - 12:11



Track Rating: Heavy 9, Weather: Fine, Rail Position: +2m

Section Field		s				Overall 0:55.15 (0:09.60)	800m 0:45.55 (0:10.55)	600m 0:35.00 (0:11.05)	400m 0:23.95 (0:11.47)	200m 0:12.48 (0:12.48)		Last 600m 0:35.00	
Rank	TAE	B Horse/Jockey	Barrier	Top Speed [km/h]	Fastest Section						Margin		Distance Travelled [m]
1	6	ASSYMETRY	6	69.2	0:09.60	0:55.15 [1]	0:45.55 [1]	0:35.00 [1]	0:23.95 [1]	0:12.48 [1]	0:55.15	0:35.00	
		Jason Taylor		800m	Overall	(0:09.60)	(0:10.55)	(0:11.05)	(0:11.47)	(0:12.48)			
2	1	ATOMIC THEORY	1	70.7	0:09.90	0:55.20 [2]	0:45.30 [4]	0:34.76 [4]	0:23.91 [2]	0:12.23 [2]	0.28L	0:34.76	-4
		Miss Jenna		800m	Overall	(0:09.90)	(0:10.54)	(0:10.85)	(0:11.68)	(0:12.23)			
3	4	POWER SHOW	4	69.6	0:10.02	0:55.26 [3]	0:45.24 [5]	0:34.76 [5]	0:23.55 [4]	0:11.88 [4]	0.67L	0:34.76	+4
		Gabrielle Semmens		800m	Overall	(0:10.02)	(0:10.48)	(0:11.21)	(0:11.67)	(0:11.88)			
4	2	WAIT'N'SEE	2	68.5	0:09.73	0:55.72 [4]	0:45.99 [2]	0:35.40 [2]	0:24.31 [3]	0:12.47 [3]	3.37L	0:35.40	+4
		Tessa Townsend		600m	Overall	(0:09.73)	(0:10.59)	(0:11.09)	(0:11.84)	(0:12.47)			
5	5	JAAKUNA	5	69.2	0:10.07	0:55.85 [5]	0:45.78 [6]	0:35.33 [6]	0:24.12 [5]	0:12.31 [5]	4.1L	0:35.33	+1
		Nathan Thomas		800m	Overall	(0:10.07)	(0:10.45)	(0:11.21)	(0:11.81)	(0:12.31)			
6	3	STEEL GRIT	3	68.9	0:09.85	0:56.23 [6]	0:46.38 [3]	0:35.80 [3]	0:24.35 [6]	0:12.47 [6]	6.34L	0:35.80	+6
		Adam Sewell		800m	Overall	(0:09.85)	(0:10.58)	(0:11.45)	(0:11.88)	(0:12.47)			

Report Created: Sun 3 March 2024 12:49 GMT+10 (Note: Timing is based on position data)

[] Ranking at each section and finish .:-..- No data available at this section

No data available

NA

SCN Saddle cloth number
DNF Did not finish
DNT Did not track





Horse/Jockey Name	Assymetry
Final Rank	1
Fastest Section Time (Section)	0:09.60 (Overall)
Top Speed [km/h] (Section)	69.2 (800m)
Dana Ctata	Finiahad



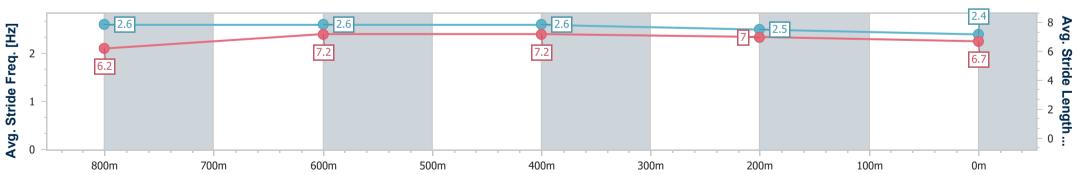
Race 1: Gordons Pink Gin Garden Party On Sale Now Maiden Handicap - 950m



03 March 2024 - 12:11

Track Rating: Heavy 9, Weather: Fine, Rail Position: +2m

	Race State			Fillistieu					Track	Rating: Heavy 9	9, Weather: Fine	, Rail Position:	+2m	
	_													
Section	O	verall	800m	600m	400m	200m								
Section Time		5.15 [1] 09.60)	0:45.55 [1] (0:10.55)	0:35.00 [1] (0:11.05)	0:23.95 [1] (0:11.47)	0:12.48 [1] (0:12.48)								
Average Speed [I	km/h] 5	56.3	68.3	65.7	63.6	57.5								
Top Speed [km	n/h] 6	69.2	69.2	66.9	65.5	60.3								
Avg. Dist. to Rai	il [m]	1.8	0.4	1.4	5.2	6.8								
Avg. Stride Freq.	. [Hz]	2.6	2.6	2.6	2.5	2.4								
Avg. Stride Lengt	th [m]	6.2	7.2	7.2	7.0	6.7								
														00.5
. 1	•			1			1			1			1	80 8
2 -				68.3										60 erage
gu	6.3			00.5			65./			63.6			57.5	e
<u> </u>	0.5												3.33	- 40 <b>S</b>
														20 0
0														20 💂
6 -														- 0
80	00m	700	m	600m	50	) 0m	400m	30	0m	200m	10	)0m	0m	
Avg. Stride Length	th [m]		7.2		7.0		65.7 400m	30	0m	1 63.6 200m	10	00m	1 57.5	



Report Created: Sun 3 March 2024 12:49 GMT+10

[] Ranking at each section and finish

-:--- No data available at this section





Horse/Jockey Name	Atomic Theory
Final Rank	2
Fastest Section Time (Section)	0:09.90 (Overall)
Top Speed [km/h] (Section)	70.7 (800m)
Race State	Finished



Race 1: Gordons Pink Gin Garden Party On Sale Now Maiden Handicap - 950m







Section	Overall	800m	600m	400m	200m								
Section Times	0:55.20 [2] (0:09.90)	0:45.30 [4] (0:10.54)	0:34.76 [4] (0:10.85)	0:23.91 [2] (0:11.68)	0:12.23 [2] (0:12.23)								
Average Speed [km/h]	54.3	68.5	66.1	61.9	58.9								
Top Speed [km/h]	69.7	70.7	68.3	63.1	61.7						'	'	
Avg. Dist. to Rail [m]	2.4	0.7	1.3	4.7	7.3								
Avg. Stride Freq. [Hz]	2.5	2.5	2.5	2.4	2.4								
Avg. Stride Length [m]	6.0	7.5	7.3	7.1	6.9								
2 - 54.3 4 - 4 6 - 800m	700	Om.	68.5 600m	50		66.1 2	300	m	200m	100	m	58.9 0m	80 Average Speed [km
2.5 - 2.5 2 - 6 1.5 - 6 0.5 -			7.5			7.3	300		7.1	100		2.4	8 6 4 2 0 0
0												-	

Report Created: Sun 3 March 2024 12:49 GMT+10

Ranking at each section and finish []

No data available at this section

No data available NA





Horse/Jockey Name	Power Show
Final Rank	3
Fastest Section Time (Section)	0:10.02 (Overall)
Top Speed [km/h] (Section)	69.6 (800m)
Race State	Finished



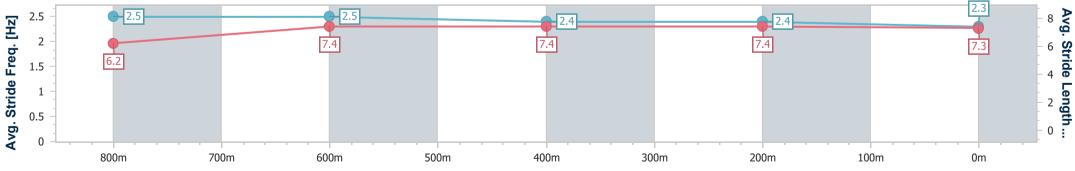
Race 1: Gordons Pink Gin Garden Party On Sale Now Maiden Handicap - 950m



03 March 2024 - 12:11

Track Rating: Heavy 9, Weather: Fine, Rail Position: +2m

	Otato		i illioned			Track Rating: Heavy 9, Weather: Fine, Rail Position: +2m
Section	Overall	800m	600m	400m	200m	
Section Times	0:55.26 [3] (0:10.02)	0:45.24 [5] (0:10.48)	0:34.76 [5] (0:11.21)	0:23.55 [4] (0:11.67)	0:11.88 [4] (0:11.88)	
verage Speed [km/h]	54.1	68.6	65.4	62.7	60.7	
Top Speed [km/h]	69.3	69.6	68.0	63.7	62.6	
vg. Dist. to Rail [m]	0.6	0.9	2.5	7.9	10.4	
vg. Stride Freq. [Hz]	2.5	2.5	2.4	2.4	2.3	
/g. Stride Length [m]	6.2	7.4	7.4	7.4	7.3	
2 - 54.1			68.6			65.4
800m	70	0m	600m	50	Om	400m 300m 200m 100m 0m
2.5	5		2.5			2.3



Report Created: Sun 3 March 2024 12:49 GMT+10

[] Ranking at each section and finish

-:--- No data available at this section

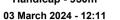


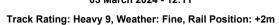


Horse/Jockey Name	Wait'n'see						
Final Rank	4						
Fastest Section Time (Section)	0:09.73 (Overall)						
Top Speed [km/h] (Section)	68.5 (600m)						
Race State	Finished						



Race 1: Gordons Pink Gin Garden Party On Sale Now Maiden Handicap - 950m







								uouuguu., o,	,	<del>-</del>	
Section	Overall	800m	600m	400m	200m						
Section Times	0:55.72 [4] (0:09.73)	0:45.99 [2] (0:10.59)	0:35.40 [2] (0:11.09)	0:24.31 [3] (0:11.84)	0:12.47 [3] (0:12.47)						
verage Speed [km/h]	55.6	68.1	66.4	61.5	57.9						
Top Speed [km/h]	66.9	67.8	68.5	62.8	60.0						
vg. Dist. to Rail [m]	1.8	2.1	3.8	5.7	8.0						
vg. Stride Freq. [Hz]	2.4	2.4	2.3	2.3	2.2						
rg. Stride Length [m]	6.5	7.6	7.9	7.6	7.4						
2 - 2 55.6 4 - 6 - 800m	700	Om	600m	500	0m	400m	300m	200m	100m	4 Om	- 80 - 60 - 40 - 20 - 0
2.5 - 2.4 2 - 1.5 - 6.5 1 - 0.5 -			7.6			7.9		7.6		7.4	- 8 - 6 - 4 - 2 - 0
0	7	'00m	600m		00m	400m	300m	200m	100m	0m	

Report Created: Sun 3 March 2024 12:49 GMT+10

Ranking at each section and finish []

No data available at this section

No data available NA




Page 5/7



Horse/Jockey Name	Jaakuna						
Final Rank	5						
Fastest Section Time (Section)	0:10.07 (Overall)						
Top Speed [km/h] (Section)	69.2 (800m)						
Race State	Finished						



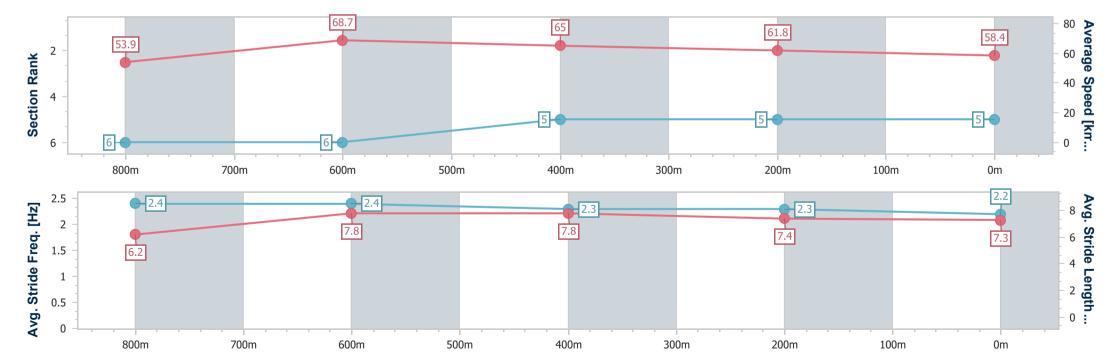
Race 1: Gordons Pink Gin Garden Party On Sale Now Maiden Handicap - 950m





Track Rating: Heavy 9, Weather: Fine, Rail Position: +2m

Section	Overall	800m	600m	400m	200m			
Section Times	0:55.85 [5] (0:10.07)	0:45.78 [6] (0:10.45)	0:35.33 [6] (0:11.21)	0:24.12 [5] (0:11.81)	0:12.31 [5] (0:12.31)			
Average Speed [km/h]	53.9	68.7	65.0	61.8	58.4			
Top Speed [km/h]	67.6	69.2	68.4	62.1	61.2			
Avg. Dist. to Rail [m]	3.8	2.1	2.0	4.1	3.9			
Avg. Stride Freq. [Hz]	2.4	2.4	2.3	2.3	2.2			
Avg. Stride Length [m]	6.2	7.8	7.8	7.4	7.3			



Report Created: Sun 3 March 2024 12:49 GMT+10

[] Ranking at each section and finish

No data available at this section -:----

No data available NA



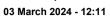
Page 6/7



Horse/Jockey Name	Steel Grit
Final Rank	6
Fastest Section Time (Section)	0:09.85 (Overall)
Top Speed [km/h] (Section)	68.9 (800m)
Race State	Finished



Race 1: Gordons Pink Gin Garden Party On Sale Now Maiden Handicap - 950m







								······································	,,		
Section	Overall	800m	600m	400m	200m						
Section Times	0:56.23 [6] (0:09.85)	0:46.38 [3] (0:10.58)	0:35.80 [3] (0:11.45)	0:24.35 [6] (0:11.88)	0:12.47 [6] (0:12.47)						
Average Speed [km/h]	54.7	68.0	64.8	61.8	57.7						
Top Speed [km/h]	68.0	68.9	67.6	63.8	59.8						
Avg. Dist. to Rail [m]	3.2	3.4	4.5	7.2	7.7						
vg. Stride Freq. [Hz]	2.6	2.7	2.6	2.5	2.4						
vg. Stride Length [m]	5.9	7.0	7.0	6.8	6.6						
2 - 54.7			3			64.8		61.8		57.7	- 80 - 60 - 40 . - 20 - 0
800m	700	0m	600m	50	0m	400m	300m	200m	100m	0m	
2 - 2.6			2.7			7 2.6		6.8		6.6	- 8 - 6 - 4 - 2
0	70						200				

400m

300m

200m

Report Created: Sun 3 March 2024 12:49 GMT+10

700m

600m

500m

[] Ranking at each section and finish

-:--- No data available at this section

800m

NA No data available



0m

Page 7/7

100m



#### Race 2: BETTER PROMO Maiden Plate - 1250m

03 March 2024 - 12:45



Track Rating: Heavy 9, Weather: Fine, Rail Position: +2m 1000m-350m; Cutaway Applies True Remainder

Section Field						Overall 1:16.58 (0:16.74)	1000m 0:59.84 (0:11.06)	800m 0:48.78 (0:11.78)	600m 0:37.00 (0:12.07)	400m 0:24.93 (0:12.37)	200m 0:12.56 (0:12.56)		Last 600m 0:37.00	
Rank	TAB	Horse/Jockey	Barrier	Top Speed [km/h]	Fastest Section							Margin		Distance Travelled [m]
1	1	I SAY BOOM	1	66.6	0:11.02	1:16.58 [1]	0:59.27 [4]	0:48.25 [4]	0:36.78 [3]	0:24.75 [3]	0:12.49 [2]	1:16.58	0:36.78	
		Adam Sewell		Overall	1000m	(0:17.31)	(0:11.02)	(0:11.47)	(0:12.03)	(0:12.26)	(0:12.49)			
2	3	HE CAN JAJA	3	68.3	0:11.06	1:16.75 [2]	1:00.01 [1]	0:48.95 [1]	0:37.17 [1]	0:24.98 [2]	0:12.73 [1]	1.03L	0:37.17	+4
		Ryan Wiggins		Overall	1000m	(0:16.74)	(0:11.06)	(0:11.78)	(0:12.19)	(0:12.25)	(0:12.73)			
3	2	IMPERIUM	2	66.7	0:10.93	1:17.08 [3]	0:59.62 [5]	0:48.69 [5]	0:37.19 [5]	0:24.93 [5]	0:12.64 [5]	2.96L	0:37.19	+4
		Denicious Smith		800m	1000m	(0:17.46)	(0:10.93)	(0:11.50)	(0:12.26)	(0:12.29)	(0:12.64)			
4	5	HITCHEDINMANHATTAN	5	68.1	0:11.24	1:17.25 [4]	1:00.48 [2]	0:49.24 [3]	0:37.37 [4]	0:25.24 [4]	0:12.88 [4]	3.95L	0:37.37	+5
		Rebecca Wilson		Overall	1000m	(0:16.77)	(0:11.24)	(0:11.87)	(0:12.13)	(0:12.36)	(0:12.88)			
5	6	SHE'S A MISSION	6	69.1	0:10.93	1:17.43 [5]	1:00.54 [3]	0:49.61 [2]	0:37.76 [2]	0:25.78 [1]	0:13.31 [3]	5.03L	0:37.76	-7
		Nathan Thomas		Overall	1000m	(0:16.89)	(0:10.93)	(0:11.85)	(0:11.98)	(0:12.47)	(0:13.31)			

Scratched: Aolani (#4)

Report Created: Sun 3 March 2024 13:04 GMT+10 (Note: Timing is based on position data)

[] Ranking at each section and finish:---- No data available at this sectionNA No data available

SCN Saddle cloth number
DNF Did not finish
DNT Did not track





Horse/Jockey Name	I Say Boom
Final Rank	1
Fastest Section Time (Section)	0:11.02 (1000m)
Top Speed [km/h] (Section)	66.6 (Overall)
Race State	Finished



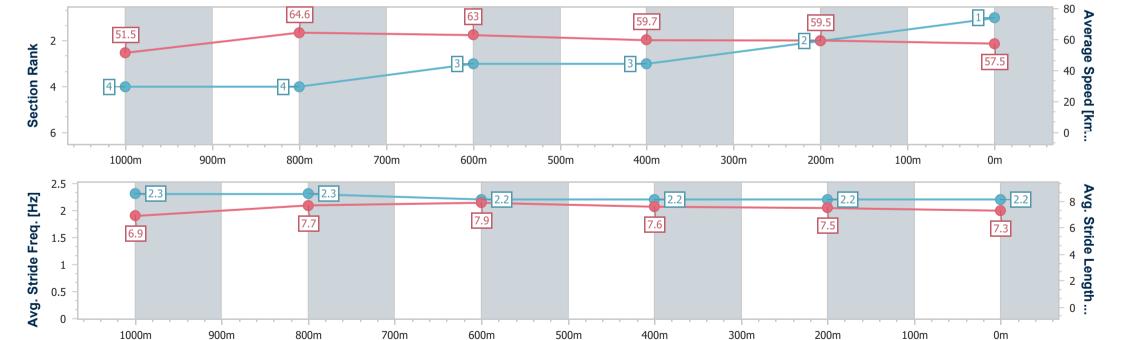
#### Race 2: BETTER PROMO Maiden Plate - 1250m



03 March 2024 - 12:45

Track Rating: Heavy 9, Weather: Fine, Rail Position: +2m 1000m-350m; Cutaway Applies True Remainder

Section	Overall	1000m	800m	600m	400m	200m			
Section Times	1:16.58 [1] (0:17.31)	0:59.27 [4] (0:11.02)	0:48.25 [4] (0:11.47)	0:36.78 [3] (0:12.03)	0:24.75 [3] (0:12.26)	0:12.49 [2] (0:12.49)			
Average Speed [km/h]	51.5	64.6	63.0	59.7	59.5	57.5			
Top Speed [km/h]	66.6	66.5	65.2	62.0	59.9	59.1			
Avg. Dist. to Rail [m]	2.2	1.7	1.3	0.9	3.7	2.0			
Avg. Stride Freq. [Hz]	2.3	2.3	2.2	2.2	2.2	2.2			
Avg. Stride Length [m]	6.9	7.7	7.9	7.6	7.5	7.3			



Report Created: Sun 3 March 2024 13:04 GMT+10

[] Ranking at each section and finish

-:--- No data available at this section





Horse/Jockey Name	He Can Jaja
Final Rank	2
Fastest Section Time (Section)	0:11.06 (1000m)
Top Speed [km/h] (Section)	68.3 (Overall)
Race State	Finished



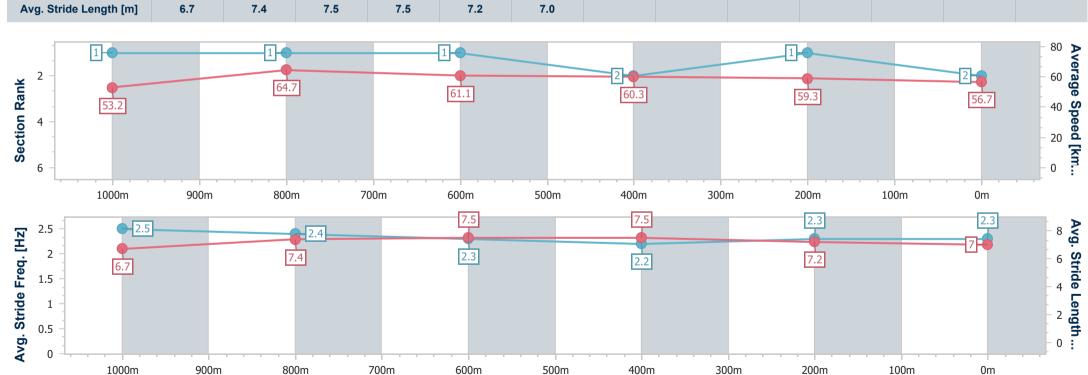
#### Race 2: BETTER PROMO Maiden Plate - 1250m



03 March 2024 - 12:45

Track Rating: Heavy 9, Weather: Fine, Rail Position: +2m 1000m-350m; Cutaway Applies True Remainder

Section	Overall	1000m	800m	600m	400m	200m
Section Times	1:16.75 [2] (0:16.74)	1:00.01 [1] (0:11.06)	0:48.95 [1] (0:11.78)	0:37.17 [1] (0:12.19)	0:24.98 [2] (0:12.25)	0:12.73 [1] (0:12.73)
Average Speed [km/h]	53.2	64.7	61.1	60.3	59.3	56.7
Top Speed [km/h]	68.3	67.5	62.8	60.9	60.1	58.2
Avg. Dist. to Rail [m]	4.1	2.0	3.4	2.8	6.2	5.8
Avg. Stride Freq. [Hz]	2.5	2.4	2.3	2.2	2.3	2.3
Avg. Stride Length [m]	6.7	7.4	7.5	7.5	7.2	7.0



Report Created: Sun 3 March 2024 13:04 GMT+10

[] Ranking at each section and finish

-:--- No data available at this section





Horse/Jockey Name	Imperium
Final Rank	3
Fastest Section Time (Section)	0:10.93 (1000m)
Top Speed [km/h] (Section)	66.7 (800m)
Race State	Finished



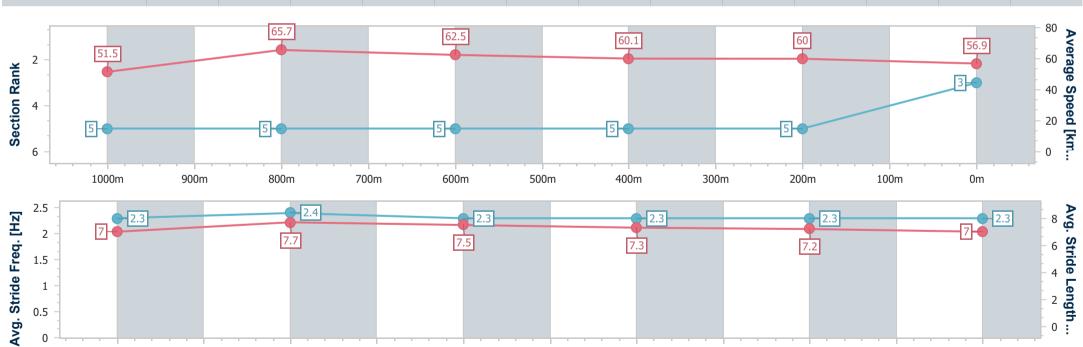
#### Race 2: BETTER PROMO Maiden Plate - 1250m



03 March 2024 - 12:45

Track Rating: Heavy 9, Weather: Fine, Rail Position: +2m 1000m-350m; Cutaway Applies True Remainder

Section	Overall	1000m	800m	600m	400m	200m
Section Times	1:17.08 [3] (0:17.46)	0:59.62 [5] (0:10.93)	0:48.69 [5] (0:11.50)	0:37.19 [5] (0:12.26)	0:24.93 [5] (0:12.29)	0:12.64 [5] (0:12.64)
Average Speed [km/h]	51.5	65.7	62.5	60.1	60.0	56.9
Top Speed [km/h]	66.5	66.6	66.7	62.4	60.6	58.9
Avg. Dist. to Rail [m]	1.6	0.9	0.7	3.1	9.6	8.0
Avg. Stride Freq. [Hz]	2.3	2.4	2.3	2.3	2.3	2.3
Avg. Stride Length [m]	7.0	7.7	7.5	7.3	7.2	7.0



500m

400m

300m

200m

Report Created: Sun 3 March 2024 13:04 GMT+10

900m

800m

700m

600m

Ranking at each section and finish [] No data available at this section

1000m

No data available NA

0.5

-:----

0



0m

100m



Horse/Jockey Name	Hitchedinmanhattan
Final Rank	4
Fastest Section Time (Section)	0:11.24 (1000m)
Top Speed [km/h] (Section)	68.1 (Overall)
Race State	Finished



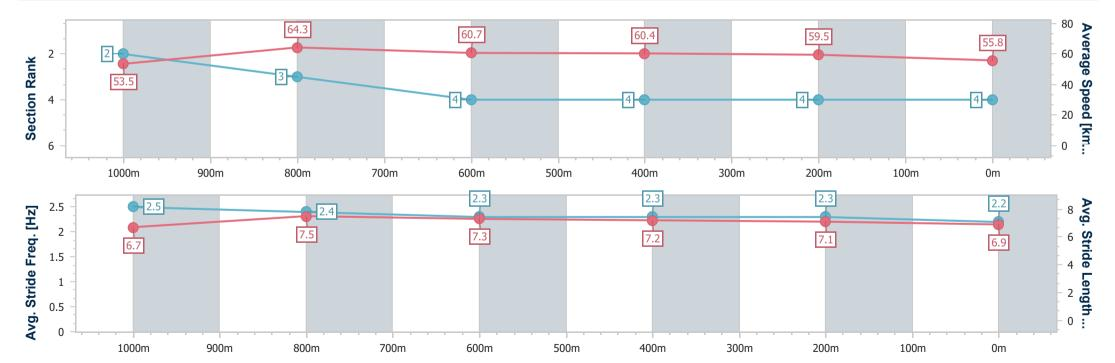
#### Race 2: BETTER PROMO Maiden Plate - 1250m



03 March 2024 - 12:45

Track Rating: Heavy 9, Weather: Fine, Rail Position: +2m 1000m-350m; Cutaway Applies True Remainder

Section	Overall	1000m	800m	600m	400m	200m
Section Times	1:17.25 [4] (0:16.77)	1:00.48 [2] (0:11.24)	0:49.24 [3] (0:11.87)	0:37.37 [4] (0:12.13)	0:25.24 [4] (0:12.36)	0:12.88 [4] (0:12.88)
Average Speed [km/h]	53.5	64.3	60.7	60.4	59.5	55.8
Top Speed [km/h]	68.1	66.9	61.9	61.4	60.2	58.1
Avg. Dist. to Rail [m]	1.6	1.3	1.6	2.8	7.3	5.5
Avg. Stride Freq. [Hz]	2.5	2.4	2.3	2.3	2.3	2.2
Avg. Stride Length [m]	6.7	7.5	7.3	7.2	7.1	6.9



Report Created: Sun 3 March 2024 13:04 GMT+10

[] Ranking at each section and finish

-:--- No data available at this section





# Horse/Jockey Name Final Rank 5 Fastest Section Time (Section) Top Speed [km/h] (Section) Race State She's A Mission 5 6:10.93 (1000m) Finished



#### Ladbrokes Cannon Park QLD Professional

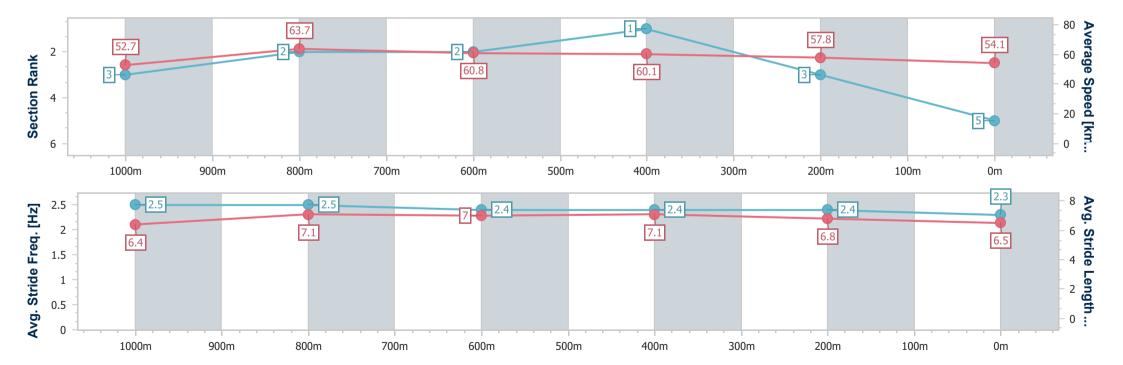
#### Race 2: BETTER PROMO Maiden Plate - 1250m



03 March 2024 - 12:45

Track Rating: Heavy 9, Weather: Fine, Rail Position: +2m 1000m-350m; Cutaway Applies True Remainder

Section	Overall	1000m	800m	600m	400m	200m
Section Times	1:17.43 [5] (0:16.89)	1:00.54 [3] (0:10.93)	0:49.61 [2] (0:11.85)	0:37.76 [2] (0:11.98)	0:25.78 [1] (0:12.47)	0:13.31 [3] (0:13.31)
Average Speed [km/h]	52.7	63.7	60.8	60.1	57.8	54.1
Top Speed [km/h]	69.1	67.3	61.9	61.5	59.6	56.4
Avg. Dist. to Rail [m]	3.8	4.3	0.7	0.2	2.4	3.6
Avg. Stride Freq. [Hz]	2.5	2.5	2.4	2.4	2.4	2.3
Avg. Stride Length [m]	6.4	7.1	7.0	7.1	6.8	6.5



Report Created: Sun 3 March 2024 13:04 GMT+10

[] Ranking at each section and finish

-:--- No data available at this section





# Race 3: MY VILLAGE BAKEHOUSE QTIS Three-Year-Old Maiden Handicap - 1250m

03 March 2024 - 13:20



Track Rating: Heavy 9, Weather: Fine, Rail Position: +2m 1000m-350m; Cutaway Applies True Remainder

Section Field	on Times	<b>.</b>				Overall 1:15.31 (0:16.36)	1000m 0:58.95 (0:11.43)	800m 0:47.52 (0:11.70)	600m 0:35.82 (0:11.76)	400m 0:24.06 (0:11.63)	200m 0:12.43 (0:12.43)		Last 600m 0:35.82	
Rank	TAB	Horse/Jockey	Barrier	Top Speed [km/h]	Fastest Section							Margin		Distance Travelled [m]
1	5	SWEET KISSES	5	67.2	0:11.40	1:15.31 [1]	0:58.72 [3]	0:47.32 [2]	0:35.82 [1]	0:24.04 [2]	0:12.43 [1]	1:15.31	0:35.82	
		Ryan Wiggins		Overall	1000m	(0:16.59)	(0:11.40)	(0:11.50)	(0:11.78)	(0:11.61)	(0:12.43)			
2	8	SHIHO	8	68.5	0:11.67	1:15.59 [2]	0:59.23 [1]	0:47.49 [3]	0:35.74 [3]	0:24.07 [4]	0:12.29 [2]	1.69L	0:35.74	+0
		Gabrielle Semmens		Overall	600m	(0:16.36)	(0:11.74)	(0:11.75)	(0:11.67)	(0:11.78)	(0:12.29)			
3	9	CYBER JAM	9	67.7	0:11.47	1:16.26 [3]	0:59.28 [6]	0:47.81 [8]	0:36.20 [6]	0:24.24 [5]	0:12.45 [5]	5.6L	0:36.20	-1
		Adam Spinks		Overall	1000m	(0:16.98)	(0:11.47)	(0:11.61)	(0:11.96)	(0:11.79)	(0:12.45)			
4	3	KING CANUTE	3	68.9	0:11.41	1:16.53 [4]	0:59.80 [4]	0:48.39 [4]	0:36.65 [5]	0:25.02 [3]	0:12.86 [4]	7.2L	0:36.65	-4
		Nathan Thomas		Overall	1000m	(0:16.73)	(0:11.41)	(0:11.74)	(0:11.63)	(0:12.16)	(0:12.86)			
5	7	GABBY'S READY	7	70.1	0:11.33	1:16.81 [5]	1:00.35 [2]	0:49.02 [1]	0:37.29 [2]	0:25.56 [1]	0:13.50 [3]	8.83L	0:37.29	+1
		Scott Sheargold		Overall	1000m	(0:16.46)	(0:11.33)	(0:11.73)	(0:11.73)	(0:12.06)	(0:13.50)			
6	1	IT'S BEEN A TREK	1	65.5	0:11.38	1:16.82 [6]	0:59.52 [9]	0:48.14 [9]	0:36.37 [9]	0:24.50 [8]	0:12.62 [6]	8.89L	0:36.37	-5
		Adam Sewell		Overall	1000m	(0:17.30)	(0:11.38)	(0:11.77)	(0:11.87)	(0:11.88)	(0:12.62)			
7	2	SHORT NAP	2	67.4	0:11.44	1:17.43 [7]	1:00.69 [5]	0:49.25 [5]	0:37.56 [4]	0:25.33 [6]	0:13.10 [7]	12.48L	0:37.56	-1
		Lacey Morrison		Overall	1000m	(0:16.74)	(0:11.44)	(0:11.69)	(0:12.23)	(0:12.23)	(0:13.10)			
8	6	GO GO GIRL	6	66.8	0:11.22	1:17.57 [8]	1:00.52 [7]	0:49.30 [6]	0:37.45 [7]	0:25.33 [7]	0:13.09 [8]	13.3L	0:37.45	-4
		Jason Taylor		Overall	1000m	(0:17.05)	(0:11.22)	(0:11.85)	(0:12.12)	(0:12.24)	(0:13.09)			
9	4	READY TO REASON	4	67.1	0:11.22	1:18.08 [9]	1:00.91 [8]	0:49.69 [7]	0:37.92 [8]	0:25.67 [9]	0:13.08 [9]	16.3L	0:37.92	+4
		Amanda Thomson		Overall	1000m	(0:17.17)	(0:11.22)	(0:11.77)	(0:12.25)	(0:12.59)	(0:13.08)			

Report Created: Sun 3 March 2024 13:34 GMT+10 (Note: Timing is based on position data)

[] Ranking at each section and finish No data available at this section

SCN Saddle cloth number DNF Did not finish DNT



Page 1/10



Horse/Jockey Name	Sweet Kisses
Final Rank	1
Fastest Section Time (Section)	0:11.40 (1000m)
Top Speed [km/h] (Section)	67.2 (Overall)
Raco Stato	Finished



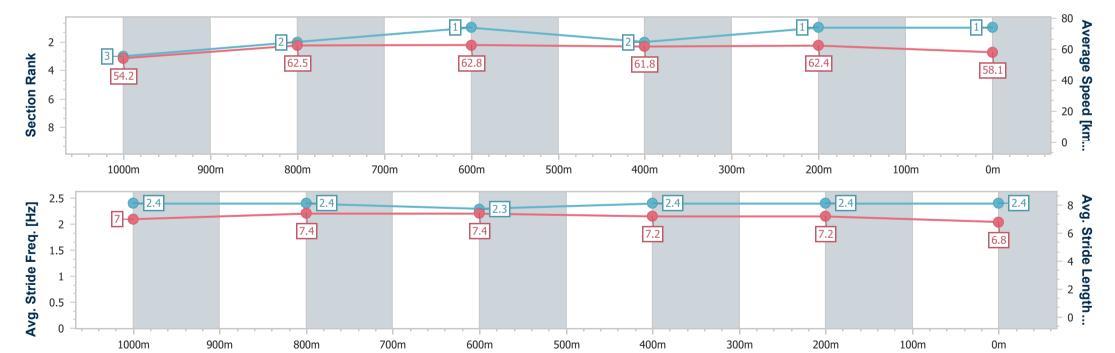
Race 3: MY VILLAGE BAKEHOUSE QTIS Three-Year-Old Maiden Handicap - 1250m



03 March 2024 - 13:20

Track Rating: Heavy 9, Weather: Fine, Rail Position: +2m 1000m-350m; Cutaway Applies True Remainder

Section		Overall	1000m	800m	600m	400m	200m
Section Tim	nes	1:15.31 [1] (0:16.59)	0:58.72 [3] (0:11.40)	0:47.32 [2] (0:11.50)	0:35.82 [1] (0:11.78)	0:24.04 [2] (0:11.61)	0:12.43 [1] (0:12.43)
Average Speed	[km/h]	54.2	62.5	62.8	61.8	62.4	58.1
Top Speed [k	m/h]	67.2	64.5	64.5	63.4	63.2	60.5
Avg. Dist. to R	ail [m]	1.3	1.1	2.3	2.2	1.9	0.9
Avg. Stride Fre	q. [Hz]	2.4	2.4	2.3	2.4	2.4	2.4
Avg. Stride Len	gth [m]	7.0	7.4	7.4	7.2	7.2	6.8



Report Created: Sun 3 March 2024 13:34 GMT+10

[] Ranking at each section and finish

-:--- No data available at this section

NA No data available



Page 2/10



Horse/Jockey Name

Final Rank

2

Fastest Section Time (Section)

Top Speed [km/h] (Section)

Race State

Shiho

2

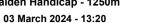
61.67 (600m)

Finished



#### Ladbrokes Cannon Park QLD Professional

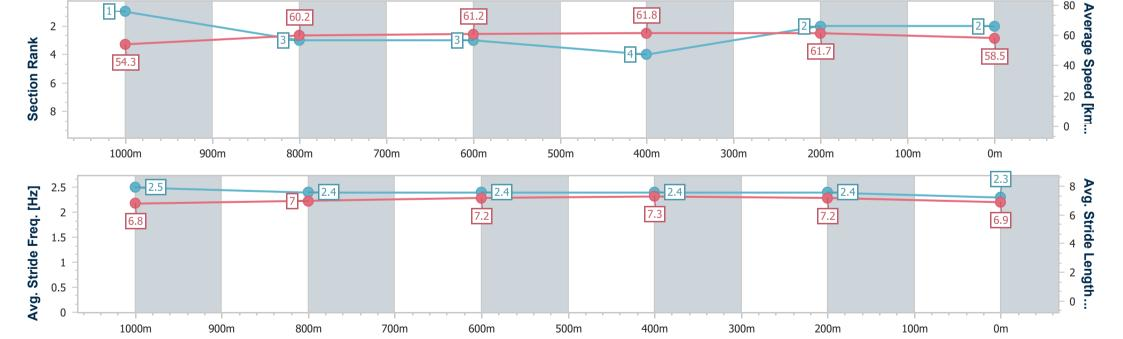
Race 3: MY VILLAGE BAKEHOUSE QTIS Three-Year-Old Maiden Handicap - 1250m





Track Rating: Heavy 9, Weather: Fine, Rail Position: +2m 1000m-350m; Cutaway Applies True Remainder

Section	Overall	1000m	800m	600m	400m	200m
Section Times	1:15.59 [2] (0:16.36)	0:59.23 [1] (0:11.74)	0:47.49 [3] (0:11.75)	0:35.74 [3] (0:11.67)	0:24.07 [4] (0:11.78)	0:12.29 [2] (0:12.29)
Average Speed [km/h]	54.3	60.2	61.2	61.8	61.7	58.5
Top Speed [km/h]	68.5	64.1	62.4	63.0	63.0	61.0
Avg. Dist. to Rail [m]	3.6	2.6	1.2	1.0	3.9	2.0
Avg. Stride Freq. [Hz]	2.5	2.4	2.4	2.4	2.4	2.3
Avg. Stride Length [m]	6.8	7.0	7.2	7.3	7.2	6.9



Report Created: Sun 3 March 2024 13:34 GMT+10

[] Ranking at each section and finish

-:--- No data available at this section

NA No data available



Page 3/10



Horse/Jockey Name	Cyber Jam
Final Rank	3
Fastest Section Time (Section)	0:11.47 (1000m)
Top Speed [km/h] (Section)	67.7 (Overall)
Race State	Finished



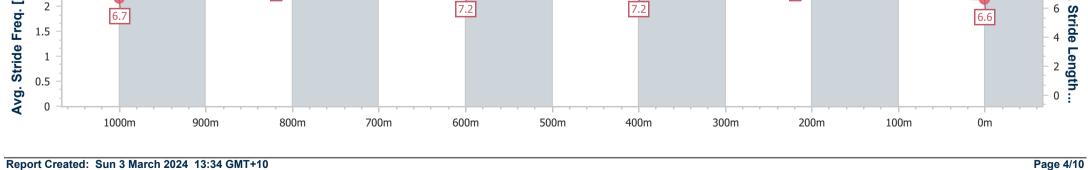
Race 3: MY VILLAGE BAKEHOUSE QTIS Three-Year-Old Maiden Handicap - 1250m



03 March 2024 - 13:20

Track Rating: Heavy 9, Weather: Fine, Rail Position: +2m 1000m-350m: Cutaway Applies True Remainder

								350m;	Cutaway Applies T	rue Remainder		
Section	Overall	1000m	800m	600m	400m	200m						
Section Times	1:16.26 [3] (0:16.98)	0:59.28 [6] (0:11.47)	0:47.81 [8] (0:11.61)	0:36.20 [6] (0:11.96)	0:24.24 [5] (0:11.79)	0:12.45 [5] (0:12.45)						
verage Speed [km/h]	52.7	62.0	61.9	61.3	61.9	57.9						
Top Speed [km/h]	67.7	66.2	63.6	63.2	63.0	61.2						
vg. Dist. to Rail [m]	2.3	2.0	0.5	2.0	4.6	3.2						
vg. Stride Freq. [Hz]	2.5	2.5	2.4	2.4	2.5	2.4		·				
vg. Stride Length [m]	6.7	7.0	7.2	7.2	7.0	6.6						
2 - 52.7 4 - 6 - 8 -		8			61.9		5		5		3	- 8 - 6 - 4 - 2
1000m	900m	8001	m 7	00m	600m	500m	400m	300m	200m	100m	0m	_
2.5 - 2.5		7	2.5		7.2		7.2		7 2.5		2.4	



Report Created: Sun 3 March 2024 13:34 GMT+10

[] Ranking at each section and finish

No data available at this section -:----

No data available NA

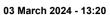




Horse/Jockey Name	King Canute
Final Rank	4
Fastest Section Time (Section)	0:11.41 (1000m)
Top Speed [km/h] (Section)	68.9 (Overall)
Race State	Finished



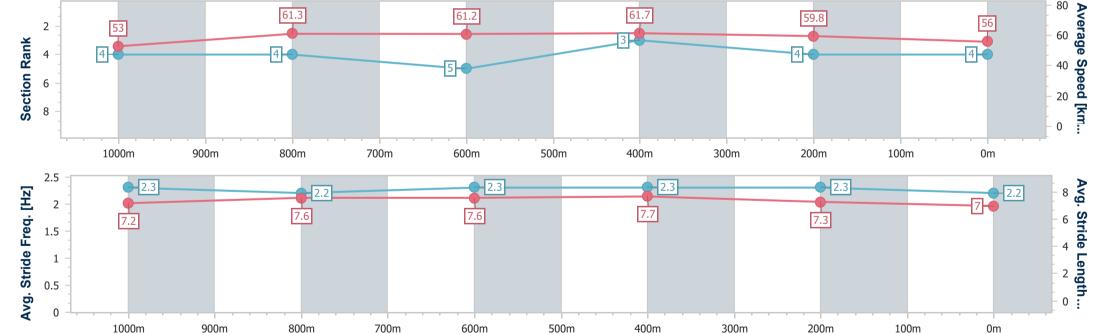
Race 3: MY VILLAGE BAKEHOUSE QTIS Three-Year-Old Maiden Handicap - 1250m





Track Rating: Heavy 9, Weather: Fine, Rail Position: +2m 1000m-350m; Cutaway Applies True Remainder

Section Times 1:16.5				600m	400m	200m
			0:48.39 [4] (0:11.74)	0:36.65 [5] (0:11.63)	0:25.02 [3] (0:12.16)	0:12.86 [4] (0:12.86)
Average Speed [km/h] 53	53.0 61	61.3	61.2	61.7	59.8	56.0
Top Speed [km/h] 68	68.9	66.6	62.2	63.6	61.2	58.7
Avg. Dist. to Rail [m] 5.	5.5 4.	4.0	0.7	0.7	3.7	2.9
Avg. Stride Freq. [Hz] 2.	2.3 2.	2.2	2.3	2.3	2.3	2.2
Avg. Stride Length [m] 7.	7.2 7.	7.6	7.6	7.7	7.3	7.0



Report Created: Sun 3 March 2024 13:34 GMT+10

[] Ranking at each section and finish

-:--- No data available at this section

NA No data available



Page 5/10



Horse/Jockey Name	Gabby's Ready
Final Rank	5
Fastest Section Time (Section)	0:11.33 (1000m)
Top Speed [km/h] (Section)	70.1 (Overall)
Race State	Finished



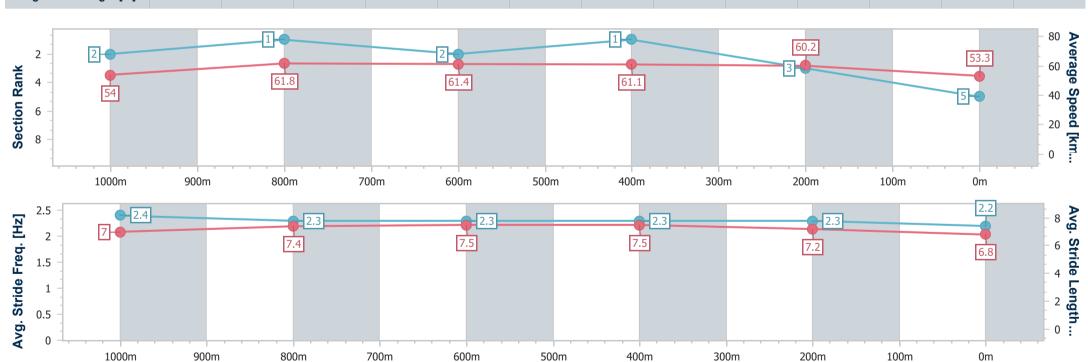
Race 3: MY VILLAGE BAKEHOUSE QTIS Three-Year-Old Maiden Handicap - 1250m





Track Rating: Heavy 9, Weather: Fine, Rail Position: +2m 1000m-350m; Cutaway Applies True Remainder

	Section	Overall	1000m	800m	600m	400m	200m		
s	Section Times	1:16.81 [5] (0:16.46)	1:00.35 [2] (0:11.33)	0:49.02 [1] (0:11.73)	0:37.29 [2] (0:11.73)	0:25.56 [1] (0:12.06)	0:13.50 [3] (0:13.50)		
Avera	age Speed [km/h]	54.0	61.8	61.4	61.1	60.2	53.3		
Тор	p Speed [km/h]	70.1	66.7	62.7	62.5	61.8	56.9		
Avg.	. Dist. to Rail [m]	2.7	3.5	2.1	1.0	1.6	0.3		
Avg.	Stride Freq. [Hz]	2.4	2.3	2.3	2.3	2.3	2.2		
Avg.	Stride Length [m]	7.0	7.4	7.5	7.5	7.2	6.8		



Report Created: Sun 3 March 2024 13:34 GMT+10

[] Ranking at each section and finish

-:--- No data available at this section

NA No data available



Page 6/10



Horse/Jockey Name	It's Been A Trek
Final Rank	6
Fastest Section Time (Section)	0:11.38 (1000m)
Top Speed [km/h] (Section)	65.5 (Overall)
Race State	Finished



Race 3: MY VILLAGE BAKEHOUSE QTIS Three-Year-Old Maiden Handicap - 1250m



03 March 2024 - 13:20

Track Rating: Heavy 9, Weather: Fine, Rail Position: +2m 1000m-350m; Cutaway Applies True Remainder

								000111,	, outaway Applies 11	ac remainaei		
Section	Overall	1000m	800m	600m	400m	200m						
Section Times	1:16.82 [6] (0:17.30)	0:59.52 [9] (0:11.38)	0:48.14 [9] (0:11.77)	0:36.37 [9] (0:11.87)	0:24.50 [8] (0:11.88)	0:12.62 [6] (0:12.62)						
verage Speed [km/h]	50.8	60.8	61.1	60.6	60.9	56.9						
Top Speed [km/h]	65.5	65.4	62.7	62.3	62.7	61.0						
Avg. Dist. to Rail [m]	6.9	5.5	1.5	0.5	1.8	1.4						
vg. Stride Freq. [Hz]	2.3	2.3	2.2	2.2	2.3	2.2						
vg. Stride Length [m]	6.9	7.4	7.7	7.6	7.4	7.1						
2 - 50.8	200	60.8	_		61.1	500	60.6	200	60.9		56.9	- 40 Operation - 20 Exist
1000m  2.5  1.5  1.5  0.5	900m	800r	2.3	00m	2.2 7.7	500m	400m 2.2 7.6	300m	200m 2.3 7.4	100m	0m 2.2 7.1	8 6 4 2 2 0

500m

400m

300m

200m

Report Created: Sun 3 March 2024 13:34 GMT+10

900m

800m

700m

600m

Ranking at each section and finish []

No data available at this section -:----

1000m

No data available NA



0m

100m



Horse/Jockey Name	Short Nap
Final Rank	7
Fastest Section Time (Section)	0:11.44 (1000m)
Top Speed [km/h] (Section)	67.4 (Overall)
Paca State	Finished



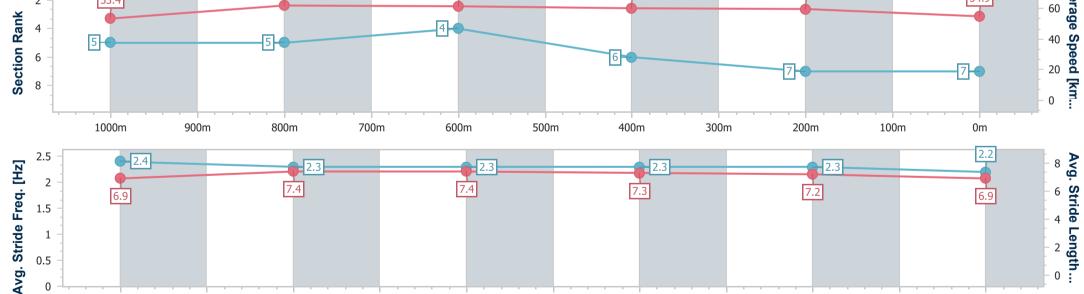
Race 3: MY VILLAGE BAKEHOUSE QTIS Three-Year-Old Maiden Handicap - 1250m



03 March 2024 - 13:20

Track Rating: Heavy 9, Weather: Fine, Rail Position: +2m 1000m-350m; Cutaway Applies True Remainder

Overall	1000m											
		800m	600m	400m	200m							
1:17.43 [7] (0:16.74)	1:00.69 [5] (0:11.44)	0:49.25 [5] (0:11.69)	0:37.56 [4] (0:12.23)	0:25.33 [6] (0:12.23)	0:13.10 [7] (0:13.10)							
53.4	62.0	61.5	60.2	59.7	54.9							
67.4	66.0	62.3	61.4	61.5	58.0							
2.3	2.0	1.6	3.4	4.1	2.6							
2.4	2.3	2.3	2.3	2.3	2.2							
6.9	7.4	7.4	7.3	7.2	6.9							
	62			61.5		60.2			59.7		54.9	- 80 - 60
	(0:16.74) 53.4 67.4 2.3 2.4	(0:16.74) (0:11.44) 53.4 62.0 67.4 66.0 2.3 2.0 2.4 2.3 6.9 7.4	(0:16.74)     (0:11.44)     (0:11.69)       53.4     62.0     61.5       67.4     66.0     62.3       2.3     2.0     1.6       2.4     2.3     2.3	(0:16.74)     (0:11.44)     (0:11.69)     (0:12.23)       53.4     62.0     61.5     60.2       67.4     66.0     62.3     61.4       2.3     2.0     1.6     3.4       2.4     2.3     2.3     2.3       6.9     7.4     7.4     7.3	(0:16.74)     (0:11.44)     (0:11.69)     (0:12.23)     (0:12.23)       53.4     62.0     61.5     60.2     59.7       67.4     66.0     62.3     61.4     61.5       2.3     2.0     1.6     3.4     4.1       2.4     2.3     2.3     2.3     2.3       6.9     7.4     7.4     7.3     7.2	(0:16.74)     (0:11.44)     (0:11.69)     (0:12.23)     (0:12.23)     (0:13.10)       53.4     62.0     61.5     60.2     59.7     54.9       67.4     66.0     62.3     61.4     61.5     58.0       2.3     2.0     1.6     3.4     4.1     2.6       2.4     2.3     2.3     2.3     2.3     2.2       6.9     7.4     7.4     7.3     7.2     6.9	(0:16.74)       (0:11.44)       (0:11.69)       (0:12.23)       (0:12.23)       (0:13.10)         53.4       62.0       61.5       60.2       59.7       54.9         67.4       66.0       62.3       61.4       61.5       58.0         2.3       2.0       1.6       3.4       4.1       2.6         2.4       2.3       2.3       2.3       2.2         6.9       7.4       7.4       7.3       7.2       6.9	(0:16.74)     (0:11.44)     (0:11.69)     (0:12.23)     (0:12.23)     (0:13.10)       53.4     62.0     61.5     60.2     59.7     54.9       67.4     66.0     62.3     61.4     61.5     58.0       2.3     2.0     1.6     3.4     4.1     2.6       2.4     2.3     2.3     2.3     2.3     2.2       6.9     7.4     7.4     7.3     7.2     6.9	(0:16.74)     (0:11.44)     (0:11.69)     (0:12.23)     (0:12.23)     (0:13.10)       53.4     62.0     61.5     60.2     59.7     54.9       67.4     66.0     62.3     61.4     61.5     58.0       2.3     2.0     1.6     3.4     4.1     2.6       2.4     2.3     2.3     2.3     2.3     2.2       6.9     7.4     7.4     7.3     7.2     6.9	(0:16.74)       (0:11.44)       (0:11.69)       (0:12.23)       (0:12.23)       (0:13.10)         53.4       62.0       61.5       60.2       59.7       54.9         67.4       66.0       62.3       61.4       61.5       58.0         2.3       2.0       1.6       3.4       4.1       2.6         2.4       2.3       2.3       2.3       2.2         6.9       7.4       7.4       7.3       7.2       6.9	(0:16.74)     (0:11.44)     (0:11.69)     (0:12.23)     (0:13.10)       53.4     62.0     61.5     60.2     59.7     54.9       67.4     66.0     62.3     61.4     61.5     58.0       2.3     2.0     1.6     3.4     4.1     2.6       2.4     2.3     2.3     2.3     2.3     2.2       6.9     7.4     7.4     7.3     7.2     6.9	(0:16.74)     (0:11.44)     (0:11.69)     (0:12.23)     (0:13.10)       53.4     62.0     61.5     60.2     59.7     54.9       67.4     66.0     62.3     61.4     61.5     58.0       2.3     2.0     1.6     3.4     4.1     2.6       2.4     2.3     2.3     2.3     2.3     2.2       6.9     7.4     7.4     7.3     7.2     6.9



500m

400m

300m

200m

Report Created: Sun 3 March 2024 13:34 GMT+10

900m

800m

700m

600m

[] Ranking at each section and finish

-:--- No data available at this section

1000m

NA No data available



0m

Page 8/10

100m



Horse/Jockey Name	Go Go Girl
Final Rank	8
Fastest Section Time (Section)	0:11.22 (1000m)
Top Speed [km/h] (Section)	66.8 (Overall)
Race State	Finished



Race 3: MY VILLAGE BAKEHOUSE QTIS Three-Year-Old Maiden Handicap - 1250m



03 March 2024 - 13:20

Track Rating: Heavy 9, Weather: Fine, Rail Position: +2m 1000m-350m; Cutaway Applies True Remainder

Section	Overall	1000m	800m	600m	400m	200m						
Section Times	1:17.57 [8] (0:17.05)	1:00.52 [7] (0:11.22)	0:49.30 [6] (0:11.85)	0:37.45 [7] (0:12.12)	0:25.33 [7] (0:12.24)	0:13.09 [8] (0:13.09)						
Average Speed [km/h]	52.0	63.4	60.9	60.0	59.4	55.1						
Top Speed [km/h]	66.8	65.8	61.9	61.3	60.6	58.4						
Avg. Dist. to Rail [m]	4.2	2.6	1.9	2.3	3.8	3.1						
Avg. Stride Freq. [Hz]	2.4	2.5	2.4	2.4	2.5	2.4						
Avg. Stride Length [m]	6.8	7.0	7.0	6.9	6.7	6.4						
Section Rank	2021	63.			7	500	7	2004	59.4	1000	55.1	80 Average Speed [km
1000m	900m	800r	n 7	700m	600m	500m	400m	300m	200m	100m	0m	8 <b>Avg</b>
2.5 -							6.9		6.7		6.4	8 6 4 2

500m

400m

300m

200m

Report Created: Sun 3 March 2024 13:34 GMT+10

900m

800m

700m

600m

[] Ranking at each section and finish

-:--- No data available at this section

1000m

NA No data available



0m

100m

Page 9/10



Horse/Jockey Name	Ready To Reason
Final Rank	9
Fastest Section Time (Section)	0:11.22 (1000m)
Top Speed [km/h] (Section)	67.1 (Overall)
Race State	Finished



Race 3: MY VILLAGE BAKEHOUSE QTIS Three-Year-Old Maiden Handicap - 1250m



03 March 2024 - 13:20

Track Rating: Heavy 9, Weather: Fine, Rail Position: +2m 1000m-350m: Cutaway Applies True Remainder

								350m; C	utaway Applies Tru	e Remainder		
Section	Overall	1000m	800m	600m	400m	200m						
Section Times	1:18.08 [9] (0:17.17)	1:00.91 [8] (0:11.22)	0:49.69 [7] (0:11.77)	0:37.92 [8] (0:12.25)	0:25.67 [9] (0:12.59)	0:13.08 [9] (0:13.08)						
Average Speed [km/h]	52.6	64.2	61.1	59.8	58.1	55.0						
Top Speed [km/h]	67.1	66.9	64.0	60.8	59.2	58.0						
Avg. Dist. to Rail [m]	1.7	1.7	2.5	2.7	5.5	4.2						
Avg. Stride Freq. [Hz]	2.5	2.5	2.4	2.4	2.3	2.3						
Avg. Stride Length [m]	6.7	7.3	7.2	7.0	7.0	6.7						
2 - 52.6 4 - 6 - 8 - 8		7			61.1		59.8		58.1		55	60 40 20 0 0
1000m	900m	800r	m 7	00m	600m	500m	400m	300m	200m	100m	0m	
2.5 - 2.5 -		7	2.5		7.2		7 2.4		7		6.7	8 6 4 2 2 0

500m

400m

300m

200m

Report Created: Sun 3 March 2024 13:34 GMT+10

900m

800m

700m

600m

Ranking at each section and finish []

No data available at this section -:----

1000m

No data available NA



0m

100m



# Race 4: LADBROKES RACING CLUB BENCHMARK 70 Handicap - 1500m

03 March 2024 - 13:55



Track Rating: Heavy 9, Weather: Fine, Rail Position: +2m 1000m-350m; Cutaway Applies True Remainder

Sectio Field 1		S				Overall 1:30.52 (0:08.86)	1400m 1:21.66 (0:11.06)	1200m 1:10.60 (0:11.00)	1000m 0:59.60 (0:11.75)	800m 0:47.85 (0:12.00)	600m 0:35.85 (0:11.99)	400m 0:23.86 (0:11.78)	Last 600m 0:35.85	
Rank	TAB	B Horse/Jockey	Barrier	Top Speed [km/h]	Fastest Section									Distance Travelled [m]
1	4	TAVISTEEL	4	66.7	0:08.98	1:30.52 [1]	1:21.54 [3]	1:10.50 [2]	0:59.36 [2]	0:47.66 [2]	0:35.79 [2]	0:23.86 [1]	0:35.79	
		Jason Taylor		1400m	Overall	(0:08.98)	(0:11.04)	(0:11.14)	(0:11.70)	(0:11.87)	(0:11.93)	(0:11.78)		
2	1	NEBARAZ	1	67.4	0:09.20	1:30.69 [2]	1:21.49 [5]	1:10.38 [4]	0:59.01 [5]	0:47.24 [5]	0:35.42 [5]	0:23.68 [4]	0:35.42	+4
		Masayuki Abe		1400m	Overall	(0:09.20)	(0:11.11)	(0:11.37)	(0:11.77)	(0:11.82)	(0:11.74)	(0:11.52)		
3	5	OVER THE FALLS	5	66.1	0:08.97	1:31.04 [3]	1:22.07 [2]	1:10.95 [3]	0:59.70 [3]	0:47.86 [4]	0:36.05 [3]	0:24.24 [3]	0:36.05	+8
		Nathan Thomas		1400m	Overall	(0:08.97)	(0:11.12)	(0:11.25)	(0:11.84)	(0:11.81)	(0:11.81)	(0:11.75)		
4	6	CALDANTE	6	65.2	0:09.40	1:31.74 [4]	1:22.34 [6]	1:10.56 [6]	0:59.39 [6]	0:47.60 [6]	0:35.87 [6]	0:24.19 [6]	0:35.87	+0
		Gabrielle Semmens		1200m	Overall	(0:09.40)	(0:11.78)	(0:11.17)	(0:11.79)	(0:11.73)	(0:11.68)	(0:11.75)		
5	7	DIVINE WIT	7	67.1	0:08.86	1:31.85 [5]	1:22.99 [1]	1:11.93 [1]	1:00.93 [1]	0:49.18 [1]	0:37.18 [1]	0:25.14 [2]	0:37.18	-1
		Adam Sewell		1200m	Overall	(0:08.86)	(0:11.06)	(0:11.00)	(0:11.75)	(0:12.00)	(0:12.04)	(0:12.12)		
6	2	SOUTHERN SWING	2	66.1	0:09.16	1:32.06 [6]	1:22.90 [4]	1:11.72 [5]	1:00.56 [4]	0:48.89 [3]	0:37.03 [4]	0:24.94 [5]	0:37.03	-1
		Miss Jenna		1200m	Overall	(0:09.16)	(0:11.18)	(0:11.16)	(0:11.67)	(0:11.86)	(0:12.09)	(0:12.17)		

Scratched: Invincible Bay (#3)

Report Created: Sun 3 March 2024 14:13 GMT+10 (Note: Timing is based on position data)

[] Ranking at each section and finish :--.- No data available at this section

No data available

NA

SCN Saddle cloth number
DNF Did not finish
DNT Did not track





# Race 4: LADBROKES RACING CLUB BENCHMARK 70 Handicap - 1500m



03 March 2024 - 13:55

Track Rating: Heavy 9, Weather: Fine, Rail Position: +2m 1000m-350m; Cutaway Applies True Remainder

Section Field		5				200m 0:12.08 (0:12.08)			Last 600m 0:35.85	
Rank	TAE	3 Horse/Jockey	Barrier	Top Speed [km/h]	Fastest Section		Margin			Distance Travelled [m]
1	4	TAVISTEEL	4	66.7	0:08.98	0:12.08 [1]	1:30.52		0:35.79	
		Jason Taylor		1400m	Overall	(0:12.08)				
2	1	NEBARAZ	1	67.4	0:09.20	0:12.16 [2]	1.01L		0:35.42	+4
		Masayuki Abe		1400m	Overall	(0:12.16)				
3	5	OVER THE FALLS	5	66.1	0:08.97	0:12.49 [3]	3.07L		0:36.05	+8
		Nathan Thomas		1400m	Overall	(0:12.49)				
4	6	CALDANTE	6	65.2	0:09.40	0:12.44 [6]	7.15L		0:35.87	+0
		Gabrielle Semmens		1200m	Overall	(0:12.44)				
5	7	DIVINE WIT	7	67.1	0:08.86	0:13.02 [4]	7.82L		0:37.18	-1
		Adam Sewell		1200m	Overall	(0:13.02)				
6	2	SOUTHERN SWING	2	66.1	0:09.16	0:12.77 [5]	9.03L		0:37.03	-1
		Miss Jenna		1200m	Overall	(0:12.77)				

Scratched: Invincible Bay (#3)







# Horse/Jockey Name Final Rank 1 Fastest Section Time (Section) Top Speed [km/h] (Section) Race State Tavisteel 0:08.98 (Overall) 66.7 (1400m) Finished



#### Ladbrokes Cannon Park QLD Professional

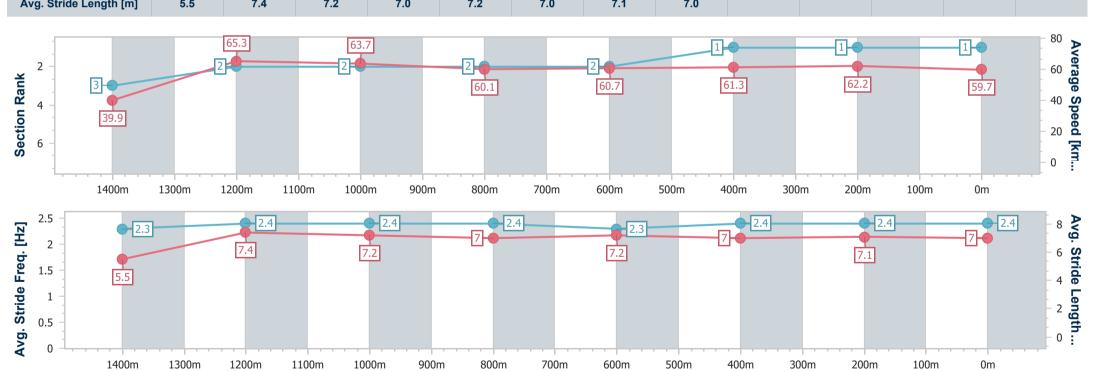
Race 4: LADBROKES RACING CLUB BENCHMARK 70

Handicap - 1500m 03 March 2024 - 13:55



Track Rating: Heavy 9, Weather: Fine, Rail Position: +2m 1000m-350m: Cutaway Applies True Remainder

Section	Overall	1400m	1200m	1000m	800m	600m	400m	200m			
Section Times	1:30.52 [1] (0:08.98)	1:21.54 [3] (0:11.04)	1:10.50 [2] (0:11.14)	0:59.36 [2] (0:11.70)	0:47.66 [2] (0:11.87)	0:35.79 [2] (0:11.93)	0:23.86 [1] (0:11.78)	0:12.08 [1] (0:12.08)			
Average Speed [km/h]	39.9	65.3	63.7	60.1	60.7	61.3	62.2	59.7			
Top Speed [km/h]	61.2	66.7	65.3	61.4	61.5	62.1	63.0	61.7			
Avg. Dist. to Rail [m]	0.8	2.5	4.3	2.9	0.3	2.2	6.3	4.4			
Avg. Stride Freq. [Hz]	2.3	2.4	2.4	2.4	2.3	2.4	2.4	2.4			
Avg. Stride Length [m]	5.5	7.4	7.2	7.0	7.2	7.0	7.1	7.0			



Report Created: Sun 3 March 2024 14:13 GMT+10

[] Ranking at each section and finish

-:--- No data available at this section





# Horse/Jockey Name Final Rank 2 Fastest Section Time (Section) Top Speed [km/h] (Section) Race State Nebaraz 0:09.20 (Overall) 67.4 (1400m) Finished



#### Ladbrokes Cannon Park QLD Professional

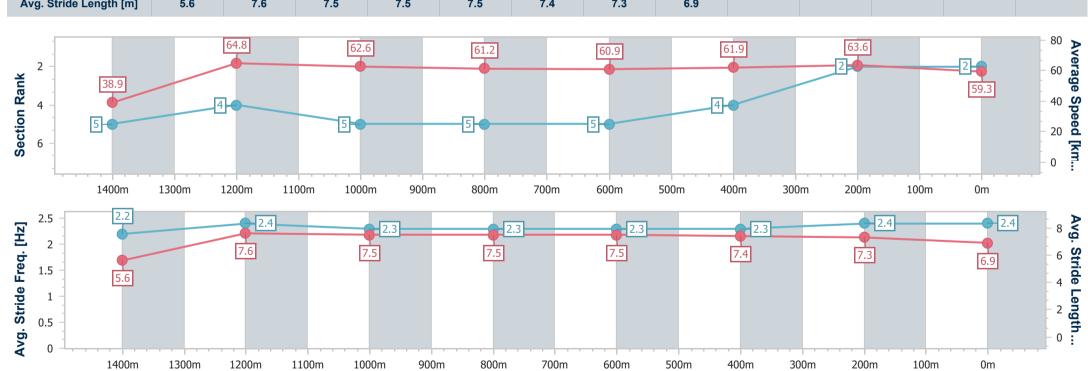
Race 4: LADBROKES RACING CLUB BENCHMARK 70

Handicap - 1500m 03 March 2024 - 13:55



Track Rating: Heavy 9, Weather: Fine, Rail Position: +2m 1000m-350m; Cutaway Applies True Remainder

Section	Overall	1400m	1200m	1000m	800m	600m	400m	200m			
Section Times	1:30.69 [2] (0:09.20)	1:21.49 [5] (0:11.11)	1:10.38 [4] (0:11.37)	0:59.01 [5] (0:11.77)	0:47.24 [5] (0:11.82)	0:35.42 [5] (0:11.74)	0:23.68 [4] (0:11.52)	0:12.16 [2] (0:12.16)			
Average Speed [km/h]	38.9	64.8	62.6	61.2	60.9	61.9	63.6	59.3			
Top Speed [km/h]	59.9	67.4	65.8	62.3	62.7	63.6	64.8	63.5			
Avg. Dist. to Rail [m]	3.4	4.9	3.6	0.8	0.8	1.9	5.9	3.3			
Avg. Stride Freq. [Hz]	2.2	2.4	2.3	2.3	2.3	2.3	2.4	2.4			
Avg. Stride Length [m]	5.6	7.6	7.5	7.5	7.5	7.4	7.3	6.9			



Report Created: Sun 3 March 2024 14:13 GMT+10

[] Ranking at each section and finish

-:--- No data available at this section

NA No data available



Page 4/8



Horse/Jockey Name Over The Falls 3 **Final Rank Fastest Section Time (Section)** 0:08.97 (Overall) Top Speed [km/h] (Section) 66.1 (1400m) Race State Finished

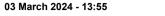


#### Ladbrokes Cannon Park QLD Professional

Race 4: LADBROKES RACING CLUB BENCHMARK 70

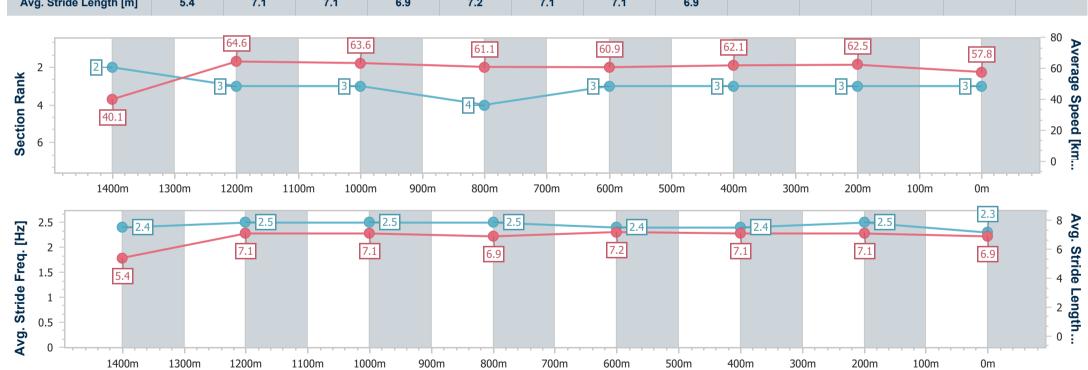
Handicap - 1500m





Track Rating: Heavy 9, Weather: Fine, Rail Position: +2m 1000m-350m; Cutaway Applies True Remainder

Section	Overall	1400m	1200m	1000m	800m	600m	400m	200m			
Section Times	1:31.04 [3] (0:08.97)	1:22.07 [2] (0:11.12)	1:10.95 [3] (0:11.25)	0:59.70 [3] (0:11.84)	0:47.86 [4] (0:11.81)	0:36.05 [3] (0:11.81)	0:24.24 [3] (0:11.75)	0:12.49 [3] (0:12.49)			
Average Speed [km/h]	40.1	64.6	63.6	61.1	60.9	62.1	62.5	57.8			
Top Speed [km/h]	61.0	66.1	64.9	62.9	61.4	63.3	63.4	60.5			
Avg. Dist. to Rail [m]	2.5	1.8	2.7	1.8	2.1	2.8	6.7	4.9			
Avg. Stride Freq. [Hz]	2.4	2.5	2.5	2.5	2.4	2.4	2.5	2.3			
Avg. Stride Length [m]	5.4	7.1	7.1	6.9	7.2	7.1	7.1	6.9			



Report Created: Sun 3 March 2024 14:13 GMT+10

[] Ranking at each section and finish

No data available at this section -0----

NA No data available



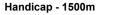
Page 5/8



Horse/Jockey Name	Caldante
Final Rank	4
Fastest Section Time (Section)	0:09.40 (Overall)
Top Speed [km/h] (Section)	65.2 (1200m)
Race State	Finished



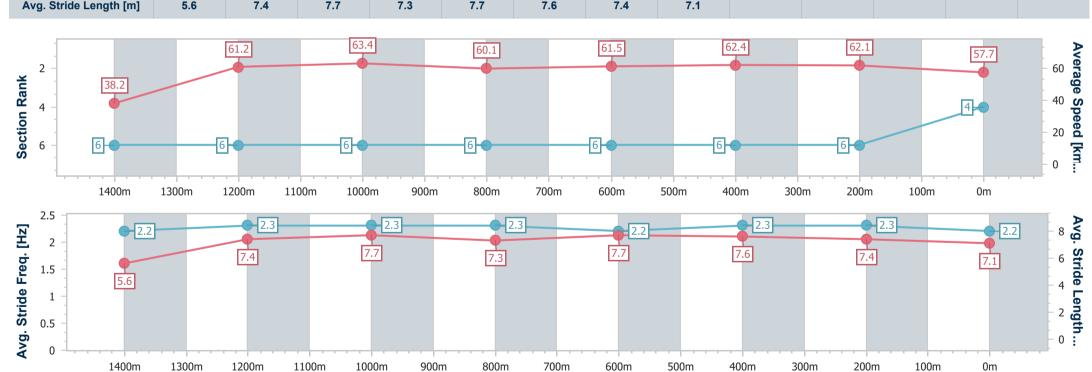
Race 4: LADBROKES RACING CLUB BENCHMARK 70 03 March 2024 - 13:55





Track Rating: Heavy 9, Weather: Fine, Rail Position: +2m 1000m-350m; Cutaway Applies True Remainder

Section	Overall	1400m	1200m	1000m	800m	600m	400m	200m			
Section Times	1:31.74 [4] (0:09.40)	1:22.34 [6] (0:11.78)	1:10.56 [6] (0:11.17)	0:59.39 [6] (0:11.79)	0:47.60 [6] (0:11.73)	0:35.87 [6] (0:11.68)	0:24.19 [6] (0:11.75)	0:12.44 [6] (0:12.44)			
Average Speed [km/h]	38.2	61.2	63.4	60.1	61.5	62.4	62.1	57.7			
Top Speed [km/h]	54.7	64.5	65.2	63.4	63.0	63.0	63.3	60.5			
Avg. Dist. to Rail [m]	0.8	5.7	6.3	1.9	0.4	1.6	6.1	8.1			
Avg. Stride Freq. [Hz]	2.2	2.3	2.3	2.3	2.2	2.3	2.3	2.2			
Avg. Stride Length [m]	5.6	7.4	7.7	7.3	7.7	7.6	7.4	7.1			



Report Created: Sun 3 March 2024 14:13 GMT+10

[] Ranking at each section and finish

No data available at this section -0----

No data available NA



Page 6/8



Horse/Jockey Name	Divine Wit
Final Rank	5
Fastest Section Time (Section)	0:08.86 (Overall)
Top Speed [km/h] (Section)	67.1 (1200m)
Race State	Finished



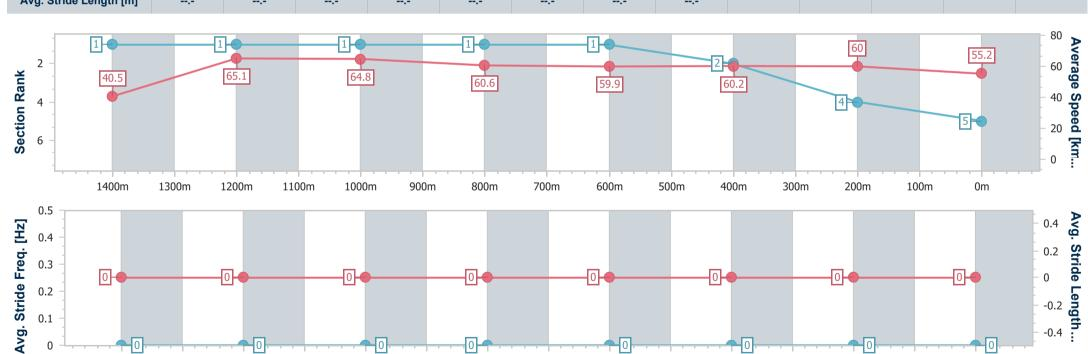
Race 4: LADBROKES RACING CLUB BENCHMARK 70

Handicap - 1500m 03 March 2024 - 13:55



Track Rating: Heavy 9, Weather: Fine, Rail Position: +2m 1000m-350m; Cutaway Applies True Remainder

Section	Overall	1400m	1200m	1000m	800m	600m	400m	200m			
Section Times	1:31.85 [5] (0:08.86)	1:22.99 [1] (0:11.06)	1:11.93 [1] (0:11.00)	1:00.93 [1] (0:11.75)	0:49.18 [1] (0:12.00)	0:37.18 [1] (0:12.04)	0:25.14 [2] (0:12.12)	0:13.02 [4] (0:13.02)			
Average Speed [km/h]	40.5	65.1	64.8	60.6	59.9	60.2	60.0	55.2			
Top Speed [km/h]	62.3	67.1	67.1	62.5	61.1	61.1	61.2	56.9			
Avg. Dist. to Rail [m]	1.0	3.3	3.9	1.6	0.4	1.5	3.6	2.5			
Avg. Stride Freq. [Hz]	,-							,-			
Avg. Stride Length [m]											



700m

500m

600m

400m

300m

200m

900m

800m

1000m

Report Created: Sun 3 March 2024 14:13 GMT+10

1300m

1200m

1100m

[] Ranking at each section and finish

-:--- No data available at this section

1400m

NA No data available



0m

Page 7/8

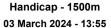
100m



Horse/Jockey Name	Southern Swing
Final Rank	6
Fastest Section Time (Section)	0:09.16 (Overall)
Top Speed [km/h] (Section)	66.1 (1200m)
Race State	Finished



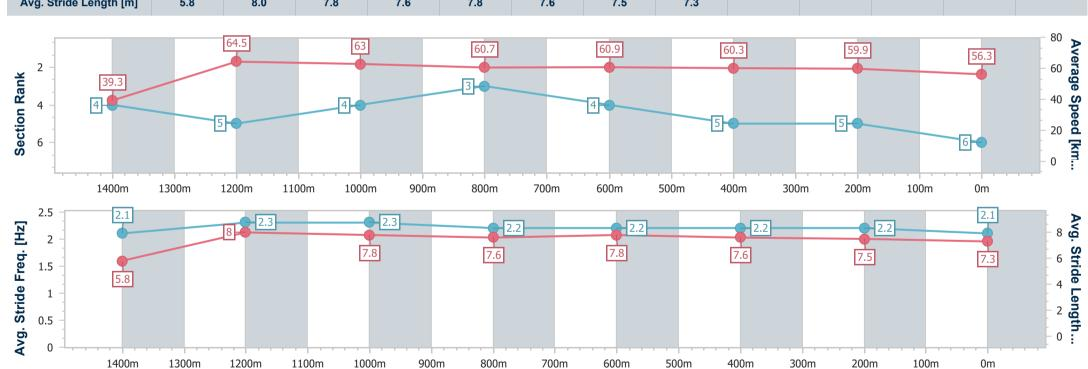
# Race 4: LADBROKES RACING CLUB BENCHMARK 70





Track Rating: Heavy 9, Weather: Fine, Rail Position: +2m 1000m-350m; Cutaway Applies True Remainder

Section	Overall	1400m	1200m	1000m	800m	600m	400m	200m			
Section Times	1:32.06 [6] (0:09.16)	1:22.90 [4] (0:11.18)	1:11.72 [5] (0:11.16)	1:00.56 [4] (0:11.67)	0:48.89 [3] (0:11.86)	0:37.03 [4] (0:12.09)	0:24.94 [5] (0:12.17)	0:12.77 [5] (0:12.77)			
Average Speed [km/h]	39.3	64.5	63.0	60.7	60.9	60.3	59.9	56.3			
Top Speed [km/h]	60.5	66.1	66.1	61.8	61.1	61.7	61.7	58.7			
Avg. Dist. to Rail [m]	6.4	7.8	7.4	2.5	0.9	2.0	4.7	4.3			
Avg. Stride Freq. [Hz]	2.1	2.3	2.3	2.2	2.2	2.2	2.2	2.1			
Avg. Stride Length [m]	5.8	8.0	7.8	7.6	7.8	7.6	7.5	7.3			



Report Created: Sun 3 March 2024 14:13 GMT+10

[] Ranking at each section and finish

-:--- No data available at this section

NA No data available



Page 8/8



# Race 5: R & J BATTERIES BENCHMARK 60 Handicap - 1250m

03 March 2024 - 14:39



Track Rating: Heavy 9, Weather: Fine, Rail Position: +2m 1000m-350m; Cutaway Applies True Remainder

Section Field		s				Overall 1:14.57 (0:16.18)	1000m 0:58.39 (0:10.75)	800m 0:47.64 (0:11.11)	600m 0:36.53 (0:11.82)	400m 0:24.71 (0:11.99)	200m 0:12.72 (0:12.72)		Last 600m 0:36.53	
Rank	TAE	B Horse/Jockey	Barrier	Top Speed [km/h]	Fastest Section							Margin		Distance Travelled [m]
1	2	COUNTER COMMAND	2	70.6	0:10.68	1:14.57 [1]	0:58.32 [2]	0:47.64 [1]	0:36.39 [2]	0:24.71 [1]	0:12.72 [1]	1:14.57	0:36.39	
		Lacey Morrison		Overall	1000m	(0:16.25)	(0:10.68)	(0:11.25)	(0:11.68)	(0:11.99)	(0:12.72)			
2	4	KING'S HALO	4	69.8	0:10.74	1:14.93 [2]	0:58.48 [5]	0:47.74 [5]	0:36.57 [5]	0:24.74 [4]	0:12.66 [3]	2.11L	0:36.57	-4
		Ryan Wiggins		Overall	1000m	(0:16.45)	(0:10.74)	(0:11.17)	(0:11.83)	(0:12.08)	(0:12.66)			
3	6	ROSE OF ATHENS	6	68.7	0:10.66	1:15.26 [3]	0:58.94 [4]	0:48.28 [3]	0:37.02 [3]	0:25.27 [2]	0:12.97 [4]	4.07L	0:37.02	-1
		Nathan Thomas		Overall	1000m	(0:16.32)	(0:10.66)	(0:11.26)	(0:11.75)	(0:12.30)	(0:12.97)			
4	5	BETTA AL	5	70.3	0:10.70	1:15.47 [4]	0:58.53 [8]	0:47.83 [8]	0:36.64 [8]	0:24.92 [8]	0:12.69 [7]	5.31L	0:36.64	-4
		Adrian Layt		Overall	1000m	(0:16.94)	(0:10.70)	(0:11.19)	(0:11.72)	(0:12.23)	(0:12.69)			
5	3	HOKOLESQUA	3	71.0	0:10.79	1:15.72 [5]	0:59.54 [1]	0:48.75 [2]	0:37.68 [1]	0:25.71 [3]	0:13.46 [2]	6.79L	0:37.68	-4
		Miss Lauren		Overall	1000m	(0:16.18)	(0:10.79)	(0:11.07)	(0:11.97)	(0:12.25)	(0:13.46)			
6	8	RISK IN ROME	8	68.7	0:10.79	1:15.74 [6]	0:59.05 [7]	0:48.26 [7]	0:37.03 [7]	0:25.38 [5]	0:13.08 [5]	6.89L	0:37.03	+8
		Jason Taylor		Overall	1000m	(0:16.69)	(0:10.79)	(0:11.23)	(0:11.65)	(0:12.30)	(0:13.08)			
7	1	MY BEST EFFORT	1	69.3	0:10.77	1:15.84 [7]	0:59.32 [6]	0:48.55 [6]	0:37.13 [6]	0:25.34 [7]	0:13.06 [6]	7.48L	0:37.13	+5
		Gabrielle Semmens		Overall	1000m	(0:16.52)	(0:10.77)	(0:11.42)	(0:11.79)	(0:12.28)	(0:13.06)			
8	7	BOHEMIAN FLYER	7	71.4	0:10.80	1:17.36 [8]	1:01.05 [3]	0:50.25 [4]	0:39.04 [4]	0:26.95 [6]	0:14.11 [8]	16.41L	0:39.04	-8
		Amanda Thomson		Overall	1000m	(0:16.31)	(0:10.80)	(0:11.21)	(0:12.09)	(0:12.84)	(0:14.11)			

Report Created: Sun 3 March 2024 14:58 GMT+10 (Note: Timing is based on position data)

[] Ranking at each section and finish

NA

No data available at this section No data available SCN Saddle cloth number
DNF Did not finish
DNT Did not track





Horse/Jockey Name	Counter Command
Final Rank	1
Fastest Section Time (Section)	0:10.68 (1000m)
Top Speed [km/h] (Section)	70.6 (Overall)
Paca State	Finished



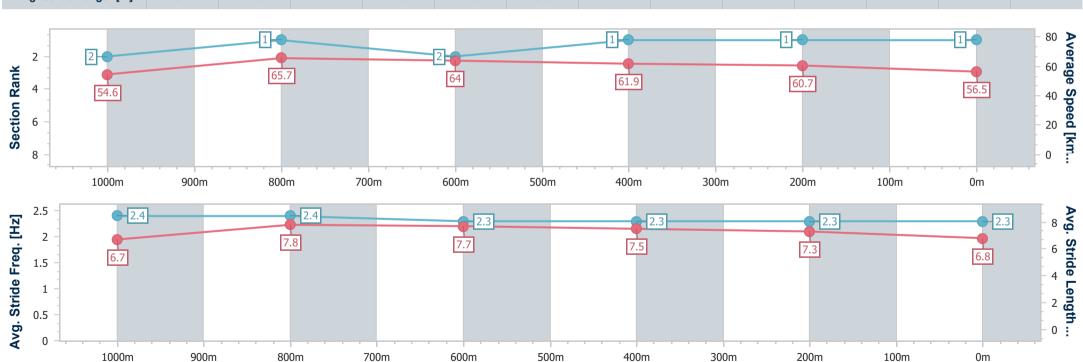
Race 5: R & J BATTERIES BENCHMARK 60 Handicap - 1250m



03 March 2024 - 14:39

Track Rating: Heavy 9, Weather: Fine, Rail Position: +2m 1000m-350m; Cutaway Applies True Remainder

Section	Overall	1000m	800m	600m	400m	200m			
Section Times	1:14.57 [1] (0:16.25)	0:58.32 [2] (0:10.68)	0:47.64 [1] (0:11.25)	0:36.39 [2] (0:11.68)	0:24.71 [1] (0:11.99)	0:12.72 [1] (0:12.72)			
Average Speed [km/h]	54.6	65.7	64.0	61.9	60.7	56.5			
Top Speed [km/h]	70.6	68.3	64.6	63.8	61.4	60.0			
Avg. Dist. to Rail [m]	3.7	3.4	1.6	1.4	2.4	0.8			
Avg. Stride Freq. [Hz]	2.4	2.4	2.3	2.3	2.3	2.3			
Avg. Stride Length [m]	6.7	7.8	7.7	7.5	7.3	6.8			



Report Created: Sun 3 March 2024 14:58 GMT+10

[] Ranking at each section and finish

-:--- No data available at this section





Horse/Jockey Name	King's Halo
Final Rank	2
Fastest Section Time (Section)	0:10.74 (1000m)
Top Speed [km/h] (Section)	69.8 (Overall)
Race State	Finished



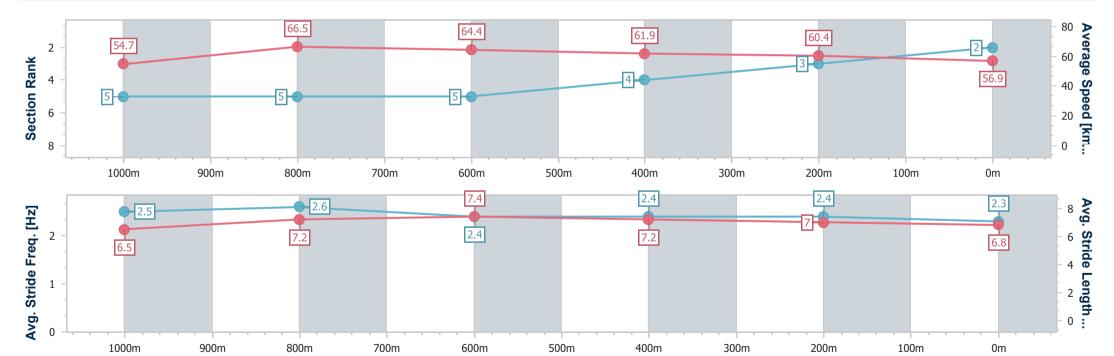
### Race 5: R & J BATTERIES BENCHMARK 60 Handicap - 1250m



03 March 2024 - 14:39

Track Rating: Heavy 9, Weather: Fine, Rail Position: +2m 1000m-350m; Cutaway Applies True Remainder

Section	Overall	1000m	800m	600m	400m	200m
Section Times	1:14.93 [2] (0:16.45)	0:58.48 [5] (0:10.74)	0:47.74 [5] (0:11.17)	0:36.57 [5] (0:11.83)	0:24.74 [4] (0:12.08)	0:12.66 [3] (0:12.66)
Average Speed [km/h]	54.7	66.5	64.4	61.9	60.4	56.9
Top Speed [km/h]	69.8	69.1	66.1	63.4	61.7	59.2
Avg. Dist. to Rail [m]	1.6	1.1	0.8	2.1	4.8	1.0
Avg. Stride Freq. [Hz]	2.5	2.6	2.4	2.4	2.4	2.3
Avg. Stride Length [m]	6.5	7.2	7.4	7.2	7.0	6.8



Report Created: Sun 3 March 2024 14:58 GMT+10

[] Ranking at each section and finish

-:--- No data available at this section





Horse/Jockey Name	Rose Of Athens
Final Rank	3
Fastest Section Time (Section)	0:10.66 (1000m)
Top Speed [km/h] (Section)	68.7 (Overall)
Race State	Finished



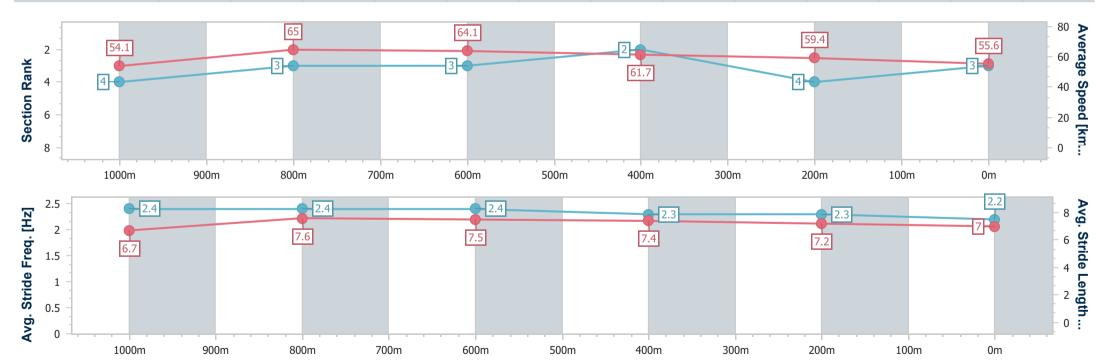
### Race 5: R & J BATTERIES BENCHMARK 60 Handicap - 1250m



03 March 2024 - 14:39

Track Rating: Heavy 9, Weather: Fine, Rail Position: +2m 1000m-350m; Cutaway Applies True Remainder

Section	Overall	1000m	800m	600m	400m	200m
Section Times	1:15.26 [3] (0:16.32)	0:58.94 [4] (0:10.66)	0:48.28 [3] (0:11.26)	0:37.02 [3] (0:11.75)	0:25.27 [2] (0:12.30)	0:12.97 [4] (0:12.97)
Average Speed [km/h]	54.1	65.0	64.1	61.7	59.4	55.6
Top Speed [km/h]	68.7	67.1	64.4	63.2	60.4	58.1
Avg. Dist. to Rail [m]	8.2	4.7	1.3	1.6	3.5	1.6
Avg. Stride Freq. [Hz]	2.4	2.4	2.4	2.3	2.3	2.2
Avg. Stride Length [m]	6.7	7.6	7.5	7.4	7.2	7.0



Report Created: Sun 3 March 2024 14:58 GMT+10

[] Ranking at each section and finish

-:--- No data available at this section





Horse/Jockey Name	Betta Al
Final Rank	4
Fastest Section Time (Section)	0:10.70 (1000m)
Top Speed [km/h] (Section)	70.3 (Overall)
Race State	Finished



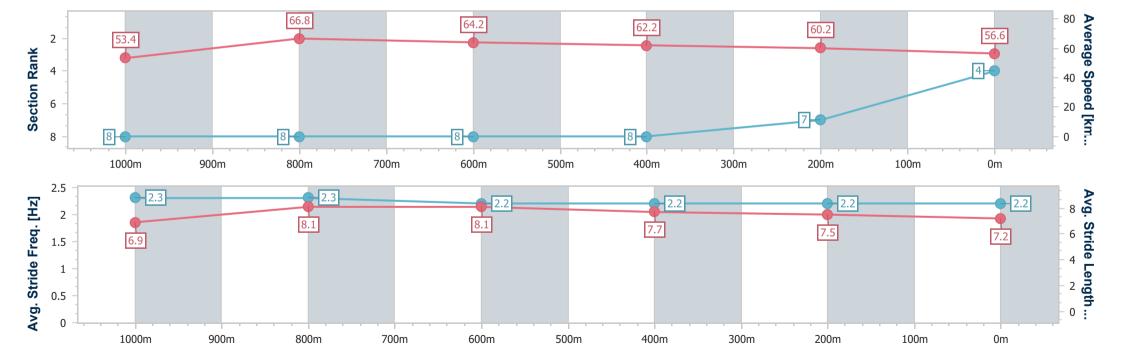
### Race 5: R & J BATTERIES BENCHMARK 60 Handicap - 1250m



03 March 2024 - 14:39

Track Rating: Heavy 9, Weather: Fine, Rail Position: +2m 1000m-350m; Cutaway Applies True Remainder

Section	Overall	1000m	800m	600m	400m	200m
Section Times	1:15.47 [4] (0:16.94)	0:58.53 [8] (0:10.70)	0:47.83 [8] (0:11.19)	0:36.64 [8] (0:11.72)	0:24.92 [8] (0:12.23)	0:12.69 [7] (0:12.69)
Average Speed [km/h]	53.4	66.8	64.2	62.2	60.2	56.6
Top Speed [km/h]	70.3	69.3	65.5	64.8	61.0	59.2
Avg. Dist. to Rail [m]	3.2	1.2	0.7	1.9	6.9	4.9
Avg. Stride Freq. [Hz]	2.3	2.3	2.2	2.2	2.2	2.2
Avg. Stride Length [m]	6.9	8.1	8.1	7.7	7.5	7.2



Report Created: Sun 3 March 2024 14:58 GMT+10

[] Ranking at each section and finish

-:--- No data available at this section





Horse/Jockey Name	Hokolesqua
Final Rank	5
Fastest Section Time (Section)	0:10.79 (1000m)
Top Speed [km/h] (Section)	71.0 (Overall)
Race State	Finished



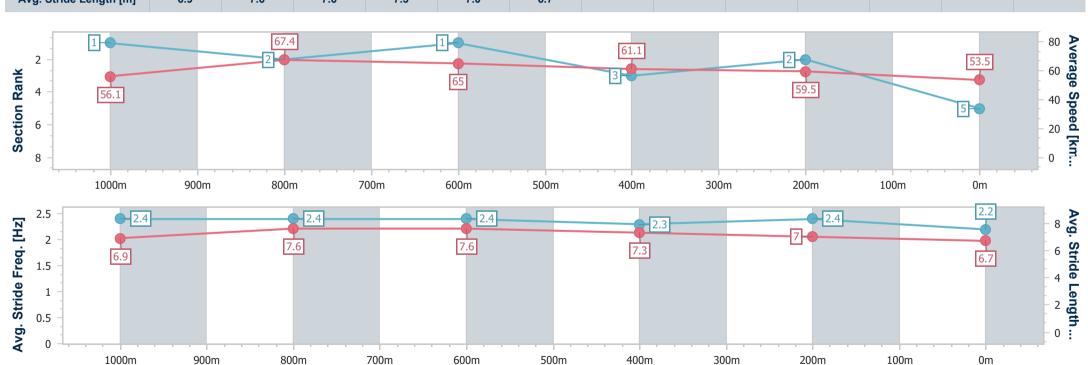
Race 5: R & J BATTERIES BENCHMARK 60 Handicap - 1250m



03 March 2024 - 14:39

Track Rating: Heavy 9, Weather: Fine, Rail Position: +2m 1000m-350m; Cutaway Applies True Remainder

Section	Overall	1000m	800m	600m	400m	200m			
Section Times	1:15.72 [5] (0:16.18)	0:59.54 [1] (0:10.79)	0:48.75 [2] (0:11.07)	0:37.68 [1] (0:11.97)	0:25.71 [3] (0:12.25)	0:13.46 [2] (0:13.46)			
Average Speed [km/h]	56.1	67.4	65.0	61.1	59.5	53.5			
Top Speed [km/h]	71.0	70.1	65.8	64.3	60.8	57.6			
Avg. Dist. to Rail [m]	2.7	2.3	2.1	2.0	3.8	1.4			
Avg. Stride Freq. [Hz]	2.4	2.4	2.4	2.3	2.4	2.2			
Avg. Stride Length [m]	6.9	7.6	7.6	7.3	7.0	6.7			



Report Created: Sun 3 March 2024 14:58 GMT+10

[] Ranking at each section and finish

-:--- No data available at this section

NA No data available



Page 6/9



Horse/Jockey Name	Risk In Rome
Final Rank	6
Fastest Section Time (Section)	0:10.79 (1000m)
Top Speed [km/h] (Section)	68.7 (Overall)
Race State	Finished



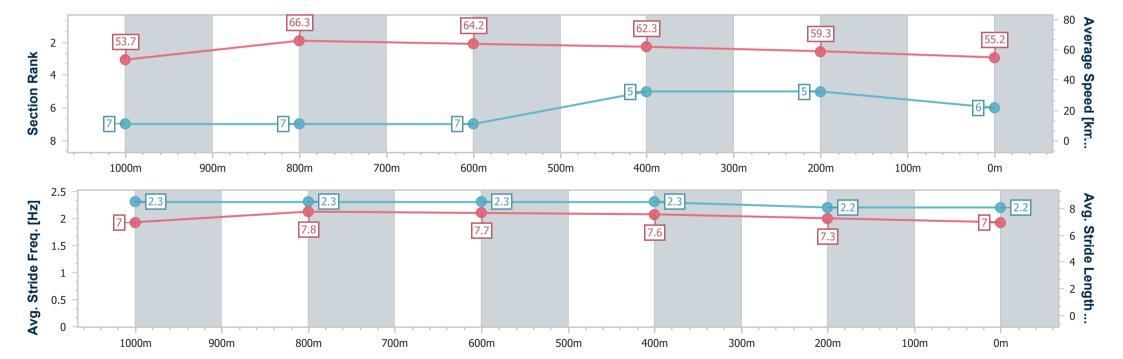
#### Race 5: R & J BATTERIES BENCHMARK 60 Handicap - 1250m



03 March 2024 - 14:39

Track Rating: Heavy 9, Weather: Fine, Rail Position: +2m 1000m-350m; Cutaway Applies True Remainder

Section	Overall	1000m	800m	600m	400m	200m
Section Times	1:15.74 [6] (0:16.69)	0:59.05 [7] (0:10.79)	0:48.26 [7] (0:11.23)	0:37.03 [7] (0:11.65)	0:25.38 [5] (0:12.30)	0:13.08 [5] (0:13.08)
Average Speed [km/h]	53.7	66.3	64.2	62.3	59.3	55.2
Top Speed [km/h]	68.7	67.9	64.7	63.5	60.6	57.6
Avg. Dist. to Rail [m]	2.6	0.7	0.1	1.5	4.1	3.4
Avg. Stride Freq. [Hz]	2.3	2.3	2.3	2.3	2.2	2.2
Avg. Stride Length [m]	7.0	7.8	7.7	7.6	7.3	7.0



Report Created: Sun 3 March 2024 14:58 GMT+10

[] Ranking at each section and finish

-:--- No data available at this section





Horse/Jockey Name	My Best Effort
Final Rank	7
Fastest Section Time (Section)	0:10.77 (1000m)
Top Speed [km/h] (Section)	69.3 (Overall)
Race State	Finished



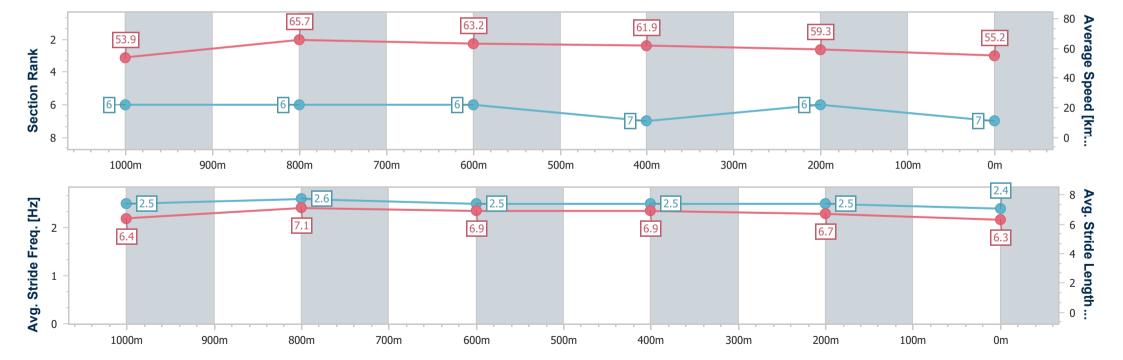
#### Race 5: R & J BATTERIES BENCHMARK 60 Handicap - 1250m



03 March 2024 - 14:39

Track Rating: Heavy 9, Weather: Fine, Rail Position: +2m 1000m-350m; Cutaway Applies True Remainder

Section	Overall	1000m	800m	600m	400m	200m
Section Times	1:15.84 [7] (0:16.52)	0:59.32 [6] (0:10.77)	0:48.55 [6] (0:11.42)	0:37.13 [6] (0:11.79)	0:25.34 [7] (0:12.28)	0:13.06 [6] (0:13.06)
Average Speed [km/h]	53.9	65.7	63.2	61.9	59.3	55.2
Top Speed [km/h]	69.3	67.8	64.7	63.8	60.6	57.4
Avg. Dist. to Rail [m]	3.6	2.2	0.5	1.8	4.6	4.1
Avg. Stride Freq. [Hz]	2.5	2.6	2.5	2.5	2.5	2.4
Avg. Stride Length [m]	6.4	7.1	6.9	6.9	6.7	6.3



Report Created: Sun 3 March 2024 14:58 GMT+10

[] Ranking at each section and finish

-:--- No data available at this section





Horse/Jockey Name	Bohemian Flyer
Final Rank	8
Fastest Section Time (Section)	0:10.80 (1000m)
Top Speed [km/h] (Section)	71.4 (Overall)
Race State	Finished



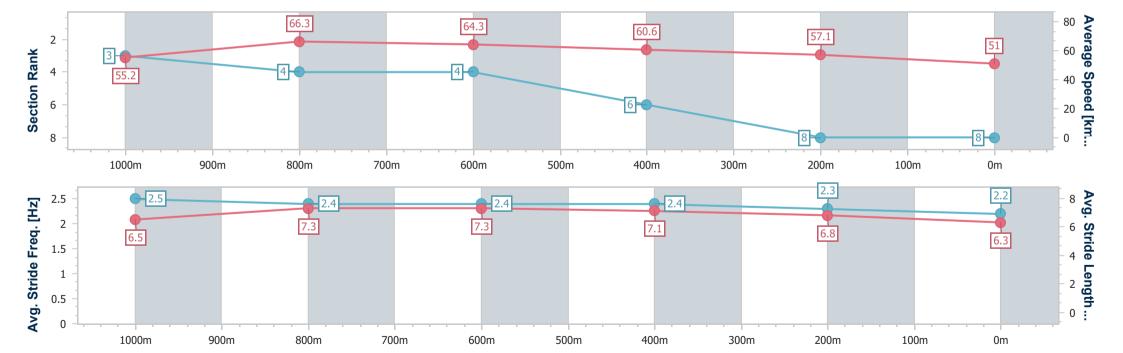
Race 5: R & J BATTERIES BENCHMARK 60 Handicap - 1250m



03 March 2024 - 14:39

Track Rating: Heavy 9, Weather: Fine, Rail Position: +2m 1000m-350m; Cutaway Applies True Remainder

	Section	Overall	1000m	800m	600m	400m	200m
	Section Times	1:17.36 [8] (0:16.31)	1:01.05 [3] (0:10.80)	0:50.25 [4] (0:11.21)	0:39.04 [4] (0:12.09)	0:26.95 [6] (0:12.84)	0:14.11 [8] (0:14.11)
A	verage Speed [km/h]	55.2	66.3	64.3	60.6	57.1	51.0
	Top Speed [km/h]	71.4	69.4	65.5	63.2	58.8	54.8
<b>A</b>	Avg. Dist. to Rail [m]	1.4	0.7	1.0	2.6	6.5	3.5
Α	vg. Stride Freq. [Hz]	2.5	2.4	2.4	2.4	2.3	2.2
A۱	vg. Stride Length [m]	6.5	7.3	7.3	7.1	6.8	6.3



Report Created: Sun 3 March 2024 14:58 GMT+10

[] Ranking at each section and finish

-:--- No data available at this section

NA No data available



Page 9/9



#### Race 6: NORLIFT OPEN Handicap - 1250m

03 March 2024 - 15:14



Track Rating: Soft 5, Weather: Fine, Rail Position: +2m 1000m-350m; Cutaway Applies True Remainder

Section Field		5				Overall 1:14.36 (0:16.55)	1000m 0:57.81 (0:10.65)	800m 0:47.16 (0:11.26)	600m 0:35.90 (0:11.64)	400m 0:24.26 (0:11.87)	200m 0:12.39 (0:12.39)		Last 600m 0:35.90	
Rank	TAB	Horse/Jockey	Barrier	Top Speed [km/h]	Fastest Section							Margin		Distance Travelled [m]
1	2	BATTLE CRY	2	67.9	0:10.89	1:14.36 [1]	0:57.34 [6]	0:46.32 [6]	0:35.43 [5]	0:24.06 [3]	0:12.39 [1]	1:14.36	0:35.43	
		Ryan Wiggins		Overall	800m	(0:17.02)	(0:11.02)	(0:10.89)	(0:11.37)	(0:11.67)	(0:12.39)			
2	5	INCHING CLOSER	5	68.5	0:10.46	1:14.50 [2]	0:57.76 [3]	0:47.30 [1]	0:36.04 [1]	0:24.40 [1]	0:12.49 [2]	0.84L	0:36.04	-2
		Nathan Thomas		1000m	1000m	(0:16.74)	(0:10.46)	(0:11.26)	(0:11.64)	(0:11.91)	(0:12.49)			
3	1	GO GETABOY	1	66.7	0:10.93	1:14.52 [3]	0:57.73 [4]	0:46.80 [5]	0:35.49 [6]	0:24.07 [5]	0:12.30 [4]	0.97L	0:35.49	-7
		Jason Taylor		Overall	1000m	(0:16.79)	(0:10.93)	(0:11.31)	(0:11.42)	(0:11.77)	(0:12.30)			
4	6	RED LIGHT ROXANNE	6	67.0	0:10.83	1:14.69 [4]	0:57.35 [7]	0:46.52 [7]	0:35.51 [7]	0:24.07 [6]	0:12.29 [7]	1.95L	0:35.51	-4
		Adrian Layt		1000m	1000m	(0:17.34)	(0:10.83)	(0:11.01)	(0:11.44)	(0:11.78)	(0:12.29)			
5	4	LE VIZIR	4	67.3	0:10.87	1:14.70 [5]	0:57.87 [5]	0:47.00 [4]	0:35.81 [4]	0:24.06 [7]	0:12.30 [6]	2.04L	0:35.81	+4
		Miss Jenna		1000m	1000m	(0:16.83)	(0:10.87)	(0:11.19)	(0:11.75)	(0:11.76)	(0:12.30)			
6	7	LOVE ON SUNDAY	7	68.5	0:10.87	1:15.00 [6]	0:58.41 [2]	0:47.54 [3]	0:36.27 [3]	0:24.61 [4]	0:12.61 [5]	3.76L	0:36.27	-2
		Scott Sheargold		Overall	1000m	(0:16.59)	(0:10.87)	(0:11.27)	(0:11.66)	(0:12.00)	(0:12.61)			
7	3	OCEAN EMPEROR	3	66.1	0:10.76	1:15.13 [7]	0:58.58 [1]	0:47.82 [2]	0:36.57 [2]	0:25.00 [2]	0:12.98 [3]	4.53L	0:36.57	-1
		Gabrielle Semmens		1000m	1000m	(0:16.55)	(0:10.76)	(0:11.25)	(0:11.57)	(0:12.02)	(0:12.98)			

Scratched: Modernism (#8)

Report Created: Sun 3 March 2024 15:29 GMT+10 (Note: Timing is based on position data)

[] Ranking at each section and finish No data available at this section

Saddle cloth number

DNT Did not track





# Horse/Jockey Name Final Rank Fastest Section Time (Section) Top Speed [km/h] (Section) Race State Battle Cry 0:10.89 (800m) 67.9 (Overall) Finished



#### Ladbrokes Cannon Park QLD Professional

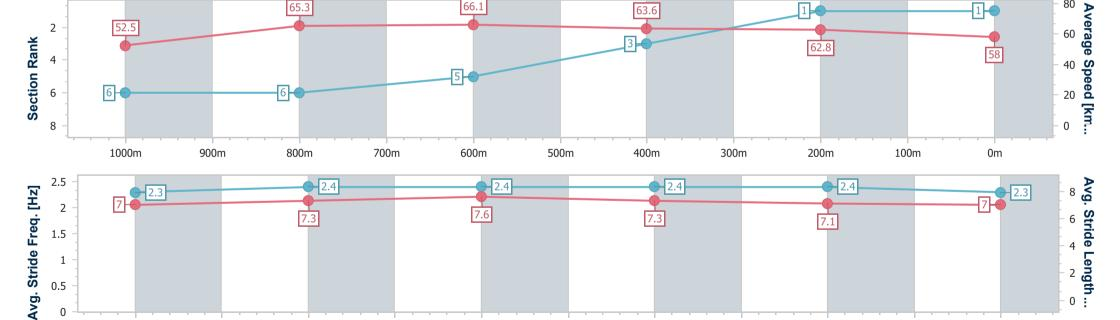
#### Race 6: NORLIFT OPEN Handicap - 1250m



03 March 2024 - 15:14

Track Rating: Soft 5, Weather: Fine, Rail Position: +2m 1000m-350m; Cutaway Applies True Remainder

Section	Overall	1000m	800m	600m	400m	200m			
Section Times	1:14.36 [1] (0:17.02)	0:57.34 [6] (0:11.02)	0:46.32 [6] (0:10.89)	0:35.43 [5] (0:11.37)	0:24.06 [3] (0:11.67)	0:12.39 [1] (0:12.39)			
Average Speed [km/h]	52.5	65.3	66.1	63.6	62.8	58.0			
Top Speed [km/h]	67.9	67.5	67.9	65.1	65.0	60.9			
Avg. Dist. to Rail [m]	3.9	1.2	0.7	0.9	5.4	6.1			
Avg. Stride Freq. [Hz]	2.3	2.4	2.4	2.4	2.4	2.3			
Avg. Stride Length [m]	7.0	7.3	7.6	7.3	7.1	7.0			



500m

400m

300m

200m

Report Created: Sun 3 March 2024 15:29 GMT+10

900m

800m

700m

600m

[] Ranking at each section and finish

-:--- No data available at this section

1000m

NA No data available



0m



# Horse/Jockey Name Inching Closer Final Rank 2 Fastest Section Time (Section) 0:10.46 (1000m) Top Speed [km/h] (Section) 68.5 (1000m) Race State Finished



#### Ladbrokes Cannon Park QLD Professional

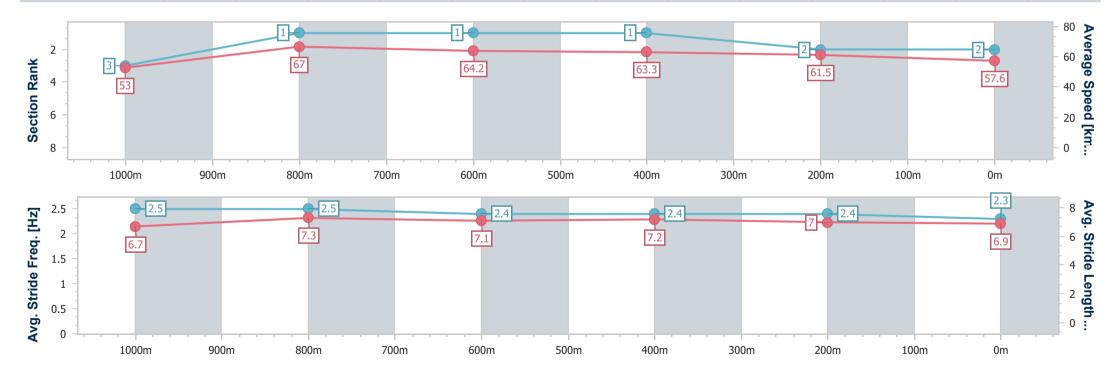
#### Race 6: NORLIFT OPEN Handicap - 1250m



03 March 2024 - 15:14

Track Rating: Soft 5, Weather: Fine, Rail Position: +2m 1000m-350m; Cutaway Applies True Remainder

Section	Overall	1000m	800m	600m	400m	200m
Section Times	1:14.50 [2] (0:16.74)	0:57.76 [3] (0:10.46)	0:47.30 [1] (0:11.26)	0:36.04 [1] (0:11.64)	0:24.40 [1] (0:11.91)	0:12.49 [2] (0:12.49)
Average Speed [km/h]	53.0	67.0	64.2	63.3	61.5	57.6
Top Speed [km/h]	68.2	68.5	65.1	64.0	62.8	60.2
Avg. Dist. to Rail [m]	4.0	3.6	1.0	3.2	5.7	4.0
Avg. Stride Freq. [Hz]	2.5	2.5	2.4	2.4	2.4	2.3
Avg. Stride Length [m]	6.7	7.3	7.1	7.2	7.0	6.9



Report Created: Sun 3 March 2024 15:29 GMT+10

[] Ranking at each section and finish

-:--- No data available at this section





#### Horse/Jockey Name Go Getaboy **Final Rank** 3 **Fastest Section Time (Section)** 0:10.93 (1000m) Top Speed [km/h] (Section) 66.7 (Overall) Race State Finished



#### Ladbrokes Cannon Park QLD Professional

#### Race 6: NORLIFT OPEN Handicap - 1250m

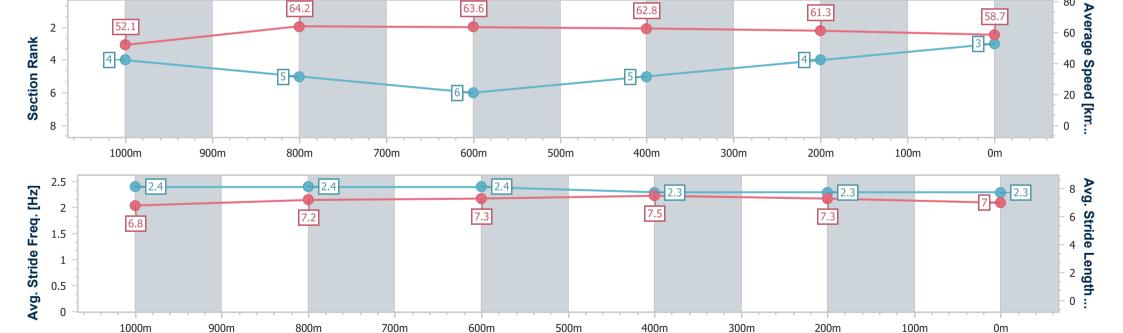


03 March 2024 - 15:14

Track Rating: Soft 5, Weather: Fine, Rail Position: +2m 1000m-350m; Cutaway Applies True Remainder

200m

Section	Overall	1000m	800m	600m	400m	200m
Section Times	1:14.52 [3] (0:16.79)	0:57.73 [4] (0:10.93)	0:46.80 [5] (0:11.31)	0:35.49 [6] (0:11.42)	0:24.07 [5] (0:11.77)	0:12.30 [4] (0:12.30)
Average Speed [km/h]	52.1	64.2	63.6	62.8	61.3	58.7
Top Speed [km/h]	66.7	65.2	64.7	64.5	63.1	60.4
Avg. Dist. to Rail [m]	9.5	3.8	8.0	8.0	1.2	2.4
Avg. Stride Freq. [Hz]	2.4	2.4	2.4	2.3	2.3	2.3
Avg. Stride Length [m]	6.8	7.2	7.3	7.5	7.3	7.0



500m

600m

Report Created: Sun 3 March 2024 15:29 GMT+10

900m

[] Ranking at each section and finish

No data available at this section -0----

1000m

No data available NA





Horse/Jockey Name	Red Light Roxanne
Final Rank	4
Fastest Section Time (Section)	0:10.83 (1000m)
Top Speed [km/h] (Section)	67.0 (1000m)
Race State	Finished



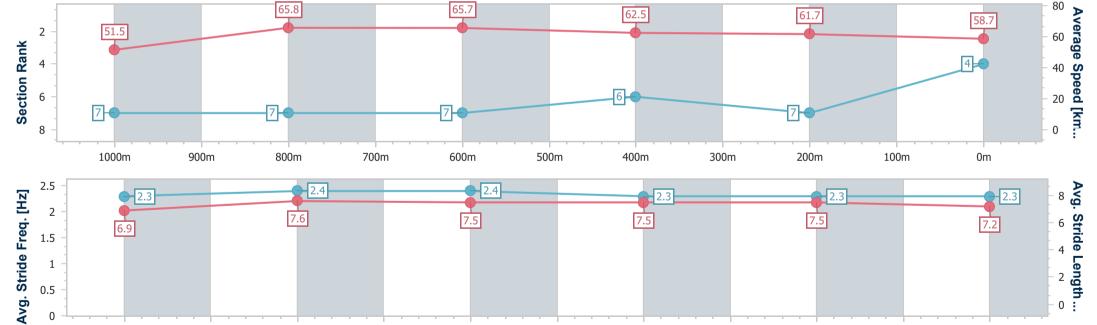
#### Race 6: NORLIFT OPEN Handicap - 1250m



03 March 2024 - 15:14

Track Rating: Soft 5, Weather: Fine, Rail Position: +2m 1000m-350m; Cutaway Applies True Remainder

	:57.35 [7] (0:10.83) 65.8	0:46.52 [7] (0:11.01) 65.7	0:35.51 [7] (0:11.44) 62.5	0:24.07 [6] (0:11.78)	0:12.29 [7] (0:12.29)						
51.5	65.8	65.7	62.5								
			02.0	61.7	58.7						
66.4	67.0	67.0	64.4	62.7	60.1						
3.6	1.1	1.7	1.6	2.0	0.9						
2.3	2.4	2.4	2.3	2.3	2.3						
6.9	7.6	7.5	7.5	7.5	7.2						
	3.6 2.3	3.6 1.1 2.3 2.4	3.6     1.1     1.7       2.3     2.4     2.4	3.6     1.1     1.7     1.6       2.3     2.4     2.4     2.3	3.6     1.1     1.7     1.6     2.0       2.3     2.4     2.4     2.3     2.3	3.6     1.1     1.7     1.6     2.0     0.9       2.3     2.4     2.4     2.3     2.3     2.3	3.6     1.1     1.7     1.6     2.0     0.9       2.3     2.4     2.4     2.3     2.3     2.3	3.6     1.1     1.7     1.6     2.0     0.9       2.3     2.4     2.4     2.3     2.3     2.3	3.6     1.1     1.7     1.6     2.0     0.9       2.3     2.4     2.4     2.3     2.3     2.3	3.6     1.1     1.7     1.6     2.0     0.9       2.3     2.4     2.4     2.3     2.3     2.3	3.6     1.1     1.7     1.6     2.0     0.9       2.3     2.4     2.4     2.3     2.3     2.3



500m

400m

300m

200m

Report Created: Sun 3 March 2024 15:29 GMT+10

900m

800m

700m

600m

[] Ranking at each section and finish

-:--- No data available at this section

1000m

NA No data available



0m



Horse/Jockey Name	Le Vizir
Final Rank	5
Fastest Section Time (Section)	0:10.87 (1000m)
Top Speed [km/h] (Section)	67.3 (1000m)
Race State	Finished



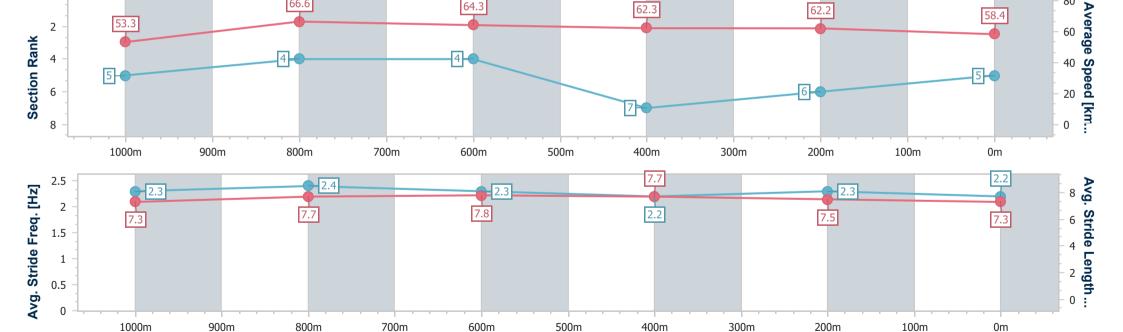
#### Race 6: NORLIFT OPEN Handicap - 1250m



03 March 2024 - 15:14

Track Rating: Soft 5, Weather: Fine, Rail Position: +2m 1000m-350m; Cutaway Applies True Remainder

Section	Overall	1000m	800m	600m	400m	200m			
Section Times	1:14.70 [5] (0:16.83)	0:57.87 [5] (0:10.87)	0:47.00 [4] (0:11.19)	0:35.81 [4] (0:11.75)	0:24.06 [7] (0:11.76)	0:12.30 [6] (0:12.30)			
Average Speed [km/h]	53.3	66.6	64.3	62.3	62.2	58.4			
Top Speed [km/h]	66.4	67.3	66.4	63.5	63.1	61.3			
Avg. Dist. to Rail [m]	2.3	1.9	2.1	2.3	6.4	7.3			
Avg. Stride Freq. [Hz]	2.3	2.4	2.3	2.2	2.3	2.2			
Avg. Stride Length [m]	7.3	7.7	7.8	7.7	7.5	7.3			



Report Created: Sun 3 March 2024 15:29 GMT+10

[] Ranking at each section and finish

-:--- No data available at this section





Horse/Jockey Name	Love On Sunday
Final Rank	6
Fastest Section Time (Section)	0:10.87 (1000m)
Top Speed [km/h] (Section)	68.5 (Overall)
Race State	Finished



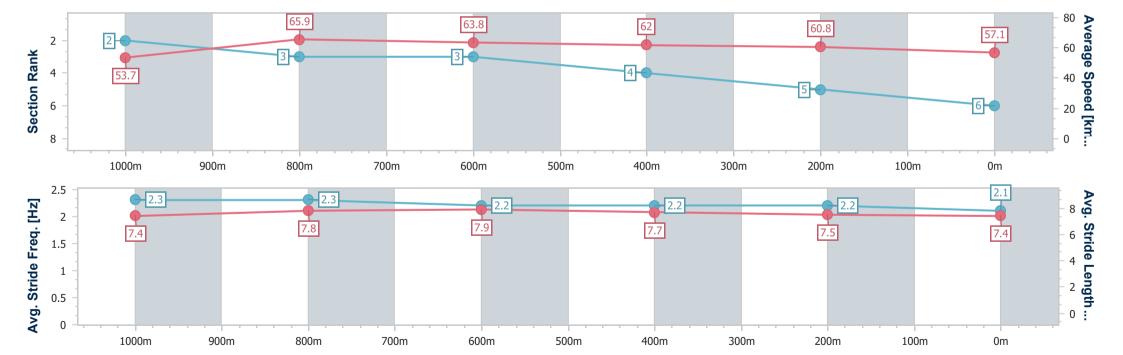
#### Race 6: NORLIFT OPEN Handicap - 1250m



03 March 2024 - 15:14

Track Rating: Soft 5, Weather: Fine, Rail Position: +2m 1000m-350m; Cutaway Applies True Remainder

Section	Overall	1000m	800m	600m	400m	200m			
Section Times	1:15.00 [6] (0:16.59)	0:58.41 [2] (0:10.87)	0:47.54 [3] (0:11.27)	0:36.27 [3] (0:11.66)	0:24.61 [4] (0:12.00)	0:12.61 [5] (0:12.61)			
Average Speed [km/h]	53.7	65.9	63.8	62.0	60.8	57.1			
Top Speed [km/h]	68.5	67.6	65.3	64.0	62.8	59.5			
Avg. Dist. to Rail [m]	3.4	1.5	0.9	1.3	4.0	4.4			
Avg. Stride Freq. [Hz]	2.3	2.3	2.2	2.2	2.2	2.1			
Avg. Stride Length [m]	7.4	7.8	7.9	7.7	7.5	7.4			



Report Created: Sun 3 March 2024 15:29 GMT+10

[] Ranking at each section and finish

-:--- No data available at this section





# Horse/Jockey Name Ocean Emperor Final Rank 7 Fastest Section Time (Section) Top Speed [km/h] (Section) Race State God Section Time (Section) Finished



#### Ladbrokes Cannon Park QLD Professional

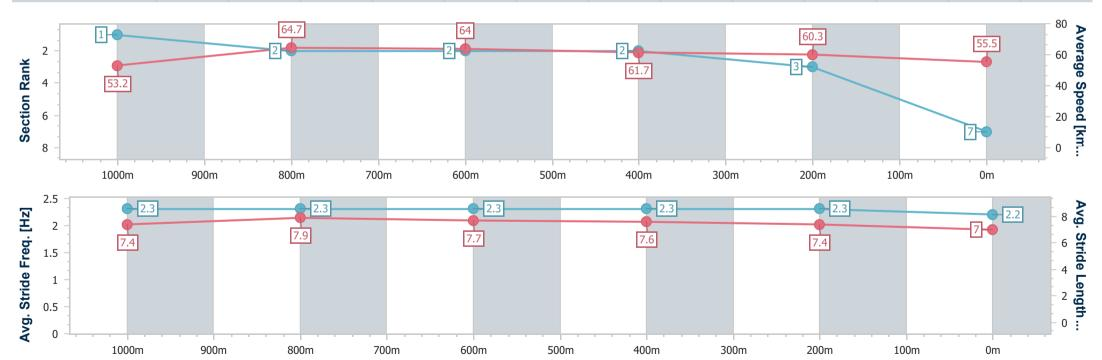
#### Race 6: NORLIFT OPEN Handicap - 1250m



03 March 2024 - 15:14

Track Rating: Soft 5, Weather: Fine, Rail Position: +2m 1000m-350m; Cutaway Applies True Remainder

04!	0	4000	000	000	400	000
Section	Overall	1000m	800m	600m	400m	200m
Section Times	1:15.13 [7] (0:16.55)	0:58.58 [1] (0:10.76)	0:47.82 [2] (0:11.25)	0:36.57 [2] (0:11.57)	0:25.00 [2] (0:12.02)	0:12.98 [3] (0:12.98)
Average Speed [km/h]	53.2	64.7	64.0	61.7	60.3	55.5
Top Speed [km/h]	65.8	66.1	64.9	64.0	62.2	58.6
Avg. Dist. to Rail [m]	6.0	4.5	2.7	2.2	3.0	4.0
Avg. Stride Freq. [Hz]	2.3	2.3	2.3	2.3	2.3	2.2
Avg. Stride Length [m]	7.4	7.9	7.7	7.6	7.4	7.0



Report Created: Sun 3 March 2024 15:29 GMT+10

[] Ranking at each section and finish

-:--- No data available at this section





#### Race 7: MMC HR BENCHMARK 70 Handicap - 950m

03 March 2024 - 15:59



Track Rating: Soft 5, Weather: Fine, Rail Position: +2m 1000m-350m; Cutaway Applies True Remainder

Section Field						Overall 0:55.06 (0:10.61)	800m 0:44.45 (0:10.55)	600m 0:33.90 (0:10.91)	400m 0:22.99 (0:11.13)	200m 0:11.86 (0:11.86)		Last 600m 0:33.90	
Rank	TAB	Horse/Jockey	Barrier	Top Speed [km/h]	Fastest Section						Margin		Distance Travelled [m]
1	10	REGAL CONQUEROR	10	70.0	0:10.55	0:55.06 [1]	0:44.45 [1]	0:33.90 [1]	0:22.86 [2]	0:11.65 [2]	0:55.06	0:33.90	
		Nathan Thomas		800m	800m	(0:10.61)	(0:10.55)	(0:11.04)	(0:11.21)	(0:11.65)			
2	4	ALI'S JAB	4	70.2	0:10.49	0:55.29 [2]	0:44.51 [4]	0:34.02 [4]	0:23.22 [1]	0:12.09 [1]	1.31L	0:34.02	-6
		Gabrielle Semmens		800m	800m	(0:10.78)	(0:10.49)	(0:10.80)	(0:11.13)	(0:12.09)			
3	8	TEN SCHILLING	8	70.0	0:10.39	0:55.38 [3]	0:44.27 [8]	0:33.88 [6]	0:22.94 [6]	0:11.59 [5]	1.86L	0:33.88	-3
		Adam Sewell		800m	800m	(0:11.11)	(0:10.39)	(0:10.94)	(0:11.35)	(0:11.59)			
4	6	PLAGIARIZED	6	69.2	0:10.46	0:55.46 [4]	0:44.59 [5]	0:34.13 [5]	0:23.12 [4]	0:11.81 [3]	2.32L	0:34.13	-2
		Jason Taylor		800m	800m	(0:10.87)	(0:10.46)	(0:11.01)	(0:11.31)	(0:11.81)			
5	7	NEVER CRY	7	69.6	0:10.71	0:55.46 [5]	0:44.44 [7]	0:33.73 [9]	0:22.78 [9]	0:11.53 [8]	2.32L	0:33.73	-2
		Ryan Wiggins		800m	800m	(0:11.02)	(0:10.71)	(0:10.95)	(0:11.25)	(0:11.53)			
6	9	POMADE	9	68.9	0:10.60	0:55.65 [6]	0:44.99 [2]	0:34.39 [3]	0:23.30 [5]	0:11.91 [4]	3.42L	0:34.39	+3
		Nor Yadi		800m	800m	(0:10.66)	(0:10.60)	(0:11.09)	(0:11.39)	(0:11.91)			
7	3	THATFEELSBETTER	3	69.5	0:10.60	0:55.68 [7]	0:44.76 [6]	0:34.16 [7]	0:23.18 [7]	0:11.83 [6]	3.6L	0:34.16	-4
		Lauren Guernier		600m	800m	(0:10.92)	(0:10.60)	(0:10.98)	(0:11.35)	(0:11.83)			
8	2	CALL ME MO	2	70.2	0:10.47	0:55.77 [8]	0:44.60 [9]	0:34.13 [8]	0:23.10 [8]	0:11.71 [9]	4.16L	0:34.13	+1
		Adrian Layt		800m	800m	(0:11.17)	(0:10.47)	(0:11.03)	(0:11.39)	(0:11.71)			
9	5	EYEWITNESS	5	69.9	0:10.44	0:56.66 [9]	0:45.92 [3]	0:35.48 [2]	0:24.34 [3]	0:12.75 [7]	9.37L	0:35.48	+0
		Scott Sheargold		800m	800m	(0:10.74)	(0:10.44)	(0:11.14)	(0:11.59)	(0:12.75)			

Scratched: King Jester (#1)

NA

Report Created: Sun 3 March 2024 16:12 GMT+10 (Note: Timing is based on position data)

[] Ranking at each section and finish .:-..- No data available at this section

No data available at this

No data available

SCN Saddle cloth number
DNF Did not finish
DNT Did not track





Horse/Jockey Name	Regal Conqueror
Final Rank	1
Fastest Section Time (Section)	0:10.55 (800m)
Top Speed [km/h] (Section)	70.0 (800m)
Race State	Finished



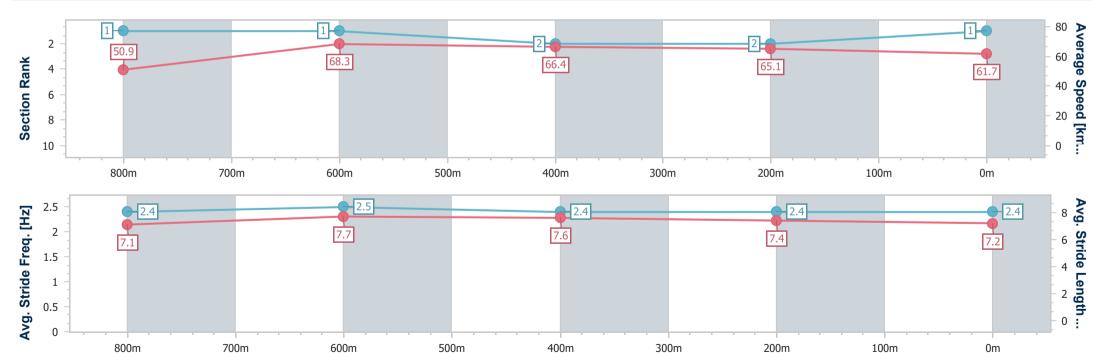
#### Race 7: MMC HR BENCHMARK 70 Handicap - 950m



03 March 2024 - 15:59

Track Rating: Soft 5, Weather: Fine, Rail Position: +2m 1000m-350m; Cutaway Applies True Remainder

Section	Overall	800m	600m	400m	200m
Section Times	0:55.06 [1] (0:10.61)	0:44.45 [1] (0:10.55)	0:33.90 [1] (0:11.04)	0:22.86 [2] (0:11.21)	0:11.65 [2] (0:11.65)
Average Speed [km/h]	50.9	68.3	66.4	65.1	61.7
Top Speed [km/h]	67.8	70.0	68.4	66.0	65.6
Avg. Dist. to Rail [m]	2.2	0.6	2.8	3.9	2.0
Avg. Stride Freq. [Hz]	2.4	2.5	2.4	2.4	2.4
Avg. Stride Length [m]	7.1	7.7	7.6	7.4	7.2



Report Created: Sun 3 March 2024 16:12 GMT+10

[] Ranking at each section and finish

-:--- No data available at this section

NA No data available



Page 2/10



Horse/Jockey Name	Ali's Jab
Final Rank	2
Fastest Section Time (Section)	0:10.49 (800m)
Top Speed [km/h] (Section)	70.2 (800m)
Race State	Finished

600m



#### Ladbrokes Cannon Park QLD Professional

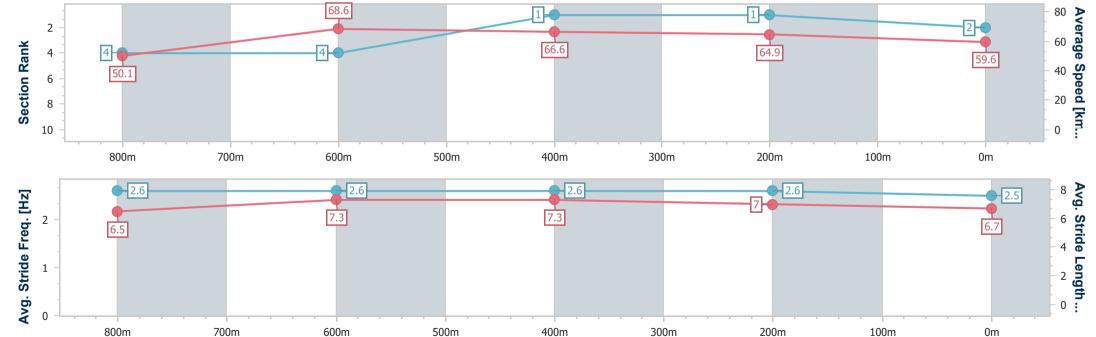
#### Race 7: MMC HR BENCHMARK 70 Handicap - 950m



03 March 2024 - 15:59

Track Rating: Soft 5, Weather: Fine, Rail Position: +2m 1000m-350m; Cutaway Applies True Remainder

Section	Overall	800m	600m	400m	200m
Section Times	0:55.29 [2] (0:10.78)	0:44.51 [4] (0:10.49)	0:34.02 [4] (0:10.80)	0:23.22 [1] (0:11.13)	0:12.09 [1] (0:12.09)
Average Speed [km/h]	50.1	68.6	66.6	64.9	59.6
Top Speed [km/h]	68.4	70.2	69.0	66.0	64.6
Avg. Dist. to Rail [m]	4.0	0.9	0.6	4.2	3.7
Avg. Stride Freq. [Hz]	2.6	2.6	2.6	2.6	2.5
Avg. Stride Length [m]	6.5	7.3	7.3	7.0	6.7



Report Created: Sun 3 March 2024 16:12 GMT+10

Ranking at each section and finish []

No data available at this section -0----

No data available NA



0m

Page 3/10



Horse/Jockey Name	Ten Schilling
Final Rank	3
Fastest Section Time (Section)	0:10.39 (800m)
Top Speed [km/h] (Section)	70.0 (800m)
Race State	Finished



#### Race 7: MMC HR BENCHMARK 70 Handicap - 950m



03 March 2024 - 15:59

Track Rating: Soft 5, Weather: Fine, Rail Position: +2m 1000m-350m; Cutaway Applies True Remainder

Section	Overall	800m	600m	400m	200m							
Section Times	0:55.38 [3] (0:11.11)	0:44.27 [8] (0:10.39)	0:33.88 [6] (0:10.94)	0:22.94 [6] (0:11.35)	0:11.59 [5] (0:11.59)							
Average Speed [km/h]	48.7	69.1	66.1	64.1	62.2							
Top Speed [km/h]	68.0	70.0	68.8	66.7	66.4							
Avg. Dist. to Rail [m]	3.0	1.3	1.2	5.4	6.1							
Avg. Stride Freq. [Hz]	2.3	2.3	2.2	2.2	2.2							
Avg. Stride Length [m]	7.1	8.4	8.2	8.1	7.8							
8 - 4 - 4 - 4 - 4 - 4 - 4 - 4 - 4 - 4 -			6			6			5		3	- 80 - 60 - 40 - 20
800m	70	00m	600m	50	00m	400m	30	00m	200m	100m	0m	
2.5 2.3 2.3 2.3 2.3 2.3 2.3 2.3 2.3			8.4	]		8.2			8.1		7.8	9 <b>4 6 6 6 6 7 6 7 6 7 6 7 6 7 6 1 6 1 6 1 1 1 1 1 1 1 1 1 1</b>

400m

300m

200m

Report Created: Sun 3 March 2024 16:12 GMT+10

700m

600m

500m

[] Ranking at each section and finish

-:--- No data available at this section

800m

NA No data available



0m



Horse/Jockey Name	Plagiarized
Final Rank	4
Fastest Section Time (Section)	0:10.46 (800m)
Top Speed [km/h] (Section)	69.2 (800m)
Race State	Finished



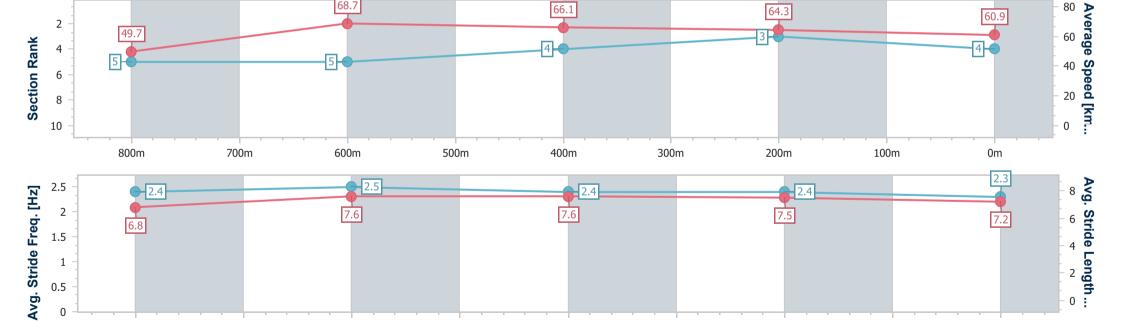
#### Race 7: MMC HR BENCHMARK 70 Handicap - 950m



03 March 2024 - 15:59

Track Rating: Soft 5, Weather: Fine, Rail Position: +2m 1000m-350m; Cutaway Applies True Remainder

Section	Overall	800m	600m	400m	200m				
Section Times	0:55.46 [4] (0:10.87)	0:44.59 [5] (0:10.46)	0:34.13 [5] (0:11.01)	0:23.12 [4] (0:11.31)	0:11.81 [3] (0:11.81)				
Average Speed [km/h]	49.7	68.7	66.1	64.3	60.9				
Top Speed [km/h]	67.6	69.2	68.8	65.4	63.4				
Avg. Dist. to Rail [m]	2.1	1.5	1.5	4.4	4.6				
Avg. Stride Freq. [Hz]	2.4	2.5	2.4	2.4	2.3				
Avg. Stride Length [m]	6.8	7.6	7.6	7.5	7.2				



400m

300m

200m

Report Created: Sun 3 March 2024 16:12 GMT+10

700m

600m

500m

[] Ranking at each section and finish

-:--- No data available at this section

800m

NA No data available



0m



Horse/Jockey Name	Never Cry
Final Rank	5
Fastest Section Time (Section)	0:10.71 (800m)
Top Speed [km/h] (Section)	69.6 (800m)
Race State	Finished



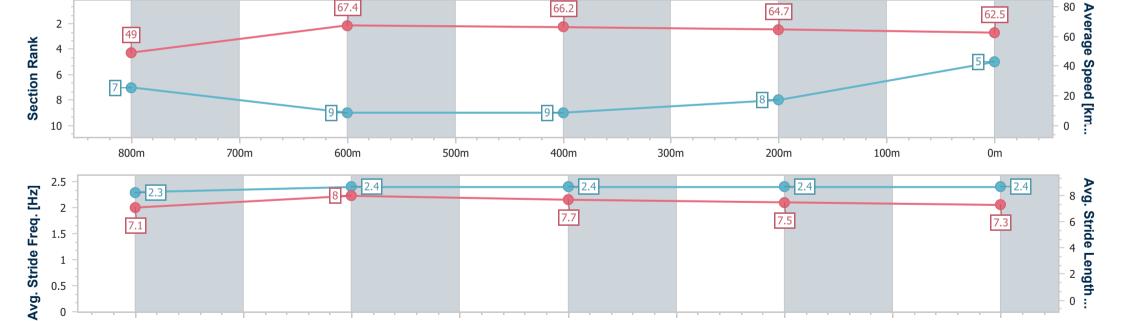
#### Race 7: MMC HR BENCHMARK 70 Handicap - 950m



03 March 2024 - 15:59

Track Rating: Soft 5, Weather: Fine, Rail Position: +2m 1000m-350m; Cutaway Applies True Remainder

Section	Overall	800m	600m	400m	200m
Section Times	0:55.46 [5] (0:11.02)	0:44.44 [7] (0:10.71)	0:33.73 [9] (0:10.95)	0:22.78 [9] (0:11.25)	0:11.53 [8] (0:11.53)
Average Speed [km/h]	49.0	67.4	66.2	64.7	62.5
Top Speed [km/h]	65.5	69.6	69.4	65.9	64.7
Avg. Dist. to Rail [m]	1.7	0.2	1.3	3.5	2.3
Avg. Stride Freq. [Hz]	2.3	2.4	2.4	2.4	2.4
Avg. Stride Length [m]	7.1	8.0	7.7	7.5	7.3



400m

300m

200m

Report Created: Sun 3 March 2024 16:12 GMT+10

700m

600m

500m

Ranking at each section and finish []

800m

No data available at this section No data available NA

-:----



0m



Horse/Jockey Name	Pomade
Final Rank	6
Fastest Section Time (Section)	0:10.60 (800m)
Top Speed [km/h] (Section)	68.9 (800m)
Race State	Finished



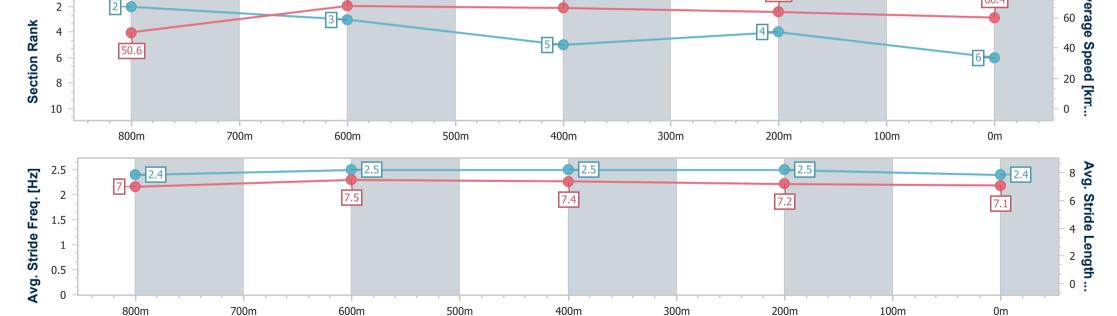
#### Race 7: MMC HR BENCHMARK 70 Handicap - 950m



03 March 2024 - 15:59

Track Rating: Soft 5, Weather: Fine, Rail Position: +2m 1000m-350m; Cutaway Applies True Remainder

Top Speed [km/h] 67.2 68.9 68.5 65.9 63.3  vg. Dist. to Rail [m] 8.2 5.0 4.3 6.4 5.1  vg. Stride Freq. [Hz] 2.4 2.5 2.5 2.5 2.4	Section Times       0:55.65 [6] (0:10.66)       0:44.99 [2] (0:11.09)       0:34.39 [3] (0:11.91 [4] (0:11.91)         Average Speed [km/h]       50.6       68.1       66.8       64.1       60.4         Top Speed [km/h]       67.2       68.9       68.5       65.9       63.3         Avg. Dist. to Rail [m]       8.2       5.0       4.3       6.4       5.1         Avg. Stride Freq. [Hz]       2.4       2.5       2.5       2.5       2.4										
(0:10.66) (0:10.60) (0:11.09) (0:11.39) (0:11.91)  rerage Speed [km/h] 50.6 68.1 66.8 64.1 60.4  Top Speed [km/h] 67.2 68.9 68.5 65.9 63.3  vg. Dist. to Rail [m] 8.2 5.0 4.3 6.4 5.1  vg. Stride Freq. [Hz] 2.4 2.5 2.5 2.5 2.4	(0:10.66) (0:10.60) (0:11.09) (0:11.91)  Average Speed [km/h] 50.6 68.1 66.8 64.1 60.4  Top Speed [km/h] 67.2 68.9 68.5 65.9 63.3  Avg. Dist. to Rail [m] 8.2 5.0 4.3 6.4 5.1  Avg. Stride Freq. [Hz] 2.4 2.5 2.5 2.5 2.4  Avg. Stride Length [m] 7.0 7.5 7.4 7.2 7.1	Section	Overall	800m	600m	400m	200m				
Top Speed [km/h] 67.2 68.9 68.5 65.9 63.3  vg. Dist. to Rail [m] 8.2 5.0 4.3 6.4 5.1  vg. Stride Freq. [Hz] 2.4 2.5 2.5 2.5 2.4	Top Speed [km/h]       67.2       68.9       68.5       65.9       63.3         Avg. Dist. to Rail [m]       8.2       5.0       4.3       6.4       5.1         Avg. Stride Freq. [Hz]       2.4       2.5       2.5       2.5       2.4         Avg. Stride Length [m]       7.0       7.5       7.4       7.2       7.1	Section Times									
vg. Dist. to Rail [m] 8.2 5.0 4.3 6.4 5.1 vg. Stride Freq. [Hz] 2.4 2.5 2.5 2.5 2.4	Avg. Dist. to Rail [m]       8.2       5.0       4.3       6.4       5.1         Avg. Stride Freq. [Hz]       2.4       2.5       2.5       2.5       2.4         Avg. Stride Length [m]       7.0       7.5       7.4       7.2       7.1	Average Speed [km/h]	50.6	68.1	66.8	64.1	60.4				
vg. Stride Freq. [Hz] 2.4 2.5 2.5 2.5 2.4	Avg. Stride Freq. [Hz]       2.4       2.5       2.5       2.4         Avg. Stride Length [m]       7.0       7.5       7.4       7.2       7.1	Top Speed [km/h]	67.2	68.9	68.5	65.9	63.3				
	Avg. Stride Length [m] 7.0 7.5 7.4 7.2 7.1	Avg. Dist. to Rail [m]	8.2	5.0	4.3	6.4	5.1				
		Avg. Stride Freq. [Hz]	2.4	2.5	2.5	2.5	2.4				
g. Stride Length [m] 7.0 7.5 7.4 7.2 7.1		Avg. Stride Length [m]	7.0	7.5	7.4	7.2	7.1				



Report Created: Sun 3 March 2024 16:12 GMT+10

Ranking at each section and finish []

No data available at this section -:----

No data available NA



0m

Page 7/10



Horse/Jockey Name	Thatfeelsbetter
Final Rank	7
Fastest Section Time (Section)	0:10.60 (800m)
Top Speed [km/h] (Section)	69.5 (600m)
Race State	Finished



#### Race 7: MMC HR BENCHMARK 70 Handicap - 950m



03 March 2024 - 15:59

Track Rating: Soft 5, Weather: Fine, Rail Position: +2m 1000m-350m; Cutaway Applies True Remainder

Section Section Times	Overall 0:55.68 [7] (0:10.92)	800m 0:44.76 [6] (0:10.60)	600m 0:34.16 [7] (0:10.98)	400m 0:23.18 [7] (0:11.35)	200m 0:11.83 [6] (0:11.83)						
Average Speed [km/h]	49.7	67.8	65.5	64.1	60.9						
Top Speed [km/h]	68.3	69.4	69.5	65.0	64.3						
Avg. Dist. to Rail [m]	1.5	2.2	1.7	2.5	1.7						
Avg. Stride Freq. [Hz]	2.3	2.3	2.3	2.3	2.2						
Avg. Stride Length [m]	7.1	8.2	8.1	7.7	7.5						
2 - 4 - 49.7 - 49.7 - 6 - 6 - 6 - 6 - 6 - 6 - 6 - 6 - 6 -			7			7		64.1		7	80 Average Speed [km
2.5 2.5 1.5 - 7.1 2.3 7.1		00m	600m		00m	400m	0m	200m	100m	0m 2.2 7.5	Avg. Stride Length

400m

300m

200m

Report Created: Sun 3 March 2024 16:12 GMT+10

700m

600m

500m

[] Ranking at each section and finish

-:--- No data available at this section

800m

NA No data available



0m

Page 8/10



Horse/Jockey Name	Call Me Mo
Final Rank	8
Fastest Section Time (Section)	0:10.47 (800m)
Top Speed [km/h] (Section)	70.2 (800m)
Race State	Finished



#### Race 7: MMC HR BENCHMARK 70 Handicap - 950m



03 March 2024 - 15:59

Track Rating: Soft 5, Weather: Fine, Rail Position: +2m 1000m-350m; Cutaway Applies True Remainder

Section	Overall	800m	600m	400m	200m							
Section Times	0:55.77 [8] (0:11.17)	0:44.60 [9] (0:10.47)	0:34.13 [8] (0:11.03)	0:23.10 [8] (0:11.39)	0:11.71 [9] (0:11.71)							
Average Speed [km/h]	48.4	68.9	66.6	64.2	61.4							
Top Speed [km/h]	67.3	70.2	70.1	64.8	64.8							
Avg. Dist. to Rail [m]	4.5	0.5	3.3	5.2	5.6							
Avg. Stride Freq. [Hz]	2.3	2.4	2.4	2.3	2.2							
Avg. Stride Length [m]	7.1	8.1	7.9	7.8	7.7							
2 - 48.4 4 - 4 - 4 - 4 - 4 - 4 - 4 - 4 - 4 - 4			8			8			9		8	- 80 - 60 - 40 - 20
800m	70	00m	600m	50	00m	400m	30	00m	200m	100m	0m	
2.5 2 1.5 1.5	3		8.1			7.9			7.8		7.7	- 8 <b>u</b> - 6

400m

300m

200m

Report Created: Sun 3 March 2024 16:12 GMT+10

700m

600m

500m

[] Ranking at each section and finish

-:--- No data available at this section

800m

NA No data available



0m



Horse/Jockey Name	Eyewitness
Final Rank	9
Fastest Section Time (Section)	0:10.44 (800m)
Top Speed [km/h] (Section)	69.9 (800m)
Race State	Finished



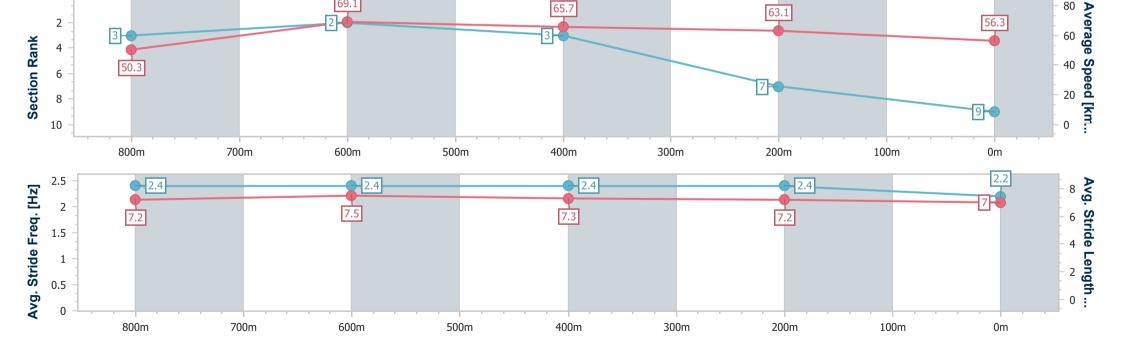
#### Race 7: MMC HR BENCHMARK 70 Handicap - 950m



03 March 2024 - 15:59

Track Rating: Soft 5, Weather: Fine, Rail Position: +2m 1000m-350m; Cutaway Applies True Remainder

Section	Overall	800m	600m	400m	200m				
Section Times	0:56.66 [9] (0:10.74)	0:45.92 [3] (0:10.44)	0:35.48 [2] (0:11.14)	0:24.34 [3] (0:11.59)	0:12.75 [7] (0:12.75)				
Average Speed [km/h]	50.3	69.1	65.7	63.1	56.3				
Top Speed [km/h]	69.6	69.9	68.7	64.3	61.2				
Avg. Dist. to Rail [m]	6.2	4.0	2.8	5.5	4.9				
Avg. Stride Freq. [Hz]	2.4	2.4	2.4	2.4	2.2				
Avg. Stride Length [m]	7.2	7.5	7.3	7.2	7.0				



Report Created: Sun 3 March 2024 16:12 GMT+10

[] Ranking at each section and finish

-:--- No data available at this section

NA No data available



Page 10/10



### Ladbrokes Cannon Park QLD Professional Race 8: BILL ANDERSON CONSTRUCTIONS RATINGS BAND 0 - 55 Handicap - 950m

03 March 2024 - 16:40



Track Rating: Soft 5, Weather: Fine, Rail Position: +2m 1000m-350m; Cutaway Applies True Remainder

Section Field		s				Overall 0:54.92 (0:10.23)	800m 0:44.69 (0:10.30)	600m 0:34.39 (0:10.78)	400m 0:23.61 (0:11.41)	200m 0:12.20 (0:12.20)		Last 600m 0:34.39	
Rank	TAE	3 Horse/Jockey	Barrier	Top Speed [km/h]	Fastest Section						Margin		Distance Travelled [m]
1	1	FODOR	1	71.8	0:10.17	0:54.92 [1]	0:44.56 [2]	0:34.39 [1]	0:23.61 [1]	0:12.20 [1]	0:54.92	0:34.39	
		Ryan Wiggins		800m	800m	(0:10.36)	(0:10.17)	(0:10.78)	(0:11.41)	(0:12.20)			
2	7	SONIC LIGHT	7	69.7	0:10.44	0:55.55 [2]	0:45.11 [3]	0:34.55 [5]	0:23.78 [3]	0:12.24 [3]	3.7L	0:34.55	-3
		Adam Sewell		600m	Overall	(0:10.44)	(0:10.56)	(0:10.77)	(0:11.54)	(0:12.24)			
3	4	DUYFKEN	4	69.1	0:10.52	0:55.55 [3]	0:45.03 [5]	0:34.37 [6]	0:23.41 [6]	0:12.13 [4]	3.74L	0:34.37	+0
		Tessa Townsend		600m	Overall	(0:10.52)	(0:10.66)	(0:10.96)	(0:11.28)	(0:12.13)			
4	2	BORLOTTI BEANS	2	70.0	0:10.48	0:55.82 [4]	0:45.03 [9]	0:34.55 [8]	0:23.53 [8]	0:11.95 [6]	5.32L	0:34.55	+2
		Masayuki Abe		800m	800m	(0:10.79)	(0:10.48)	(0:11.02)	(0:11.58)	(0:11.95)			
5	6	MAKANUI	6	70.1	0:10.41	0:56.02 [5]	0:45.50 [6]	0:35.09 [3]	0:23.99 [4]	0:12.37 [5]	6.49L	0:35.09	+3
		Adam Spinks		800m	800m	(0:10.52)	(0:10.41)	(0:11.10)	(0:11.62)	(0:12.37)			
6	9	MADONNACAN'TSING	9	68.7	0:10.61	0:56.08 [6]	0:45.47 [7]	0:34.74 [9]	0:23.81 [7]	0:12.13 [8]	6.85L	0:34.74	-2
		Gabrielle Semmens		600m	Overall	(0:10.61)	(0:10.73)	(0:10.93)	(0:11.68)	(0:12.13)			
7	3	JAWGO	3	71.6	0:10.23	0:56.15 [7]	0:45.92 [1]	0:35.51 [2]	0:24.77 [2]	0:13.15 [2]	7.25L	0:35.51	-3
		Jenna Edwards		800m	Overall	(0:10.23)	(0:10.41)	(0:10.74)	(0:11.62)	(0:13.15)			
8	10	MAGGIE'S ME NAME	10	71.1	0:10.49	0:56.46 [8]	0:45.96 [4]	0:35.47 [4]	0:24.35 [5]	0:12.54 [7]	9.08L	0:35.47	+3
		Scott Sheargold		800m	800m	(0:10.50)	(0:10.49)	(0:11.12)	(0:11.81)	(0:12.54)			
9	5	AUGUSTA REVOLUTION	5	70.3	0:10.48	0:56.74 [9]	0:45.99 [8]	0:35.51 [7]	0:24.18 [9]	0:12.43 [9]	10.72L	0:35.51	+5
		Rebecca Wilson		800m	800m	(0:10.75)	(0:10.48)	(0:11.33)	(0:11.75)	(0:12.43)			

Scratched: Boovey (#13), Headlander (#12), Simply Beans (#8), Power Puff (#11), Risk In Rome (#14)

Report Created: Sun 3 March 2024 17:05 GMT+10 (Note: Timing is based on position data)

[] Ranking at each section and finish .:-..- No data available at this section

No data available

NA

SCN Saddle cloth number
DNF Did not finish
DNT Did not track





Horse/Jockey Name	Fodor
Final Rank	1
Fastest Section Time (Section)	0:10.17 (800m)
Top Speed [km/h] (Section)	71.8 (800m)
Race State	Finished

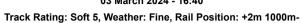


Race 8: BILL ANDERSON CONSTRUCTIONS RATINGS BAND 0

- 55 Handicap - 950m

03 March 2024 - 16:40

350m; Cutaway Applies True Remainder





								ooom, oataw	ay Applies True r	(emainder		
Section	Overall	800m	600m	400m	200m							
Section Times	0:54.92 [1] (0:10.36)	0:44.56 [2] (0:10.17)	0:34.39 [1] (0:10.78)	0:23.61 [1] (0:11.41)	0:12.20 [1] (0:12.20)							
Average Speed [km/h]	52.0	71.0	68.3	63.6	59.3							
Top Speed [km/h]	70.7	71.8	69.7	65.9	62.5							
Avg. Dist. to Rail [m]	9.2	5.4	4.2	2.4	1.6							
Avg. Stride Freq. [Hz]	2.6	2.6	2.6	2.5	2.3							
vg. Stride Length [m]	7.3	7.5	7.4	7.1	7.0							
3 - 6 - 52 9 - 12 - 15 - 800m	70	00m	71 600m	50	00m	68.3 400m	300m	1 63.6 200m	100	)m	59.3 0m	- 80 G
2 - 7.3			7.5			7.4		7.1			2.3	- 6 OFFICE - 2 OFFICE - 0 :::
800m	700	0m	600m	50	)0m	400m	300m	200m	10	)0m	0m	

Report Created: Sun 3 March 2024 17:05 GMT+10

[] Ranking at each section and finish

-:--- No data available at this section

NA No data available



Page 2/10



Horse/Jockey Name	Sonic Light
Final Rank	2
Fastest Section Time (Section)	0:10.44 (Overall)
Top Speed [km/h] (Section)	69.7 (600m)
Race State	Finished



Race 8: BILL ANDERSON CONSTRUCTIONS RATINGS BAND 0

- 55 Handicap - 950m

03 March 2024 - 16:40



Track Rating: Soft 5, Weather: Fine, Rail Position: +2m 1000m-350m; Cutaway Applies True Remainder

Section	Overall	800m	600m	400m	200m								
Section Times	0:55.55 [2] (0:10.44)	0:45.11 [3] (0:10.56)	0:34.55 [5] (0:10.77)	0:23.78 [3] (0:11.54)	0:12.24 [3] (0:12.24)								
Average Speed [km/h]	51.6	68.3	67.4	63.1	58.8								
Top Speed [km/h]	69.3	69.7	69.7	66.4	61.2								
Avg. Dist. to Rail [m]	3.3	0.6	0.9	3.6	1.7								
Avg. Stride Freq. [Hz]	2.5	2.5	2.5	2.4	2.3								
Avg. Stride Length [m]	7.4	7.7	7.6	7.2	7.0								
0 3 - 3 - 3 - 3 - 3 - 3 - 3 - 3 - 3 - 3	70	00m	68.3 600m	50	00m	67.4 3	30	0m	63.1 200m	10	00m	2 58.8	80 Average Speed [km
2.5 <b>Stride Fred:</b> 2.5 7.4 2.5			7.7			7.6			7.2			2.3	Avg. Stride Length

400m

300m

200m

Report Created: Sun 3 March 2024 17:05 GMT+10

700m

600m

500m

[] Ranking at each section and finish

-:--- No data available at this section

800m

NA No data available



0m

Page 3/10



Horse/Jockey Name	Duyfken
Final Rank	3
Fastest Section Time (Section)	0:10.52 (Overall)
Top Speed [km/h] (Section)	69.1 (600m)
Race State	Finished



Race 8: BILL ANDERSON CONSTRUCTIONS RATINGS BAND 0

- 55 Handicap - 950m

03 March 2024 - 16:40



Track Rating: Soft 5, Weather: Fine, Rail Position: +2m 1000m-350m; Cutaway Applies True Remainder

Section	Overall	800m	600m	400m	200m						
Section Times	0:55.55 [3] (0:10.52)	0:45.03 [5] (0:10.66)	0:34.37 [6] (0:10.96)	0:23.41 [6] (0:11.28)	0:12.13 [4] (0:12.13)						
Average Speed [km/h]	51.5	67.4	66.9	65.0	59.4						
Top Speed [km/h]	68.7	68.7	69.1	66.2	62.2						
Avg. Dist. to Rail [m]	2.2	1.4	2.7	6.0	4.8						
Avg. Stride Freq. [Hz]	2.4	2.4	2.4	2.4	2.3						
Avg. Stride Length [m]	7.5	7.6	7.6	7.5	7.1						
Section Rank 3 - 51.5 9 - 12 - 51.5			67.4			66.9		4		 59.4	80 Average Speed [km
800m  2.5  Lagrange Prince Pri	-	00m	600m		00m	400m 2.4 7.6	00m	200m 2.4 7.5	100m	0m 2.3 7.1	Avg. Stride Length

400m

300m

200m

Report Created: Sun 3 March 2024 17:05 GMT+10

700m

600m

500m

[] Ranking at each section and finish

-:--- No data available at this section

800m

NA No data available



0m

Page 4/10



Horse/Jockey Name	Borlotti Beans
Final Rank	4
Fastest Section Time (Section)	0:10.48 (800m)
Top Speed [km/h] (Section)	70.0 (800m)
Race State	Finished



Race 8: BILL ANDERSON CONSTRUCTIONS RATINGS BAND 0

- 55 Handicap - 950m

03 March 2024 - 16:40



Track Rating: Soft 5, Weather: Fine, Rail Position: +2m 1000m-350m; Cutaway Applies True Remainder

200m

300m

Sectio		Overall	800m	600m	400m	200m							
Section Ti		0:55.82 [4]	0:45.03 [9]	0:34.55 [8]	0:23.53 [8]	0:11.95 [6]							
Section 11	iiies	(0:10.79)	(0:10.48)	(0:11.02)	(0:11.58)	(0:11.95)							
Average Spee	ed [km/h]	50.1	68.8	66.7	63.6	60.2							
Top Speed	[km/h]	67.8	70.0	69.5	64.3	62.0							
Avg. Dist. to	Rail [m]	4.0	1.9	3.5	7.6	6.5							
Avg. Stride Fi	req. [Hz]	2.4	2.4	2.4	2.3	2.2							
Avg. Stride Le	ength [m]	7.5	8.1	7.9	7.7	7.5							
Section Rank  3 -	50.1			68.8			8			63.6		4	Average Speed [km
	800m	70	00m	600m	50	00m	400m	300	0m	200m	100m	0m	
Avg. Stride Freq. [Hz]  2.5  1.5  0.5  0.5	7.5			8.1			7.9			7.7		7.5	Avg. Stride Length

400m

Report Created: Sun 3 March 2024 17:05 GMT+10

700m

600m

500m

[] Ranking at each section and finish

-:--- No data available at this section

800m

NA No data available



0m

Page 5/10



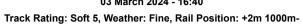
Horse/Jockey Name	Makanui
Final Rank	5
Fastest Section Time (Section)	0:10.41 (800m)
Top Speed [km/h] (Section)	70.1 (800m)
Race State	Finished



Race 8: BILL ANDERSON CONSTRUCTIONS RATINGS BAND 0

- 55 Handicap - 950m

03 March 2024 - 16:40





Naoc	State		riiisiieu					Hack Nau	350m; Cutawa	y Applies True	Remainder	1000111-	
Section	Overall	800m	600m	400m	200m								
Section Times	0:56.02 [5] (0:10.52)	0:45.50 [6] (0:10.41)	0:35.09 [3] (0:11.10)	0:23.99 [4] (0:11.62)	0:12.37 [5] (0:12.37)								
Average Speed [km/h]	51.1	69.4	66.8	63.2	58.2								
Top Speed [km/h]	69.2	70.1	68.9	64.8	60.9								
Avg. Dist. to Rail [m]	10.0	5.1	4.9	6.9	5.4								
Avg. Stride Freq. [Hz]	2.5	2.5	2.4	2.4	2.2								
vg. Stride Length [m]	7.3	7.8	7.6	7.4	7.2								
6 - 6 - 9 - 12 - 15 - 800m	70	00m	600m	50	00m	400m	300	m	200m	10	00m	0m	- 80 - 60 - 40 - 20
2.5 - 2.5 2 - 7.3 1.5 - 1 - 0.5 - 0			7.8			7.6			7.4			7.2	- 8 - 6 - 4 - 2
0	7	'00m	600m	5	00m	400m	30	0m	200m		100m	0m	

Report Created: Sun 3 March 2024 17:05 GMT+10

[] Ranking at each section and finish

No data available at this section

NA No data available



Page 6/10



Horse/Jockey Name	Madonnacan'tsing
Final Rank	6
Fastest Section Time (Section)	0:10.61 (Overall)
Top Speed [km/h] (Section)	68.7 (600m)
Race State	Finished



Race 8: BILL ANDERSON CONSTRUCTIONS RATINGS BAND 0

- 55 Handicap - 950m

03 March 2024 - 16:40







Report Created: Sun 3 March 2024 17:05 GMT+10

[] Ranking at each section and finish

-:--.- No data available at this section

NA No data available



Page 7/10



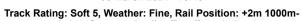
Horse/Jockey Name	Jawgo
Final Rank	7
Fastest Section Time (Section)	0:10.23 (Overall)
Top Speed [km/h] (Section)	71.6 (800m)
Page State	Einiched



Race 8: BILL ANDERSON CONSTRUCTIONS RATINGS BAND 0

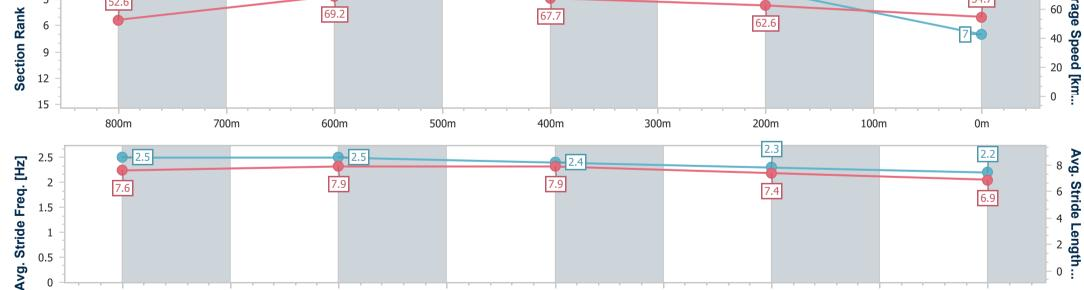
- 55 Handicap - 950m

03 March 2024 - 16:40





								350m; Cutawa	ay Applies True	Remainder		
Section	Overall	800m	600m	400m	200m							
Section Times	0:56.15 [7] (0:10.23)	0:45.92 [1] (0:10.41)	0:35.51 [2] (0:10.74)	0:24.77 [2] (0:11.62)	0:13.15 [2] (0:13.15)							
Average Speed [km/h]	52.6	69.2	67.7	62.6	54.7							
Top Speed [km/h]	69.8	71.6	70.8	65.2	59.6							
Avg. Dist. to Rail [m]	4.7	1.1	1.6	2.7	0.2							
Avg. Stride Freq. [Hz]	2.5	2.5	2.4	2.3	2.2							
Avg. Stride Length [m]	7.6	7.9	7.9	7.4	6.9							
0 - 1 - 52.6 - 52.6			69.2			67.7		62.6			54.7	- 80 <b>Average Sp</b>



400m

300m

200m

Report Created: Sun 3 March 2024 17:05 GMT+10

700m

600m

500m

[] Ranking at each section and finish

-:--- No data available at this section

800m

NA No data available



0m

Page 8/10



Horse/Jockey Name	Maggie's Me Name
Final Rank	8
Fastest Section Time (Section)	0:10.49 (800m)
Top Speed [km/h] (Section)	71.1 (800m)
Race State	Finished



Race 8: BILL ANDERSON CONSTRUCTIONS RATINGS BAND 0

- 55 Handicap - 950m

03 March 2024 - 16:40



Track Rating: Soft 5, Weather: Fine, Rail Position: +2m 1000m-350m; Cutaway Applies True Remainder

Section	Overall	800m	600m	400m	200m							
Section Times	0:56.46 [8] (0:10.50)	0:45.96 [4] (0:10.49)	0:35.47 [4] (0:11.12)	0:24.35 [5] (0:11.81)	0:12.54 [7] (0:12.54)							
Average Speed [km/h]	51.4	68.9	66.6	61.9	57.4							
Top Speed [km/h]	69.1	71.1	69.7	63.8	60.1							
Avg. Dist. to Rail [m]	6.9	4.6	4.8	5.5	4.3							
Avg. Stride Freq. [Hz]	2.5	2.6	2.5	2.4	2.3							
vg. Stride Length [m]	7.1	7.5	7.4	7.2	6.9							
3 - 6 - 51.4 9 - 12 - 15			4			5			7		8	- 80 - 60 - 40 - 20 - 0
800m	70	00m	600m	50	00m	400m	300	)m	200m	100m	0m	
7.1			7.5			7.4			7.2		6.9	- 8 - 6 - 4 - 2 - 0

400m

300m

200m

Report Created: Sun 3 March 2024 17:05 GMT+10

700m

600m

500m

[] Ranking at each section and finish

-:--- No data available at this section

800m

NA No data available



0m

Page 9/10



Horse/Jockey Name	Augusta Revolution
Final Rank	9
Fastest Section Time (Section)	0:10.48 (800m)
Top Speed [km/h] (Section)	70.3 (800m)
Race State	Finished



Race 8: BILL ANDERSON CONSTRUCTIONS RATINGS BAND 0

- 55 Handicap - 950m

03 March 2024 - 16:40



Track Rating: Soft 5, Weather: Fine, Rail Position: +2m 1000m-350m; Cutaway Applies True Remainder

Section	Overall	800m	600m	400m	200m							
Section Times	0:56.74 [9] (0:10.75)	0:45.99 [8] (0:10.48)	0:35.51 [7] (0:11.33)	0:24.18 [9] (0:11.75)	0:12.43 [9] (0:12.43)							
Average Speed [km/h]	50.5	68.7	66.1	62.5	57.7							
Top Speed [km/h]	68.6	70.3	69.6	66.3	60.6							
Avg. Dist. to Rail [m]	0.9	3.4	6.1	7.3	6.5							
Avg. Stride Freq. [Hz]	2.4	2.5	2.5	2.4	2.3							
Avg. Stride Length [m]	7.3	7.6	7.3	7.2	6.8							
0		00m	7			9 400m	200	0m	9	100r	 57.7	80 Average Speed [km
2.5   2.4			600m		00m	7.3			200m	1001	 0m  2.3  6.8	Avg. Stride Length

400m

300m

200m

Report Created: Sun 3 March 2024 17:05 GMT+10

700m

600m

500m

[] Ranking at each section and finish

-:--- No data available at this section

800m

NA No data available



0m

Page 10/10



### Race 9: LINDON REED MORTGAGE CHOICE CAIRNS RATINGS BAND 0 - 55 Handicap - 1400m

03 March 2024 - 17:16



Track Rating: Soft 5, Weather: Overcast, Rail Position: +2m 1000m-350m; Cutaway Applies True Remainder

Section Field		<b>;</b>				Overall 1:25.99 (0:14.67)	1200m 1:11.32 (0:10.48)	1000m 1:00.84 (0:11.48)	800m 0:49.36 (0:12.33)	600m 0:37.03 (0:12.00)	400m 0:25.03 (0:12.38)	Last 600m 0:37.03	
Rank	TAE	Horse/Jockey	Barrier	Top Speed [km/h]	Fastest Section								Distance Travelled [m]
1	11	MODERN LEGEND	11	68.6	0:10.75	1:25.99 [1]	1:10.64 [9]	0:59.89 [10]	0:48.58 [11]	0:36.69 [8]	0:24.57 [7]	0:36.69	
		Adam Spinks		1200m	1200m	(0:15.35)	(0:10.75)	(0:11.31)	(0:11.89)	(0:12.12)	(0:12.05)		
2	9	MISHANI MENACE	9	69.4	0:10.60	1:26.09 [2]	1:11.26 [4]	1:00.66 [6]	0:48.95 [8]	0:36.63 [10]	0:24.55 [9]	0:36.63	-2
		Nathan Thomas		1200m	1200m	(0:14.83)	(0:10.60)	(0:11.71)	(0:12.32)	(0:12.08)	(0:12.11)		
3	5	FANCIFUL MR FOX	5	69.8	0:10.48	1:26.16 [3]	1:11.35 [3]	1:00.87 [4]	0:49.13 [5]	0:36.93 [6]	0:24.84 [5]	0:36.93	+0
		Lacey Morrison		1200m	1200m	(0:14.81)	(0:10.48)	(0:11.74)	(0:12.20)	(0:12.09)	(0:12.19)		
4	12	HEROIC ANGEL	12	67.6	0:10.81	1:26.20 [4]	1:11.24 [6]	1:00.43 [8]	0:48.83 [10]	0:36.43 [11]	0:24.31 [12]	0:36.43	-4
		Amanda Thomson		1200m	1200m	(0:14.96)	(0:10.81)	(0:11.60)	(0:12.40)	(0:12.12)	(0:12.02)		
5	7	MISS WHITE	7	69.0	0:10.64	1:26.29 [5]	1:10.85 [10]	1:00.21 [9]	0:48.92 [9]	0:36.97 [9]	0:24.76 [8]	0:36.97	+8
		Ryan Wiggins		1200m	1200m	(0:15.44)	(0:10.64)	(0:11.29)	(0:11.95)	(0:12.21)	(0:12.10)		
6	3	LUCKY JIM	3	70.7	0:10.31	1:26.40 [6]	1:11.56 [5]	1:01.25 [2]	0:49.77 [2]	0:37.44 [2]	0:25.40 [3]	0:37.44	-7
		Adrian Layt		1200m	1200m	(0:14.84)	(0:10.31)	(0:11.48)	(0:12.33)	(0:12.04)	(0:12.43)		
7	10	SWANKY SUE	10	69.2	0:10.55	1:26.58 [7]	1:10.64 [12]	1:00.09 [12]	0:49.48 [7]	0:37.38 [5]	0:24.76 [11]	0:37.38	+1
		Rebecca Wilson		1200m	1200m	(0:15.94)	(0:10.55)	(0:10.61)	(0:12.10)	(0:12.62)	(0:12.33)		
8	1	<b>BOOGIE WONDERLAND</b>	1	71.2	0:10.44	1:26.64 [8]	1:11.92 [2]	1:01.48 [3]	0:49.87 [3]	0:37.55 [3]	0:25.68 [2]	0:37.55	-4
		Jason Taylor		1200m	1200m	(0:14.72)	(0:10.44)	(0:11.61)	(0:12.32)	(0:11.87)	(0:12.38)		
9	2	LAST NOT LEAST	2	69.4	0:10.63	1:26.89 [9]	1:12.22 [1]	1:01.59 [5]	0:49.94 [4]	0:37.60 [7]	0:25.62 [4]	0:37.60	-8
		Tessa Townsend		Overall	1200m	(0:14.67)	(0:10.63)	(0:11.65)	(0:12.34)	(0:11.98)	(0:12.18)		
10	6	NIGHT GUY	6	67.5	0:10.82	1:26.96 [10]	1:11.47 [11]	1:00.65 [11]	0:49.37 [12]	0:37.16 [12]	0:25.14 [10]	0:37.16	-8
		Gabrielle Semmens		1200m	1200m	(0:15.49)	(0:10.82)	(0:11.28)	(0:12.21)	(0:12.02)	(0:12.34)		

Did Not Finish: Eye Of Ra (#8)

Report Created: Sun 3 March 2024 17:33 GMT+10 (Note: Timing is based on position data)

[] Ranking at each section and finish .:-..- No data available at this section

NA No data available

SCN Saddle cloth number
DNF Did not finish
DNT Did not track

data processed by TRIPLESDATA



#### Race 9: LINDON REED MORTGAGE CHOICE CAIRNS RATINGS BAND 0 -

55 Handicap - 1400m

03 March 2024 - 17:16



Track Rating: Soft 5, Weather: Overcast, Rail Position: +2m 1000m-350m; Cutaway Applies True Remainder

Section Field Time	es					Overall 1:25.99 (0:14.67)	1200m 1:11.32 (0:10.48)	1000m 1:00.84 (0:11.48)	800m 0:49.36 (0:12.33)	600m 0:37.03 (0:12.00)	400m 0:25.03 (0:12.38)	Last 600m 0:37.03	
Rank TA	AB Hor	rse/Jockey	Barrier	Top Speed [km/h]	Fastest Section								Distance Travelled [m]
11 4	4 SO	PHIA'S LASS	4	68.1	0:10.67	1:27.50 [11]	1:12.53 [7]	1:01.86 [7]	0:50.41 [6]	0:38.37 [4]	0:26.16 [6]	0:38.37	-1
	Sco	ott Sheargold		Overall	1200m	(0:14.97)	(0:10.67)	(0:11.45)	(0:12.04)	(0:12.21)	(0:12.64)		

Did Not Finish: Eye Of Ra (#8)

Report Created: Sun 3 March 2024 17:33 GMT+10 (Note: Timing is based on position data)



No data available

NA



Page 2/17



### Race 9: LINDON REED MORTGAGE CHOICE CAIRNS RATINGS BAND 0 - 55 Handicap - 1400m

03 March 2024 - 17:16



Track Rating: Soft 5, Weather: Overcast, Rail Position: +2m 1000m-350m; Cutaway Applies True Remainder

Section	200m	Last 600m
Field Times	0:12.65	0:37.03
	(0:12.65)	

						(0.12.03)			
Rank	ТАВ	Horse/Jockey	Barrier	Top Speed [km/h]	Fastest Section		Margin		Distance Travelled [m]
1	11	MODERN LEGEND	11	68.6	0:10.75	0:12.52 [5]	1:25.99	0:36.69	
		Adam Spinks		1200m	1200m	(0:12.52)			
2	9	MISHANI MENACE	9	69.4	0:10.60	0:12.44 [8]	0.62L	0:36.63	-2
		Nathan Thomas		1200m	1200m	(0:12.44)			
3	5	FANCIFUL MR FOX	5	69.8	0:10.48	0:12.65 [6]	0.99L	0:36.93	+0
		Lacey Morrison		1200m	1200m	(0:12.65)			
4	12	HEROIC ANGEL	12	67.6	0:10.81	0:12.29 [9]	1.23L	0:36.43	-4
		Amanda Thomson		1200m	1200m	(0:12.29)			
5	7	MISS WHITE	7	69.0	0:10.64	0:12.66 [7]	1.77L	0:36.97	+8
		Ryan Wiggins		1200m	1200m	(0:12.66)			
6	3	LUCKY JIM	3	70.7	0:10.31	0:12.97 [3]	2.45L	0:37.44	-7
		Adrian Layt		1200m	1200m	(0:12.97)			
7	10	SWANKY SUE	10	69.2	0:10.55	0:12.43 [11]	3.46L	0:37.38	+1
		Rebecca Wilson		1200m	1200m	(0:12.43)			
8	1	<b>BOOGIE WONDERLAND</b>	1	71.2	0:10.44	0:13.30 [2]	3.84L	0:37.55	-4
		Jason Taylor		1200m	1200m	(0:13.30)			
9	2	LAST NOT LEAST	2	69.4	0:10.63	0:13.44 [4]	5.29L	0:37.60	-8
		Tessa Townsend		Overall	1200m	(0:13.44)			
10	6	NIGHT GUY	6	67.5	0:10.82	0:12.80 [12]	5.74L	0:37.16	-8
		Gabrielle Semmens		1200m	1200m	(0:12.80)			

Did Not Finish: Eye Of Ra (#8)

NA

Report Created: Sun 3 March 2024 17:33 GMT+10 (Note: Timing is based on position data)

[] Ranking at each section and finish
---- No data available at this section

No data available at this section No data available SCN Saddle cloth number
DNF Did not finish
DNT Did not track



Page 3/17



#### Race 9: LINDON REED MORTGAGE CHOICE CAIRNS RATINGS BAND 0 -

55 Handicap - 1400m

03 March 2024 - 17:16



Track Rating: Soft 5, Weather: Overcast, Rail Position: +2m 1000m-350m; Cutaway Applies True Remainder

 
 Section
 200m
 Last 600m

 Field Times
 0:12.65 (0:12.65)
 0:37.03

Rank TA		TAB	Horse/Jockey	Barrier	Top Speed [km/h]	Fastest Section	, ,	Margin		Distance Travelled [m]
	11	4	SOPHIA'S LASS	4	68.1	0:10.67	0:13.52 [10]	8.92L	0:38.37	-1
			Scott Sheargold		Overall	1200m	(0:13.52)			

Did Not Finish: Eye Of Ra (#8)

Report Created: Sun 3 March 2024 17:33 GMT+10 (Note: Timing is based on position data)

[] Ranking at each section and finish .:-.- No data available at this section

No data available

NA

SCN Saddle cloth number
DNF Did not finish
DNT Did not track



Page 4/17



Horse/Jockey Name	Modern Legend
Final Rank	1
Fastest Section Time (Section)	0:10.75 (1200m)
Top Speed [km/h] (Section)	68.6 (1200m)
Race State	Finished



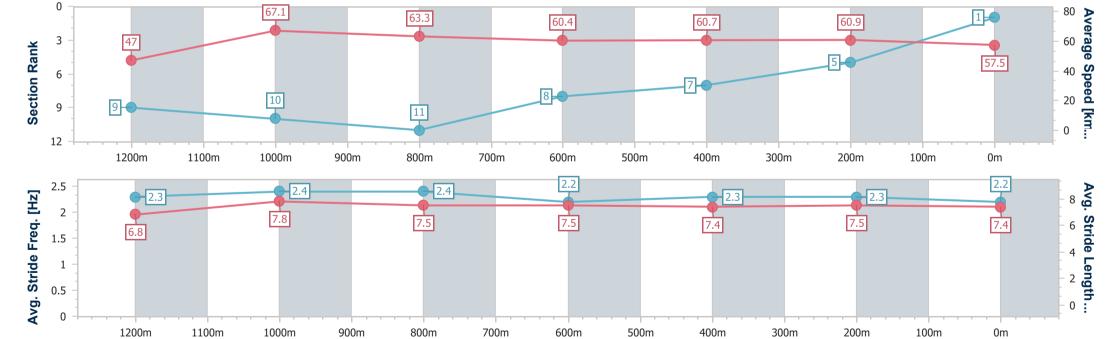
Race 9: LINDON REED MORTGAGE CHOICE CAIRNS RATINGS BAND 0 - 55 Handicap - 1400m



03 March 2024 - 17:16

Track Rating: Soft 5, Weather: Overcast, Rail Position: +2m 1000m-350m; Cutaway Applies True Remainder

Section	Overall	1200m	1000m	800m	600m	400m	200m
Section Times	1:25.99 [1] (0:15.35)	1:10.64 [9] (0:10.75)	0:59.89 [10] (0:11.31)	0:48.58 [11] (0:11.89)	0:36.69 [8] (0:12.12)	0:24.57 [7] (0:12.05)	0:12.52 [5] (0:12.52)
Average Speed [km/h]	47.0	67.1	63.3	60.4	60.7	60.9	57.5
Top Speed [km/h]	66.9	68.6	67.1	61.4	61.5	62.0	59.7
Avg. Dist. to Rail [m]	3.4	1.9	1.2	0.4	3.0	6.2	6.3
Avg. Stride Freq. [Hz]	2.3	2.4	2.4	2.2	2.3	2.3	2.2
Avg. Stride Length [m]	6.8	7.8	7.5	7.5	7.4	7.5	7.4
•							



Report Created: Sun 3 March 2024 17:33 GMT+10

[] Ranking at each section and finish

-:--- No data available at this section

NA No data available



Page 5/17



Horse/Jockey Name	Mishani Menace
Final Rank	2
Fastest Section Time (Section)	0:10.60 (1200m)
Top Speed [km/h] (Section)	69.4 (1200m)
Race State	Finished



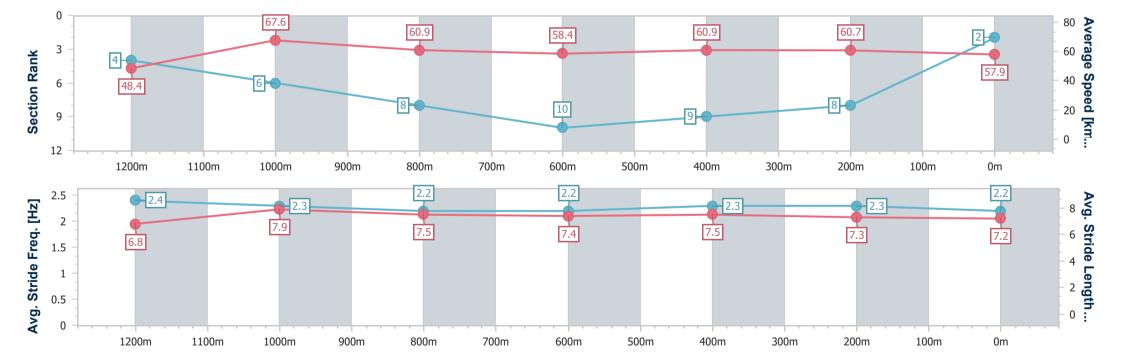
Race 9: LINDON REED MORTGAGE CHOICE CAIRNS RATINGS BAND 0 - 55 Handicap - 1400m



03 March 2024 - 17:16

Track Rating: Soft 5, Weather: Overcast, Rail Position: +2m 1000m-350m; Cutaway Applies True Remainder

Section	Overall	1200m	1000m	800m	600m	400m	200m
Section Times	1:26.09 [2] (0:14.83)	1:11.26 [4] (0:10.60)	1:00.66 [6] (0:11.71)	0:48.95 [8] (0:12.32)	0:36.63 [10] (0:12.08)	0:24.55 [9] (0:12.11)	0:12.44 [8] (0:12.44)
Average Speed [km/h]	48.4	67.6	60.9	58.4	60.9	60.7	57.9
Top Speed [km/h]	67.5	69.4	65.1	60.2	61.7	62.5	60.2
Avg. Dist. to Rail [m]	3.5	3.2	1.2	1.2	3.3	6.8	6.5
Avg. Stride Freq. [Hz]	2.4	2.3	2.2	2.2	2.3	2.3	2.2
Avg. Stride Length [m]	6.8	7.9	7.5	7.4	7.5	7.3	7.2



Report Created: Sun 3 March 2024 17:33 GMT+10

[] Ranking at each section and finish

-:--- No data available at this section

NA No data available



Page 6/17



Horse/Jockey Name	Fanciful Mr Fox
Final Rank	3
Fastest Section Time (Section)	0:10.48 (1200m)
Top Speed [km/h] (Section)	69.8 (1200m)
Race State	Finished



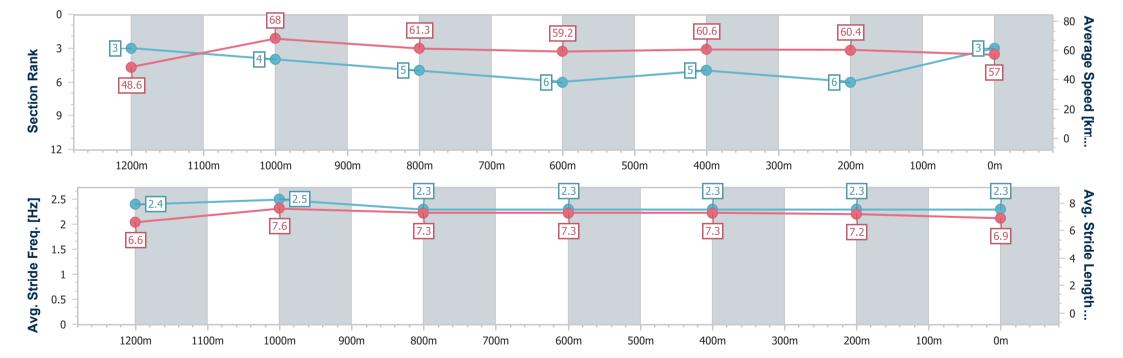
Race 9: LINDON REED MORTGAGE CHOICE CAIRNS RATINGS BAND 0 - 55 Handicap - 1400m



03 March 2024 - 17:16

Track Rating: Soft 5, Weather: Overcast, Rail Position: +2m 1000m-350m; Cutaway Applies True Remainder

Section	Overall	1200m	1000m	800m	600m	400m	200m
Section Times	1:26.16 [3] (0:14.81)	1:11.35 [3] (0:10.48)	1:00.87 [4] (0:11.74)	0:49.13 [5] (0:12.20)	0:36.93 [6] (0:12.09)	0:24.84 [5] (0:12.19)	0:12.65 [6] (0:12.65)
Average Speed [km/h]	48.6	68.0	61.3	59.2	60.6	60.4	57.0
Top Speed [km/h]	69.3	69.8	66.8	60.1	61.9	61.2	59.6
Avg. Dist. to Rail [m]	5.3	3.4	1.3	2.4	3.0	7.1	6.1
Avg. Stride Freq. [Hz]	2.4	2.5	2.3	2.3	2.3	2.3	2.3
Avg. Stride Length [m]	6.6	7.6	7.3	7.3	7.3	7.2	6.9



Report Created: Sun 3 March 2024 17:33 GMT+10

[] Ranking at each section and finish

-:--- No data available at this section

NA No data available



Page 7/17



Horse/Jockey Name	Heroic Angel
Final Rank	4
Fastest Section Time (Section)	0:10.81 (1200m)
Top Speed [km/h] (Section)	67.6 (1200m)
Race State	Finished



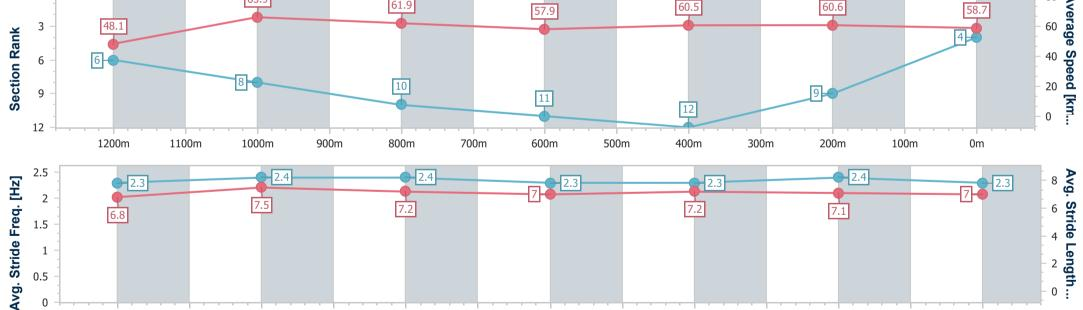
Race 9: LINDON REED MORTGAGE CHOICE CAIRNS RATINGS BAND 0 - 55 Handicap - 1400m



03 March 2024 - 17:16

Track Rating: Soft 5, Weather: Overcast, Rail Position: +2m 1000m-350m; Cutaway Applies True Remainder

									,	,		
Section	Overall	1200m	1000m	800m	600m	400m	200m					
Section Times	1:26.20 [4] (0:14.96)	1:11.24 [6] (0:10.81)	1:00.43 [8] (0:11.60)	0:48.83 [10] (0:12.40)	0:36.43 [11] (0:12.12)	0:24.31 [12] (0:12.02)	0:12.29 [9] (0:12.29)					
Average Speed [km/h]	48.1	65.9	61.9	57.9	60.5	60.6	58.7					
Top Speed [km/h]	67.1	67.6	64.2	59.4	61.2	62.0	61.6					
Avg. Dist. to Rail [m]	3.7	4.7	1.2	2.4	3.0	2.2	1.0					
Avg. Stride Freq. [Hz]	2.3	2.4	2.4	2.3	2.3	2.4	2.3					
Avg. Stride Length [m]	6.8	7.5	7.2	7.0	7.2	7.1	7.0					
0 -												
		65.9		61.9		57.9		60.5		60.6	58.7	- 80 <b>Ave</b>



600m

500m

400m

300m

200m

Report Created: Sun 3 March 2024 17:33 GMT+10

1100m

1000m

900m

800m

700m

[] Ranking at each section and finish

No data available at this section -0----

1200m

NA No data available

0



0m

100m

Page 8/17



Horse/Jockey Name	Miss White
Final Rank	5
Fastest Section Time (Section)	0:10.64 (1200m)
Top Speed [km/h] (Section)	69.0 (1200m)
Race State	Finished



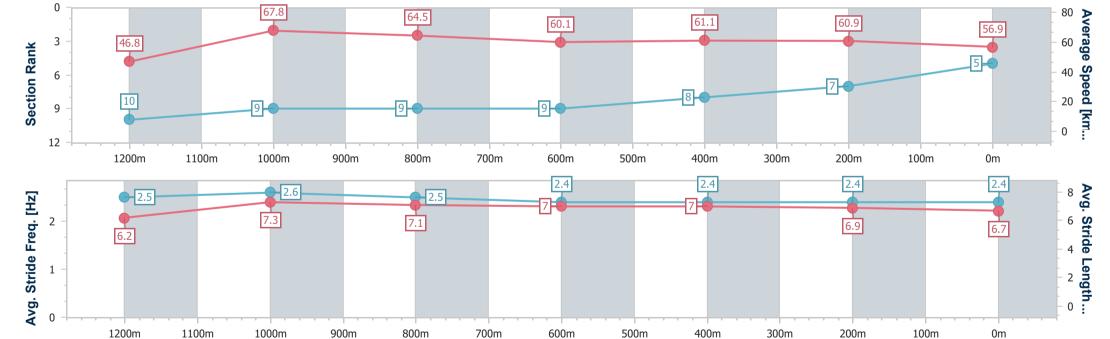
Race 9: LINDON REED MORTGAGE CHOICE CAIRNS RATINGS BAND 0 - 55 Handicap - 1400m



03 March 2024 - 17:16

Track Rating: Soft 5, Weather: Overcast, Rail Position: +2m 1000m-350m; Cutaway Applies True Remainder

Section	Overall	1200m	1000m	800m	600m	400m	200m
Section Times	1:26.29 [5] (0:15.44)	1:10.85 [10] (0:10.64)	1:00.21 [9] (0:11.29)	0:48.92 [9] (0:11.95)	0:36.97 [9] (0:12.21)	0:24.76 [8] (0:12.10)	0:12.66 [7] (0:12.66)
Average Speed [km/h]	46.8	67.8	64.5	60.1	61.1	60.9	56.9
Top Speed [km/h]	67.9	69.0	66.8	61.2	62.2	62.0	59.7
Avg. Dist. to Rail [m]	3.2	1.3	1.8	3.0	5.5	8.9	10.3
Avg. Stride Freq. [Hz]	2.5	2.6	2.5	2.4	2.4	2.4	2.4
Avg. Stride Length [m]	6.2	7.3	7.1	7.0	7.0	6.9	6.7



Report Created: Sun 3 March 2024 17:33 GMT+10

[] Ranking at each section and finish

-:--- No data available at this section

NA No data available



Page 9/17



Horse/Jockey Name	Lucky Jim
Final Rank	6
Fastest Section Time (Section)	0:10.31 (1200m)
Top Speed [km/h] (Section)	70.7 (1200m)
Race State	Finished



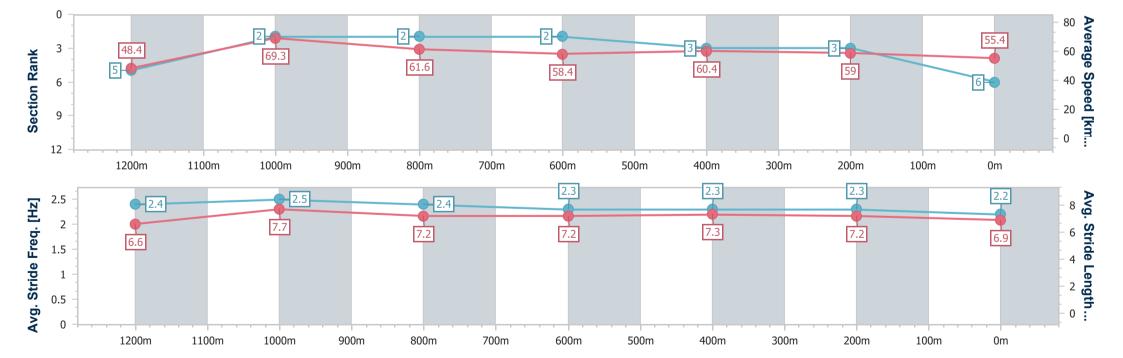
Race 9: LINDON REED MORTGAGE CHOICE CAIRNS RATINGS BAND 0 - 55 Handicap - 1400m



03 March 2024 - 17:16

Track Rating: Soft 5, Weather: Overcast, Rail Position: +2m 1000m-350m; Cutaway Applies True Remainder

Section	Overall	1200m	1000m	800m	600m	400m	200m
Section Times	1:26.40 [6] (0:14.84)	1:11.56 [5] (0:10.31)	1:01.25 [2] (0:11.48)	0:49.77 [2] (0:12.33)	0:37.44 [2] (0:12.04)	0:25.40 [3] (0:12.43)	0:12.97 [3] (0:12.97)
Average Speed [km/h]	48.4	69.3	61.6	58.4	60.4	59.0	55.4
Top Speed [km/h]	69.9	70.7	64.7	59.7	61.1	60.7	57.2
Avg. Dist. to Rail [m]	3.2	3.2	2.2	0.7	1.6	4.4	3.5
Avg. Stride Freq. [Hz]	2.4	2.5	2.4	2.3	2.3	2.3	2.2
Avg. Stride Length [m]	6.6	7.7	7.2	7.2	7.3	7.2	6.9



Report Created: Sun 3 March 2024 17:33 GMT+10

[] Ranking at each section and finish

-:--- No data available at this section

NA No data available



Page 10/17



Horse/Jockey Name	Swanky Sue
Final Rank	7
Fastest Section Time (Section)	0:10.55 (1200m)
Top Speed [km/h] (Section)	69.2 (1200m)
Race State	Finished



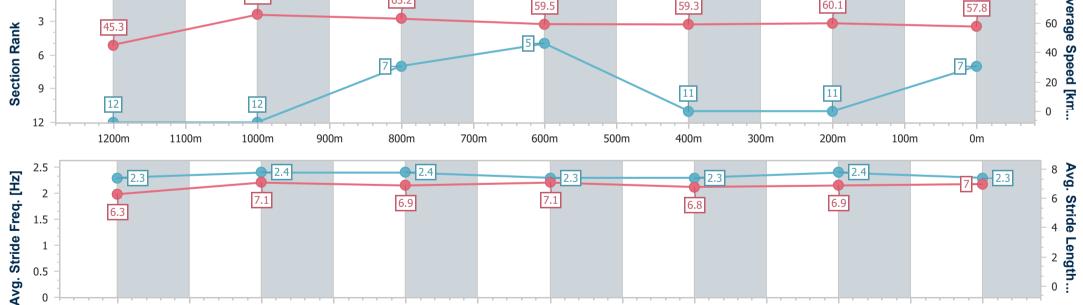
Race 9: LINDON REED MORTGAGE CHOICE CAIRNS RATINGS BAND 0 - 55 Handicap - 1400m



03 March 2024 - 17:16

Track Rating: Soft 5, Weather: Overcast, Rail Position: +2m 1000m-350m; Cutaway Applies True Remainder

Section	Overall	1200m	1000m	800m	600m	400m	200m				
Section Times	1:26.58 [7] (0:15.94)	1:10.64 [12] (0:10.55)	1:00.09 [12] (0:10.61)	0:49.48 [7] (0:12.10)	0:37.38 [5] (0:12.62)	0:24.76 [11] (0:12.33)	0:12.43 [11] (0:12.43)				
Average Speed [km/h]	45.3	65.9	63.2	59.5	59.3	60.1	57.8				
Top Speed [km/h]	67.0	69.2	66.6	60.6	62.3	62.8	60.9				
Avg. Dist. to Rail [m]	5.2	8.5	9.9	3.0	4.6	9.4	7.3				
Avg. Stride Freq. [Hz]	2.3	2.4	2.4	2.3	2.3	2.4	2.3				
Avg. Stride Length [m]	6.3	7.1	6.9	7.1	6.8	6.9	7.0				
0 -											
-		65.9		63.2		59.5		59.3	60.1	57.8	- 80



600m

500m

400m

300m

200m

Report Created: Sun 3 March 2024 17:33 GMT+10

1100m

1000m

900m

800m

700m

[] Ranking at each section and finish

-:--- No data available at this section

1200m

NA No data available



0m

100m

Page 11/17



Horse/Jockey Name	Boogie Wonderland
Final Rank	8
Fastest Section Time (Section)	0:10.44 (1200m)
Top Speed [km/h] (Section)	71.2 (1200m)
Paca State	Finished



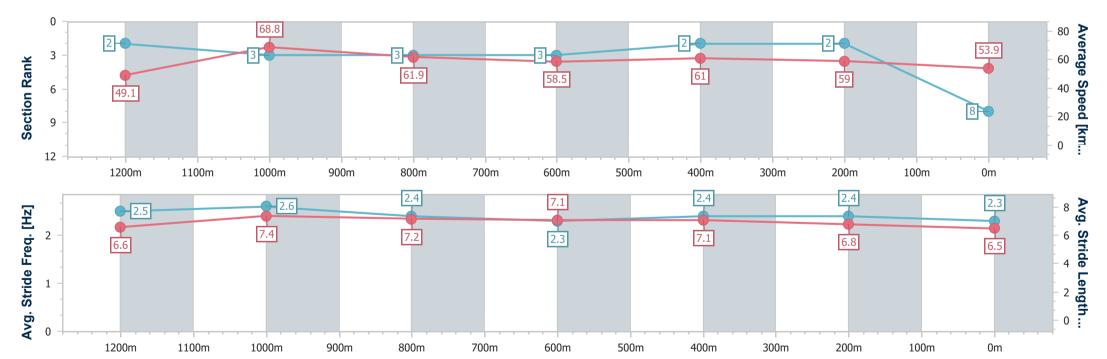
Race 9: LINDON REED MORTGAGE CHOICE CAIRNS RATINGS BAND 0 - 55 Handicap - 1400m



03 March 2024 - 17:16

Track Rating: Soft 5, Weather: Overcast, Rail Position: +2m 1000m-350m; Cutaway Applies True Remainder

Section	Overall	1200m	1000m	800m	600m	400m	200m
Section Times	1:26.64 [8] (0:14.72)	1:11.92 [2] (0:10.44)	1:01.48 [3] (0:11.61)	0:49.87 [3] (0:12.32)	0:37.55 [3] (0:11.87)	0:25.68 [2] (0:12.38)	0:13.30 [2] (0:13.30)
Average Speed [km/h]	49.1	68.8	61.9	58.5	61.0	59.0	53.9
Top Speed [km/h]	71.1	71.2	65.7	59.8	61.9	60.0	57.1
Avg. Dist. to Rail [m]	3.4	1.1	1.0	1.1	1.2	3.8	3.9
Avg. Stride Freq. [Hz]	2.5	2.6	2.4	2.3	2.4	2.4	2.3
Avg. Stride Length [m]	6.6	7.4	7.2	7.1	7.1	6.8	6.5



Report Created: Sun 3 March 2024 17:33 GMT+10

[] Ranking at each section and finish

-:--- No data available at this section

NA No data available



Page 12/17



Horse/Jockey Name	Last Not Least
Final Rank	9
Fastest Section Time (Section)	0:10.63 (1200m)
Top Speed [km/h] (Section)	69.4 (Overall)
Race State	Finished



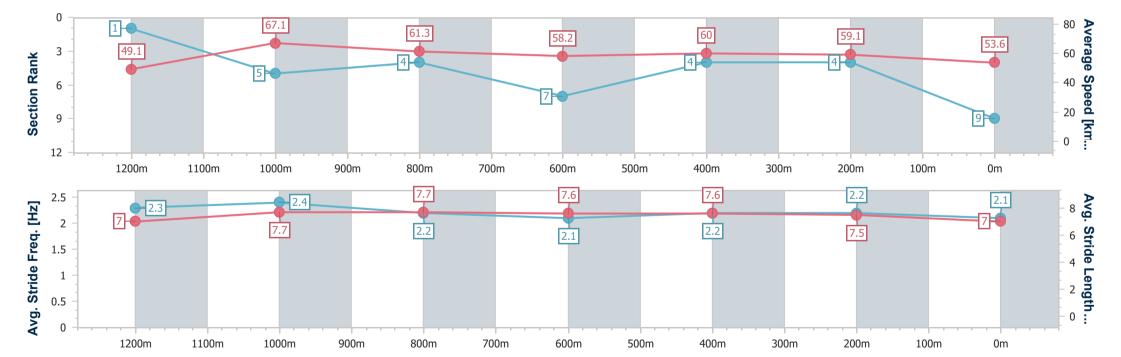
Race 9: LINDON REED MORTGAGE CHOICE CAIRNS RATINGS BAND 0 - 55 Handicap - 1400m



03 March 2024 - 17:16

Track Rating: Soft 5, Weather: Overcast, Rail Position: +2m 1000m-350m; Cutaway Applies True Remainder

Section	Overall	1200m	1000m	800m	600m	400m	200m
Section Times	1:26.89 [9] (0:14.67)	1:12.22 [1] (0:10.63)	1:01.59 [5] (0:11.65)	0:49.94 [4] (0:12.34)	0:37.60 [7] (0:11.98)	0:25.62 [4] (0:12.18)	0:13.44 [4] (0:13.44)
Average Speed [km/h]	49.1	67.1	61.3	58.2	60.0	59.1	53.6
Top Speed [km/h]	69.4	69.3	65.6	59.5	61.2	61.0	57.5
Avg. Dist. to Rail [m]	4.0	3.3	1.5	0.3	0.9	1.3	1.3
Avg. Stride Freq. [Hz]	2.3	2.4	2.2	2.1	2.2	2.2	2.1
Avg. Stride Length [m]	7.0	7.7	7.7	7.6	7.6	7.5	7.0



Report Created: Sun 3 March 2024 17:33 GMT+10

[] Ranking at each section and finish

-:--- No data available at this section

NA No data available



Page 13/17



Horse/Jockey Name	Night Guy
Final Rank	10
Fastest Section Time (Section)	0:10.82 (1200m)
Top Speed [km/h] (Section)	67.5 (1200m)
Race State	Finished



500m

400m

300m

200m

# Ladbrokes Cannon Park QLD Professional

Race 9: LINDON REED MORTGAGE CHOICE CAIRNS RATINGS BAND 0 - 55 Handicap - 1400m



03 March 2024 - 17:16

Track Rating: Soft 5, Weather: Overcast, Rail Position: +2m 1000m-350m; Cutaway Applies True Remainder

Section	Overall	1200m	1000m	800m	600m	400m	200m						
Section Times	1:26.96 [10] (0:15.49)	1:11.47 [11] (0:10.82)	1:00.65 [11] (0:11.28)	0:49.37 [12] (0:12.21)	0:37.16 [12] (0:12.02)	0:25.14 [10] (0:12.34)	0:12.80 [12] (0:12.80)						
Average Speed [km/h]	46.6	66.0	62.9	59.0	60.5	58.8	56.3						
Top Speed [km/h]	67.0	67.5	64.7	59.9	61.9	60.2	58.4						
Avg. Dist. to Rail [m]	5.3	4.4	1.9	0.4	1.2	4.8	8.4						
Avg. Stride Freq. [Hz]	2.3	2.4	2.3	2.2	2.3	2.2	2.2						
Avg. Stride Length [m]	6.7	7.7	7.5	7.4	7.4	7.4	7.2						
8 Section Rank 9 9 111 11 11 11 11 11 11 11 11 11 11 1		11		62.9		59		10		58.8		56.3	80 Average Speed [km
2.5 - 2.3 2.5 - 2.3 1.5 - 6.7 0.5 - 6.7	1100m	1000m	900m	800m 2.3 7.5	700m	600m 2.2 7.4	500m	400m 2.3 7.4	300m	200m 2.2 7.4	100m	0m 2.2 7.2	Avg. Stride Length

600m

Report Created: Sun 3 March 2024 17:33 GMT+10

1100m

1000m

900m

800m

700m

[] Ranking at each section and finish

-:--- No data available at this section

1200m

NA No data available



0m

Page 14/17

100m



Horse/Jockey Name	Sophia's Lass
Final Rank	11
Fastest Section Time (Section)	0:10.67 (1200m)
Top Speed [km/h] (Section)	68.1 (Overall)
Race State	Finished



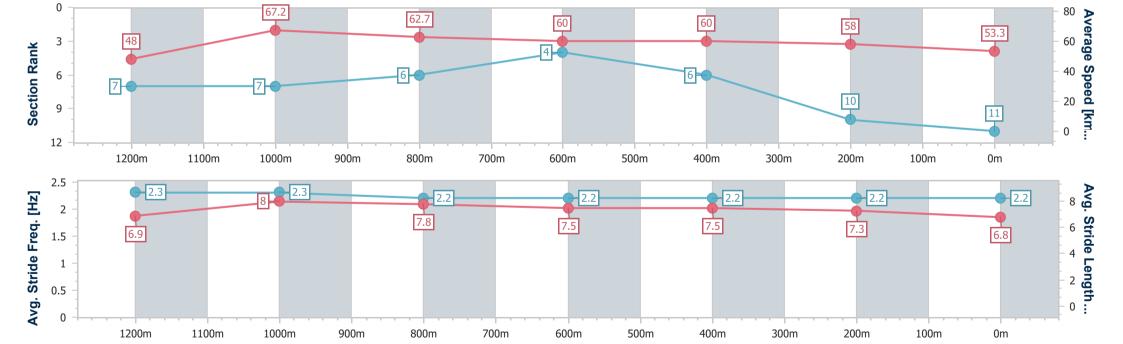
Race 9: LINDON REED MORTGAGE CHOICE CAIRNS RATINGS BAND 0 - 55 Handicap - 1400m



03 March 2024 - 17:16

Track Rating: Soft 5, Weather: Overcast, Rail Position: +2m 1000m-350m; Cutaway Applies True Remainder

Section	Overall	1200m	1000m	800m	600m	400m	200m
Section Times	1:27.50 [11] (0:14.97)	1:12.53 [7] (0:10.67)	1:01.86 [7] (0:11.45)	0:50.41 [6] (0:12.04)	0:38.37 [4] (0:12.21)	0:26.16 [6] (0:12.64)	0:13.52 [10] (0:13.52)
Average Speed [km/h]	48.0	67.2	62.7	60.0	60.0	58.0	53.3
Top Speed [km/h]	68.1	68.0	65.7	60.8	61.0	59.8	56.1
Avg. Dist. to Rail [m]	3.8	3.3	1.4	2.1	3.2	5.8	7.4
Avg. Stride Freq. [Hz]	2.3	2.3	2.2	2.2	2.2	2.2	2.2
Avg. Stride Length [m]	6.9	8.0	7.8	7.5	7.5	7.3	6.8



Report Created: Sun 3 March 2024 17:33 GMT+10

[] Ranking at each section and finish

-:--- No data available at this section

NA No data available



Page 15/17



Horse/Jockey Name	Eye Of Ra
Final Rank	2147483647
Fastest Section Time (Section)	0:10.06 (1200m)
Top Speed [km/h] (Section)	73.7 (1200m)
Race State	DidNotFinish



## Race 9: LINDON REED MORTGAGE CHOICE CAIRNS RATINGS BAND 0 - 55 Handicap - 1400m



03 March 2024 - 17:16

Track Rating: Soft 5, Weather: Overcast, Rail Position: +2m 1000m-350m; Cutaway Applies True Remainder

Section	Overall	1200m	1000m	800m	600m	400m	200m			
Section Times	0:00.00 [2147483647 ] (0:14.99)	0:00.00 [8] (0:10.06)	0:00.00 [1] (0:11.32)	0:00.00 [1] (0:11.12)	0:00.00 [1] (0:12.92)	0:00.00 [1] (0:12.65)	-:			
Average Speed [km/h]	47.9	71.9	66.3	64.7	61.0	59.5	0.0			
Top Speed [km/h]	72.8	73.7	69.5	65.6	64.5	60.8	,-			
Avg. Dist. to Rail [m]	3.3	2.4	7.7	11.6	14.9	14.0	0.0			
Avg. Stride Freq. [Hz]	2.5	2.6	2.5	2.5	2.4	2.4	,-			
Avg. Stride Length [m]	6.5	7.5	7.2	7.3	7.1	7.0	,-			

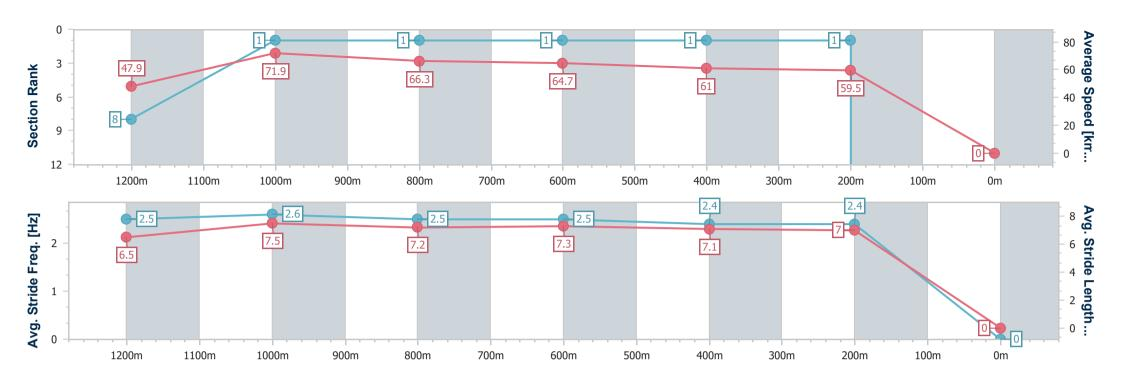
Report Created: Sun 3 March 2024 17:33 GMT+10

Ranking at each section and finishNo data available at this section

NA No data available



Page 16/17



Page 17/17

Ranking at each section and finish []

No data available at this section -:----NA

No data available

