

Race 5: R & J BATTERIES BENCHMARK 60 Handicap - 1250m

03 March 2024 - 14:39



Track Rating: Heavy 9, Weather: Fine, Rail Position: +2m 1000m-350m; Cutaway Applies True Remainder

Section Field		s				Overall 1:14.57 (0:16.18)	1000m 0:58.39 (0:10.75)	800m 0:47.64 (0:11.11)	600m 0:36.53 (0:11.82)	400m 0:24.71 (0:11.99)	200m 0:12.72 (0:12.72)		Last 600m 0:36.53	
Rank	TAE	B Horse/Jockey	Barrier	Top Speed [km/h]	Fastest Section							Margin		Distance Travelled [m]
1	2	COUNTER COMMAND	2	70.6	0:10.68	1:14.57 [1]	0:58.32 [2]	0:47.64 [1]	0:36.39 [2]	0:24.71 [1]	0:12.72 [1]	1:14.57	0:36.39	
		Lacey Morrison		Overall	1000m	(0:16.25)	(0:10.68)	(0:11.25)	(0:11.68)	(0:11.99)	(0:12.72)			
2	4	KING'S HALO	4	69.8	0:10.74	1:14.93 [2]	0:58.48 [5]	0:47.74 [5]	0:36.57 [5]	0:24.74 [4]	0:12.66 [3]	2.11L	0:36.57	-4
		Ryan Wiggins		Overall	1000m	(0:16.45)	(0:10.74)	(0:11.17)	(0:11.83)	(0:12.08)	(0:12.66)			
3	6	ROSE OF ATHENS	6	68.7	0:10.66	1:15.26 [3]	0:58.94 [4]	0:48.28 [3]	0:37.02 [3]	0:25.27 [2]	0:12.97 [4]	4.07L	0:37.02	-1
		Nathan Thomas		Overall	1000m	(0:16.32)	(0:10.66)	(0:11.26)	(0:11.75)	(0:12.30)	(0:12.97)			
4	5	BETTA AL	5	70.3	0:10.70	1:15.47 [4]	0:58.53 [8]	0:47.83 [8]	0:36.64 [8]	0:24.92 [8]	0:12.69 [7]	5.31L	0:36.64	-4
		Adrian Layt		Overall	1000m	(0:16.94)	(0:10.70)	(0:11.19)	(0:11.72)	(0:12.23)	(0:12.69)			
5	3	HOKOLESQUA	3	71.0	0:10.79	1:15.72 [5]	0:59.54 [1]	0:48.75 [2]	0:37.68 [1]	0:25.71 [3]	0:13.46 [2]	6.79L	0:37.68	-4
		Miss Lauren		Overall	1000m	(0:16.18)	(0:10.79)	(0:11.07)	(0:11.97)	(0:12.25)	(0:13.46)			
6	8	RISK IN ROME	8	68.7	0:10.79	1:15.74 [6]	0:59.05 [7]	0:48.26 [7]	0:37.03 [7]	0:25.38 [5]	0:13.08 [5]	6.89L	0:37.03	+8
		Jason Taylor		Overall	1000m	(0:16.69)	(0:10.79)	(0:11.23)	(0:11.65)	(0:12.30)	(0:13.08)			
7	1	MY BEST EFFORT	1	69.3	0:10.77	1:15.84 [7]	0:59.32 [6]	0:48.55 [6]	0:37.13 [6]	0:25.34 [7]	0:13.06 [6]	7.48L	0:37.13	+5
		Gabrielle Semmens		Overall	1000m	(0:16.52)	(0:10.77)	(0:11.42)	(0:11.79)	(0:12.28)	(0:13.06)			
8	7	BOHEMIAN FLYER	7	71.4	0:10.80	1:17.36 [8]	1:01.05 [3]	0:50.25 [4]	0:39.04 [4]	0:26.95 [6]	0:14.11 [8]	16.41L	0:39.04	-8
		Amanda Thomson		Overall	1000m	(0:16.31)	(0:10.80)	(0:11.21)	(0:12.09)	(0:12.84)	(0:14.11)			

Report Created: Sun 3 March 2024 14:58 GMT+10 (Note: Timing is based on position data)

[] Ranking at each section and finish .:-..- No data available at this section

NA

No data available at this section. No data available

SCN Saddle cloth number
DNF Did not finish
DNT Did not track





Horse/Jockey Name	Counter Command
Final Rank	1
Fastest Section Time (Section)	0:10.68 (1000m)
Top Speed [km/h] (Section)	70.6 (Overall)
Race State	Finished



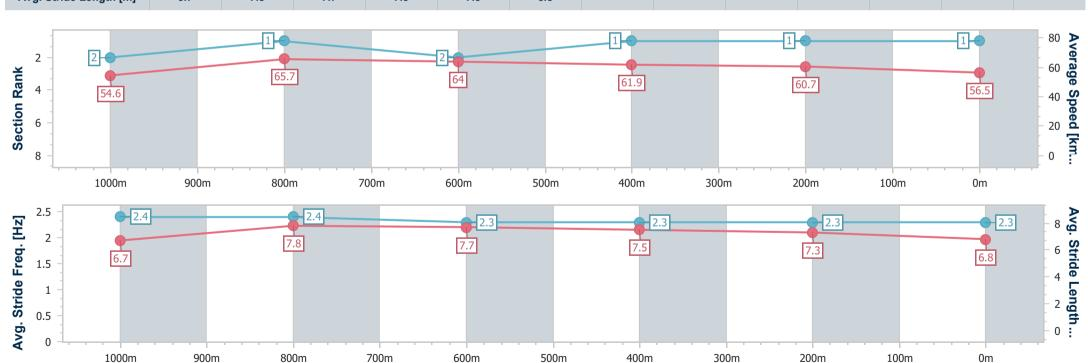
Race 5: R & J BATTERIES BENCHMARK 60 Handicap - 1250m



03 March 2024 - 14:39

Track Rating: Heavy 9, Weather: Fine, Rail Position: +2m 1000m-350m; Cutaway Applies True Remainder

	Section	Overall	1000m	800m	600m	400m	200m
Se	ction Times	1:14.57 [1] (0:16.25)	0:58.32 [2] (0:10.68)	0:47.64 [1] (0:11.25)	0:36.39 [2] (0:11.68)	0:24.71 [1] (0:11.99)	0:12.72 [1] (0:12.72)
Averag	e Speed [km/h]	54.6	65.7	64.0	61.9	60.7	56.5
Тор	Speed [km/h]	70.6	68.3	64.6	63.8	61.4	60.0
Avg. [ist. to Rail [m]	3.7	3.4	1.6	1.4	2.4	0.8
Avg. S	tride Freq. [Hz]	2.4	2.4	2.3	2.3	2.3	2.3
Avg. St	ride Length [m]	6.7	7.8	7.7	7.5	7.3	6.8



Report Created: Sun 3 March 2024 14:58 GMT+10

[] Ranking at each section and finish

-:--- No data available at this section





Horse/Jockey Name	King's Halo
Final Rank	2
Fastest Section Time (Section)	0:10.74 (1000m)
Top Speed [km/h] (Section)	69.8 (Overall)
Race State	Finished



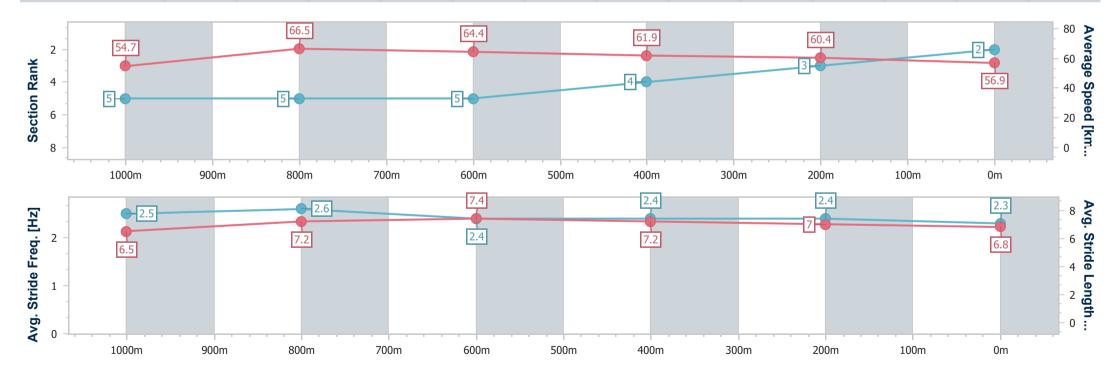
Race 5: R & J BATTERIES BENCHMARK 60 Handicap - 1250m



03 March 2024 - 14:39

Track Rating: Heavy 9, Weather: Fine, Rail Position: +2m 1000m-350m; Cutaway Applies True Remainder

Section	Overall	1000m	800m	600m	400m	200m
Section Times	1:14.93 [2] (0:16.45)	0:58.48 [5] (0:10.74)	0:47.74 [5] (0:11.17)	0:36.57 [5] (0:11.83)	0:24.74 [4] (0:12.08)	0:12.66 [3] (0:12.66)
Average Speed [km/h]	54.7	66.5	64.4	61.9	60.4	56.9
Top Speed [km/h]	69.8	69.1	66.1	63.4	61.7	59.2
Avg. Dist. to Rail [m]	1.6	1.1	0.8	2.1	4.8	1.0
Avg. Stride Freq. [Hz]	2.5	2.6	2.4	2.4	2.4	2.3
Avg. Stride Length [m]	6.5	7.2	7.4	7.2	7.0	6.8



Report Created: Sun 3 March 2024 14:58 GMT+10

[] Ranking at each section and finish

-:--- No data available at this section





Horse/Jockey Name	Rose Of Athens
Final Rank	3
Fastest Section Time (Section)	0:10.66 (1000m)
Top Speed [km/h] (Section)	68.7 (Overall)
Race State	Finished



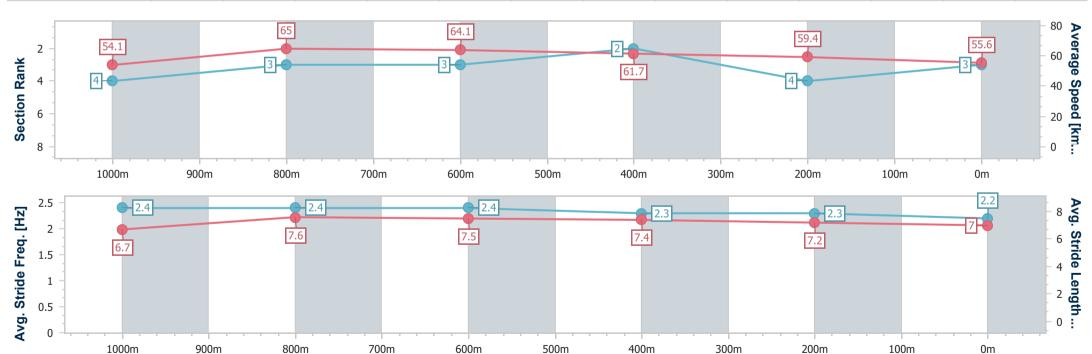
Race 5: R & J BATTERIES BENCHMARK 60 Handicap - 1250m



03 March 2024 - 14:39

Track Rating: Heavy 9, Weather: Fine, Rail Position: +2m 1000m-350m; Cutaway Applies True Remainder

Section	Overall	1000m	800m	600m	400m	200m			
Section Times	1:15.26 [3] (0:16.32)	0:58.94 [4] (0:10.66)	0:48.28 [3] (0:11.26)	0:37.02 [3] (0:11.75)	0:25.27 [2] (0:12.30)	0:12.97 [4] (0:12.97)			
Average Speed [km/h]	54.1	65.0	64.1	61.7	59.4	55.6			
Top Speed [km/h]	68.7	67.1	64.4	63.2	60.4	58.1			
Avg. Dist. to Rail [m]	8.2	4.7	1.3	1.6	3.5	1.6			
Avg. Stride Freq. [Hz]	2.4	2.4	2.4	2.3	2.3	2.2			
Avg. Stride Length [m]	6.7	7.6	7.5	7.4	7.2	7.0			



Report Created: Sun 3 March 2024 14:58 GMT+10

[] Ranking at each section and finish

-:--- No data available at this section

NA No data available



Page 4/9



Horse/Jockey Name	Betta Al
Final Rank	4
Fastest Section Time (Section)	0:10.70 (1000m)
Top Speed [km/h] (Section)	70.3 (Overall)
Race State	Finished



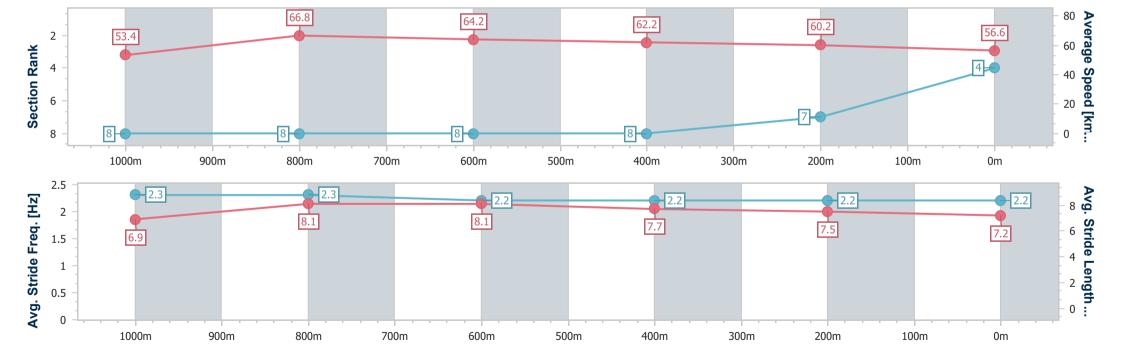
Race 5: R & J BATTERIES BENCHMARK 60 Handicap - 1250m



03 March 2024 - 14:39

Track Rating: Heavy 9, Weather: Fine, Rail Position: +2m 1000m-350m; Cutaway Applies True Remainder

Section	Overall	1000m	800m	600m	400m	200m
Section Times	1:15.47 [4] (0:16.94)	0:58.53 [8] (0:10.70)	0:47.83 [8] (0:11.19)	0:36.64 [8] (0:11.72)	0:24.92 [8] (0:12.23)	0:12.69 [7] (0:12.69)
Average Speed [km/h]	53.4	66.8	64.2	62.2	60.2	56.6
Top Speed [km/h]	70.3	69.3	65.5	64.8	61.0	59.2
Avg. Dist. to Rail [m]	3.2	1.2	0.7	1.9	6.9	4.9
Avg. Stride Freq. [Hz]	2.3	2.3	2.2	2.2	2.2	2.2
Avg. Stride Length [m]	6.9	8.1	8.1	7.7	7.5	7.2



Report Created: Sun 3 March 2024 14:58 GMT+10

[] Ranking at each section and finish

-:--- No data available at this section





Horse/Jockey Name	Hokolesqua
Final Rank	5
Fastest Section Time (Section)	0:10.79 (1000m)
Top Speed [km/h] (Section)	71.0 (Overall)
Race State	Finished



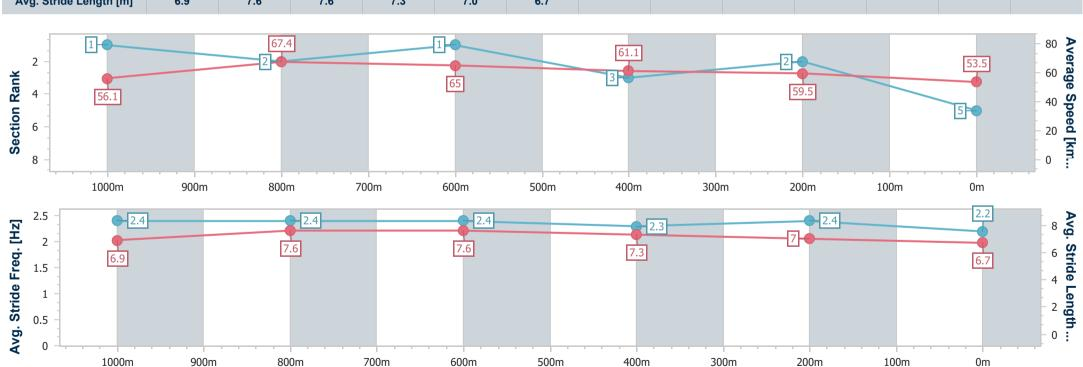
Race 5: R & J BATTERIES BENCHMARK 60 Handicap - 1250m



03 March 2024 - 14:39

Track Rating: Heavy 9, Weather: Fine, Rail Position: +2m 1000m-350m; Cutaway Applies True Remainder

Section	Overall	1000m	800m	600m	400m	200m			
Section Times	1:15.72 [5] (0:16.18)	0:59.54 [1] (0:10.79)	0:48.75 [2] (0:11.07)	0:37.68 [1] (0:11.97)	0:25.71 [3] (0:12.25)	0:13.46 [2] (0:13.46)			
Average Speed [km/h]	56.1	67.4	65.0	61.1	59.5	53.5			
Top Speed [km/h]	71.0	70.1	65.8	64.3	60.8	57.6			
Avg. Dist. to Rail [m]	2.7	2.3	2.1	2.0	3.8	1.4			
Avg. Stride Freq. [Hz]	2.4	2.4	2.4	2.3	2.4	2.2			
Avg. Stride Length [m]	6.9	7.6	7.6	7.3	7.0	6.7			



Report Created: Sun 3 March 2024 14:58 GMT+10

[] Ranking at each section and finish

-:--- No data available at this section

NA No data available



Page 6/9



Horse/Jockey Name	Risk In Rome
Final Rank	6
Fastest Section Time (Section)	0:10.79 (1000m)
Top Speed [km/h] (Section)	68.7 (Overall)
Race State	Finished



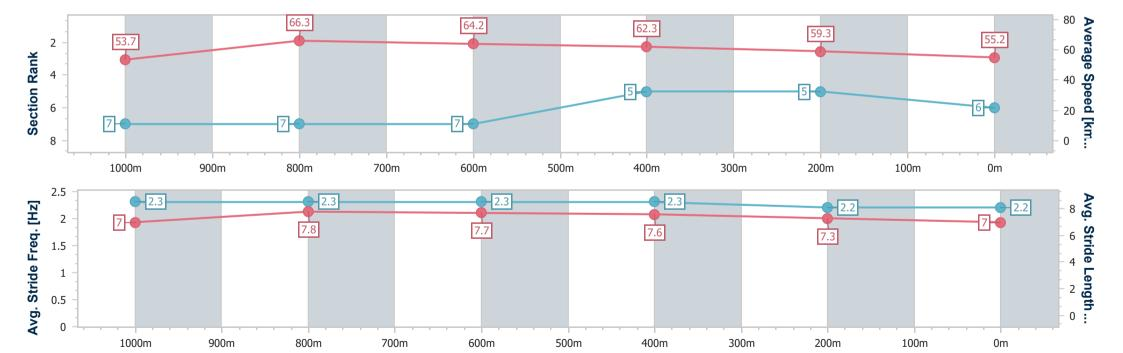
Race 5: R & J BATTERIES BENCHMARK 60 Handicap - 1250m



03 March 2024 - 14:39

Track Rating: Heavy 9, Weather: Fine, Rail Position: +2m 1000m-350m; Cutaway Applies True Remainder

Section	Overall	1000m	800m	600m	400m	200m
Section Times	1:15.74 [6] (0:16.69)	0:59.05 [7] (0:10.79)	0:48.26 [7] (0:11.23)	0:37.03 [7] (0:11.65)	0:25.38 [5] (0:12.30)	0:13.08 [5] (0:13.08)
Average Speed [km/h]	53.7	66.3	64.2	62.3	59.3	55.2
Top Speed [km/h]	68.7	67.9	64.7	63.5	60.6	57.6
Avg. Dist. to Rail [m]	2.6	0.7	0.1	1.5	4.1	3.4
Avg. Stride Freq. [Hz]	2.3	2.3	2.3	2.3	2.2	2.2
Avg. Stride Length [m]	7.0	7.8	7.7	7.6	7.3	7.0



Report Created: Sun 3 March 2024 14:58 GMT+10

[] Ranking at each section and finish

-:--- No data available at this section





Horse/Jockey Name	My Best Effort
Final Rank	7
Fastest Section Time (Section)	0:10.77 (1000m)
Top Speed [km/h] (Section)	69.3 (Overall)
Race State	Finished



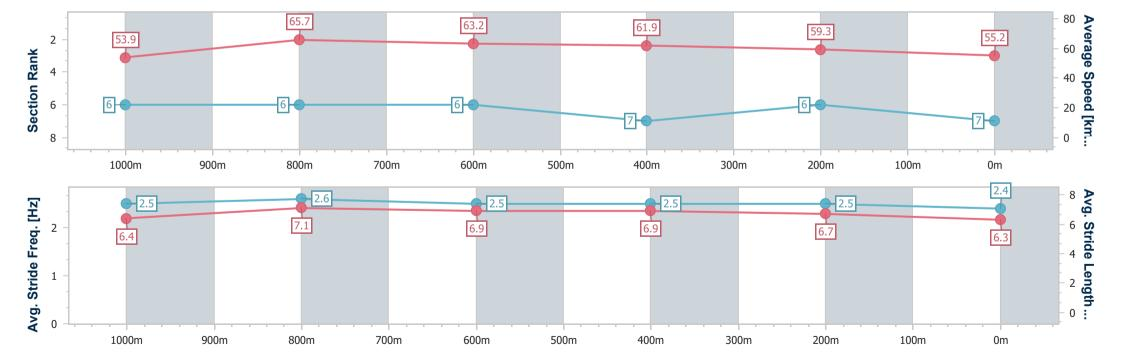
Race 5: R & J BATTERIES BENCHMARK 60 Handicap - 1250m



03 March 2024 - 14:39

Track Rating: Heavy 9, Weather: Fine, Rail Position: +2m 1000m-350m; Cutaway Applies True Remainder

Section	Overall	1000m	800m	600m	400m	200m			
Section Times	1:15.84 [7] (0:16.52)	0:59.32 [6] (0:10.77)	0:48.55 [6] (0:11.42)	0:37.13 [6] (0:11.79)	0:25.34 [7] (0:12.28)	0:13.06 [6] (0:13.06)			
Average Speed [km/h]	53.9	65.7	63.2	61.9	59.3	55.2			
Top Speed [km/h]	69.3	67.8	64.7	63.8	60.6	57.4			
Avg. Dist. to Rail [m]	3.6	2.2	0.5	1.8	4.6	4.1			
Avg. Stride Freq. [Hz]	2.5	2.6	2.5	2.5	2.5	2.4			
Avg. Stride Length [m]	6.4	7.1	6.9	6.9	6.7	6.3			



Report Created: Sun 3 March 2024 14:58 GMT+10

[] Ranking at each section and finish

-:--- No data available at this section





Horse/Jockey Name	Bohemian Flyer
Final Rank	8
Fastest Section Time (Section)	0:10.80 (1000m)
Top Speed [km/h] (Section)	71.4 (Overall)
Race State	Finished



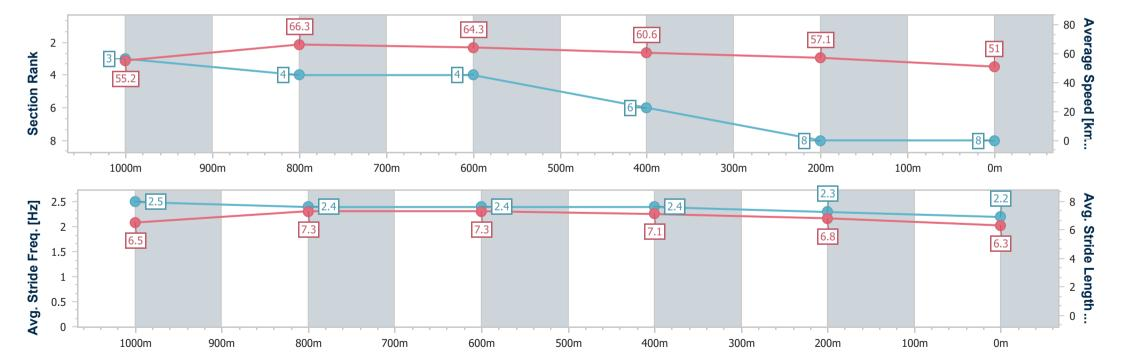
Race 5: R & J BATTERIES BENCHMARK 60 Handicap - 1250m



03 March 2024 - 14:39

Track Rating: Heavy 9, Weather: Fine, Rail Position: +2m 1000m-350m; Cutaway Applies True Remainder

Section	Overall	1000m	800m	600m	400m	200m
Section Times	1:17.36 [8] (0:16.31)	1:01.05 [3] (0:10.80)	0:50.25 [4] (0:11.21)	0:39.04 [4] (0:12.09)	0:26.95 [6] (0:12.84)	0:14.11 [8] (0:14.11)
Average Speed [km/h]	55.2	66.3	64.3	60.6	57.1	51.0
Top Speed [km/h]	71.4	69.4	65.5	63.2	58.8	54.8
Avg. Dist. to Rail [m]	1.4	0.7	1.0	2.6	6.5	3.5
Avg. Stride Freq. [Hz]	2.5	2.4	2.4	2.4	2.3	2.2
Avg. Stride Length [m]	6.5	7.3	7.3	7.1	6.8	6.3



Report Created: Sun 3 March 2024 14:58 GMT+10

[] Ranking at each section and finish

-:--- No data available at this section

