

# **Townsville QLD Professional**

# Race 4: ISABELLA TEH APPRENTICE OF THE YEAR 22/23 BM65

Handicap - 1200m

05 March 2024 - 14:47



Track Rating: Good 4, Weather: Raining, Rail Position: +7.5m 1000m-W/Post; +2m Remainder

Sectio Field 1						Overall 1:09.71 (0:14.11)	1000m 0:55.60 (0:10.81)	800m 0:44.79 (0:10.55)	600m 0:34.24 (0:10.63)	400m 0:23.61 (0:11.25)	200m 0:12.36 (0:12.36)		Last 600m 0:34.24	
Rank	TAB	Horse/Jockey	Barrier	Top Speed [km/h]	Fastest Section							Margin		Distance Travelled [m]
1	6	DUSKY DAMSEL	6	69.0	0:10.55	1:09.71 [1]	0:55.60 [1]	0:44.79 [1]	0:34.24 [1]	0:23.59 [2]	0:12.36 [1]	1:09.71	0:34.24	
		Gabrielle Semmens		800m	800m	(0:14.11)	(0:10.81)	(0:10.55)	(0:10.65)	(0:11.23)	(0:12.36)			
2	5	CASTILE	5	68.9	0:10.56	1:09.74 [2]	0:55.13 [5]	0:44.18 [5]	0:33.62 [5]	0:22.98 [5]	0:11.89 [5]	0.16L	0:33.62	+2
		Chris Whiteley		800m	800m	(0:14.61)	(0:10.95)	(0:10.56)	(0:10.64)	(0:11.09)	(0:11.89)			
3	7	STRATEGIST	7	69.1	0:10.56	1:09.81 [3]	0:55.40 [3]	0:44.56 [3]	0:34.00 [3]	0:23.29 [3]	0:12.00 [4]	0.62L	0:34.00	+2
		Samantha Collett		800m	800m	(0:14.41)	(0:10.84)	(0:10.56)	(0:10.71)	(0:11.29)	(0:12.00)			
4	1	STICK TO YOUR GUNS	1	68.8	0:10.47	1:10.12 [4]	0:55.72 [2]	0:45.09 [2]	0:34.62 [2]	0:24.02 [1]	0:12.60 [2]	2.44L	0:34.62	+3
		Lachlan Overall		800m	800m	(0:14.40)	(0:10.63)	(0:10.47)	(0:10.60)	(0:11.42)	(0:12.60)			
5	4	BOLD HUNTER	4	69.0	0:10.53	1:10.30 [5]	0:55.45 [7]	0:44.63 [7]	0:34.10 [7]	0:23.33 [7]	0:12.17 [6]	3.45L	0:34.10	+3
		Adrian Layt		800m	800m	(0:14.85)	(0:10.82)	(0:10.53)	(0:10.77)	(0:11.16)	(0:12.17)			
6	3	RAZMENT	3	69.2	0:10.61	1:10.40 [6]	0:55.83 [4]	0:45.09 [4]	0:34.48 [4]	0:23.73 [4]	0:12.61 [3]	4.05L	0:34.48	+3
		Nathan Thomas		1000m	800m	(0:14.57)	(0:10.74)	(0:10.61)	(0:10.75)	(0:11.12)	(0:12.61)			
7	2	COUNT OF CARFORD	2	69.9	0:10.58	1:10.91 [7]	0:56.23 [6]	0:45.31 [6]	0:34.73 [6]	0:23.94 [6]	0:12.53 [7]	7.09L	0:34.73	+4
		Ryan Wiggins		800m	800m	(0:14.68)	(0:10.92)	(0:10.58)	(0:10.79)	(0:11.41)	(0:12.53)			

Scratched: King's Halo (#8)

Report Created: Tue 5 March 2024 18:02 GMT+10 (Note: Timing is based on position data)

[] Ranking at each section and finish .:-..- No data available at this section

No data available

NA

SCN Saddle cloth number

DNF DNT

Did not finish Did not track



Page 1/8



### Horse/Jockey Name **Dusky Damsel Final Rank** 0:10.55 (800m) **Fastest Section Time (Section)** Top Speed [km/h] (Section) 69.0 (800m) Race State Finished



### Townsville QLD Professional

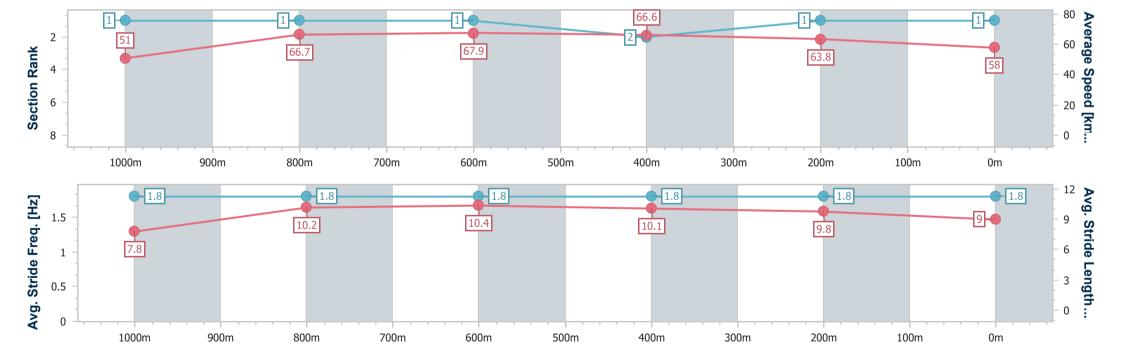
# Race 4: ISABELLA TEH APPRENTICE OF THE YEAR 22/23

BM65 Handicap - 1200m



05 March 2024 - 14:47 Track Rating: Good 4, Weather: Raining, Rail Position: +7.5m 1000m-W/Post; +2m Remainder

Section	Overall	1000m	800m	600m	400m	200m				
Section Times	1:09.71 [1] (0:14.11)	0:55.60 [1] (0:10.81)	0:44.79 [1] (0:10.55)	0:34.24 [1] (0:10.65)	0:23.59 [2] (0:11.23)	0:12.36 [1] (0:12.36)				
Average Speed [km/h]	51.0	66.7	67.9	66.6	63.8	58.0				
Top Speed [km/h]	66.5	68.6	69.0	68.3	65.7	62.0		·		
Avg. Dist. to Rail [m]	3.3	0.8	1.4	2.9	2.6	0.7				
Avg. Stride Freq. [Hz]	1.8	1.8	1.8	1.8	1.8	1.8				
Avg. Stride Length [m]	7.8	10.2	10.4	10.1	9.8	9.0				



Report Created: Tue 5 March 2024 18:02 GMT+10

[] Ranking at each section and finish

No data available at this section -0----

NA No data available



Page 2/8



### Horse/Jockey Name Castile **Final Rank** 2 **Fastest Section Time (Section)** 0:10.56 (800m) Top Speed [km/h] (Section) 68.9 (800m) Race State Finished



### Townsville QLD Professional

# Race 4: ISABELLA TEH APPRENTICE OF THE YEAR 22/23

BM65 Handicap - 1200m

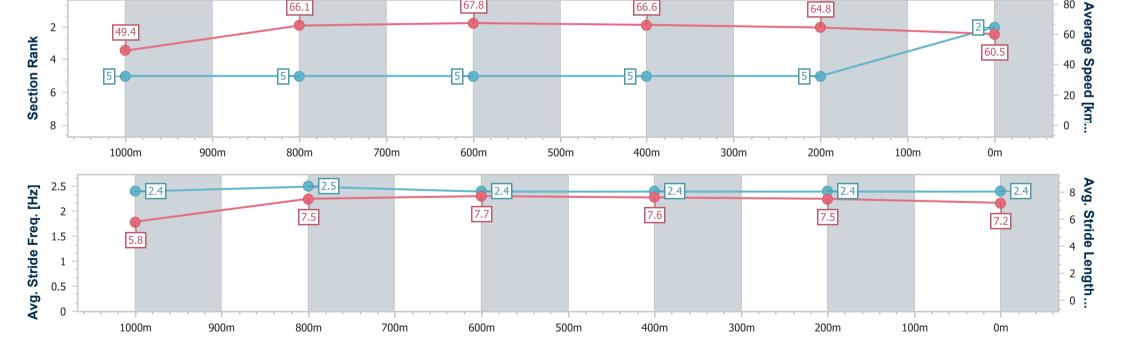
05 March 2024 - 14:47



Track Rating: Good 4, Weather: Raining, Rail Position: +7.5m 1000m-W/Post; +2m Remainder

Section	Overall	1000m	800m	600m	400m	200m			
Section Times	1:09.74 [2] (0:14.61)	0:55.13 [5] (0:10.95)	0:44.18 [5] (0:10.56)	0:33.62 [5] (0:10.64)	0:22.98 [5] (0:11.09)	0:11.89 [5] (0:11.89)			
Average Speed [km/h]	49.4	66.1	67.8	66.6	64.8	60.5			
Top Speed [km/h]	66.2	66.5	68.9	68.4	65.7	64.1			
Avg. Dist. to Rail [m]	1.8	0.9	1.4	2.7	1.5	2.7			
Avg. Stride Freq. [Hz]	2.4	2.5	2.4	2.4	2.4	2.4			
Avg. Stride Length [m]	5.8	7.5	7.7	7.6	7.5	7.2			

67.8



Report Created: Tue 5 March 2024 18:02 GMT+10

[] Ranking at each section and finish

No data available at this section -0----

NA No data available



Page 3/8



### Horse/Jockey Name Strategist 3 **Final Rank Fastest Section Time (Section)** 0:10.56 (800m) Top Speed [km/h] (Section) 69.1 (800m) Race State Finished



### Townsville QLD Professional

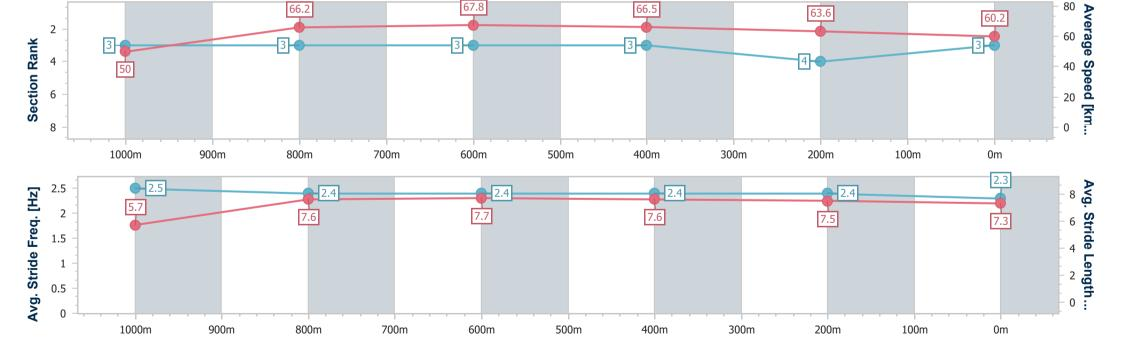
# Race 4: ISABELLA TEH APPRENTICE OF THE YEAR 22/23

BM65 Handicap - 1200m 05 March 2024 - 14:47



Track Rating: Good 4, Weather: Raining, Rail Position: +7.5m 1000m-W/Post; +2m Remainder

Section	Overall	1000m	800m	600m	400m	200m
Section Times	1:09.81 [3] (0:14.41)	0:55.40 [3] (0:10.84)	0:44.56 [3] (0:10.56)	0:34.00 [3] (0:10.71)	0:23.29 [3] (0:11.29)	0:12.00 [4] (0:12.00)
Average Speed [km/h]	50.0	66.2	67.8	66.5	63.6	60.2
Top Speed [km/h]	65.9	67.5	69.1	68.3	65.5	62.1
Avg. Dist. to Rail [m]	2.0	0.5	1.2	2.0	1.5	0.9
Avg. Stride Freq. [Hz]	2.5	2.4	2.4	2.4	2.4	2.3
Avg. Stride Length [m]	5.7	7.6	7.7	7.6	7.5	7.3



Report Created: Tue 5 March 2024 18:02 GMT+10

[] Ranking at each section and finish

No data available at this section -0----

NA No data available



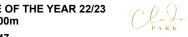


# Horse/Jockey Name Stick To Your Guns Final Rank 4 Fastest Section Time (Section) Top Speed [km/h] (Section) Race State Stick To Your Guns 6 68.8 (800m) Finished



# **Townsville QLD Professional**

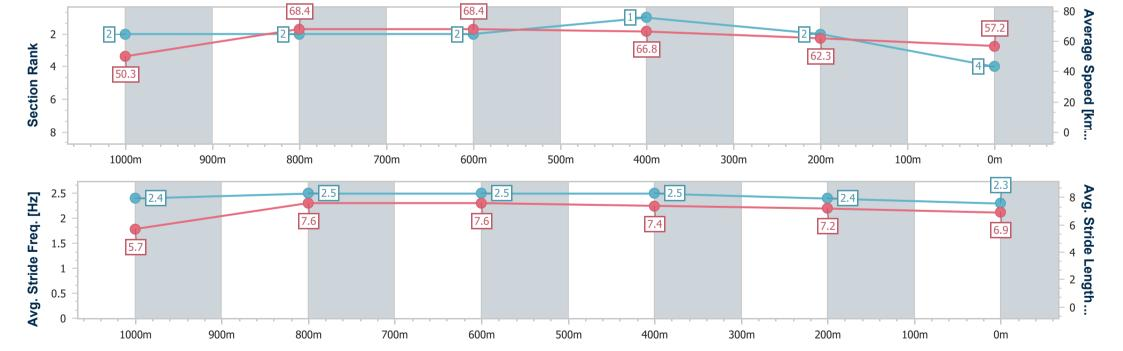
# Race 4: ISABELLA TEH APPRENTICE OF THE YEAR 22/23 BM65 Handicap - 1200m



05 March 2024 - 14:47

Track Rating: Good 4, Weather: Raining, Rail Position: +7.5m 1000m-W/Post; +2m Remainder

Section	Overall	1000m	800m	600m	400m	200m			
Section Times	1:10.12 [4] (0:14.40)	0:55.72 [2] (0:10.63)	0:45.09 [2] (0:10.47)	0:34.62 [2] (0:10.60)	0:24.02 [1] (0:11.42)	0:12.60 [2] (0:12.60)			
Average Speed [km/h]	50.3	68.4	68.4	66.8	62.3	57.2			
Top Speed [km/h]	67.5	68.6	68.8	67.7	65.5	61.1			
Avg. Dist. to Rail [m]	4.3	1.9	1.3	3.9	4.3	1.3			
Avg. Stride Freq. [Hz]	2.4	2.5	2.5	2.5	2.4	2.3			
Avg. Stride Length [m]	5.7	7.6	7.6	7.4	7.2	6.9			



Report Created: Tue 5 March 2024 18:02 GMT+10

[] Ranking at each section and finish

-:--- No data available at this section

NA No data available



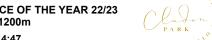


# Horse/Jockey Name Final Rank Fastest Section Time (Section) Top Speed [km/h] (Section) Race State Bold Hunter 5 0:10.53 (800m) Finished



### **Townsville QLD Professional**

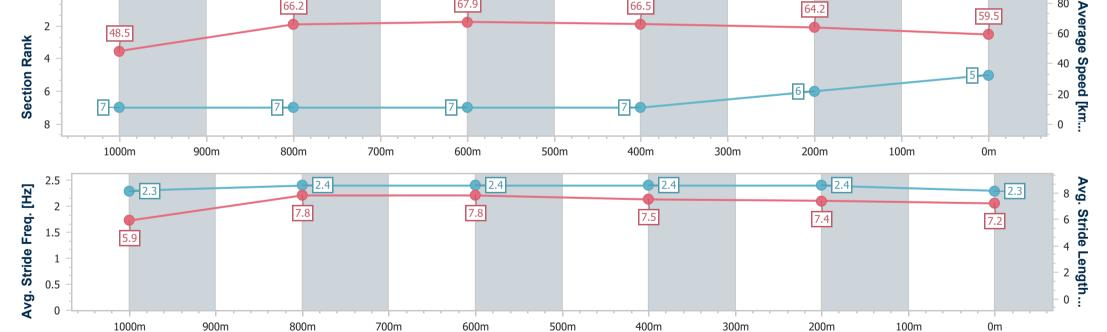
# Race 4: ISABELLA TEH APPRENTICE OF THE YEAR 22/23 BM65 Handicap - 1200m



05 March 2024 - 14:47

Track Rating: Good 4, Weather: Raining, Rail Position: +7.5m 1000m-W/Post; +2m Remainder

Section	Overall	1000m	800m	600m	400m	200m				
Section Times	1:10.30 [5] (0:14.85)	0:55.45 [7] (0:10.82)	0:44.63 [7] (0:10.53)	0:34.10 [7] (0:10.77)	0:23.33 [7] (0:11.16)	0:12.17 [6] (0:12.17)				
Average Speed [km/h]	48.5	66.2	67.9	66.5	64.2	59.5				
Top Speed [km/h]	66.6	67.0	69.0	68.9	65.9	62.9				
Avg. Dist. to Rail [m]	3.1	0.6	1.0	1.7	2.6	5.2				
Avg. Stride Freq. [Hz]	2.3	2.4	2.4	2.4	2.4	2.3				
Avg. Stride Length [m]	5.9	7.8	7.8	7.5	7.4	7.2				



Report Created: Tue 5 March 2024 18:02 GMT+10

[] Ranking at each section and finish

-:--- No data available at this section

NA No data available



Page 6/8



# Horse/Jockey Name Razment Final Rank 6 Fastest Section Time (Section) 0:10.61 (800m) Top Speed [km/h] (Section) 69.2 (1000m) Race State Finished

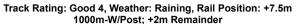


### **Townsville QLD Professional**

# Race 4: ISABELLA TEH APPRENTICE OF THE YEAR 22/23

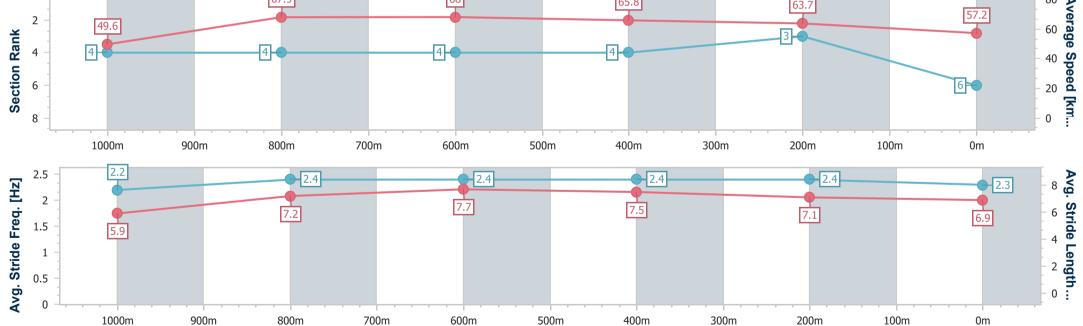
BM65 Handicap - 1200m

05 March 2024 - 14:47





Section Times 1:10	Overall 1000m 10.40 [6] 0:55.83 [4] 0:14.57) (0:10.74)	800m 0:45.09 [4]	600m 0:34.48 [4]	400m 0:23.73 [4]	200m 0:12.61 [3]				
			0:34.48 [4]	0:23.73 [4]	0.42 64 [3]				
	, , ,	(0:10.61)	(0:10.75)	(0:11.12)	(0:12.61)				
Average Speed [km/h] 4	49.6 67.9	68.0	65.8	63.7	57.2				
Top Speed [km/h] 6	66.3 69.2	68.7	66.9	65.4	61.5				
Avg. Dist. to Rail [m]	5.3 2.9	0.7	3.8	5.3	1.8				
Avg. Stride Freq. [Hz]	2.2 2.4	2.4	2.4	2.4	2.3				
Avg. Stride Length [m]	5.9 7.2	7.7	7.5	7.1	6.9				



Report Created: Tue 5 March 2024 18:02 GMT+10

[] Ranking at each section and finish

-:--- No data available at this section

NA No data available



Page 7/8



### Horse/Jockey Name **Count Of Carford Final Rank** 7 **Fastest Section Time (Section)** 0:10.58 (800m) Top Speed [km/h] (Section) 69.9 (800m) Race State Finished



### Townsville QLD Professional

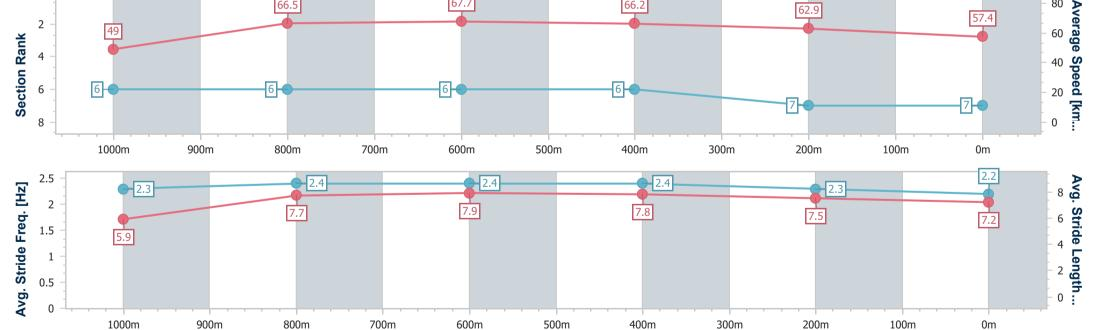
# Race 4: ISABELLA TEH APPRENTICE OF THE YEAR 22/23 BM65 Handicap - 1200m

05 March 2024 - 14:47



Track Rating: Good 4, Weather: Raining, Rail Position: +7.5m 1000m-W/Post; +2m Remainder

Section	Overall	1000m	800m	600m	400m	200m				
Section Times	1:10.91 [7] (0:14.68)	0:56.23 [6] (0:10.92)	0:45.31 [6] (0:10.58)	0:34.73 [6] (0:10.79)	0:23.94 [6] (0:11.41)	0:12.53 [7] (0:12.53)				
Average Speed [km/h]	49.0	66.5	67.7	66.2	62.9	57.4				
Top Speed [km/h]	67.7	67.0	69.9	69.4	65.0	61.6				
Avg. Dist. to Rail [m]	3.6	1.2	0.7	2.0	1.4	2.9				
Avg. Stride Freq. [Hz]	2.3	2.4	2.4	2.4	2.3	2.2				
Avg. Stride Length [m]	5.9	7.7	7.9	7.8	7.5	7.2				



Report Created: Tue 5 March 2024 18:02 GMT+10

[] Ranking at each section and finish

No data available at this section -0----

NA No data available

