Race 2: ALLENSTOWN UPHOLSTERY SERVICE Class 2 Handicap - 1200m

08 March 2024 - 14:12

Track Rating: Soft 5, Weather: Fine, Rail Position: +4.5m

Section Field		s				Overall 1:10.04 (0:13.12)	1000m 0:56.92 (0:11.15)	800m 0:45.77 (0:11.60)	600m 0:34.17 (0:11.16)	400m 0:23.01 (0:11.13)	200m 0:11.88 (0:11.88)		Last 600m 0:34.17	
Rank	TAE	B Horse/Jockey	Barrier	Top Speed [km/h]	Fastest Section							Margin		Distance Travelled [m]
1	2	DOUBTING EYE	2	68.0	0:11.13	1:10.04 [1]	0:56.81 [2]	0:45.67 [2]	0:34.17 [1]	0:23.01 [1]	0:11.88 [1]	1:10.04	0:34.17	
		Warwick Satherley		400m	400m	(0:13.23)	(0:11.14)	(0:11.50)	(0:11.16)	(0:11.13)	(0:11.88)			
2	4	GILBERT'S GOLD	4	67.0	0:11.02	1:10.15 [2]	0:56.86 [3]	0:45.58 [3]	0:34.08 [3]	0:23.06 [2]	0:11.87 [2]	0.63L	0:34.08	-5
		Adrian Layt		600m	600m	(0:13.29)	(0:11.28)	(0:11.50)	(0:11.02)	(0:11.19)	(0:11.87)			
3	1	GOLDSCHLAGER	1	67.1	0:11.01	1:10.26 [3]	0:56.51 [6]	0:45.30 [6]	0:33.95 [5]	0:22.90 [5]	0:11.89 [3]	1.28L	0:33.95	-7
		Justin Huxtable		600m	400m	(0:13.75)	(0:11.21)	(0:11.35)	(0:11.05)	(0:11.01)	(0:11.89)			
4	6	THE LAST SAGA	6	66.1	0:11.12	1:10.81 [4]	0:57.39 [4]	0:46.13 [4]	0:34.64 [4]	0:23.52 [4]	0:12.15 [4]	4.53L	0:34.64	-4
		Adam Sewell		600m	600m	(0:13.42)	(0:11.26)	(0:11.49)	(0:11.12)	(0:11.37)	(0:12.15)			
5	5	LANOVA	5	66.5	0:11.08	1:11.19 [5]	0:57.47 [5]	0:46.32 [5]	0:34.76 [6]	0:23.68 [6]	0:12.31 [6]	6.76L	0:34.76	+2
		Chris Whiteley		600m	600m	(0:13.72)	(0:11.15)	(0:11.56)	(0:11.08)	(0:11.37)	(0:12.31)			
6	7	CHILLI PALMER	7	66.4	0:11.15	1:11.67 [6]	0:58.55 [1]	0:47.40 [1]	0:35.79 [2]	0:24.57 [3]	0:12.85 [5]	9.57L	0:35.79	-2
		Georgina Cartwright		1000m	1000m	(0:13.12)	(0:11.15)	(0:11.61)	(0:11.22)	(0:11.72)	(0:12.85)			

Scratched: Islero (#3)

Report Created: Fri 8 March 2024 14:40 GMT+10 (Note: Timing is based on position data)

Ranking at each section and finishNo data available at this sectionNo data available

SCN Saddle cloth number
DNF Did not finish
DNT Did not track



Page 1/7



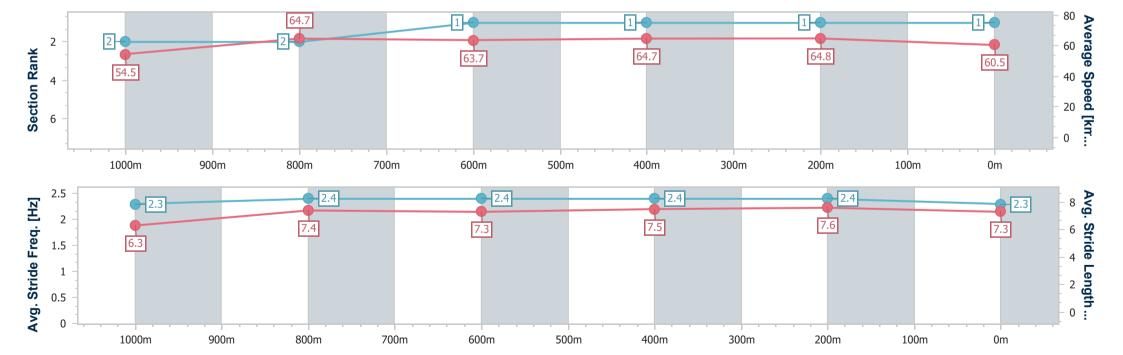
Horse/Jockey Name	Doubting Eye
Final Rank	1
Fastest Section Time (Section)	0:11.13 (400m)
Top Speed [km/h] (Section)	68.0 (400m)
Race State	Finished

Race 2: ALLENSTOWN UPHOLSTERY SERVICE Class 2
Handicap - 1200m

08 March 2024 - 14:12

Track Rating: Soft 5, Weather: Fine, Rail Position: +4.5m

Section	Overall	1000m	800m	600m	400m	200m
Section Times	1:10.04 [1] (0:13.23)	0:56.81 [2] (0:11.14)	0:45.67 [2] (0:11.50)	0:34.17 [1] (0:11.16)	0:23.01 [1] (0:11.13)	0:11.88 [1] (0:11.88)
Average Speed [km/h]	54.5	64.7	63.7	64.7	64.8	60.5
Top Speed [km/h]	65.5	65.6	66.0	66.4	68.0	62.6
Avg. Dist. to Rail [m]	1.7	0.5	2.3	4.0	4.1	3.6
Avg. Stride Freq. [Hz]	2.3	2.4	2.4	2.4	2.4	2.3
Avg. Stride Length [m]	6.3	7.4	7.3	7.5	7.6	7.3



Report Created: Fri 8 March 2024 14:40 GMT+10

[] Ranking at each section and finish

-:--- No data available at this section

NA No data available





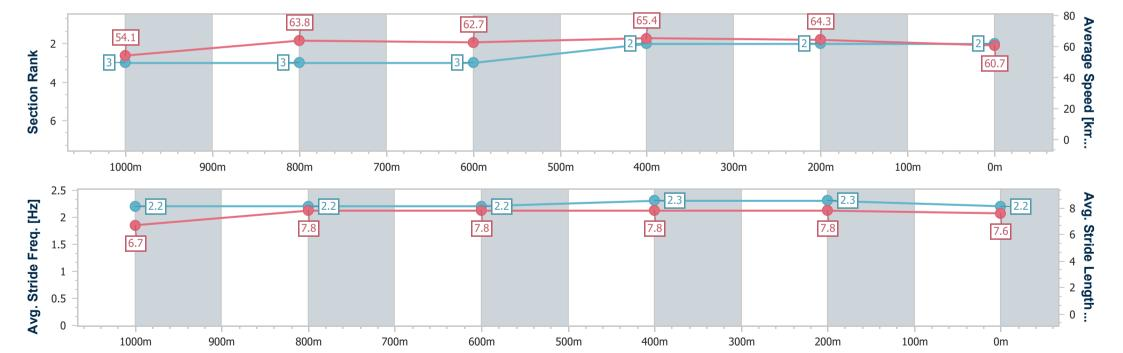
Horse/Jockey Name	Gilbert's Gold
Final Rank	2
Fastest Section Time (Section)	0:11.02 (600m)
Top Speed [km/h] (Section)	67.0 (600m)
Race State	Finished

Race 2: ALLENSTOWN UPHOLSTERY SERVICE Class 2
Handicap - 1200m

08 March 2024 - 14:12

Track Rating: Soft 5, Weather: Fine, Rail Position: +4.5m

Section	Overall	1000m	800m	600m	400m	200m
Section Times	1:10.15 [2] (0:13.29)	0:56.86 [3] (0:11.28)	0:45.58 [3] (0:11.50)	0:34.08 [3] (0:11.02)	0:23.06 [2] (0:11.19)	0:11.87 [2] (0:11.87)
Average Speed [km/h]	54.1	63.8	62.7	65.4	64.3	60.7
Top Speed [km/h]	64.2	65.0	63.7	67.0	66.7	62.8
Avg. Dist. to Rail [m]	0.7	0.2	0.2	1.7	3.9	4.6
Avg. Stride Freq. [Hz]	2.2	2.2	2.2	2.3	2.3	2.2
Avg. Stride Length [m]	6.7	7.8	7.8	7.8	7.8	7.6



Report Created: Fri 8 March 2024 14:40 GMT+10

[] Ranking at each section and finish

-:--- No data available at this section

NA No data available



Page 3/7



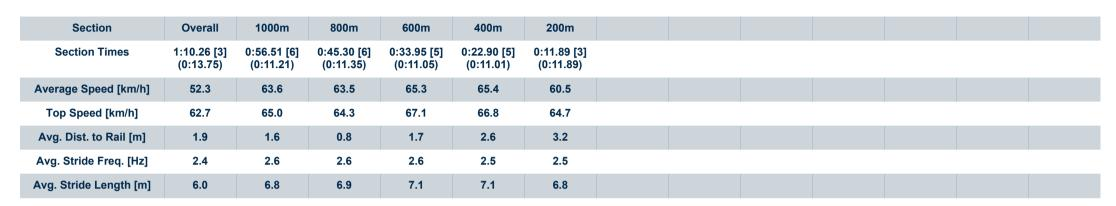
Horse/Jockey Name	Goldschlager
Final Rank	3
Fastest Section Time (Section)	0:11.01 (400m)
Top Speed [km/h] (Section)	67.1 (600m)
Race State	Finished

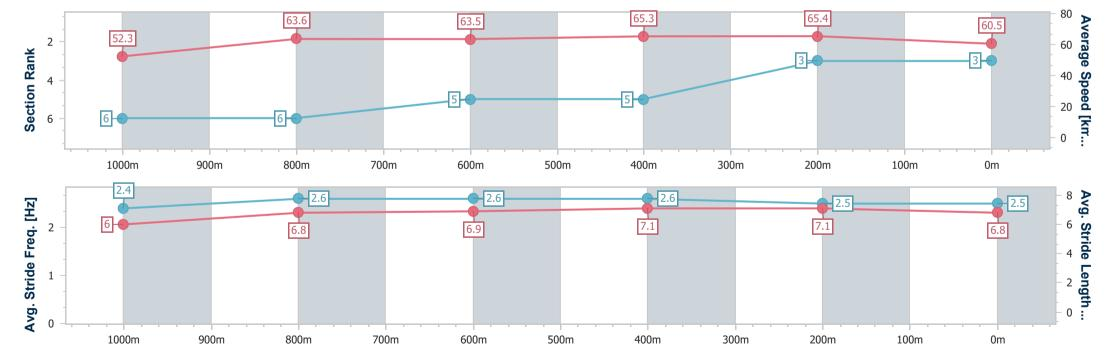
Race 2: ALLENSTOWN UPHOLSTERY SERVICE Class 2

Handicap - 1200m

08 March 2024 - 14:12

Track Rating: Soft 5, Weather: Fine, Rail Position: +4.5m





Report Created: Fri 8 March 2024 14:40 GMT+10

[] Ranking at each section and finish

-:--- No data available at this section

NA No data available



Page 4/7



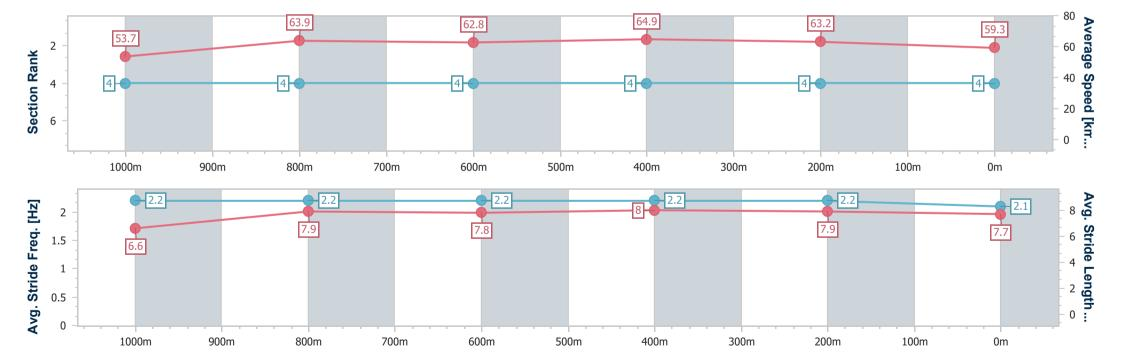
Horse/Jockey Name	The Last Saga
Final Rank	4
Fastest Section Time (Section)	0:11.12 (600m)
Top Speed [km/h] (Section)	66.1 (600m)
Race State	Finished

Race 2: ALLENSTOWN UPHOLSTERY SERVICE Class 2
Handicap - 1200m

08 March 2024 - 14:12

Track Rating: Soft 5, Weather: Fine, Rail Position: +4.5m

Section	Overall	1000m	800m	600m	400m	200m				
Section Times	1:10.81 [4] (0:13.42)	0:57.39 [4] (0:11.26)	0:46.13 [4] (0:11.49)	0:34.64 [4] (0:11.12)	0:23.52 [4] (0:11.37)	0:12.15 [4] (0:12.15)				
Average Speed [km/h]	53.7	63.9	62.8	64.9	63.2	59.3				
Top Speed [km/h]	64.4	64.8	64.0	66.1	66.1	61.3				
Avg. Dist. to Rail [m]	1.1	0.4	0.5	2.8	4.7	5.7				
Avg. Stride Freq. [Hz]	2.2	2.2	2.2	2.2	2.2	2.1				
Avg. Stride Length [m]	6.6	7.9	7.8	8.0	7.9	7.7				



Report Created: Fri 8 March 2024 14:40 GMT+10

[] Ranking at each section and finish

-:--- No data available at this section

NA No data available



Page 5/7



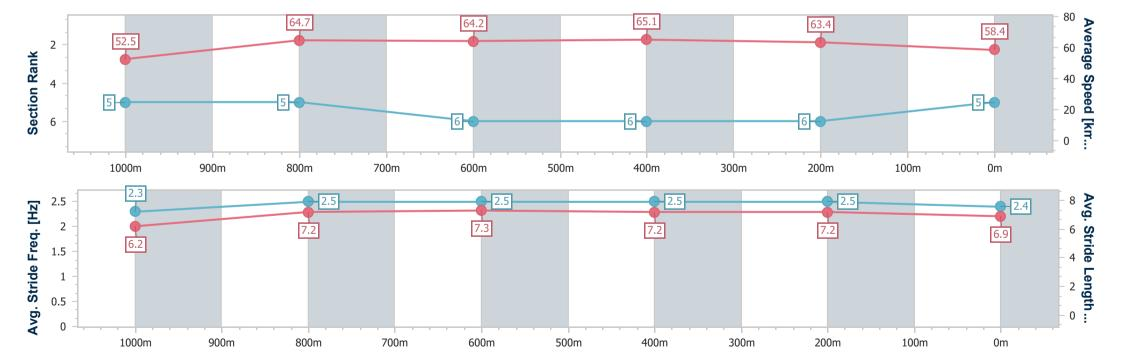
Horse/Jockey Name	Lanova
Final Rank	5
Fastest Section Time (Section)	0:11.08 (600m)
Top Speed [km/h] (Section)	66.5 (600m)
Race State	Finished

Race 2: ALLENSTOWN UPHOLSTERY SERVICE Class 2
Handicap - 1200m

08 March 2024 - 14:12

Track Rating: Soft 5, Weather: Fine, Rail Position: +4.5m

Section	Overall	1000m	800m	600m	400m	200m
Section Times	1:11.19 [5] (0:13.72)	0:57.47 [5] (0:11.15)	0:46.32 [5] (0:11.56)	0:34.76 [6] (0:11.08)	0:23.68 [6] (0:11.37)	0:12.31 [6] (0:12.31)
Average Speed [km/h]	52.5	64.7	64.2	65.1	63.4	58.4
Top Speed [km/h]	64.2	65.1	65.3	66.5	66.4	61.7
Avg. Dist. to Rail [m]	1.1	0.4	3.8	5.3	6.8	8.1
Avg. Stride Freq. [Hz]	2.3	2.5	2.5	2.5	2.5	2.4
Avg. Stride Length [m]	6.2	7.2	7.3	7.2	7.2	6.9



Report Created: Fri 8 March 2024 14:40 GMT+10

[] Ranking at each section and finish

-:--- No data available at this section

NA No data available



Page 6/7



Horse/Jockey Name	Chilli Palmer
Final Rank	6
Fastest Section Time (Section)	0:11.15 (1000m)
Top Speed [km/h] (Section)	66.4 (1000m)
Race State	Finished

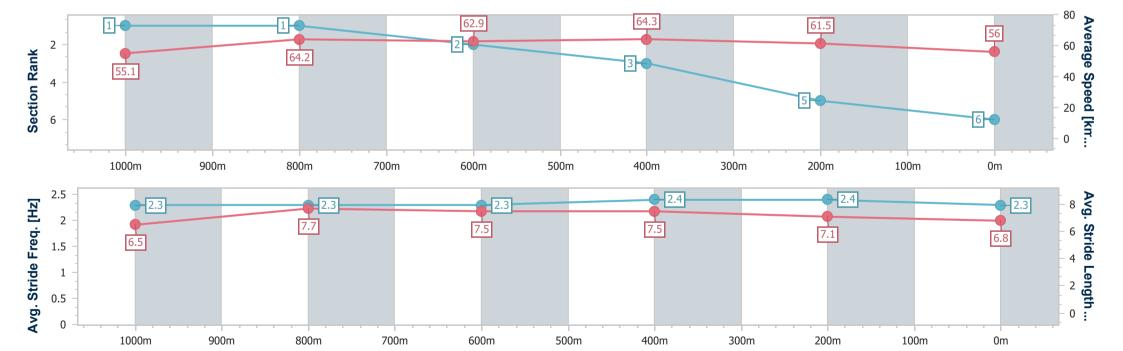
Race 2: ALLENSTOWN UPHOLSTERY SERVICE Class 2

Handicap - 1200m

08 March 2024 - 14:12

Track Rating: Soft 5, Weather: Fine, Rail Position: +4.5m

Section	Overall	1000m	800m	600m	400m	200m
Section Times	1:11.67 [6] (0:13.12)	0:58.55 [1] (0:11.15)	0:47.40 [1] (0:11.61)	0:35.79 [2] (0:11.22)	0:24.57 [3] (0:11.72)	0:12.85 [5] (0:12.85)
Average Speed [km/h]	55.1	64.2	62.9	64.3	61.5	56.0
Top Speed [km/h]	65.7	66.4	64.4	66.0	64.0	60.4
Avg. Dist. to Rail [m]	1.1	0.7	2.1	3.3	2.7	4.0
Avg. Stride Freq. [Hz]	2.3	2.3	2.3	2.4	2.4	2.3
Avg. Stride Length [m]	6.5	7.7	7.5	7.5	7.1	6.8



Report Created: Fri 8 March 2024 14:40 GMT+10

[] Ranking at each section and finish

-:--- No data available at this section

NA No data available



Page 7/7