Race 6: BROWN BROTHERS QTIS Maiden Handicap - 1300m

08 March 2024 - 16:43

Track Rating: Soft 5, Weather: Fine, Rail Position: +4.5m

Section Field		5				Overall 1:17.78 (0:07.85)	1200m 1:09.93 (0:11.21)	1000m 0:58.72 (0:11.69)	800m 0:47.03 (0:12.10)	600m 0:34.93 (0:11.57)	400m 0:23.36 (0:11.53)	Last 600m 0:34.93	
Rank	TAE	B Horse/Jockey	Barrier	Top Speed [km/h]	Fastest Section								Distance Travelled [m]
1	2	FULMEN	2	64.2	0:08.02	1:17.78 [1]	1:09.76 [6]	0:58.29 [6]	0:46.68 [5]	0:34.69 [4]	0:23.21 [3]	0:34.69	
		Justin Stanley		400m	Overall	(0:08.02)	(0:11.47)	(0:11.61)	(0:11.99)	(0:11.48)	(0:11.38)		
2	16	YOUNG HENRY	16	65.7	0:08.16	1:17.98 [2]	1:09.82 [7]	0:58.13 [9]	0:46.39 [9]	0:34.16 [10]	0:22.95 [10]	0:34.16	+5
		Adam Sewell		400m	Overall	(0:08.16)	(0:11.69)	(0:11.74)	(0:12.23)	(0:11.21)	(0:11.25)		
3	9	BANKONAJET	9	66.4	0:08.23	1:18.22 [3]	1:09.99 [9]	0:58.38 [8]	0:46.72 [8]	0:34.65 [8]	0:23.43 [6]	0:34.65	+4
		Tasha Chambers		600m	Overall	(0:08.23)	(0:11.61)	(0:11.66)	(0:12.07)	(0:11.22)	(0:11.52)		
4	6	BOLD ROUGE	6	64.7	0:08.16	1:18.33 [4]	1:10.17 [8]	0:58.75 [7]	0:47.04 [7]	0:34.83 [7]	0:23.38 [8]	0:34.83	+7
		Ryan Wiggins		1200m	Overall	(0:08.16)	(0:11.42)	(0:11.71)	(0:12.21)	(0:11.45)	(0:11.54)		
5	7	FRESH POWDER	7	66.0	0:07.87	1:18.45 [5]	1:10.58 [3]	0:59.22 [2]	0:47.70 [1]	0:35.60 [1]	0:24.03 [1]	0:35.60	+5
		Warwick Satherley		1200m	Overall	(0:07.87)	(0:11.36)	(0:11.52)	(0:12.10)	(0:11.57)	(0:11.71)		
6	10	CROAGH PATRICK	10	65.7	0:08.38	1:18.49 [6]	1:10.11 [11]	0:58.42 [10]	0:46.75 [10]	0:34.70 [9]	0:23.46 [9]	0:34.70	+4
		Justin Huxtable		600m	Overall	(0:08.38)	(0:11.69)	(0:11.67)	(0:12.05)	(0:11.24)	(0:11.49)		
7	4	ISLE EIGHT	4	66.8	0:09.24	1:18.58 [7]	1:09.34 [13]	0:58.04 [13]	0:46.45 [13]	0:34.26 [12]	0:23.05 [13]	0:34.26	+4
		Yvette Lewis		600m	Overall	(0:09.24)	(0:11.30)	(0:11.59)	(0:12.19)	(0:11.21)	(0:11.19)		
8	14	DAUNTING LADY	14	66.6	0:08.36	1:18.63 [8]	1:10.27 [10]	0:58.45 [11]	0:46.78 [11]	0:34.60 [11]	0:23.38 [11]	0:34.60	+7
		Adrian Layt		600m	Overall	(0:08.36)	(0:11.82)	(0:11.67)	(0:12.18)	(0:11.22)	(0:11.35)		
9	12	READY TO GROOVE	12	66.7	0:08.45	1:18.68 [9]	1:10.23 [12]	0:58.33 [12]	0:46.58 [12]	0:34.28 [13]	0:23.19 [12]	0:34.28	+10
		Brooke Johnson		400m	Overall	(0:08.45)	(0:11.90)	(0:11.75)	(0:12.30)	(0:11.09)	(0:11.27)		
10	5	TOUR DE FIELD	5	66.3	0:07.89	1:19.11 [10]	1:11.22 [5]	0:59.83 [3]	0:48.00 [6]	0:35.78 [6]	0:24.27 [7]	0:35.78	+12
		Les Tilley		1000m	Overall	(0:07.89)	(0:11.39)	(0:11.83)	(0:12.22)	(0:11.51)	(0:11.65)		

Scratched: Sir Grace (#3), Flying Maple (#15), Lord Vader (#17), Andiron (#13)

Report Created: Fri 8 March 2024 18:15 GMT+10 (Note: Timing is based on position data)

- [] Ranking at each section and finish
- -:--- No data available at this section

NA No data available

SCN Saddle cloth number

DNF Did not finish

DNT Did not track



Page 1/17

Race 6: BROWN BROTHERS QTIS Maiden Handicap - 1300m

08 March 2024 - 16:43

Track Rating: Soft 5, Weather: Fine, Rail Position: +4.5m

Section Field		5				Overall 1:17.78 (0:07.85)	1200m 1:09.93 (0:11.21)	1000m 0:58.72 (0:11.69)	800m 0:47.03 (0:12.10)	600m 0:34.93 (0:11.57)	400m 0:23.36 (0:11.53)	Last 600m 0:34.93	
Rank	TAE	B Horse/Jockey	Barrier	Top Speed [km/h]	Fastest Section								Distance Travelled [m]
11	1	MASONRY MAN	1	65.4	0:07.85	1:19.27 [11]	1:11.42 [2]	0:59.98 [4]	0:48.45 [3]	0:36.21 [3]	0:24.63 [5]	0:36.21	+11
		Georgina Cartwright		1000m	Overall	(0:07.85)	(0:11.44)	(0:11.53)	(0:12.24)	(0:11.58)	(0:11.81)		
12	11	POTESTAS	11	64.9	0:07.88	1:19.88 [12]	1:12.00 [4]	1:00.56 [5]	0:48.95 [4]	0:36.78 [5]	0:25.26 [4]	0:36.78	+3
		Colin Lennon		1000m	Overall	(0:07.88)	(0:11.44)	(0:11.61)	(0:12.17)	(0:11.52)	(0:11.88)		
13	8	TWO OF US	8	65.2	0:07.85	1:20.00 [13]	1:12.15 [1]	1:00.94 [1]	0:49.24 [2]	0:37.11 [2]	0:25.56 [2]	0:37.11	+5
		Chris Whiteley		1200m	Overall	(0:07.85)	(0:11.21)	(0:11.70)	(0:12.13)	(0:11.55)	(0:12.19)		

Scratched: Sir Grace (#3), Flying Maple (#15), Lord Vader (#17), Andiron (#13)

Report Created: Fri 8 March 2024 18:15 GMT+10 (Note: Timing is based on position data)

- [] Ranking at each section and finish
- -:--- No data available at this section

NA No data available

SCN Saddle cloth number **DNF** Did not finish

DNT Did not track



Page 2/17

Race 6: BROWN BROTHERS QTIS Maiden Handicap - 1300m

08 March 2024 - 16:43

Track Rating: Soft 5, Weather: Fine, Rail Position: +4.5m

Sectio Field		5				200m 0:11.83 (0:11.83)			Last 600m 0:34.93	
Rank	TAE	3 Horse/Jockey	Barrier	Top Speed [km/h]	Fastest Section		Margin			Distance Travelled [m]
1	2	FULMEN	2	64.2	0:08.02	0:11.83 [1]	1:17.78		0:34.69	
		Justin Stanley		400m	Overall	(0:11.83)				
2	16	YOUNG HENRY	16	65.7	0:08.16	0:11.70 [3]	1.16L		0:34.16	+5
		Adam Sewell		400m	Overall	(0:11.70)				
3	9	BANKONAJET	9	66.4	0:08.23	0:11.91 [4]	2.59L		0:34.65	+4
		Tasha Chambers		600m	Overall	(0:11.91)				
4	6	BOLD ROUGE	6	64.7	0:08.16	0:11.84 [7]	3.23L		0:34.83	+7
		Ryan Wiggins		1200m	Overall	(0:11.84)				
5	7	FRESH POWDER	7	66.0	0:07.87	0:12.32 [2]	3.91L		0:35.60	+5
		Warwick Satherley		1200m	Overall	(0:12.32)				
6	10	CROAGH PATRICK	10	65.7	0:08.38	0:11.97 [9]	4.16L		0:34.70	+4
		Justin Huxtable		600m	Overall	(0:11.97)				
7	4	ISLE EIGHT	4	66.8	0:09.24	0:11.86 [12]	4.73L		0:34.26	+4
		Yvette Lewis		600m	Overall	(0:11.86)				
8	14	DAUNTING LADY	14	66.6	0:08.36	0:12.03 [10]	5.01L		0:34.60	+7
		Adrian Layt		600m	Overall	(0:12.03)				
9	12	READY TO GROOVE	12	66.7	0:08.45	0:11.92 [13]	5.27L		0:34.28	+10
		Brooke Johnson		400m	Overall	(0:11.92)				
10	5	TOUR DE FIELD	5	66.3	0:07.89	0:12.62 [6]	7.82L		0:35.78	+12
		Les Tilley		1000m	Overall	(0:12.62)				

Scratched: Sir Grace (#3), Flying Maple (#15), Lord Vader (#17), Andiron (#13)

Report Created: Fri 8 March 2024 18:15 GMT+10 (Note: Timing is based on position data)

- [] Ranking at each section and finish
- -:--- No data available at this section

NA No data available

SCNSaddle cloth numberDNFDid not finish

DNT Did not track



Page 3/17

Race 6: BROWN BROTHERS QTIS Maiden Handicap - 1300m

08 March 2024 - 16:43

Track Rating: Soft 5, Weather: Fine, Rail Position: +4.5m

Sectio Field 1		S				200m 0:11.83 (0:11.83)			Last 600m 0:34.93	
Rank	TAE	3 Horse/Jockey	Barrier	Top Speed [km/h]	Fastest Section		Margin			Distance Travelled [m]
11	1	MASONRY MAN	1	65.4	0:07.85	0:12.82 [5]	8.75L		0:36.21	+11
		Georgina Cartwright		1000m	Overall	(0:12.82)				
12	11	POTESTAS	11	64.9	0:07.88	0:13.38 [8]	12.33L		0:36.78	+3
		Colin Lennon		1000m	Overall	(0:13.38)				
13	8	TWO OF US	8	65.2	0:07.85	0:13.37 [11]	13.05L		0:37.11	+5
		Chris Whiteley		1200m	Overall	(0:13.37)				

Scratched: Sir Grace (#3), Flying Maple (#15), Lord Vader (#17), Andiron (#13)

Report Created: Fri 8 March 2024 18:15 GMT+10 (Note: Timing is based on position data)

- [] Ranking at each section and finish
- -:--- No data available at this section

NA No data available

SCNSaddle cloth numberDNFDid not finish

DNT Did not track



Page 4/17

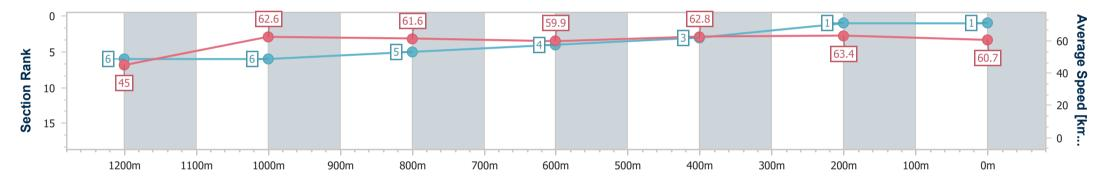
Horse/Jockey Name	Fulmen
Final Rank	1
Fastest Section Time (Section)	0:08.02 (Overall)
Top Speed [km/h] (Section)	64.2 (400m)
Race State	Finished

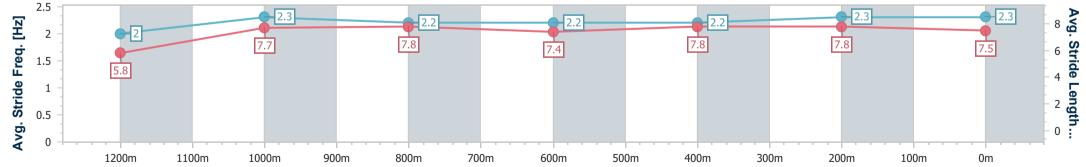
Race 6: BROWN BROTHERS QTIS Maiden Handicap - 1300m

08 March 2024 - 16:43

Track Rating: Soft 5, Weather: Fine, Rail Position: +4.5m

Section	Overall	1200m	1000m	800m	600m	400m	200m
Section Times	1:17.78 [1] (0:08.02)	1:09.76 [6] (0:11.47)	0:58.29 [6] (0:11.61)	0:46.68 [5] (0:11.99)	0:34.69 [4] (0:11.48)	0:23.21 [3] (0:11.38)	0:11.83 [1] (0:11.83)
Average Speed [km/h]	45.0	62.6	61.6	59.9	62.8	63.4	60.7
Top Speed [km/h]	61.2	63.3	63.1	61.1	63.9	64.2	63.3
Avg. Dist. to Rail [m]	1.1	0.7	1.0	0.7	2.6	4.2	4.4
Avg. Stride Freq. [Hz]	2.0	2.3	2.2	2.2	2.2	2.3	2.3
Avg. Stride Length [m]	5.8	7.7	7.8	7.4	7.8	7.8	7.5





Report Created: Fri 8 March 2024 18:15 GMT+10

[] Ranking at each section and finish

-:--- No data available at this section

NA No data available



Page 5/17

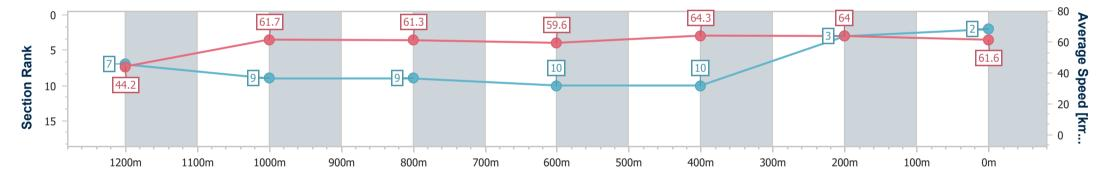
	Young Henry	Horse/Jockey Name
Rockhampto	2	Final Rank
Race 6: BROWN BROTHE	0:08.16 (Overall)	Fastest Section Time (Section)
08 Mai	65.7 (400m)	Top Speed [km/h] (Section)
Track Rating: Soft 5, We	Finished	Race State

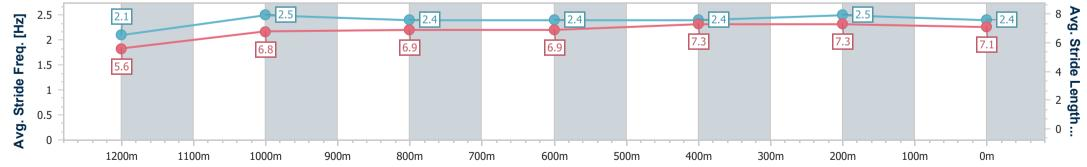
Race 6: BROWN BROTHERS QTIS Maiden Handicap - 1300m

08 March 2024 - 16:43

Track Rating: Soft 5, Weather: Fine, Rail Position: +4.5m

Section	Overall	1200m	1000m	800m	600m	400m	200m			
Section Times	1:17.98 [2] (0:08.16)	1:09.82 [7] (0:11.69)	0:58.13 [9] (0:11.74)	0:46.39 [9] (0:12.23)	0:34.16 [10] (0:11.21)	0:22.95 [10] (0:11.25)	0:11.70 [3] (0:11.70)			
Average Speed [km/h]	44.2	61.7	61.3	59.6	64.3	64.0	61.6			
Top Speed [km/h]	59.4	63.3	62.0	60.9	65.7	65.7	63.3			
Avg. Dist. to Rail [m]	5.7	1.1	0.3	1.5	3.9	7.1	6.8			
Avg. Stride Freq. [Hz]	2.1	2.5	2.4	2.4	2.4	2.5	2.4			
Avg. Stride Length [m]	5.6	6.8	6.9	6.9	7.3	7.3	7.1			





Report Created: Fri 8 March 2024 18:15 GMT+10

[] Ranking at each section and finish

-:--- No data available at this section

NA No data available



Page 6/17

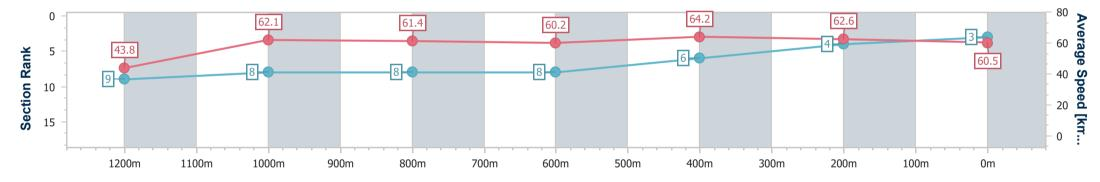
Horse/Jockey Name	Bankonajet
Final Rank	3
Fastest Section Time (Section)	0:08.23 (Overall)
Top Speed [km/h] (Section)	66.4 (600m)
Race State	Finished

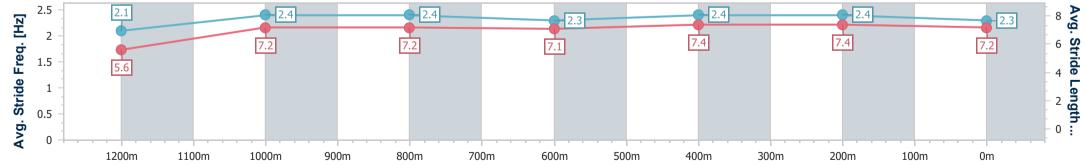
Race 6: BROWN BROTHERS QTIS Maiden Handicap - 1300m

08 March 2024 - 16:43

Track Rating: Soft 5, Weather: Fine, Rail Position: +4.5m

Section	Overall	1200m	1000m	800m	600m	400m	200m
Section Times	1:18.22 [3] (0:08.23)	1:09.99 [9] (0:11.61)	0:58.38 [8] (0:11.66)	0:46.72 [8] (0:12.07)	0:34.65 [8] (0:11.22)	0:23.43 [6] (0:11.52)	0:11.91 [4] (0:11.91)
Average Speed [km/h]	43.8	62.1	61.4	60.2	64.2	62.6	60.5
Top Speed [km/h]	59.5	63.5	62.4	62.1	66.4	64.2	62.8
Avg. Dist. to Rail [m]	5.0	0.6	0.7	1.2	3.3	4.8	6.2
Avg. Stride Freq. [Hz]	2.1	2.4	2.4	2.3	2.4	2.4	2.3
Avg. Stride Length [m]	5.6	7.2	7.2	7.1	7.4	7.4	7.2





Report Created: Fri 8 March 2024 18:15 GMT+10

[] Ranking at each section and finish

-:--- No data available at this section

NA No data available



Page 7/17

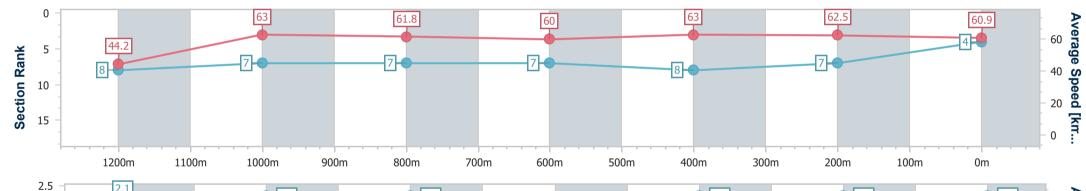
Horse/Jockey Name	Bold Rouge	
Final Rank	4	-
Fastest Section Time (Section)	0:08.16 (Overall)	Race 6: BR
Top Speed [km/h] (Section)	64.7 (1200m)	
Race State	Finished	Track R

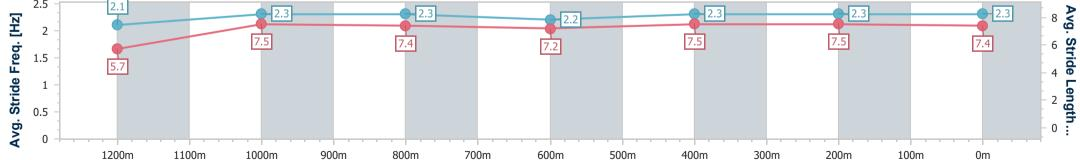
Race 6: BROWN BROTHERS QTIS Maiden Handicap - 1300m

08 March 2024 - 16:43

Track Rating: Soft 5, Weather: Fine, Rail Position: +4.5m

Section	Overall	1200m	1000m	800m	600m	400m	200m			
Section Times	1:18.33 [4] (0:08.16)	1:10.17 [8] (0:11.42)	0:58.75 [7] (0:11.71)	0:47.04 [7] (0:12.21)	0:34.83 [7] (0:11.45)	0:23.38 [8] (0:11.54)	0:11.84 [7] (0:11.84)			
Average Speed [km/h]	44.2	63.0	61.8	60.0	63.0	62.5	60.9			
Top Speed [km/h]	60.3	64.7	62.6	61.0	63.8	64.3	62.9			
Avg. Dist. to Rail [m]	3.8	1.3	0.7	2.3	5.1	8.0	9.2			
Avg. Stride Freq. [Hz]	2.1	2.3	2.3	2.2	2.3	2.3	2.3			
Avg. Stride Length [m]	5.7	7.5	7.4	7.2	7.5	7.5	7.4			





Report Created: Fri 8 March 2024 18:15 GMT+10

[] Ranking at each section and finish

-:--- No data available at this section

NA No data available



Page 8/17

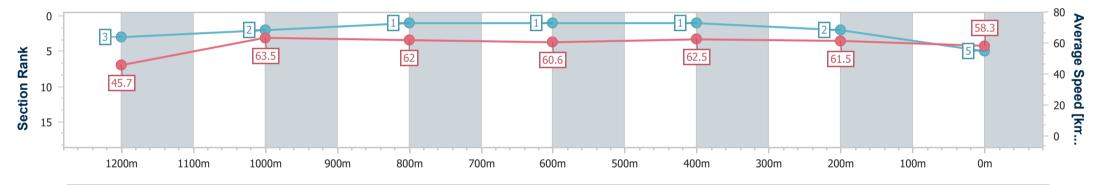
Horse/Jockey Name	Fresh Powder
Final Rank	5
Fastest Section Time (Section)	0:07.87 (Overall)
Top Speed [km/h] (Section)	66.0 (1200m)
Race State	Finished

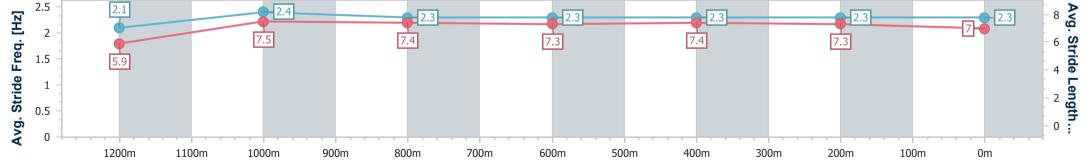
Race 6: BROWN BROTHERS QTIS Maiden Handicap - 1300m

08 March 2024 - 16:43

Track Rating: Soft 5, Weather: Fine, Rail Position: +4.5m

Section	Overall	1200m	1000m	800m	600m	400m	200m			
Section Times	1:18.45 [5] (0:07.87)	1:10.58 [3] (0:11.36)	0:59.22 [2] (0:11.52)	0:47.70 [1] (0:12.10)	0:35.60 [1] (0:11.57)	0:24.03 [1] (0:11.71)	0:12.32 [2] (0:12.32)			
Average Speed [km/h]	45.7	63.5	62.0	60.6	62.5	61.5	58.3			
Top Speed [km/h]	63.6	66.0	64.6	62.1	64.0	64.0	60.6			
Avg. Dist. to Rail [m]	1.4	0.8	0.8	2.3	4.7	3.9	3.2			
Avg. Stride Freq. [Hz]	2.1	2.4	2.3	2.3	2.3	2.3	2.3			
Avg. Stride Length [m]	5.9	7.5	7.4	7.3	7.4	7.3	7.0			





Report Created: Fri 8 March 2024 18:15 GMT+10

[] Ranking at each section and finish

-:--- No data available at this section

NA No data available



Page 9/17

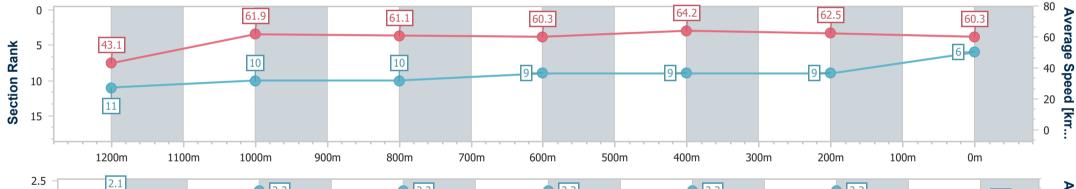
Horse/Jockey Name	Croagh Patrick
Final Rank	6
Fastest Section Time (Section)	0:08.38 (Overall)
Top Speed [km/h] (Section)	65.7 (600m)
Race State	Finished

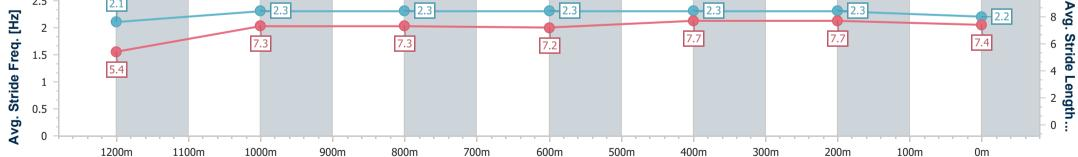
Race 6: BROWN BROTHERS QTIS Maiden Handicap - 1300m

08 March 2024 - 16:43

Track Rating: Soft 5, Weather: Fine, Rail Position: +4.5m

Section	Overall	1200m	1000m	800m	600m	400m	200m	
Section Times	1:18.49 [6] (0:08.38)	1:10.11 [11] (0:11.69)	0:58.42 [10] (0:11.67)	0:46.75 [10] (0:12.05)	0:34.70 [9] (0:11.24)	0:23.46 [9] (0:11.49)	0:11.97 [9] (0:11.97)	
Average Speed [km/h]	43.1	61.9	61.1	60.3	64.2	62.5	60.3	
Top Speed [km/h]	58.7	63.1	62.0	61.9	65.7	65.2	62.0	
Avg. Dist. to Rail [m]	8.9	1.2	1.3	1.4	3.3	4.8	5.2	
Avg. Stride Freq. [Hz]	2.1	2.3	2.3	2.3	2.3	2.3	2.2	
Avg. Stride Length [m]	5.4	7.3	7.3	7.2	7.7	7.7	7.4	





Report Created: Fri 8 March 2024 18:15 GMT+10

[] Ranking at each section and finish

-:--- No data available at this section

NA No data available



Page 10/17

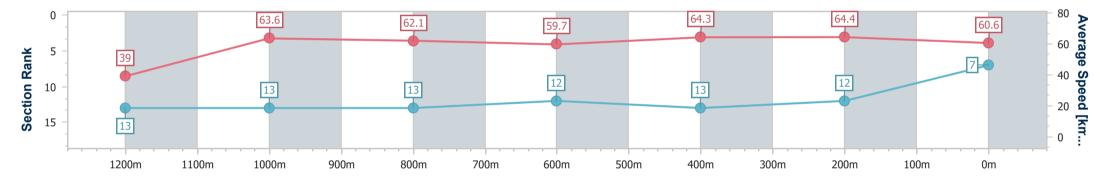
	Horse/Jockey Name	Isle Eight
	Final Rank	7
	Fastest Section Time (Section)	0:09.24 (Overall)
	Top Speed [km/h] (Section)	66.8 (600m)
	Race State	Finished

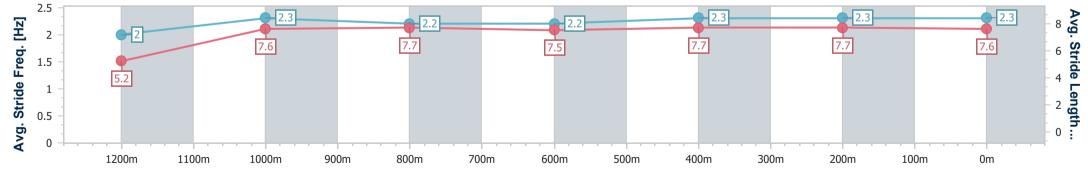
Race 6: BROWN BROTHERS QTIS Maiden Handicap - 1300m

08 March 2024 - 16:43

Track Rating: Soft 5, Weather: Fine, Rail Position: +4.5m

Section	Overall	1200m	1000m	800m	600m	400m	200m			
Section Times	1:18.58 [7] (0:09.24)	1:09.34 [13] (0:11.30)	0:58.04 [13] (0:11.59)	0:46.45 [13] (0:12.19)	0:34.26 [12] (0:11.21)	0:23.05 [13] (0:11.19)	0:11.86 [12] (0:11.86)			
Average Speed [km/h]	39.0	63.6	62.1	59.7	64.3	64.4	60.6			
Top Speed [km/h]	61.7	65.8	64.1	62.5	66.8	66.6	62.3			
Avg. Dist. to Rail [m]	3.7	0.6	0.2	1.5	2.9	3.9	4.6			
Avg. Stride Freq. [Hz]	2.0	2.3	2.2	2.2	2.3	2.3	2.3			
Avg. Stride Length [m]	5.2	7.6	7.7	7.5	7.7	7.7	7.6			





Report Created: Fri 8 March 2024 18:15 GMT+10

[] Ranking at each section and finish

-:--- No data available at this section

NA No data available



Page 11/17

	Daunting Lady	Horse/Jockey Name	
Rockhampton QLD Prof	8	Final Rank	
Race 6: BROWN BROTHERS QTIS Maide	0:08.36 (Overall)	Fastest Section Time (Section)	
08 March 2024 - 16:43	66.6 (600m)	Top Speed [km/h] (Section)	
Track Rating: Soft 5, Weather: Fine, Ra	Finished	Race State	

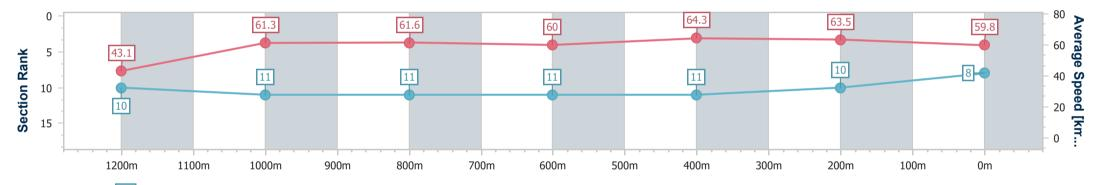
ofessional

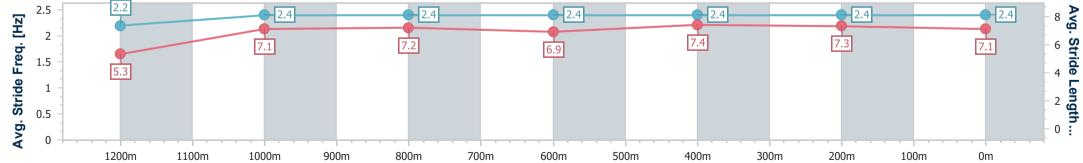
iden Handicap - 1300m

:43

Rail Position: +4.5m

Section	Overall	1200m	1000m	800m	600m	400m	200m			
Section Times	1:18.63 [8] (0:08.36)	1:10.27 [10] (0:11.82)	0:58.45 [11] (0:11.67)	0:46.78 [11] (0:12.18)	0:34.60 [11] (0:11.22)	0:23.38 [11] (0:11.35)	0:12.03 [10] (0:12.03)			
Average Speed [km/h]	43.1	61.3	61.6	60.0	64.3	63.5	59.8			
Top Speed [km/h]	57.4	62.7	62.8	62.7	66.6	66.2	62.2			
Avg. Dist. to Rail [m]	11.4	2.1	0.5	2.0	4.6	8.5	9.3			
Avg. Stride Freq. [Hz]	2.2	2.4	2.4	2.4	2.4	2.4	2.4			
Avg. Stride Length [m]	5.3	7.1	7.2	6.9	7.4	7.3	7.1			





Report Created: Fri 8 March 2024 18:15 GMT+10

Ranking at each section and finish 11

No data available at this section -0----

NA No data available



Page 12/17

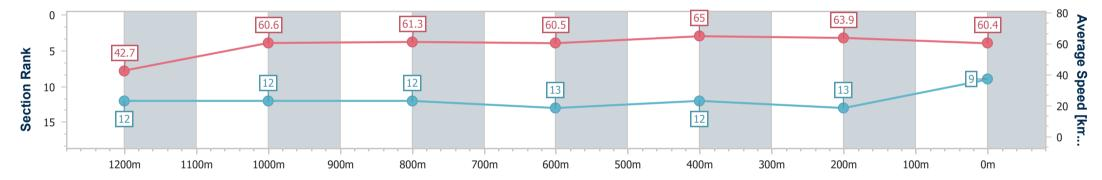
Horse/Jockey Name	Ready To Groove	
Final Rank	9	Rockh
Fastest Section Time (Section)	0:08.45 (Overall)	Race 6: BROWN BR
Top Speed [km/h] (Section)	66.7 (400m)	-
Race State	Finished	Track Rating: So

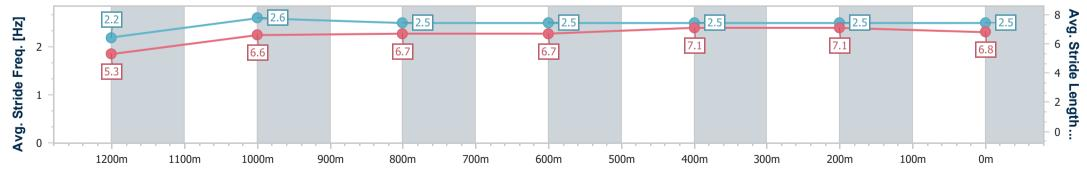
Race 6: BROWN BROTHERS QTIS Maiden Handicap - 1300m

08 March 2024 - 16:43

Track Rating: Soft 5, Weather: Fine, Rail Position: +4.5m

Section	Overall	1200m	1000m	800m	600m	400m	200m			
Section Times	1:18.68 [9] (0:08.45)	1:10.23 [12] (0:11.90)	0:58.33 [12] (0:11.75)	0:46.58 [12] (0:12.30)	0:34.28 [13] (0:11.09)	0:23.19 [12] (0:11.27)	0:11.92 [13] (0:11.92)			
Average Speed [km/h]	42.7	60.6	61.3	60.5	65.0	63.9	60.4			
Top Speed [km/h]	57.2	62.5	62.9	63.6	66.6	66.7	61.9			
Avg. Dist. to Rail [m]	7.3	1.1	0.9	4.2	2.5	3.0	3.4			
Avg. Stride Freq. [Hz]	2.2	2.6	2.5	2.5	2.5	2.5	2.5			
Avg. Stride Length [m]	5.3	6.6	6.7	6.7	7.1	7.1	6.8			





Report Created: Fri 8 March 2024 18:15 GMT+10

[] Ranking at each section and finish

-:--- No data available at this section

NA No data available

Page 13/17

Horse/Jockey Name	Tour De Field
Final Rank	10
Fastest Section Time (Section)	0:07.89 (Overall)
Top Speed [km/h] (Section)	66.3 (1000m)
Race State	Finished

Race 6: BROWN BROTHERS QTIS Maiden Handicap - 1300m

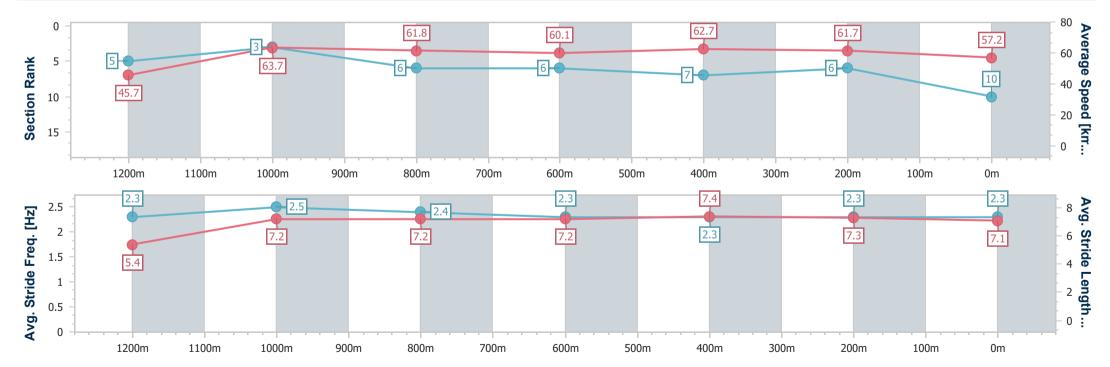
08 March 2024 - 16:43

Track Rating: Soft 5, Weather: Fine, Rail Position: +4.5m

Page 14/17

data processed by

Section	Overall	1200m	1000m	800m	600m	400m	200m
Section Times	1:19.11 [10] (0:07.89)	1:11.22 [5] (0:11.39)	0:59.83 [3] (0:11.83)	0:48.00 [6] (0:12.22)	0:35.78 [6] (0:11.51)	0:24.27 [7] (0:11.65)	0:12.62 [6] (0:12.62)
Average Speed [km/h]	45.7	63.7	61.8	60.1	62.7	61.7	57.2
Top Speed [km/h]	61.4	65.3	66.3	62.4	64.8	64.1	59.6
Avg. Dist. to Rail [m]	10.6	5.4	2.9	2.7	4.8	7.3	7.7
Avg. Stride Freq. [Hz]	2.3	2.5	2.4	2.3	2.3	2.3	2.3
Avg. Stride Length [m]	5.4	7.2	7.2	7.2	7.4	7.3	7.1



Report Created: Fri 8 March 2024 18:15 GMT+10

[] Ranking at each section and finish

-:--- No data available at this section

NA No data available

Horse/Jockey Name	Masonry Man
Final Rank	11
Fastest Section Time (Section)	0:07.85 (Overall)
Top Speed [km/h] (Section)	65.4 (1000m)
Race State	Finished

Race 6: BROWN BROTHERS QTIS Maiden Handicap - 1300m

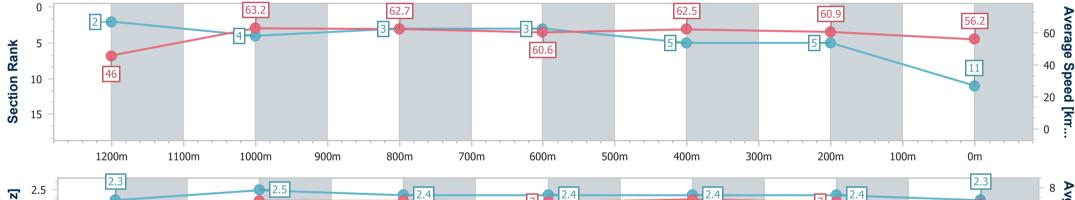
08 March 2024 - 16:43

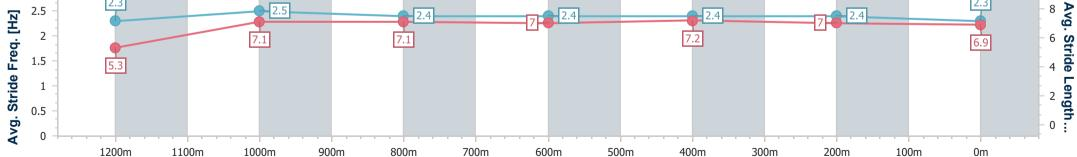
Track Rating: Soft 5, Weather: Fine, Rail Position: +4.5m

Page 15/17

data processed by

Section	Overall	1200m	1000m	800m	600m	400m	200m			
Section Times	1:19.27 [11] (0:07.85)	1:11.42 [2] (0:11.44)	0:59.98 [4] (0:11.53)	0:48.45 [3] (0:12.24)	0:36.21 [3] (0:11.58)	0:24.63 [5] (0:11.81)	0:12.82 [5] (0:12.82)			
Average Speed [km/h]	46.0	63.2	62.7	60.6	62.5	60.9	56.2			
Top Speed [km/h]	62.0	64.5	65.4	61.9	63.7	63.5	59.6			
Avg. Dist. to Rail [m]	7.2	3.2	0.9	3.8	5.8	7.0	7.7			
Avg. Stride Freq. [Hz]	2.3	2.5	2.4	2.4	2.4	2.4	2.3			
Avg. Stride Length [m]	5.3	7.1	7.1	7.0	7.2	7.0	6.9			





Report Created: Fri 8 March 2024 18:15 GMT+10

[] Ranking at each section and finish

-:--- No data available at this section

NA No data available

<u> </u>	

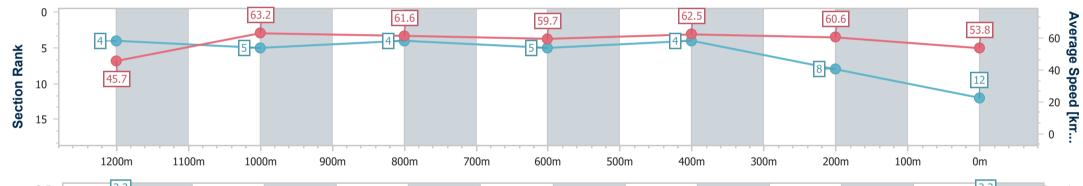
Horse/Jockey Name	Potestas
Final Rank	12
Fastest Section Time (Section)	0:07.88 (Overall)
Top Speed [km/h] (Section)	64.9 (1000m)
Race State	Finished

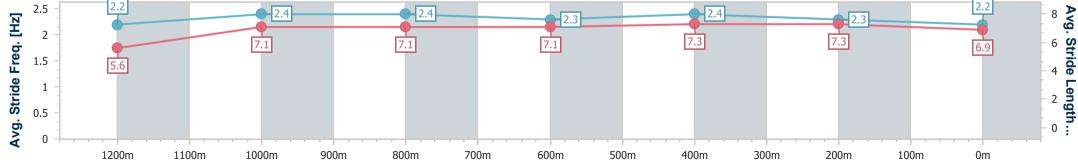
Race 6: BROWN BROTHERS QTIS Maiden Handicap - 1300m

08 March 2024 - 16:43

Track Rating: Soft 5, Weather: Fine, Rail Position: +4.5m

Section	Overall	1200m	1000m	800m	600m	400m	200m			
Section Times	1:19.88 [12] (0:07.88)	1:12.00 [4] (0:11.44)	1:00.56 [5] (0:11.61)	0:48.95 [4] (0:12.17)	0:36.78 [5] (0:11.52)	0:25.26 [4] (0:11.88)	0:13.38 [8] (0:13.38)			
Average Speed [km/h]	45.7	63.2	61.6	59.7	62.5	60.6	53.8			
Top Speed [km/h]	62.3	64.1	64.9	61.0	63.8	63.1	58.3			
Avg. Dist. to Rail [m]	4.2	1.1	1.0	1.5	3.1	4.0	4.8			
Avg. Stride Freq. [Hz]	2.2	2.4	2.4	2.3	2.4	2.3	2.2			
Avg. Stride Length [m]	5.6	7.1	7.1	7.1	7.3	7.3	6.9			





Report Created: Fri 8 March 2024 18:15 GMT+10

[] Ranking at each section and finish

-:--- No data available at this section

NA No data available



Page 16/17

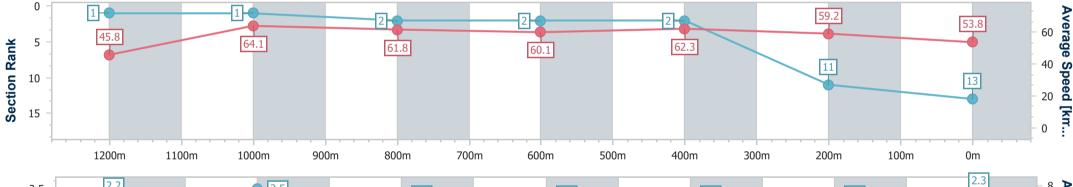
Horse/Jockey Name	Two Of Us
Final Rank	13
Fastest Section Time (Section)	0:07.85 (Overall)
Top Speed [km/h] (Section)	65.2 (1200m)
Race State	Finished

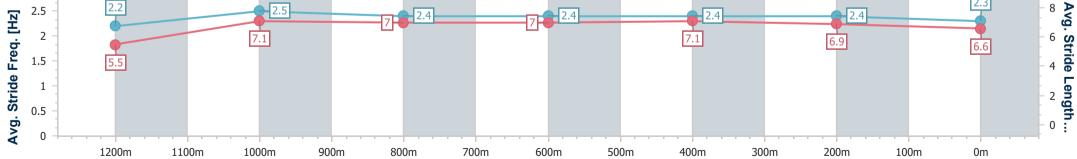
Race 6: BROWN BROTHERS QTIS Maiden Handicap - 1300m

08 March 2024 - 16:43

Track Rating: Soft 5, Weather: Fine, Rail Position: +4.5m

Section	Overall	1200m	1000m	800m	600m	400m	200m			
Section Times	1:20.00 [13] (0:07.85)	1:12.15 [1] (0:11.21)	1:00.94 [1] (0:11.70)	0:49.24 [2] (0:12.13)	0:37.11 [2] (0:11.55)	0:25.56 [2] (0:12.19)	0:13.37 [11] (0:13.37)			
Average Speed [km/h]	45.8	64.1	61.8	60.1	62.3	59.2	53.8			
Top Speed [km/h]	62.0	65.2	63.3	61.4	62.7	61.4	57.0			
Avg. Dist. to Rail [m]	1.6	0.8	0.8	2.0	1.0	0.6	0.8			
Avg. Stride Freq. [Hz]	2.2	2.5	2.4	2.4	2.4	2.4	2.3			
Avg. Stride Length [m]	5.5	7.1	7.0	7.0	7.1	6.9	6.6			





Report Created: Fri 8 March 2024 18:15 GMT+10

[] Ranking at each section and finish

-:--- No data available at this section

NA No data available



Page 17/17