

Race 1: HRX TRANSPORT Class 1 Handicap - 1200m

09 March 2024 - 17:21

Track Rating: Good 4, Weather: Fine, Rail Position: +1m Entire



Section Field		5				Overall 1:13.56 (0:13.29)	1000m 1:00.27 (0:11.48)	800m 0:48.79 (0:11.79)	600m 0:37.00 (0:12.48)	400m 0:24.52 (0:12.20)	200m 0:12.32 (0:12.32)		Last 600m 0:37.00	
Rank	TAB	3 Horse/Jockey	Barrier	Top Speed [km/h]	Fastest Section							Margin		Distance Travelled [m]
1	5	DEPTH CHARGE	5	67.8	0:11.35	1:13.56 [1]	1:00.11 [2]	0:48.76 [2]	0:37.00 [1]	0:24.52 [1]	0:12.32 [1]	1:13.56	0:37.00	
		Georgina Cartwright		1000m	1000m	(0:13.45)	(0:11.35)	(0:11.76)	(0:12.48)	(0:12.20)	(0:12.32)			
2	7	PUREZZA	7	66.7	0:11.31	1:13.70 [2]	0:59.98 [6]	0:48.67 [5]	0:36.68 [6]	0:24.20 [6]	0:12.07 [2]	0.8L	0:36.68	+1
		Olivia Webb		1000m	1000m	(0:13.72)	(0:11.31)	(0:11.99)	(0:12.48)	(0:12.13)	(0:12.07)			
3	2	TAKE A PICTURE	2	64.9	0:11.49	1:13.86 [3]	1:00.36 [3]	0:48.87 [4]	0:37.03 [3]	0:24.45 [4]	0:12.06 [4]	1.6L	0:37.03	-5
		Nathan Fazackerley		1000m	1000m	(0:13.50)	(0:11.49)	(0:11.84)	(0:12.58)	(0:12.39)	(0:12.06)			
4	1	TOKYO BANDIT	1	67.7	0:11.34	1:13.93 [4]	0:59.87 [8]	0:48.53 [8]	0:36.70 [7]	0:24.34 [7]	0:11.91 [7]	1.9L	0:36.70	-9
		Jake Molloy		1000m	1000m	(0:14.06)	(0:11.34)	(0:11.83)	(0:12.36)	(0:12.43)	(0:11.91)			
5	6	MIKKI EIGHT	6	66.0	0:11.29	1:13.96 [5]	0:59.47 [10]	0:48.18 [10]	0:36.53 [9]	0:24.15 [8]	0:12.03 [5]	2.1L	0:36.53	-2
		Nozi Tomizawa		1000m	1000m	(0:14.49)	(0:11.29)	(0:11.65)	(0:12.38)	(0:12.12)	(0:12.03)			
6	11	ELECTRIC	11	64.8	0:11.48	1:14.58 [6]	1:00.94 [5]	0:49.46 [6]	0:37.67 [5]	0:25.29 [2]	0:12.79 [3]	5.6L	0:37.67	-1
		Melea Castle		Overall	1000m	(0:13.64)	(0:11.48)	(0:11.79)	(0:12.38)	(0:12.50)	(0:12.79)			
7	8	THE REAL SAINT	8	64.9	0:11.55	1:14.90 [7]	1:00.77 [9]	0:49.22 [9]	0:37.44 [10]	0:25.06 [9]	0:12.81 [9]	7.4L	0:37.44	+3
		Stacey Callow		1000m	1000m	(0:14.13)	(0:11.55)	(0:11.78)	(0:12.38)	(0:12.25)	(0:12.81)			
8	13	WHISTLIN' RULER	13	67.0	0:11.44	1:15.02 [8]	1:01.49 [4]	0:50.05 [3]	0:38.19 [3]	0:25.58 [5]	0:12.98 [8]	7.9L	0:38.19	+0
		Tyler Leslight		1000m	1000m	(0:13.53)	(0:11.44)	(0:11.86)	(0:12.61)	(0:12.60)	(0:12.98)			
9	10	ROAR HIDE	10	65.1	0:11.48	1:15.28 [9]	1:01.99 [1]	0:50.51 [1]	0:38.58 [2]	0:25.99 [3]	0:13.28 [6]	9.4L	0:38.58	-3
		Montanna Savva		1000m	1000m	(0:13.29)	(0:11.48)	(0:11.93)	(0:12.59)	(0:12.71)	(0:13.28)			
10	9	YOURALLTHAT	9	65.0	0:11.49	1:15.59 [10]	1:01.70 [7]	0:50.21 [7]	0:38.25 [8]	0:25.56 [10]	0:13.08 [10]	11.2L	0:38.25	+1
		Madeleine Wishart		Overall	1000m	(0:13.89)	(0:11.49)	(0:11.96)	(0:12.69)	(0:12.48)	(0:13.08)			

Scratched: Gotebo (#4), Sukiche (#12), Cygnet River (#3)

Report Created: Sat 9 March 2024 21:21 GMT+10 (Note: Timing is based on position data)

[] Ranking at each section and finish .:-..- No data available at this section

NA No data available

SCN Saddle cloth number
DNF Did not finish

DNT Did not track



Page 1/11



Horse/Jockey Name Final Rank Fastest Section Time (Section) Top Speed [km/h] (Section) Race State Depth Charge 0:11.35 (1000m) 67.8 (1000m) Finished



Toowoomba QLD Professional

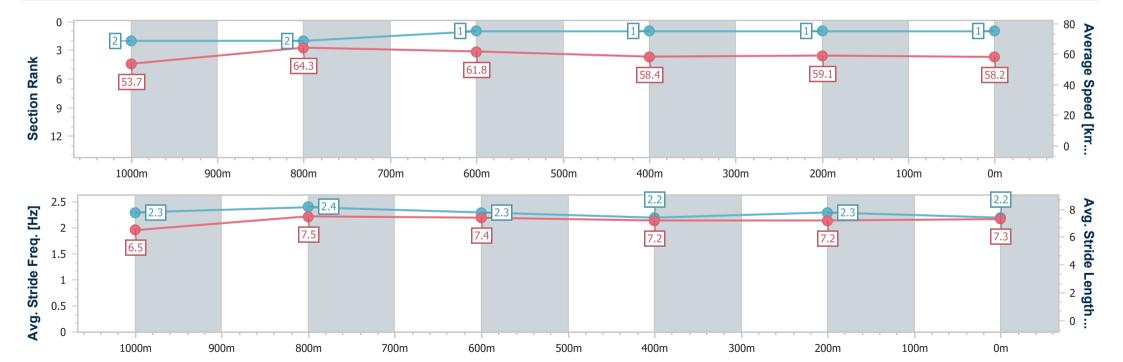
Race 1: HRX TRANSPORT Class 1 Handicap - 1200m



09 March 2024 - 17:21

Track Rating: Good 4, Weather: Fine, Rail Position: +1m Entire

Section	Overall	1000m	800m	600m	400m	200m			
Section Times	1:13.56 [1] (0:13.45)	1:00.11 [2] (0:11.35)	0:48.76 [2] (0:11.76)	0:37.00 [1] (0:12.48)	0:24.52 [1] (0:12.20)	0:12.32 [1] (0:12.32)			
Average Speed [km/h]	53.7	64.3	61.8	58.4	59.1	58.2			
Top Speed [km/h]	67.8	67.8	64.8	59.8	59.9	59.1			
Avg. Dist. to Rail [m]	6.0	3.8	3.0	2.3	0.6	0.9			
Avg. Stride Freq. [Hz]	2.3	2.4	2.3	2.2	2.3	2.2			
Avg. Stride Length [m]	6.5	7.5	7.4	7.2	7.2	7.3			



Report Created: Sat 9 March 2024 21:21 GMT+10

[] Ranking at each section and finish

-:--- No data available at this section

NA No data available



Page 2/11



Horse/Jockey Name Purezza Final Rank 2 Fastest Section Time (Section) 0:11.31 (1000m) Top Speed [km/h] (Section) 66.7 (1000m) Race State Finished



Toowoomba QLD Professional

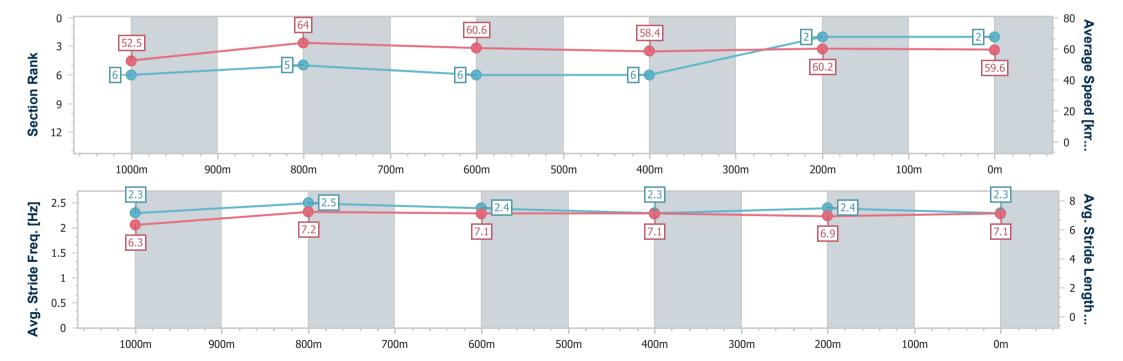
Race 1: HRX TRANSPORT Class 1 Handicap - 1200m



09 March 2024 - 17:21

Track Rating: Good 4, Weather: Fine, Rail Position: +1m Entire

Section	Overall	1000m	800m	600m	400m	200m			
Section Times	1:13.70 [2] (0:13.72)	0:59.98 [6] (0:11.31)	0:48.67 [5] (0:11.99)	0:36.68 [6] (0:12.48)	0:24.20 [6] (0:12.13)	0:12.07 [2] (0:12.07)			
Average Speed [km/h]	52.5	64.0	60.6	58.4	60.2	59.6			
Top Speed [km/h]	66.4	66.7	61.7	60.1	61.1	60.6			
Avg. Dist. to Rail [m]	5.8	1.4	2.7	2.9	3.2	2.1			
Avg. Stride Freq. [Hz]	2.3	2.5	2.4	2.3	2.4	2.3			
Avg. Stride Length [m]	6.3	7.2	7.1	7.1	6.9	7.1			



Report Created: Sat 9 March 2024 21:21 GMT+10

[] Ranking at each section and finish

-:--- No data available at this section

NA No data available



Page 3/11



Horse/Jockey Name Take A Picture Final Rank 3 Fastest Section Time (Section) Top Speed [km/h] (Section) Race State Take A Picture 64.9 (1000m) Finished



Toowoomba QLD Professional

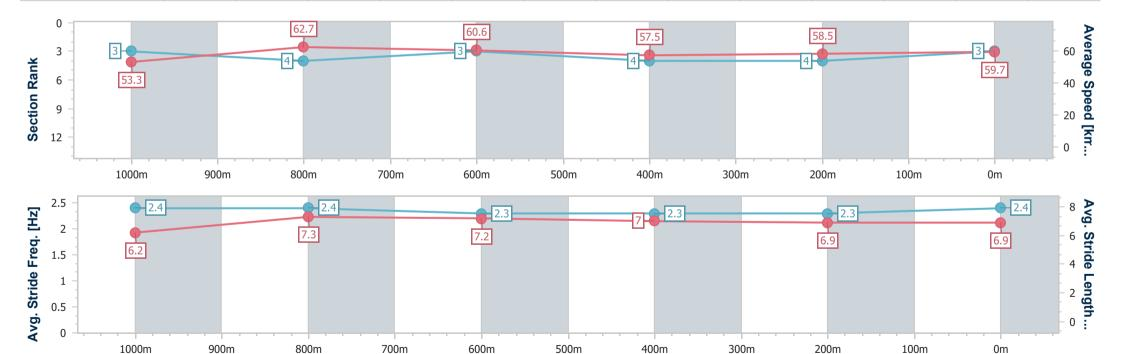
Race 1: HRX TRANSPORT Class 1 Handicap - 1200m



09 March 2024 - 17:21

Track Rating: Good 4, Weather: Fine, Rail Position: +1m Entire

Section	Overall	1000m	800m	600m	400m	200m
Section Times	1:13.86 [3] (0:13.50)	1:00.36 [3] (0:11.49)	0:48.87 [4] (0:11.84)	0:37.03 [3] (0:12.58)	0:24.45 [4] (0:12.39)	0:12.06 [4] (0:12.06)
Average Speed [km/h]	53.3	62.7	60.6	57.5	58.5	59.7
Top Speed [km/h]	64.4	64.9	62.7	59.4	60.6	61.2
Avg. Dist. to Rail [m]	2.1	0.4	0.4	0.8	1.7	0.7
Avg. Stride Freq. [Hz]	2.4	2.4	2.3	2.3	2.3	2.4
Avg. Stride Length [m]	6.2	7.3	7.2	7.0	6.9	6.9



Report Created: Sat 9 March 2024 21:21 GMT+10

[] Ranking at each section and finish

-:--- No data available at this section





Horse/Jockey Name Final Rank Fastest Section Time (Section) Top Speed [km/h] (Section) Race State Tokyo Bandit 4 0:11.34 (1000m) 67.7 (1000m) Finished



Toowoomba QLD Professional

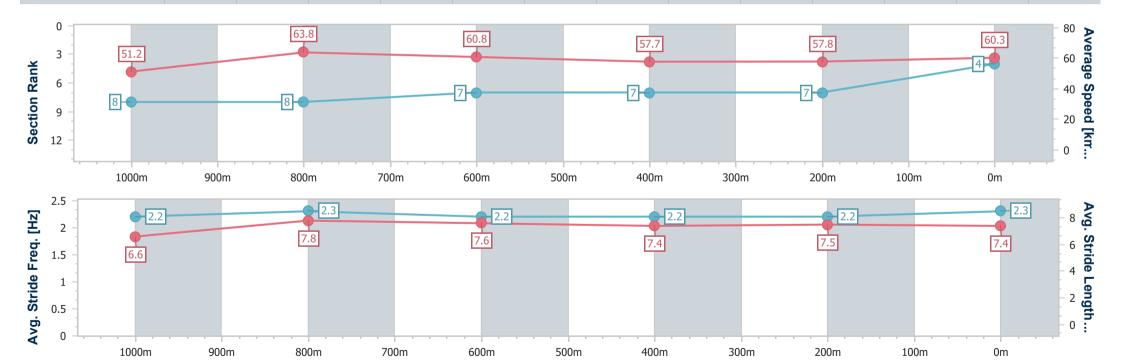
Race 1: HRX TRANSPORT Class 1 Handicap - 1200m



09 March 2024 - 17:21

Track Rating: Good 4, Weather: Fine, Rail Position: +1m Entire

Section	Overall	1000m	800m	600m	400m	200m
Section Times	1:13.93 [4] (0:14.06)	0:59.87 [8] (0:11.34)	0:48.53 [8] (0:11.83)	0:36.70 [7] (0:12.36)	0:24.34 [7] (0:12.43)	0:11.91 [7] (0:11.91)
Average Speed [km/h]	51.2	63.8	60.8	57.7	57.8	60.3
Top Speed [km/h]	67.5	67.7	62.0	59.4	61.1	61.2
Avg. Dist. to Rail [m]	3.2	0.6	0.3	1.1	1.0	0.9
Avg. Stride Freq. [Hz]	2.2	2.3	2.2	2.2	2.2	2.3
Avg. Stride Length [m]	6.6	7.8	7.6	7.4	7.5	7.4



Report Created: Sat 9 March 2024 21:21 GMT+10

[] Ranking at each section and finish

-:--- No data available at this section





Horse/Jockey Name Mikki Eight Final Rank 5 Fastest Section Time (Section) 0:11.29 (1000m) Top Speed [km/h] (Section) 66.0 (1000m) Race State Finished



Toowoomba QLD Professional

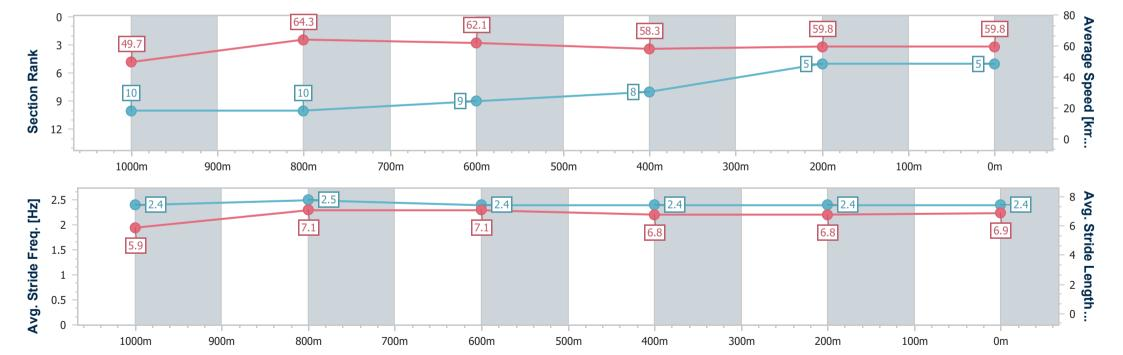
Race 1: HRX TRANSPORT Class 1 Handicap - 1200m



09 March 2024 - 17:21

Track Rating: Good 4, Weather: Fine, Rail Position: +1m Entire

Section	Overall	1000m	800m	600m	400m	200m			
Section Times	1:13.96 [5] (0:14.49)	0:59.47 [10] (0:11.29)	0:48.18 [10] (0:11.65)	0:36.53 [9] (0:12.38)	0:24.15 [8] (0:12.12)	0:12.03 [5] (0:12.03)			
Average Speed [km/h]	49.7	64.3	62.1	58.3	59.8	59.8			
Top Speed [km/h]	65.3	66.0	63.1	60.1	61.1	60.8			
Avg. Dist. to Rail [m]	5.4	2.0	1.4	1.2	2.5	3.1			
Avg. Stride Freq. [Hz]	2.4	2.5	2.4	2.4	2.4	2.4			
Avg. Stride Length [m]	5.9	7.1	7.1	6.8	6.8	6.9			



Report Created: Sat 9 March 2024 21:21 GMT+10

[] Ranking at each section and finish

-:--- No data available at this section





Race State

Horse/Jockey Name Electric Final Rank 6 Fastest Section Time (Section) 0:11.48 (1000m) Top Speed [km/h] (Section) 64.8 (Overall)

Finished



Toowoomba QLD Professional

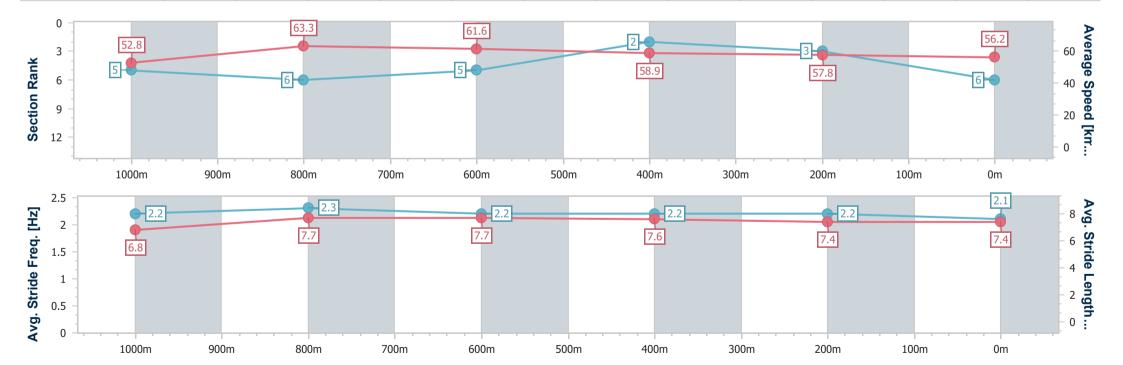
Race 1: HRX TRANSPORT Class 1 Handicap - 1200m



09 March 2024 - 17:21

Track Rating: Good 4, Weather: Fine, Rail Position: +1m Entire

Section	Overall	1000m	800m	600m	400m	200m
Section Times	1:14.58 [6] (0:13.64)	1:00.94 [5] (0:11.48)	0:49.46 [6] (0:11.79)	0:37.67 [5] (0:12.38)	0:25.29 [2] (0:12.50)	0:12.79 [3] (0:12.79)
Average Speed [km/h]	52.8	63.3	61.6	58.9	57.8	56.2
Top Speed [km/h]	64.8	64.5	62.9	60.1	58.7	58.2
Avg. Dist. to Rail [m]	6.1	2.6	2.7	2.2	1.2	1.0
Avg. Stride Freq. [Hz]	2.2	2.3	2.2	2.2	2.2	2.1
Avg. Stride Length [m]	6.8	7.7	7.7	7.6	7.4	7.4



Report Created: Sat 9 March 2024 21:21 GMT+10

[] Ranking at each section and finish

-:--- No data available at this section

NA No data available



Page 7/11



Horse/Jockey Name The Real Saint Final Rank 7 Fastest Section Time (Section) Top Speed [km/h] (Section) Race State The Real Saint 6 64.9 (1000m) Finished



Toowoomba QLD Professional

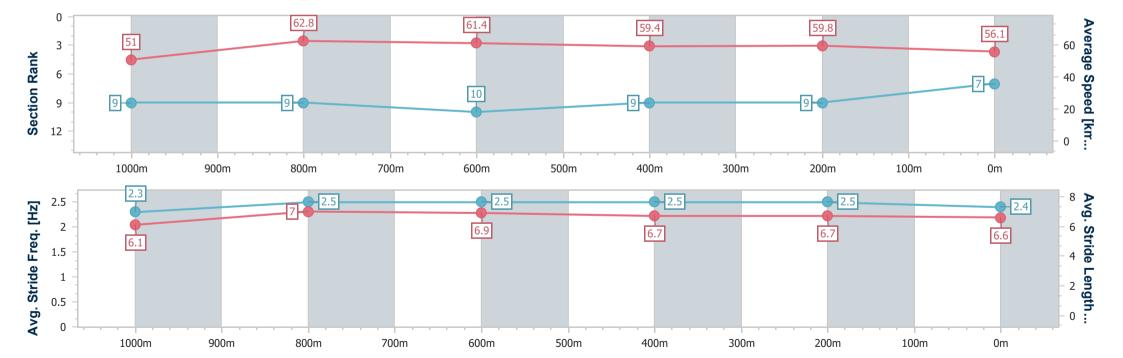
Race 1: HRX TRANSPORT Class 1 Handicap - 1200m



09 March 2024 - 17:21

Track Rating: Good 4, Weather: Fine, Rail Position: +1m Entire

Section	Overall	1000m	800m	600m	400m	200m
Section Times	1:14.90 [7] (0:14.13)	1:00.77 [9] (0:11.55)	0:49.22 [9] (0:11.78)	0:37.44 [10] (0:12.38)	0:25.06 [9] (0:12.25)	0:12.81 [9] (0:12.81)
Average Speed [km/h]	51.0	62.8	61.4	59.4	59.8	56.1
Top Speed [km/h]	64.7	64.9	63.2	61.0	60.4	59.7
Avg. Dist. to Rail [m]	8.2	2.2	1.7	3.5	4.9	3.5
Avg. Stride Freq. [Hz]	2.3	2.5	2.5	2.5	2.5	2.4
Avg. Stride Length [m]	6.1	7.0	6.9	6.7	6.7	6.6



Report Created: Sat 9 March 2024 21:21 GMT+10

[] Ranking at each section and finish

-:--- No data available at this section

NA No data available



Page 8/11



Horse/Jockey Name Whistlin' Ruler Final Rank 8 Fastest Section Time (Section) 0:11.44 (1000m) Top Speed [km/h] (Section) 67.0 (1000m) Race State Finished



Toowoomba QLD Professional

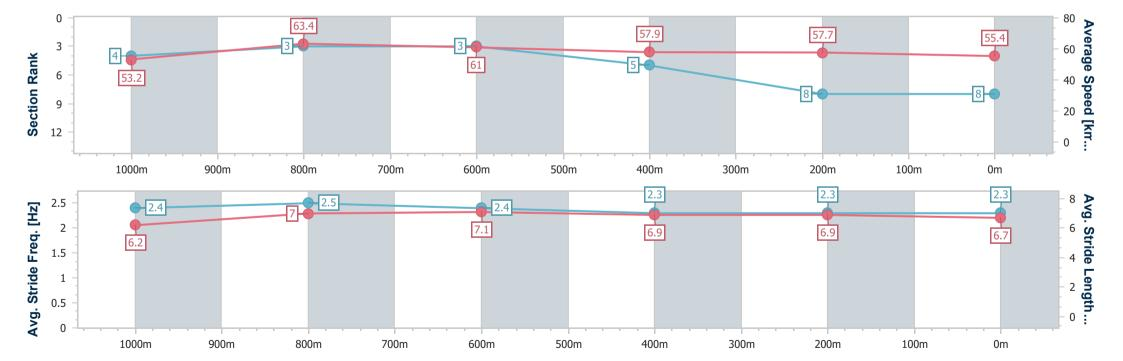
Race 1: HRX TRANSPORT Class 1 Handicap - 1200m



09 March 2024 - 17:21

Track Rating: Good 4, Weather: Fine, Rail Position: +1m Entire

Section	Overall	1000m	800m	600m	400m	200m
Section Times	1:15.02 [8] (0:13.53)	1:01.49 [4] (0:11.44)	0:50.05 [3] (0:11.86)	0:38.19 [3] (0:12.61)	0:25.58 [5] (0:12.60)	0:12.98 [8] (0:12.98)
Average Speed [km/h]	53.2	63.4	61.0	57.9	57.7	55.4
Top Speed [km/h]	66.4	67.0	62.4	60.0	58.4	57.2
Avg. Dist. to Rail [m]	1.7	2.2	1.6	1.8	2.8	1.7
Avg. Stride Freq. [Hz]	2.4	2.5	2.4	2.3	2.3	2.3
Avg. Stride Length [m]	6.2	7.0	7.1	6.9	6.9	6.7



Report Created: Sat 9 March 2024 21:21 GMT+10

[] Ranking at each section and finish

-:--- No data available at this section





Horse/Jockey Name	Roar Hide
Final Rank	9
Fastest Section Time (Section)	0:11.48 (1000m)
Top Speed [km/h] (Section)	65.1 (1000m)
Race State	Finished



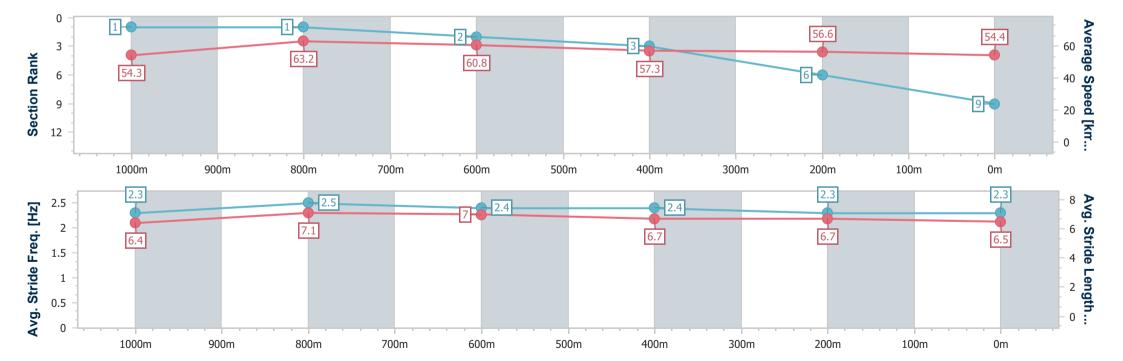
Race 1: HRX TRANSPORT Class 1 Handicap - 1200m



09 March 2024 - 17:21

Track Rating: Good 4, Weather: Fine, Rail Position: +1m Entire

Section	Overall	1000m	800m	600m	400m	200m			
Section Times	1:15.28 [9] (0:13.29)	1:01.99 [1] (0:11.48)	0:50.51 [1] (0:11.93)	0:38.58 [2] (0:12.59)	0:25.99 [3] (0:12.71)	0:13.28 [6] (0:13.28)			
Average Speed [km/h]	54.3	63.2	60.8	57.3	56.6	54.4			
Top Speed [km/h]	64.7	65.1	62.6	59.8	57.6	56.5			
Avg. Dist. to Rail [m]	3.3	2.3	1.7	0.5	0.2	0.4			
Avg. Stride Freq. [Hz]	2.3	2.5	2.4	2.4	2.3	2.3			
Avg. Stride Length [m]	6.4	7.1	7.0	6.7	6.7	6.5			



Report Created: Sat 9 March 2024 21:21 GMT+10

[] Ranking at each section and finish

-:--- No data available at this section

NA No data available



Page 10/11



Horse/Jockey Name Yourallthat Final Rank 10 Fastest Section Time (Section) Top Speed [km/h] (Section) Race State Yourallthat 0:11.49 (1000m) Finished



Toowoomba QLD Professional

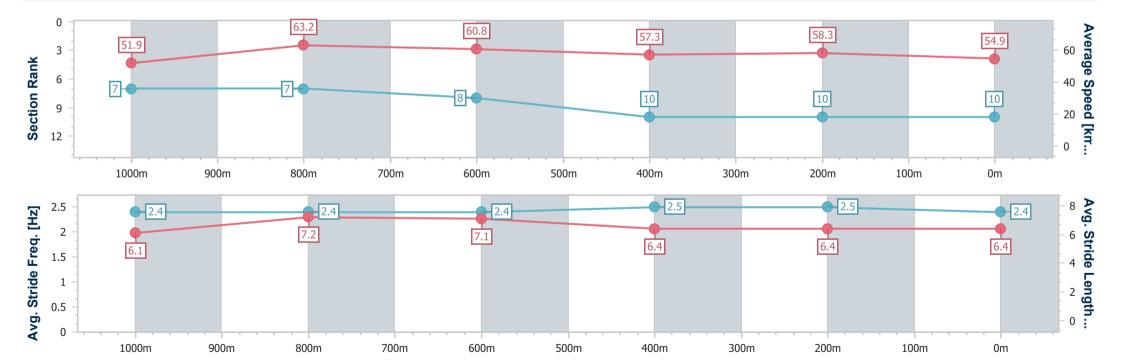
Race 1: HRX TRANSPORT Class 1 Handicap - 1200m



09 March 2024 - 17:21

Track Rating: Good 4, Weather: Fine, Rail Position: +1m Entire

Section	Overall	1000m	800m	600m	400m	200m
Section Times	1:15.59 [10] (0:13.89)	1:01.70 [7] (0:11.49)	0:50.21 [7] (0:11.96)	0:38.25 [8] (0:12.69)	0:25.56 [10] (0:12.48)	0:13.08 [10] (0:13.08)
Average Speed [km/h]	51.9	63.2	60.8	57.3	58.3	54.9
Top Speed [km/h]	65.0	64.9	61.7	58.6	59.4	58.2
Avg. Dist. to Rail [m]	6.4	2.6	2.6	1.6	2.2	2.5
Avg. Stride Freq. [Hz]	2.4	2.4	2.4	2.5	2.5	2.4
Avg. Stride Length [m]	6.1	7.2	7.1	6.4	6.4	6.4



Report Created: Sat 9 March 2024 21:21 GMT+10

[] Ranking at each section and finish

-:--- No data available at this section

NA No data available



Page 11/11



Race 2: HAPPY 50TH CHRIS DWYER BENCHMARK 70 Handicap - 1000m

09 March 2024 - 18:00



Track Rating: Good 4, Weather: Fine, Rail Position: +1m Entire

Section Field		}				Overall 1:00.50 (0:14.11)	800m 0:46.39 (0:10.91)	600m 0:35.48 (0:11.58)	400m 0:23.90 (0:11.96)	200m 0:11.94 (0:11.94)		Last 600m 0:35.48	
Rank	TAB	Horse/Jockey	Barrier	Top Speed [km/h]	Fastest Section						Margin		Distance Travelled [m]
1	10	SPOOKY SPIRIT	10	66.4	0:11.03	1:00.50 [1]	0:46.20 [6]	0:35.17 [5]	0:23.64 [4]	0:11.80 [3]	1:00.50	0:35.17	
		Nozi Tomizawa		800m	800m	(0:14.30)	(0:11.03)	(0:11.53)	(0:11.84)	(0:11.80)			
2	11	VONZITHER	11	66.6	0:11.28	1:00.75 [2]	0:46.48 [4]	0:35.20 [6]	0:23.65 [7]	0:11.84 [6]	1.5L	0:35.20	+13
		Karl Zechner		800m	800m	(0:14.27)	(0:11.28)	(0:11.55)	(0:11.81)	(0:11.84)			
3	9	KITRI	9	68.4	0:10.81	1:00.89 [3]	0:46.53 [7]	0:35.72 [4]	0:24.29 [1]	0:12.33 [2]	2.3L	0:35.72	+10
		Savannah McCann		Overall	800m	(0:14.36)	(0:10.81)	(0:11.43)	(0:11.96)	(0:12.33)			
4	5	INCOMPARABLE	5	66.0	0:11.27	1:00.94 [4]	0:46.24 [10]	0:34.97 [10]	0:23.52 [10]	0:11.83 [8]	2.5L	0:34.97	+7
		Jake Molloy		800m	800m	(0:14.70)	(0:11.27)	(0:11.45)	(0:11.69)	(0:11.83)			
5	1	RUSHEEN	1	67.4	0:10.89	1:01.00 [5]	0:46.87 [3]	0:35.98 [1]	0:24.38 [2]	0:12.44 [1]	2.7L	0:35.98	+11
		Georgina Cartwright		800m	800m	(0:14.13)	(0:10.89)	(0:11.60)	(0:11.94)	(0:12.44)			
6	3	FLANK SPEED	3	67.7	0:11.05	1:01.18 [6]	0:47.07 [1]	0:36.02 [3]	0:24.33 [3]	0:12.41 [4]	3.7L	0:36.02	+18
		Olivia Webb		800m	800m	(0:14.11)	(0:11.05)	(0:11.69)	(0:11.92)	(0:12.41)			
7	4	OVERSEAS	4	65.6	0:11.14	1:01.19 [7]	0:46.74 [8]	0:35.60 [8]	0:24.00 [8]	0:12.33 [5]	3.8L	0:35.60	+4
		Tyler Leslight		800m	800m	(0:14.45)	(0:11.14)	(0:11.60)	(0:11.67)	(0:12.33)			
8	6	PANUARA BOY	6	68.8	0:10.91	1:01.78 [8]	0:47.66 [2]	0:36.75 [2]	0:24.87 [5]	0:12.79 [7]	7.3L	0:36.75	+17
		Adin Thompson		Overall	800m	(0:14.12)	(0:10.91)	(0:11.88)	(0:12.08)	(0:12.79)			
9	2	SHOCK AND AWE	2	67.0	0:11.01	1:01.99 [9]	0:47.42 [9]	0:36.41 [7]	0:24.93 [6]	0:12.82 [9]	8.3L	0:36.41	+15
		Stacey Callow		800m	800m	(0:14.57)	(0:11.01)	(0:11.48)	(0:12.11)	(0:12.82)			
10	8	KING'S GOLD	8	65.7	0:11.34	1:02.47 [10]	0:48.17 [5]	0:36.83 [9]	0:25.16 [9]	0:13.07 [10]	11.1L	0:36.83	+12
		Jason Taylor		Overall	800m	(0:14.30)	(0:11.34)	(0:11.67)	(0:12.09)	(0:13.07)			

Scratched: Destiny's Republic (#7)

Report Created: Sat 9 March 2024 21:23 GMT+10 (Note: Timing is based on position data)

[] Ranking at each section and finish No data available at this section

No data available NA

SCN Saddle cloth number DNF Did not finish Did not track

DNT

Page 1/11



Horse/Jockey Name Spooky Spirit Final Rank 1 Fastest Section Time (Section) 0:11.03 (800m) Top Speed [km/h] (Section) 66.4 (800m) Race State Finished



Toowoomba QLD Professional

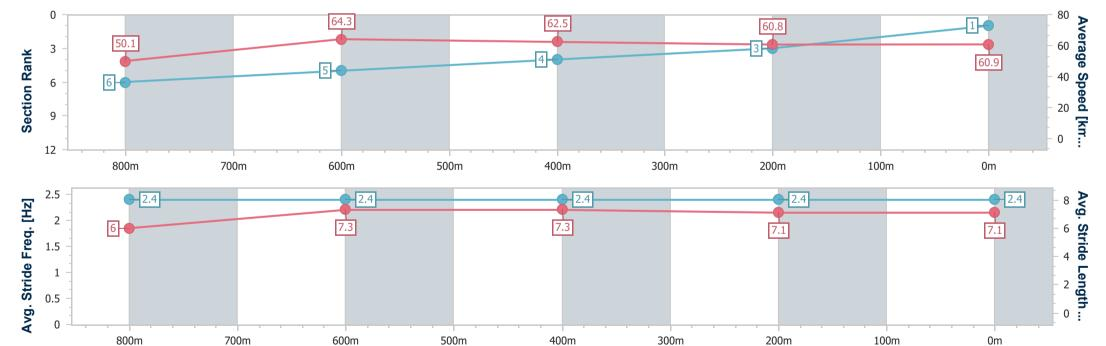
Race 2: HAPPY 50TH CHRIS DWYER BENCHMARK 70 Handicap - 1000m



09 March 2024 - 18:00

Track Rating: Good 4, Weather: Fine, Rail Position: +1m Entire

Section	Overall	800m	600m	400m	200m
Section Times	1:00.50 [1] (0:14.30)	0:46.20 [6] (0:11.03)	0:35.17 [5] (0:11.53)	0:23.64 [4] (0:11.84)	0:11.80 [3] (0:11.80)
Average Speed [km/h]	50.1	64.3	62.5	60.8	60.9
Top Speed [km/h]	65.7	66.4	64.5	62.0	61.6
Avg. Dist. to Rail [m]	2.0	2.0	0.8	0.4	0.2
Avg. Stride Freq. [Hz]	2.4	2.4	2.4	2.4	2.4
Avg. Stride Length [m]	6.0	7.3	7.3	7.1	7.1



Report Created: Sat 9 March 2024 21:23 GMT+10

[] Ranking at each section and finish

-:--- No data available at this section

NA No data available



Page 2/11



Horse/Jockey Name Final Rank 2 Fastest Section Time (Section) Top Speed [km/h] (Section) Race State Vonzither 2 0:11.28 (800m) 66.6 (800m) Finished



Toowoomba QLD Professional

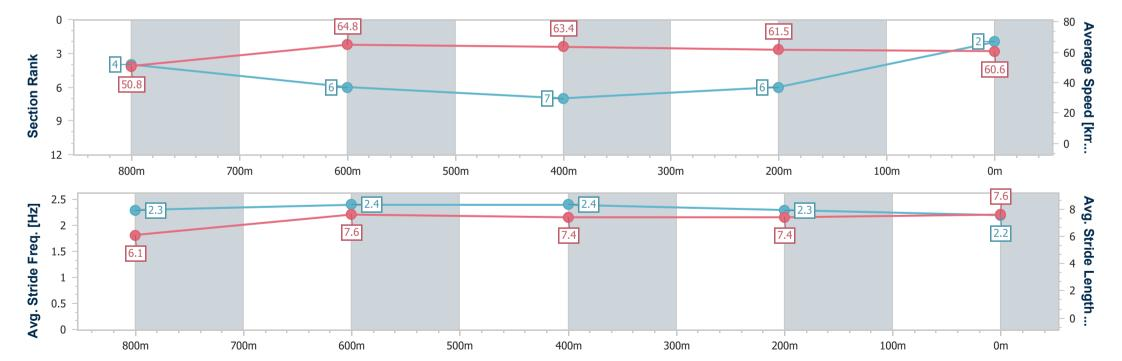
Race 2: HAPPY 50TH CHRIS DWYER BENCHMARK 70 Handicap - 1000m



09 March 2024 - 18:00

Track Rating: Good 4, Weather: Fine, Rail Position: +1m Entire

Section	Overall	800m	600m	400m	200m
Section Times	1:00.75 [2] (0:14.27)	0:46.48 [4] (0:11.28)	0:35.20 [6] (0:11.55)	0:23.65 [7] (0:11.81)	0:11.84 [6] (0:11.84)
Average Speed [km/h]	50.8	64.8	63.4	61.5	60.6
Top Speed [km/h]	65.6	66.6	66.3	63.3	63.7
Avg. Dist. to Rail [m]	3.2	4.0	3.6	2.1	2.3
Avg. Stride Freq. [Hz]	2.3	2.4	2.4	2.3	2.2
Avg. Stride Length [m]	6.1	7.6	7.4	7.4	7.6



Report Created: Sat 9 March 2024 21:23 GMT+10

[] Ranking at each section and finish

-:--- No data available at this section

NA No data available



Page 3/11



Horse/Jockey Name	Kitri
Final Rank	3
Fastest Section Time (Section)	0:10.81 (800m)
Top Speed [km/h] (Section)	68.4 (Overall)
Race State	Finished



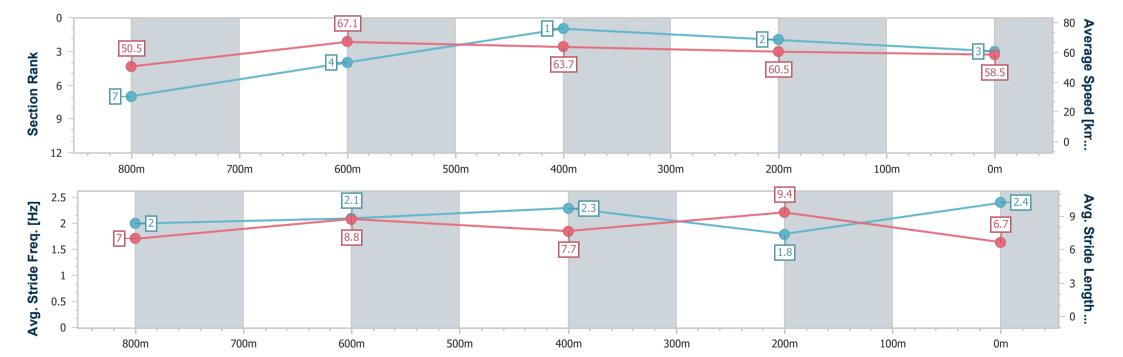
Race 2: HAPPY 50TH CHRIS DWYER BENCHMARK 70 Handicap - 1000m



09 March 2024 - 18:00

Track Rating: Good 4, Weather: Fine, Rail Position: +1m Entire

Section	Overall	800m	600m	400m	200n
Section Times	1:00.89 [3] (0:14.36)	0:46.53 [7] (0:10.81)	0:35.72 [4] (0:11.43)	0:24.29 [1] (0:11.96)	0:12.33 [2] (0:12.33)
Average Speed [km/h]	50.5	67.1	63.7	60.5	58.5
Top Speed [km/h]	68.4	67.9	67.4	62.0	59.7
Avg. Dist. to Rail [m]	4.4	2.3	1.7	2.1	1.5
Avg. Stride Freq. [Hz]	2.0	2.1	2.3	1.8	2.4
Avg. Stride Length [m]	7.0	8.8	7.7	9.4	6.7



Report Created: Sat 9 March 2024 21:23 GMT+10

[] Ranking at each section and finish

-:--- No data available at this section

NA No data available



Page 4/11



Horse/Jockey Name Incomparable Final Rank 4 Fastest Section Time (Section) 0:11.27 (800m) Top Speed [km/h] (Section) 66.0 (800m) Race State Finished



Toowoomba QLD Professional

Race 2: HAPPY 50TH CHRIS DWYER BENCHMARK 70 Handicap - 1000m



09 March 2024 - 18:00

Track Rating: Good 4, Weather: Fine, Rail Position: +1m Entire

Sect	tion	Overall	800m	600m	400m	200m							
Section		1:00.94 [4] (0:14.70)	0:46.24 [10] (0:11.27)	0:34.97 [10] (0:11.45)	0:23.52 [10] (0:11.69)	0:11.83 [8] (0:11.83)							
Average Sp	peed [km/h]	49.5	64.1	63.2	61.2	61.0							
Top Spee	ed [km/h]	64.9	66.0	65.5	62.8	63.3							
Avg. Dist.	to Rail [m]	8.0	1.5	0.6	1.2	2.5							
Avg. Stride	e Freq. [Hz]	2.4	2.5	2.5	2.5	2.5							
Avg. Stride	Length [m]	5.8	7.0	7.0	6.7	6.7							
Section Rank 3	49.5 10 800m	70	00m	64.1 10 600m	50)00m	63.2 10 400m	300r	m	61.2 200m	100m	0m	80 Average Speed [km
2.5 - 2 -	5.8			7 2.5			7 2.5			6.7		6.7	Avg. Stride Length

400m

300m

200m

Report Created: Sat 9 March 2024 21:23 GMT+10

700m

600m

500m

[] Ranking at each section and finish

-:--- No data available at this section

800m

NA No data available



0m



Horse/Jockey Name Final Rank Fastest Section Time (Section) Top Speed [km/h] (Section) Race State Rusheen 5 0:10.89 (800m) Finished



Toowoomba QLD Professional

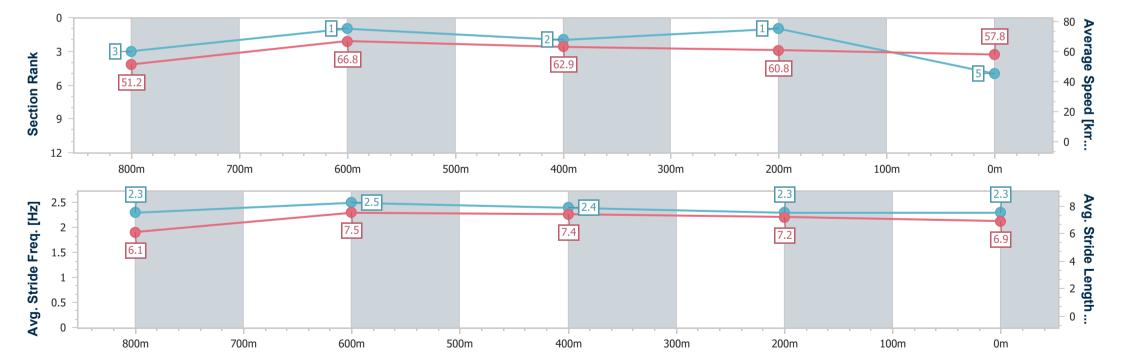
Race 2: HAPPY 50TH CHRIS DWYER BENCHMARK 70 Handicap - 1000m



09 March 2024 - 18:00

Track Rating: Good 4, Weather: Fine, Rail Position: +1m Entire

Section	Overall	800m	600m	400m	200m
Section Times	1:01.00 [5] (0:14.13)	0:46.87 [3] (0:10.89)	0:35.98 [1] (0:11.60)	0:24.38 [2] (0:11.94)	0:12.44 [1] (0:12.44)
Average Speed [km/h]	51.2	66.8	62.9	60.8	57.8
Top Speed [km/h]	66.7	67.4	65.8	62.4	60.5
Avg. Dist. to Rail [m]	3.8	2.3	2.5	1.6	1.2
Avg. Stride Freq. [Hz]	2.3	2.5	2.4	2.3	2.3
Avg. Stride Length [m]	6.1	7.5	7.4	7.2	6.9



Report Created: Sat 9 March 2024 21:23 GMT+10

[] Ranking at each section and finish

-:--- No data available at this section

NA No data available



Page 6/11



Horse/Jockey Name Flank Speed Final Rank 6 Fastest Section Time (Section) 0:11.05 (800m) Top Speed [km/h] (Section) 67.7 (800m) Race State Finished



Toowoomba QLD Professional

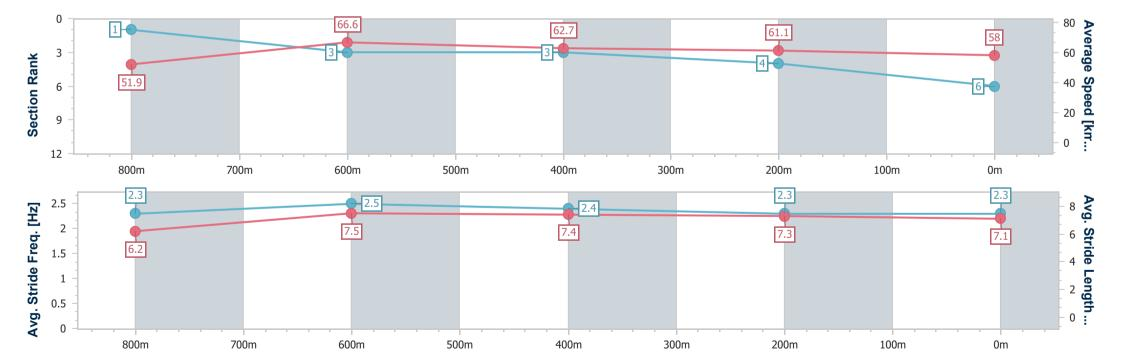
Race 2: HAPPY 50TH CHRIS DWYER BENCHMARK 70 Handicap - 1000m



09 March 2024 - 18:00

Track Rating: Good 4, Weather: Fine, Rail Position: +1m Entire

Section	Overall	800m	600m	400m	200m
Section Times	1:01.18 [6] (0:14.11)	0:47.07 [1] (0:11.05)	0:36.02 [3] (0:11.69)	0:24.33 [3] (0:11.92)	0:12.41 [4] (0:12.41)
Average Speed [km/h]	51.9	66.6	62.7	61.1	58.0
Top Speed [km/h]	67.3	67.7	66.1	62.1	59.6
Avg. Dist. to Rail [m]	6.9	5.8	3.7	3.0	3.4
Avg. Stride Freq. [Hz]	2.3	2.5	2.4	2.3	2.3
Avg. Stride Length [m]	6.2	7.5	7.4	7.3	7.1



Report Created: Sat 9 March 2024 21:23 GMT+10

[] Ranking at each section and finish

-:--- No data available at this section

NA No data available



Page 7/11



Horse/Jockey Name	Overseas
Final Rank	7
Fastest Section Time (Section)	0:11.14 (800m)
Top Speed [km/h] (Section)	65.6 (800m)
Race State	Finished



Race 2: HAPPY 50TH CHRIS DWYER BENCHMARK 70 Handicap - 1000m



09 March 2024 - 18:00

Track Rating: Good 4, Weather: Fine, Rail Position: +1m Entire

Section	Overall	800m	600m	400m	200m							
Section Times	1:01.19 [7] (0:14.45)	0:46.74 [8] (0:11.14)	0:35.60 [8] (0:11.60)	0:24.00 [8] (0:11.67)	0:12.33 [5] (0:12.33)							
Average Speed [km/h]	49.6	64.5	62.3	61.6	58.6							
Top Speed [km/h]	64.9	65.6	65.1	62.8	60.3					·		
Avg. Dist. to Rail [m]	1.7	0.9	1.5	0.3	0.8							
Avg. Stride Freq. [Hz]	2.4	2.5	2.5	2.4	2.4							
Avg. Stride Length [m]	5.9	7.1	7.1	7.0	6.8							
0	70	00m	64.5 600m		00m	62.3 8	300		61.6 5	100m	7	80 Average Speed [km
2.5 - 2.4 -		John	7.1		John	7.1	300	Offi	2.4	TOOM	0m	Avg. Stride Length

400m

300m

200m

Report Created: Sat 9 March 2024 21:23 GMT+10

700m

600m

500m

[] Ranking at each section and finish

-:--- No data available at this section

800m

NA No data available



0m

Page 8/11



Horse/Jockey Name	Panuara Boy
Final Rank	8
Fastest Section Time (Section)	0:10.91 (800m)
Top Speed [km/h] (Section)	68.8 (Overall)
Race State	Finished



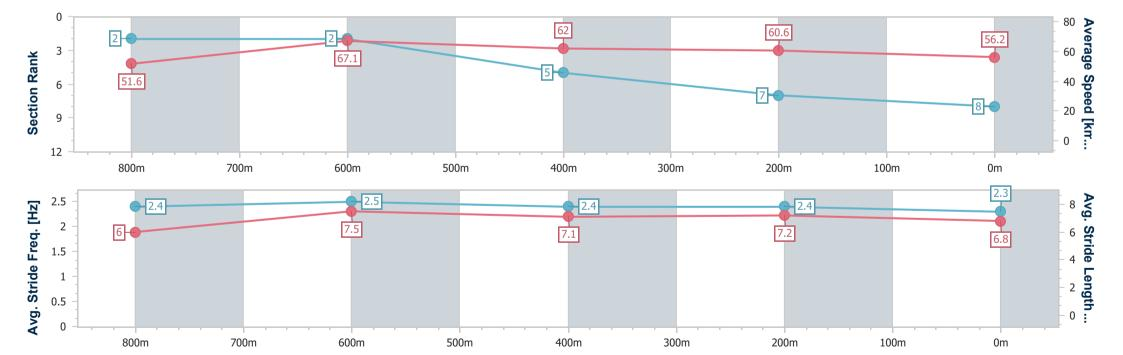
Race 2: HAPPY 50TH CHRIS DWYER BENCHMARK 70 Handicap - 1000m



09 March 2024 - 18:00

Track Rating: Good 4, Weather: Fine, Rail Position: +1m Entire

Section	Overall	800m	600m	400m	200m
Section Times	1:01.78 [8] (0:14.12)	0:47.66 [2] (0:10.91)	0:36.75 [2] (0:11.88)	0:24.87 [5] (0:12.08)	0:12.79 [7] (0:12.79)
Average Speed [km/h]	51.6	67.1	62.0	60.6	56.2
Top Speed [km/h]	68.8	67.9	64.8	61.7	58.1
Avg. Dist. to Rail [m]	8.0	4.3	4.2	4.2	5.4
Avg. Stride Freq. [Hz]	2.4	2.5	2.4	2.4	2.3
Avg. Stride Length [m]	6.0	7.5	7.1	7.2	6.8



Report Created: Sat 9 March 2024 21:23 GMT+10

[] Ranking at each section and finish

-:--- No data available at this section

NA No data available



Page 9/11



Horse/Jockey Name Final Rank 9 Fastest Section Time (Section) Top Speed [km/h] (Section) Race State Shock And Awe 9 67.0 (800m) Finished



Toowoomba QLD Professional

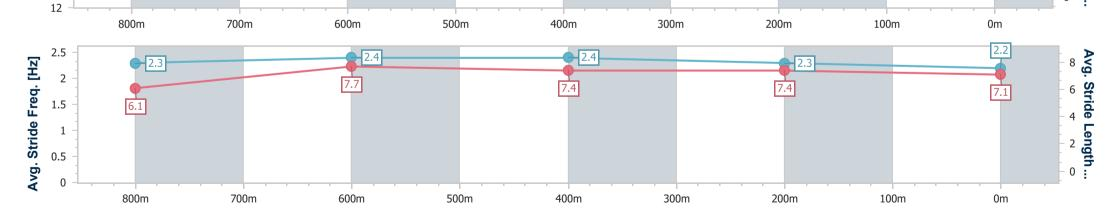
Race 2: HAPPY 50TH CHRIS DWYER BENCHMARK 70 Handicap - 1000m



09 March 2024 - 18:00

Track Rating: Good 4, Weather: Fine, Rail Position: +1m Entire

						Track Ruting. 3000 4, Weather. Time, Rutin 55thorn. Time Entire
Section	Overall	800m	600m	400m	200m	
Section Times	1:01.99 [9] (0:14.57)	0:47.42 [9] (0:11.01)	0:36.41 [7] (0:11.48)	0:24.93 [6] (0:12.11)	0:12.82 [9] (0:12.82)	
Average Speed [km/h]	50.1	66.1	63.6	60.5	56.1	
Top Speed [km/h]	65.4	67.0	65.1	62.6	58.8	
Avg. Dist. to Rail [m]	7.3	3.3	3.5	4.2	4.1	
Avg. Stride Freq. [Hz]	2.3	2.4	2.4	2.3	2.2	
Avg. Stride Length [m]	6.1	7.7	7.4	7.4	7.1	
3 3 50.1 9 9 9			66.1			60.5



Report Created: Sat 9 March 2024 21:23 GMT+10

[] Ranking at each section and finish

-:--- No data available at this section





Horse/Jockey Name King's Gold Final Rank 10 Fastest Section Time (Section) Top Speed [km/h] (Section) 65.7 (Overall) Race State Finished



Toowoomba QLD Professional

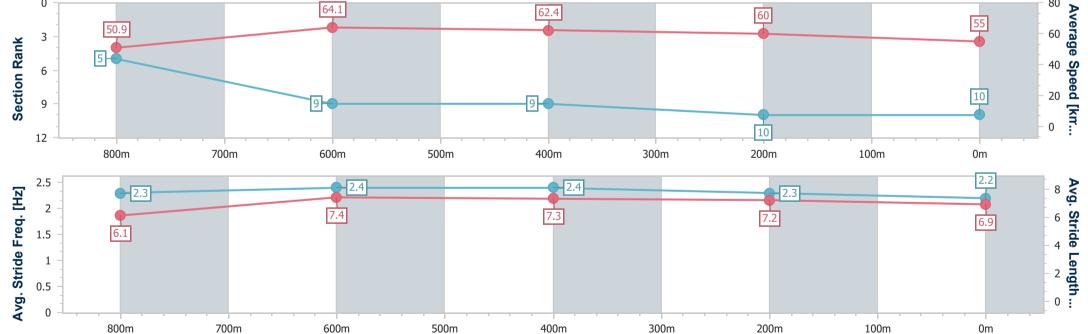
Race 2: HAPPY 50TH CHRIS DWYER BENCHMARK 70 Handicap - 1000m



09 March 2024 - 18:00

Track Rating: Good 4, Weather: Fine, Rail Position: +1m Entire

Section	Overall	800m	600m	400m	200m			
Section Times	1:02.47 [10] (0:14.30)	0:48.17 [5] (0:11.34)	0:36.83 [9] (0:11.67)	0:25.16 [9] (0:12.09)	0:13.07 [10] (0:13.07)			
Average Speed [km/h]	50.9	64.1	62.4	60.0	55.0			
Top Speed [km/h]	65.7	65.5	64.1	62.1	58.8			
Avg. Dist. to Rail [m]	4.4	2.9	2.6	1.6	1.7			
Avg. Stride Freq. [Hz]	2.3	2.4	2.4	2.3	2.2			
Avg. Stride Length [m]	6.1	7.4	7.3	7.2	6.9			
0 -								



Report Created: Sat 9 March 2024 21:23 GMT+10

[] Ranking at each section and finish

-:--- No data available at this section

NA No data available



Page 11/11



Race 3: LAND TRANSPORT QTIS Three-Year-Old Maiden Handicap - 1000m

09 March 2024 - 18:38



Track Rating: Good 4, Weather: Fine, Rail Position: +1m Entire

Section Field		s				Overall 1:00.16 (0:13.56)	800m 0:46.60 (0:11.06)	600m 0:35.54 (0:11.67)	400m 0:23.87 (0:11.66)	200m 0:12.21 (0:12.21)		Last 600m 0:35.54	
Rank	TAE	B Horse/Jockey	Barrier	Top Speed [km/h]	Fastest Section						Margin		Distance Travelled [m]
1	9	THAT'S AN EXTRA	9	67.1	0:11.06	1:00.16 [1]	0:46.60 [1]	0:35.54 [1]	0:23.87 [1]	0:12.21 [1]	1:00.16	0:35.54	
		Alisha Donald		Overall	800m	(0:13.56)	(0:11.06)	(0:11.67)	(0:11.66)	(0:12.21)			
2	5	NOMIKAI	5	66.2	0:11.27	1:00.71 [2]	0:46.43 [7]	0:35.16 [8]	0:23.41 [6]	0:11.72 [4]	3L	0:35.16	+6
		Emily Lang		800m	800m	(0:14.28)	(0:11.27)	(0:11.75)	(0:11.69)	(0:11.72)			
3	3	RHUVAAL	3	64.3	0:11.54	1:01.24 [3]	0:46.84 [9]	0:35.30 [10]	0:23.47 [10]	0:11.82 [6]	6L	0:35.30	+2
		Jasper Franklin		800m	800m	(0:14.40)	(0:11.54)	(0:11.83)	(0:11.65)	(0:11.82)			
4	4	DESERT GRIT	4	67.6	0:11.23	1:01.33 [4]	0:47.54 [2]	0:36.31 [3]	0:24.25 [4]	0:12.28 [5]	6.5L	0:36.31	+8
		Karl Zechner		800m	800m	(0:13.79)	(0:11.23)	(0:12.06)	(0:11.97)	(0:12.28)			
5	1	ALMOST EVEN	1	66.9	0:11.19	1:01.34 [5]	0:47.30 [5]	0:36.11 [4]	0:24.46 [3]	0:12.38 [3]	6.6L	0:36.11	-5
		Olivia Webb		Overall	800m	(0:14.04)	(0:11.19)	(0:11.65)	(0:12.08)	(0:12.38)			
6	6	SWITCH AND SLIDE	6	66.9	0:11.01	1:01.39 [6]	0:47.47 [3]	0:36.46 [2]	0:24.72 [2]	0:12.63 [2]	6.8L	0:36.46	-2
		Melea Castle		Overall	800m	(0:13.92)	(0:11.01)	(0:11.74)	(0:12.09)	(0:12.63)			
7	7	VITTHAL	7	66.5	0:11.24	1:01.70 [7]	0:47.68 [4]	0:36.44 [5]	0:24.44 [5]	0:12.26 [8]	8.6L	0:36.44	+7
		Nozi Tomizawa		800m	800m	(0:14.02)	(0:11.24)	(0:12.00)	(0:12.18)	(0:12.26)			
8	11	SOMBOR SHUFFLE	11	65.7	0:11.34	1:01.89 [8]	0:47.70 [6]	0:36.36 [7]	0:24.47 [7]	0:12.45 [7]	9.6L	0:36.36	-1
		Jason Taylor		Overall	800m	(0:14.19)	(0:11.34)	(0:11.89)	(0:12.02)	(0:12.45)			
9	15	THREDBO	15	65.7	0:11.32	1:01.91 [9]	0:47.45 [10]	0:36.13 [9]	0:24.36 [9]	0:12.24 [10]	9.7L	0:36.13	+3
		Luke Miller		Overall	800m	(0:14.46)	(0:11.32)	(0:11.77)	(0:12.12)	(0:12.24)			
10	12	POT POT BOOM	12	65.3	0:11.22	1:01.95 [10]	0:47.66 [8]	0:36.44 [6]	0:24.48 [8]	0:12.28 [9]	9.9L	0:36.44	+2
		Georgina Cartwright		800m	800m	(0:14.29)	(0:11.22)	(0:11.96)	(0:12.20)	(0:12.28)			

Scratched: Tetchy (#8), Northernontap (#2), Sunfyre (#13), Window Tapper (#10), Outta Beauty (#14)

Report Created: Sat 9 March 2024 21:25 GMT+10 (Note: Timing is based on position data)

[] Ranking at each section and finish .:-..- No data available at this section

NA No data available

SCN Saddle cloth number
DNF Did not finish
DNT Did not track





Horse/Jockey Name That's An Extra Final Rank 1 Fastest Section Time (Section) Top Speed [km/h] (Section) Race State That's An Extra 67.1 (Overall) Finished



Toowoomba QLD Professional

Race 3: LAND TRANSPORT QTIS Three-Year-Old Maiden Handicap - 1000m



09 March 2024 - 18:38

Track Rating: Good 4, Weather: Fine, Rail Position: +1m Entire

Section	Overall	800m	600m	400m	200m								
Section Times	1:00.16 [1] (0:13.56)	0:46.60 [1] (0:11.06)	0:35.54 [1] (0:11.67)	0:23.87 [1] (0:11.66)	0:12.21 [1] (0:12.21)								
Average Speed [km/h]	53.1	65.4	61.8	61.9	59.0								
Top Speed [km/h]	67.1	66.5	63.9	62.8	61.7								
Avg. Dist. to Rail [m]	3.7	1.0	1.1	1.4	0.9								
Avg. Stride Freq. [Hz]	2.4	2.4	2.4	2.4	2.3								
Avg. Stride Length [m]	6.0	7.5	7.3	7.3	7.0								
0 1 1 53.1 800m	70	00m	65.4 600m	50	00m	61.8 400m	30	00m	61.9 200m	100m	1	0m	80 Average opeed Kir
2.5 2.4 2.4 2.4 2.4 2.4 2.4 2.4 2.4 2.4 2.4			7.5			7.3			7.3			2.3	8 9 6 1 6 1 2 9 1 1 1 1 1 1 1 1 1 1 1 1 1 1 1 1 1

400m

300m

Report Created: Sat 9 March 2024 21:25 GMT+10

700m

600m

500m

[] Ranking at each section and finish

-:--- No data available at this section

800m

NA No data available



0m

Page 2/11

100m



Horse/Jockey Name	Nomikai
Final Rank	2
Fastest Section Time (Section)	0:11.27 (800m)
Top Speed [km/h] (Section)	66.2 (800m)
Race State	Finished



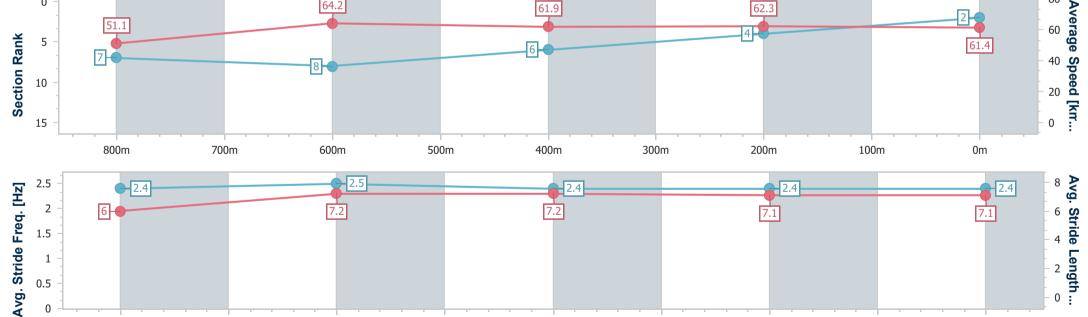
Race 3: LAND TRANSPORT QTIS Three-Year-Old Maiden Handicap - 1000m



09 March 2024 - 18:38

Track Rating: Good 4, Weather: Fine, Rail Position: +1m Entire

Section	Overall	800m	600m	400m	200m				
Section Times	1:00.71 [2] (0:14.28)	0:46.43 [7] (0:11.27)	0:35.16 [8] (0:11.75)	0:23.41 [6] (0:11.69)	0:11.72 [4] (0:11.72)				
Average Speed [km/h]	51.1	64.2	61.9	62.3	61.4				
Top Speed [km/h]	66.2	66.2	64.0	63.2	63.4				
Avg. Dist. to Rail [m]	8.1	1.9	2.0	3.3	4.8				
Avg. Stride Freq. [Hz]	2.4	2.5	2.4	2.4	2.4				
Avg. Stride Length [m]	6.0	7.2	7.2	7.1	7.1				



400m

300m

200m

Report Created: Sat 9 March 2024 21:25 GMT+10

700m

600m

500m

Ranking at each section and finish []

No data available at this section -:----

800m

No data available NA

0



0m



Horse/Jockey Name	Rhuvaal
Final Rank	3
Fastest Section Time (Section)	0:11.54 (800m)
Top Speed [km/h] (Section)	64.3 (800m)
Race State	Finished



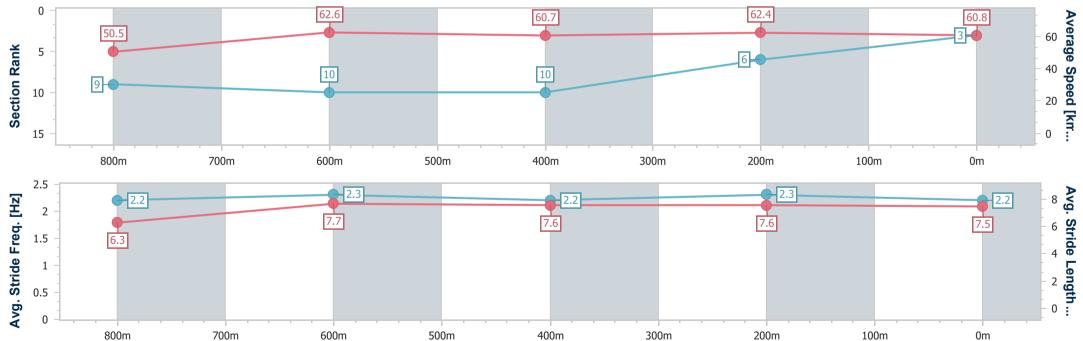
Race 3: LAND TRANSPORT QTIS Three-Year-Old Maiden Handicap - 1000m



09 March 2024 - 18:38

Track Rating: Good 4, Weather: Fine, Rail Position: +1m Entire

0 "	0 "	000	000	400	200				
Section	Overall	800m	600m	400m	200m				
Section Times	1:01.24 [3] (0:14.40)	0:46.84 [9] (0:11.54)	0:35.30 [10] (0:11.83)	0:23.47 [10] (0:11.65)	0:11.82 [6] (0:11.82)				
Average Speed [km/h]	50.5	62.6	60.7	62.4	60.8				
Top Speed [km/h]	63.2	64.3	62.2	63.0	61.8				
Avg. Dist. to Rail [m]	5.4	1.6	0.4	2.2	4.8				
Avg. Stride Freq. [Hz]	2.2	2.3	2.2	2.3	2.2				
Avg. Stride Length [m]	6.3	7.7	7.6	7.6	7.5				
0 -			60.6				60.4		



Report Created: Sat 9 March 2024 21:25 GMT+10

[] Ranking at each section and finish

-:--- No data available at this section

NA No data available



Page 4/11



Horse/Jockey Name Desert Grit Final Rank 4 Fastest Section Time (Section) Top Speed [km/h] (Section) Race State Desert Grit 67.6 (800m) Finished



Toowoomba QLD Professional

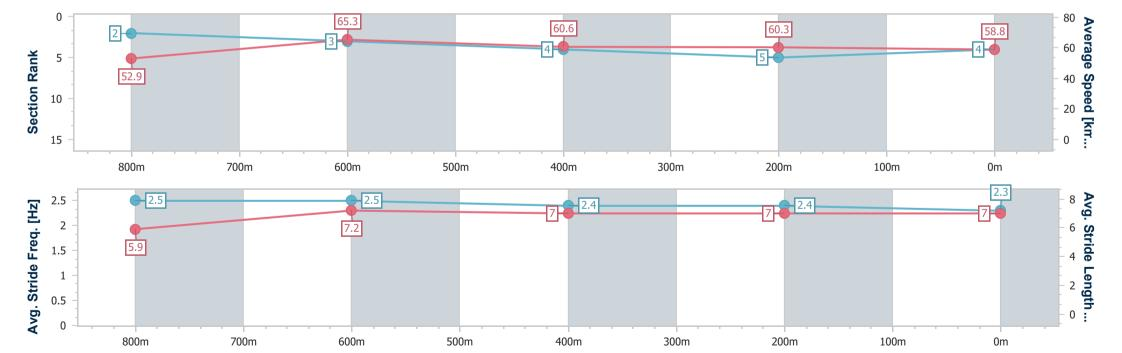
Race 3: LAND TRANSPORT QTIS Three-Year-Old Maiden Handicap - 1000m



09 March 2024 - 18:38

Track Rating: Good 4, Weather: Fine, Rail Position: +1m Entire

Continu	Overell	900m	600	4000	200
Section	Overall	800m	600m	400m	200m
Section Times	1:01.33 [4] (0:13.79)	0:47.54 [2] (0:11.23)	0:36.31 [3] (0:12.06)	0:24.25 [4] (0:11.97)	0:12.28 [5] (0:12.28)
Average Speed [km/h]	52.9	65.3	60.6	60.3	58.8
Top Speed [km/h]	67.5	67.6	65.6	61.5	60.5
Avg. Dist. to Rail [m]	7.6	4.4	2.7	1.4	3.2
Avg. Stride Freq. [Hz]	2.5	2.5	2.4	2.4	2.3
Avg. Stride Length [m]	5.9	7.2	7.0	7.0	7.0



Report Created: Sat 9 March 2024 21:25 GMT+10

[] Ranking at each section and finish

-:--- No data available at this section





Horse/Jockey Name Final Rank 5 Fastest Section Time (Section) Top Speed [km/h] (Section) Race State Almost Even 5 0:11.19 (800m) Finished



Toowoomba QLD Professional

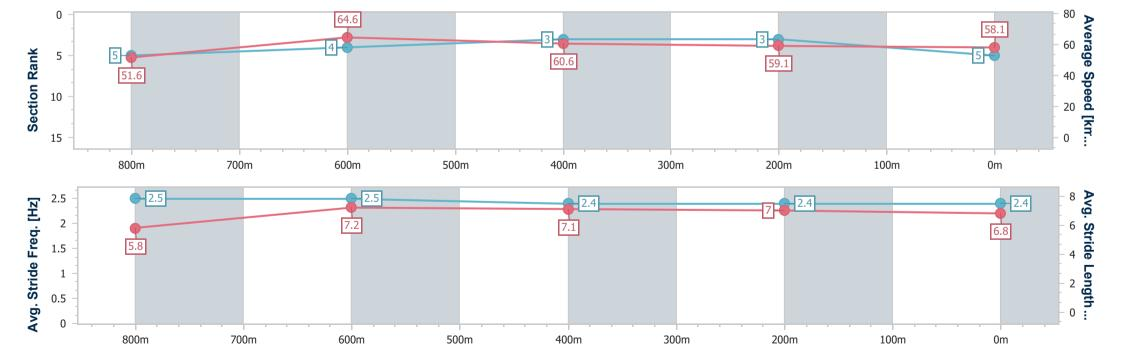
Race 3: LAND TRANSPORT QTIS Three-Year-Old Maiden Handicap - 1000m



09 March 2024 - 18:38

Track Rating: Good 4, Weather: Fine, Rail Position: +1m Entire

Section	Overall	800m	600m	400m	200m
Section Times	1:01.34 [5] (0:14.04)	0:47.30 [5] (0:11.19)	0:36.11 [4] (0:11.65)	0:24.46 [3] (0:12.08)	0:12.38 [3] (0:12.38)
Average Speed [km/h]	51.6	64.6	60.6	59.1	58.1
Top Speed [km/h]	66.9	66.4	63.5	60.6	58.9
Avg. Dist. to Rail [m]	6.1	0.8	3.4	1.8	1.1
Avg. Stride Freq. [Hz]	2.5	2.5	2.4	2.4	2.4
Avg. Stride Length [m]	5.8	7.2	7.1	7.0	6.8



Report Created: Sat 9 March 2024 21:25 GMT+10

[] Ranking at each section and finish

-:--- No data available at this section

NA No data available



Page 6/11



Horse/Jockey Name Switch And Slide Final Rank 6 Fastest Section Time (Section) Top Speed [km/h] (Section) Race State Switch And Slide 6 9 (Overall) Finished



Toowoomba QLD Professional

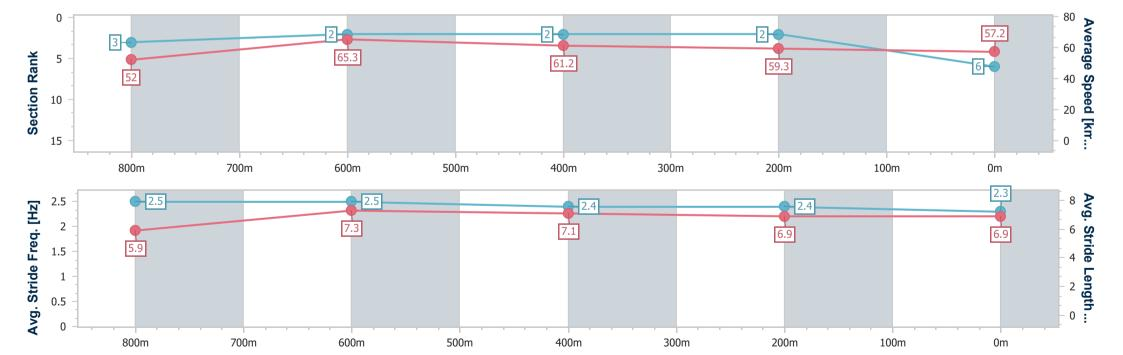
Race 3: LAND TRANSPORT QTIS Three-Year-Old Maiden Handicap - 1000m



09 March 2024 - 18:38

Track Rating: Good 4, Weather: Fine, Rail Position: +1m Entire

Section	Overall	800m	600m	400m	200m
Section Times	1:01.39 [6] (0:13.92)	0:47.47 [3] (0:11.01)	0:36.46 [2] (0:11.74)	0:24.72 [2] (0:12.09)	0:12.63 [2] (0:12.63)
Average Speed [km/h]	52.0	65.3	61.2	59.3	57.2
Top Speed [km/h]	66.9	66.8	64.5	60.6	58.4
Avg. Dist. to Rail [m]	3.3	0.5	0.5	0.9	0.5
Avg. Stride Freq. [Hz]	2.5	2.5	2.4	2.4	2.3
Avg. Stride Length [m]	5.9	7.3	7.1	6.9	6.9



Report Created: Sat 9 March 2024 21:25 GMT+10

[] Ranking at each section and finish

-:--- No data available at this section

NA No data available



Page 7/11



Horse/Jockey Name	Vitthal
Final Rank	7
Fastest Section Time (Section)	0:11.24 (800m)
Top Speed [km/h] (Section)	66.5 (800m)
Race State	Finished



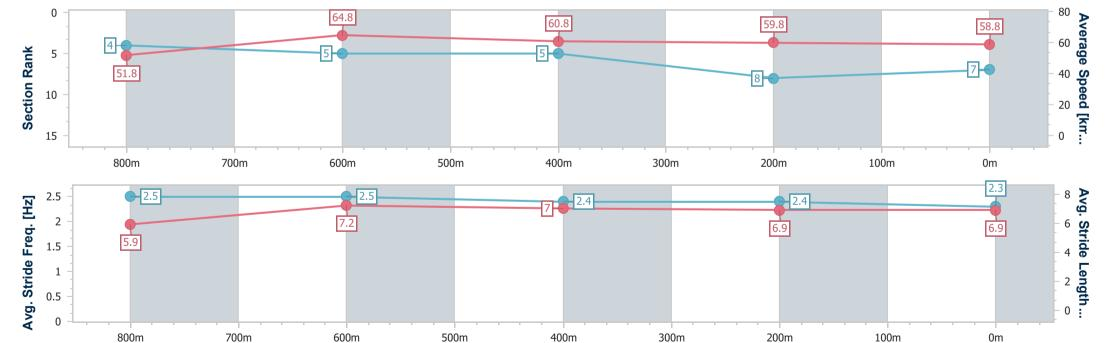
Race 3: LAND TRANSPORT QTIS Three-Year-Old Maiden Handicap - 1000m



09 March 2024 - 18:38

Track Rating: Good 4, Weather: Fine, Rail Position: +1m Entire

Section	Overall	800m	600m	400m	200m
Section Times	1:01.70 [7] (0:14.02)	0:47.68 [4] (0:11.24)	0:36.44 [5] (0:12.00)	0:24.44 [5] (0:12.18)	0:12.26 [8] (0:12.26)
Average Speed [km/h]	51.8	64.8	60.8	59.8	58.8
Top Speed [km/h]	64.7	66.5	62.7	60.4	60.4
Avg. Dist. to Rail [m]	4.9	2.7	3.1	2.5	3.5
Avg. Stride Freq. [Hz]	2.5	2.5	2.4	2.4	2.3
Avg. Stride Length [m]	5.9	7.2	7.0	6.9	6.9



Report Created: Sat 9 March 2024 21:25 GMT+10

[] Ranking at each section and finish

-:--- No data available at this section

NA No data available



Page 8/11



Horse/Jockey Name	Sombor Shuffle
Final Rank	8
Fastest Section Time (Section)	0:11.34 (800m)
Top Speed [km/h] (Section)	65.7 (Overall)
Race State	Finished



Race 3: LAND TRANSPORT QTIS Three-Year-Old Maiden Handicap - 1000m



09 March 2024 - 18:38

Track Rating: Good 4, Weather: Fine, Rail Position: +1m Entire

Section	Overall	800m	600m	400m	200m						
Section Times	1:01.89 [8] (0:14.19)	0:47.70 [6] (0:11.34)	0:36.36 [7] (0:11.89)	0:24.47 [7] (0:12.02)	0:12.45 [7] (0:12.45)						
Average Speed [km/h]	50.8	63.9	60.7	59.7	57.7						
Top Speed [km/h]	65.7	65.6	62.4	60.9	59.7						
Avg. Dist. to Rail [m]	3.1	0.8	0.5	0.4	0.5						
Avg. Stride Freq. [Hz]	2.4	2.5	2.4	2.4	2.4						
Avg. Stride Length [m]	5.9	7.1	6.9	6.8	6.7						
5 - 50.8 10 - 15 - 800m	70	00m	63.9 7	5/	00m	60.7 7	300m	59.7 7	100m	57.7 0m	- 40 G
2.5 - 2.4 2 - 1.5 - 5.9 1 - 0.5 - 0			7.1			6.9	30011	2.4		6.7	8 Avg. orride Length

400m

300m

200m

Report Created: Sat 9 March 2024 21:25 GMT+10

700m

600m

500m

[] Ranking at each section and finish

-:--- No data available at this section

800m

NA No data available



0m



Horse/Jockey Name Final Rank 9 Fastest Section Time (Section) Top Speed [km/h] (Section) Race State Thredbo 0:11.32 (800m) 65.7 (Overall) Finished



Toowoomba QLD Professional

Race 3: LAND TRANSPORT QTIS Three-Year-Old Maiden Handicap - 1000m



09 March 2024 - 18:38

Track Rating: Good 4, Weather: Fine, Rail Position: +1m Entire

04	0	000	000	400	000							
Section	Overall	800m	600m	400m	200m							
Section Times	1:01.91 [9] (0:14.46)	0:47.45 [10] (0:11.32)	0:36.13 [9] (0:11.77)	0:24.36 [9] (0:12.12)	0:12.24 [10] (0:12.24)							
Average Speed [km/h]	50.4	64.0	61.7	59.0	58.9							
Top Speed [km/h]	65.7	65.4	63.9	60.5	59.8							
Avg. Dist. to Rail [m]	8.8	2.3	1.2	1.1	1.2							
Avg. Stride Freq. [Hz]	2.2	2.3	2.3	2.3	2.3							
Avg. Stride Length [m]	6.4	7.8	7.5	7.2	7.1							
5 50.4 5 10 10 15 800m		00m	9 600m		00m	61.7 9	200	00m	59 10 200m	100m	9 0m	60 age of Rings
2.5 2 2 6.4 6.4			7.8			7.5	30		2.3		7.1	8 6 4 Length

400m

300m

200m

Report Created: Sat 9 March 2024 21:25 GMT+10

700m

600m

500m

[] Ranking at each section and finish

-:--- No data available at this section

800m

NA No data available



0m



Horse/Jockey Name	Pot Pot Boom
Final Rank	10
Fastest Section Time (Section)	0:11.22 (800m)
Top Speed [km/h] (Section)	65.3 (800m)
Race State	Finished



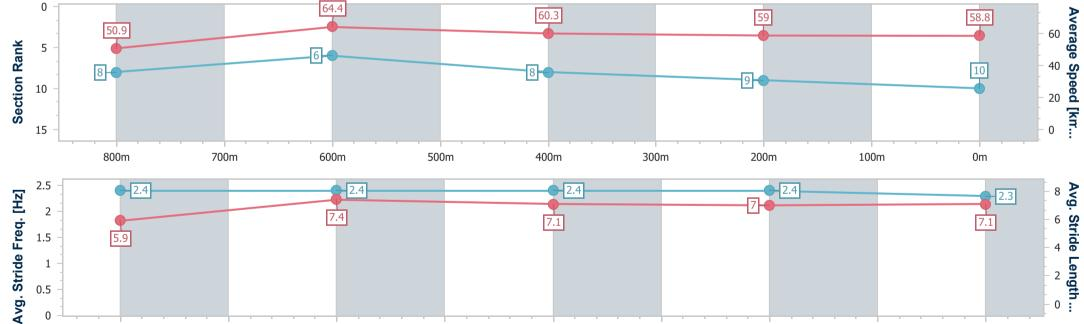
Race 3: LAND TRANSPORT QTIS Three-Year-Old Maiden Handicap - 1000m



09 March 2024 - 18:38

Track Rating: Good 4, Weather: Fine, Rail Position: +1m Entire

Section	Overall	800m	600m	400m	200m
Section Times	1:01.95 [10] (0:14.29)	0:47.66 [8] (0:11.22)	0:36.44 [6] (0:11.96)	0:24.48 [8] (0:12.20)	0:12.28 [9] (0:12.28)
Average Speed [km/h]	50.9	64.4	60.3	59.0	58.8
Top Speed [km/h]	64.6	65.3	62.6	60.7	60.1
Avg. Dist. to Rail [m]	4.9	1.4	0.7	0.6	1.1
Avg. Stride Freq. [Hz]	2.4	2.4	2.4	2.4	2.3
Avg. Stride Length [m]	5.9	7.4	7.1	7.0	7.1
0			[C4.4]		



400m

300m

200m

Report Created: Sat 9 March 2024 21:25 GMT+10

700m

600m

500m

[] Ranking at each section and finish

-:--- No data available at this section

800m

NA No data available



0m



Race 4: DTS HAULAGE Class 3 Handicap - 1300m

09 March 2024 - 19:11



Track Rating: Good 4, Weather: Fine , Rail Position: +1m Entire

Trav	Section Field		S				Overall 1:19.98 (0:08.30)	1200m 1:11.68 (0:10.85)	1000m 1:00.83 (0:11.59)	800m 0:49.24 (0:12.11)	600m 0:37.13 (0:12.49)	400m 0:24.64 (0:12.48)	Last 600m 0:37.13	
Karl Zechner 1200m Overall (0:08.60) (0:11.05) (0:11.69) (0:12.01) (0:12.25) (0:12.22)	Rank	TAE	3 Horse/Jockey	Barrier										Distance Travelled [m]
2 4 PRIVATE BANKER 4 66.7 0:08.63 1:20.49 [2] 1:11.86 [5] 1:00.73 [6] 0:48.94 [6] 0:36.87 [6] 0:24.75 [6] 0:36.87 [6] 0:24.75 [6] 0:36.87 [6] 0:24.75 [6] 0:36.87 [6] 0:24.75 [6] 0:36.87 [6] 0:24.75 [6] 0:36.87 [6] 0:24.75 [6] 0:36.87 [6] 0:24.75 [6] 0:36.87 [6] 0:24.75 [6] 0:36.87 [6] 0:24.75 [6] 0:36.87 [6] 0:24.75 [6] 0:36.87 [6] 0:24.75 [6] 0:36.87 [6] 0:24.75 [6] 0:36.87 [6] 0:24.75 [6] 0:36.87 [6] 0:24.75 [6] 0:36.87 [6] 0:24.75 [6] 0:36.87 [6] 0:24.75 [6] 0:36.87 [6] 0:24.75 [6] 0:36.87 [6] 0:24.75 [6] 0:36.87 [6] 0:24.75 [6] 0:36.87 [6] 0:36.87 [6] 0:36.87 [6] 0:36.87 [6] 0:36.87 [6] 0:36.87 [6] 0:36.87 [6] 0:36.87 [6] 0:37.64 [2] 0:37.64	1	8	DEMON DELIVERA	8	66.5	0:08.60	1:19.98 [1]	1:11.38 [4]	1:00.33 [5]	0:48.64 [5]	0:36.63 [5]	0:24.38 [4]	0:36.63	
Georgina Cartwright 1200m Overall (0:08.63) (0:11.13) (0:11.79) (0:12.07) (0:12.12) (0:12.26) 3 5 HILL BILLY FLYER 5 69.7 0:08.63 1:20.59 [3] 1:11.96 [5] 1:01.26 [2] 0:49.73 [2] 0:37.64 [2] 0:25.17 [2] 0:37.64			Karl Zechner		1200m	Overall	(0:08.60)	(0:11.05)	(0:11.69)	(0:12.01)	(0:12.25)	(0:12.22)		
3 5 HILL BILLY FLYER 5 69.7 0:08.63 1:20.59 [3] 1:11.96 [5] 1:01.26 [2] 0:49.73 [2] 0:37.64 [2] 0:25.17 [2] 0:37.64 8 Lacey Callow 1200m Overall (0:08.63) (0:10.70) (0:11.53) (0:12.09) (0:12.47) 0:25.17 [2] 0:37.64 4 2 CAPITAN DE SEDA 2 65.1 0:08.80 1:20.81 [4] 1:12.01 [7] 1:00.58 [9] 0:48.57 [9] 0:36.32 [9] 0:24.20 [9] 0:36.32 Adin Thompson 1200m Overall (0:08.80) (0:11.43) (0:12.01) (0:12.25) (0:12.12) (0:11.94) 5 9 JUBILANT 9 66.6 0:08.91 1:20.87 [5] 1:11.96 [8] 1:00.88 [7] 0:49.25 [7] 0:37.19 [7] 0:25.03 [7] 0:37.19 Nozi Tomizawa 1200m Overall (0:08.91) (0:11.08) (0:11.08) (0:12.06) (0:12.06) (0:12.40) 0:37.78 [3] 0:25.25 [5] 0:37.78 Alisha Donald 1200m Overall (0:08.30) (2	4	PRIVATE BANKER	4	66.7	0:08.63	1:20.49 [2]	1:11.86 [5]	1:00.73 [6]	0:48.94 [6]	0:36.87 [6]	0:24.75 [6]	0:36.87	+3
Stacey Callow 1200m Overall (0:08.63) (0:10.70) (0:11.53) (0:12.09) (0:12.47) (0:12.50)			Georgina Cartwright		1200m	Overall	(0:08.63)	(0:11.13)	(0:11.79)	(0:12.07)	(0:12.12)	(0:12.26)		
4 2 CAPITAN DE SEDA Adin Thompson 1200m Overall (0:08.80) (0:11.43) (0:12.01) (0:12.25) (0:12.12) (0:11.94) 5 9 JUBILANT 9 66.6 0:08.91 1:20.87 [5] 1:11.96 [8] 1:00.88 [7] 0:49.25 [7] 0:37.19 [7] 0:25.03 [7] 0:37.19 Nozi Tomizawa 1200m Overall (0:08.91) (0:11.08) (0:11.08) (0:11.63) (0:12.06) (0:12.16) (0:12.40) 6 7 FIERY RING Alisha Donald 1200m Overall (0:08.34) (0:11.07) (0:11.07) (0:11.07) (0:12.06) (0:12.53) (0:12.43) 7 3 HUSSON'S REVENGE 3 67.2 0:08.30 1:21.50 [7] 1:13.20 [1] 1:02.12 [3] 0:50.33 [4] 0:38.17 [4] 0:25.92 [3] 0:38.17 Olivia Webb 6 67.7 0:08.34 1:21.96 [8] 1:13.62 [2] 1:02.81 [1] 0:51.22 [1] 0:39.11 [1] 0:26.62 [1] 0:39.11 Savannah McCann 1200m Overall (0:08.34) (0:10.81) (0:11.59) (0:12.16) (0:12.49) (0:12.91)	3	5	HILL BILLY FLYER	5	69.7	0:08.63	1:20.59 [3]	1:11.96 [5]	1:01.26 [2]	0:49.73 [2]	0:37.64 [2]	0:25.17 [2]	0:37.64	+3
Adin Thompson 1200m Overall (0:08.80) (0:11.43) (0:12.01) (0:12.25) (0:12.12) (0:11.94) 5 9 JUBILANT 9 66.6 0:08.91 1:20.87 [5] 1:11.96 [8] 1:00.88 [7] 0:49.25 [7] 0:37.19 [7] 0:25.03 [7] 0:37.19 Nozi Tomizawa 1200m Overall (0:08.91) (0:11.08) (0:11.63) (0:12.06) (0:12.16) (0:12.40) 6 7 FIERY RING 7 66.6 0:08.34 1:20.92 [6] 1:12.58 [2] 1:01.51 [4] 0:49.84 [3] 0:37.78 [3] 0:25.25 [5] 0:37.78 Alisha Donald 1200m Overall (0:08.34) (0:11.07) (0:11.67) (0:12.06) (0:12.53) (0:12.43) 7 3 HUSSON'S REVENGE 3 67.2 0:08.30 1:21.50 [7] 1:13.20 [1] 1:02.12 [3] 0:50.33 [4] 0:38.17 [4] 0:25.92 [3] 0:38.17 Olivia Webb 1200m Overall (0:08.30) (0:11.08) (0:11.79) (0:12.16) (0:12.25) (0:12.72) 8 6 WHERE'S TEKAY NOW 6 67.7 0:08.34 1:21.96 [8] 1:13.62 [2] 1:02.81 [1] 0:51.22 [1] 0:39.11 [1] 0:26.62 [1] 0:39.11 Savannah McCann 1200m Overall (0:08.34) (0:10.81) (0:10.59) (0:12.15) (0:12.49) (0:12.91)			Stacey Callow		1200m	Overall	(0:08.63)	(0:10.70)	(0:11.53)	(0:12.09)	(0:12.47)	(0:12.50)		
5 9 JUBILANT 9 66.6 0:08.91 1:20.87 [5] 1:11.96 [8] 1:00.88 [7] 0:49.25 [7] 0:37.19 [7] 0:25.03 [7] 0:37.19 Nozi Tomizawa 1200m Overall (0:08.91) (0:11.08) (0:11.63) (0:12.06) (0:12.16) (0:12.40) 6 7 FIERY RING	4	2	CAPITAN DE SEDA	2	65.1	0:08.80	1:20.81 [4]	1:12.01 [7]	1:00.58 [9]	0:48.57 [9]	0:36.32 [9]	0:24.20 [9]	0:36.32	+4
Nozi Tomizawa 1200m Overall (0:08.91) (0:11.08) (0:11.63) (0:12.06) (0:12.16) (0:12.40)			Adin Thompson		1200m	Overall	(0:08.80)	(0:11.43)	(0:12.01)	(0:12.25)	(0:12.12)	(0:11.94)		
6 7 FIERY RING Alisha Donald 1200m Overall (0:08.34) 1:20.92 [6] 1:12.58 [2] 1:01.51 [4] 0:49.84 [3] 0:37.78 [3] 0:25.25 [5] 0:37.78 Alisha Donald 7 3 HUSSON'S REVENGE 3 67.2 0:08.30 1:21.50 [7] 1:13.20 [1] 1:02.12 [3] 0:50.33 [4] 0:38.17 [4] 0:25.92 [3] 0:38.17 Olivia Webb 1200m Overall (0:08.30) (0:11.08) (0:11.79) (0:12.16) (0:12.25) (0:12.25) (0:12.72) 8 6 WHERE'S TEKAY NOW 6 67.7 0:08.34 1:21.96 [8] 1:13.62 [2] 1:02.81 [1] 0:51.22 [1] 0:39.11 [1] 0:26.62 [1] 0:39.11 Savannah McCann	5	9	JUBILANT	9	66.6	0:08.91	1:20.87 [5]	1:11.96 [8]	1:00.88 [7]	0:49.25 [7]	0:37.19 [7]	0:25.03 [7]	0:37.19	-3
Alisha Donald 1200m Overall (0:08.34) (0:11.07) (0:11.67) (0:12.06) (0:12.53) (0:12.43) 7 3 HUSSON'S REVENGE 3 67.2 0:08.30 1:21.50 [7] 1:13.20 [1] 1:02.12 [3] 0:50.33 [4] 0:38.17 [4] 0:25.92 [3] 0:38.17 Olivia Webb 1200m Overall (0:08.30) (0:11.08) (0:11.79) (0:12.16) (0:12.25) (0:12.72) 8 6 WHERE'S TEKAY NOW 6 67.7 0:08.34 1:21.96 [8] 1:13.62 [2] 1:02.81 [1] 0:51.22 [1] 0:39.11 [1] 0:26.62 [1] 0:39.11 Savannah McCann 1200m Overall (0:08.34) (0:10.81) (0:11.59) (0:12.11) (0:12.49) (0:12.91)			Nozi Tomizawa		1200m	Overall	(0:08.91)	(0:11.08)	(0:11.63)	(0:12.06)	(0:12.16)	(0:12.40)		
7 3 HUSSON'S REVENGE 3 67.2 0:08.30 1:21.50 [7] 1:13.20 [1] 1:02.12 [3] 0:50.33 [4] 0:38.17 [4] 0:25.92 [3] 0:38.17 Olivia Webb 1200m Overall (0:08.30) (0:11.08) (0:11.79) (0:12.16) (0:12.25) (0:12.72) 8 6 WHERE'S TEKAY NOW 6 67.7 0:08.34 1:21.96 [8] 1:13.62 [2] 1:02.81 [1] 0:51.22 [1] 0:39.11 [1] 0:26.62 [1] 0:39.11 Savannah McCann 1200m Overall (0:08.34) (0:10.81) (0:11.59) (0:12.11) (0:12.49) (0:12.91)	6	7	FIERY RING	7	66.6	0:08.34	1:20.92 [6]	1:12.58 [2]	1:01.51 [4]	0:49.84 [3]	0:37.78 [3]	0:25.25 [5]	0:37.78	+1
Olivia Webb 1200m Overall (0:08.30) (0:11.08) (0:11.79) (0:12.16) (0:12.25) (0:12.72) 8 6 WHERE'S TEKAY NOW 6 67.7 0:08.34 1:21.96 [8] 1:13.62 [2] 1:02.81 [1] 0:51.22 [1] 0:39.11 [1] 0:26.62 [1] 0:39.11 Savannah McCann 1200m Overall (0:08.34) (0:10.81) (0:11.59) (0:12.11) (0:12.49) (0:12.91)			Alisha Donald		1200m	Overall	(0:08.34)	(0:11.07)	(0:11.67)	(0:12.06)	(0:12.53)	(0:12.43)		
8 6 WHERE'S TEKAY NOW 6 67.7 0:08.34 1:21.96 [8] 1:13.62 [2] 1:02.81 [1] 0:51.22 [1] 0:39.11 [1] 0:26.62 [1] 0:39.11 Savannah McCann 1200m Overall (0:08.34) (0:10.81) (0:11.59) (0:12.11) (0:12.49) (0:12.91)	7	3	HUSSON'S REVENGE	3	67.2	0:08.30	1:21.50 [7]	1:13.20 [1]	1:02.12 [3]	0:50.33 [4]	0:38.17 [4]	0:25.92 [3]	0:38.17	+2
Savannah McCann 1200m Overall (0:08.34) (0:10.81) (0:11.59) (0:12.11) (0:12.49) (0:12.91)			Olivia Webb		1200m	Overall	(0:08.30)	(0:11.08)	(0:11.79)	(0:12.16)	(0:12.25)	(0:12.72)		
	8	6	WHERE'S TEKAY NOW	6	67.7	0:08.34	1:21.96 [8]	1:13.62 [2]	1:02.81 [1]	0:51.22 [1]	0:39.11 [1]	0:26.62 [1]	0:39.11	-1
0 10 MACCAD 40 66.5 0.08.97 1.22.46.[9] 1.13.49.[9] 1.02.33.[8] 0.50.55.[8] 0.38.51.[8] 0.25.98.[8] 0.38.51			Savannah McCann		1200m	Overall	(0:08.34)	(0:10.81)	(0:11.59)	(0:12.11)	(0:12.49)	(0:12.91)		
9 10 KASEAR 10 00.5 0.00.57 1.22.40 [5] 1.10.45 [5] 0.50.55 [6] 0.50.51 [6] 0.50.51	9	10	KASEAR	10	66.5	0:08.97	1:22.46 [9]	1:13.49 [9]	1:02.33 [8]	0:50.55 [8]	0:38.51 [8]	0:25.98 [8]	0:38.51	-1
Micheal Hellyer 1200m Overall (0:08.97) (0:11.16) (0:11.78) (0:12.04) (0:12.53) (0:12.52)			Micheal Hellyer		1200m	Overall	(0:08.97)	(0:11.16)	(0:11.78)	(0:12.04)	(0:12.53)	(0:12.52)		

Scratched: Goldeeluck (#1)

NA

Report Created: Sat 9 March 2024 21:26 GMT+10 (Note: Timing is based on position data)

[] Ranking at each section and finish .:-..- No data available at this section

No data available

SCN Saddle cloth number
DNF Did not finish
DNT Did not track





Race 4: DTS HAULAGE Class 3 Handicap - 1300m

09 March 2024 - 19:11



Track Rating: Good 4, Weather: Fine , Rail Position: +1m Entire

 Section
 200m
 Last 600m

 Field Times
 0:12.16 (0:12.16)
 0:37.13

Rank	TAB	B Horse/Jockey	Barrier	Top Speed [km/h]	Fastest Section		Margin		Distance Travelled [m]
1	8	DEMON DELIVERA	8	66.5	0:08.60	0:12.16 [1]	1:19.98	0:36.63	
		Karl Zechner		1200m	Overall	(0:12.16)			
2	4	PRIVATE BANKER	4	66.7	0:08.63	0:12.49 [3]	2.8L	0:36.87	+3
		Georgina Cartwright		1200m	Overall	(0:12.49)			
3	5	HILL BILLY FLYER	5	69.7	0:08.63	0:12.67 [2]	3.3L	0:37.64	+3
		Stacey Callow		1200m	Overall	(0:12.67)			
4	2	CAPITAN DE SEDA	2	65.1	0:08.80	0:12.26 [8]	4.6L	0:36.32	+4
		Adin Thompson		1200m	Overall	(0:12.26)			
5	9	JUBILANT	9	66.6	0:08.91	0:12.63 [5]	4.8L	0:37.19	-3
		Nozi Tomizawa		1200m	Overall	(0:12.63)			
6	7	FIERY RING	7	66.6	0:08.34	0:12.82 [4]	5L	0:37.78	+1
		Alisha Donald		1200m	Overall	(0:12.82)			
7	3	HUSSON'S REVENGE	3	67.2	0:08.30	0:13.20 [7]	8.3L	0:38.17	+2
		Olivia Webb		1200m	Overall	(0:13.20)			
8	6	WHERE'S TEKAY NOW	6	67.7	0:08.34	0:13.71 [6]	10.8L	0:39.11	-1
		Savannah McCann		1200m	Overall	(0:13.71)			
9	10	KASEAR	10	66.5	0:08.97	0:13.46 [9]	13.6L	0:38.51	-1
		Micheal Hellyer		1200m	Overall	(0:13.46)			

Scratched: Goldeeluck (#1)

NA

Report Created: Sat 9 March 2024 21:26 GMT+10 (Note: Timing is based on position data)

[] Ranking at each section and finish .:-..- No data available at this section

No data available at this s

SCN Saddle cloth number
DNF Did not finish
DNT Did not track





Horse/Jockey Name Final Rank Fastest Section Time (Section) Top Speed [km/h] (Section) Race State Demon Delivera 1 0:08.60 (Overall) 66.5 (1200m) Finished



Toowoomba QLD Professional

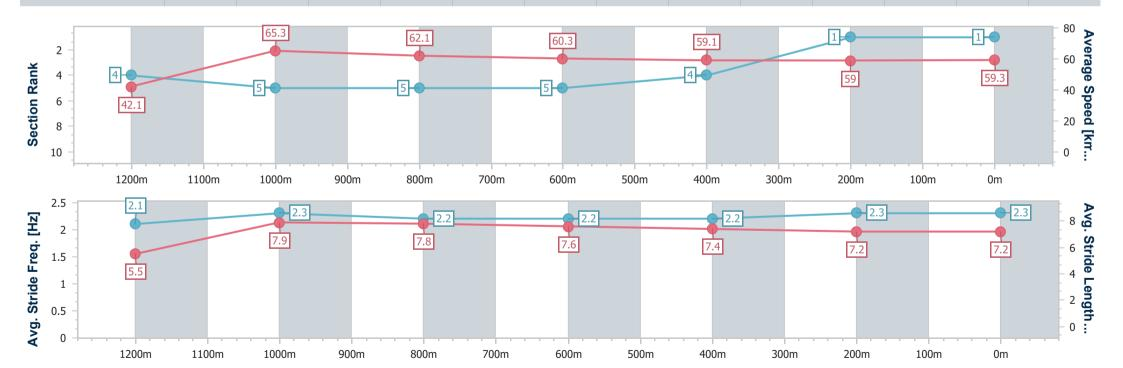
Race 4: DTS HAULAGE Class 3 Handicap - 1300m



09 March 2024 - 19:11

Track Rating: Good 4, Weather: Fine , Rail Position: +1m Entire

Section	Overall	1200m	1000m	800m	600m	400m	200m
Section Times	1:19.98 [1] (0:08.60)	1:11.38 [4] (0:11.05)	1:00.33 [5] (0:11.69)	0:48.64 [5] (0:12.01)	0:36.63 [5] (0:12.25)	0:24.38 [4] (0:12.22)	0:12.16 [1] (0:12.16)
Average Speed [km/h]	42.1	65.3	62.1	60.3	59.1	59.0	59.3
Top Speed [km/h]	61.6	66.5	65.0	61.5	61.0	60.3	59.9
Avg. Dist. to Rail [m]	5.0	2.0	1.8	1.9	0.9	0.9	0.3
Avg. Stride Freq. [Hz]	2.1	2.3	2.2	2.2	2.2	2.3	2.3
Avg. Stride Length [m]	5.5	7.9	7.8	7.6	7.4	7.2	7.2



Report Created: Sat 9 March 2024 21:26 GMT+10

[] Ranking at each section and finish

-:--- No data available at this section

NA No data available



Page 3/11



Horse/Jockey Name Private Banker Final Rank 2 Fastest Section Time (Section) 0:08.63 (Overall) Top Speed [km/h] (Section) 66.7 (1200m) Race State Finished



Toowoomba QLD Professional

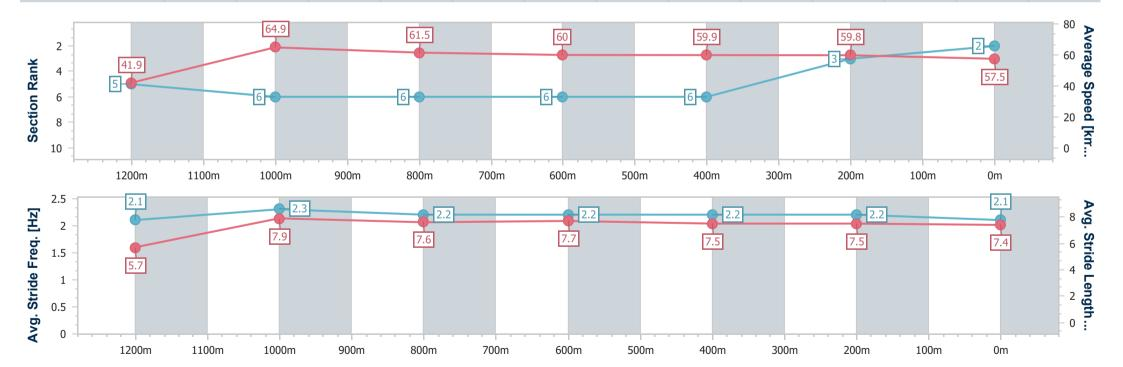
Race 4: DTS HAULAGE Class 3 Handicap - 1300m



09 March 2024 - 19:11

Track Rating: Good 4, Weather: Fine , Rail Position: +1m Entire

Section	Overall	1200m	1000m	800m	600m	400m	200m
Section Times	1:20.49 [2] (0:08.63)	1:11.86 [5] (0:11.13)	1:00.73 [6] (0:11.79)	0:48.94 [6] (0:12.07)	0:36.87 [6] (0:12.12)	0:24.75 [6] (0:12.26)	0:12.49 [3] (0:12.49)
Average Speed [km/h]	41.9	64.9	61.5	60.0	59.9	59.8	57.5
Top Speed [km/h]	62.3	66.7	64.1	61.3	61.3	60.5	59.6
Avg. Dist. to Rail [m]	9.5	3.6	2.2	1.2	2.4	4.0	2.6
Avg. Stride Freq. [Hz]	2.1	2.3	2.2	2.2	2.2	2.2	2.1
Avg. Stride Length [m]	5.7	7.9	7.6	7.7	7.5	7.5	7.4



Report Created: Sat 9 March 2024 21:26 GMT+10

[] Ranking at each section and finish

-:--- No data available at this section

NA No data available



Page 4/11



Horse/Jockey Name Hill Billy Flyer Final Rank 3 Fastest Section Time (Section) 0:08.63 (Overall) Top Speed [km/h] (Section) 69.7 (1200m) Race State Finished



Toowoomba QLD Professional

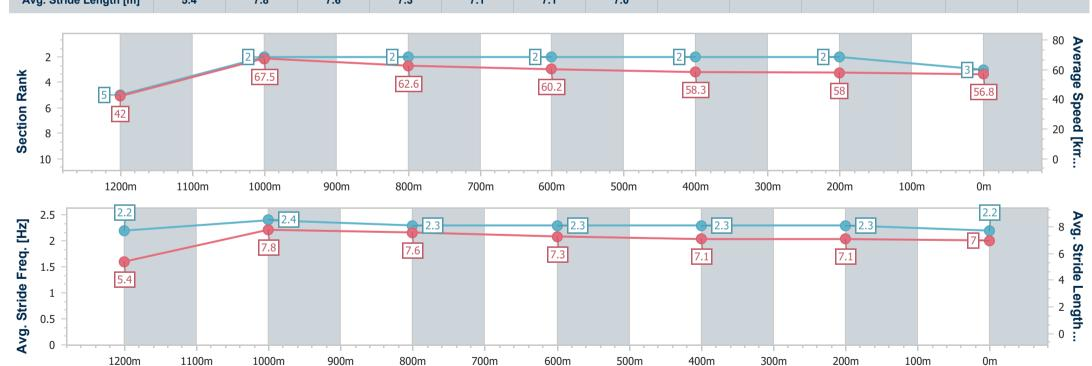
Race 4: DTS HAULAGE Class 3 Handicap - 1300m



09 March 2024 - 19:11

Track Rating: Good 4, Weather: Fine , Rail Position: +1m Entire

Section	Overall	1200m	1000m	800m	600m	400m	200m
Section Times	1:20.59 [3] (0:08.63)	1:11.96 [5] (0:10.70)	1:01.26 [2] (0:11.53)	0:49.73 [2] (0:12.09)	0:37.64 [2] (0:12.47)	0:25.17 [2] (0:12.50)	0:12.67 [2] (0:12.67)
Average Speed [km/h]	42.0	67.5	62.6	60.2	58.3	58.0	56.8
Top Speed [km/h]	64.6	69.7	64.8	61.6	59.7	59.5	59.3
Avg. Dist. to Rail [m]	8.4	3.9	1.3	3.6	2.0	2.0	0.8
Avg. Stride Freq. [Hz]	2.2	2.4	2.3	2.3	2.3	2.3	2.2
Avg. Stride Length [m]	5.4	7.8	7.6	7.3	7.1	7.1	7.0



Report Created: Sat 9 March 2024 21:26 GMT+10

[] Ranking at each section and finish

-:--- No data available at this section

NA No data available



Page 5/11



Horse/Jockey Name Capitan De Seda Final Rank 4 Fastest Section Time (Section) Top Speed [km/h] (Section) 65.1 (1200m) Race State Finished



Toowoomba QLD Professional

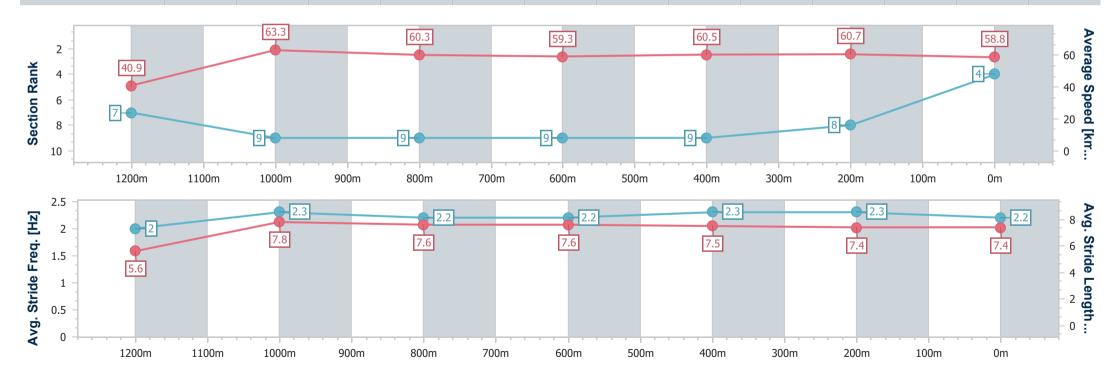
Race 4: DTS HAULAGE Class 3 Handicap - 1300m



09 March 2024 - 19:11

Track Rating: Good 4, Weather: Fine , Rail Position: +1m Entire

Section	Overall	1200m	1000m	800m	600m	400m	200m
Section Times	1:20.81 [4] (0:08.80)	1:12.01 [7] (0:11.43)	1:00.58 [9] (0:12.01)	0:48.57 [9] (0:12.25)	0:36.32 [9] (0:12.12)	0:24.20 [9] (0:11.94)	0:12.26 [8] (0:12.26)
Average Speed [km/h]	40.9	63.3	60.3	59.3	60.5	60.7	58.8
Top Speed [km/h]	60.2	65.1	62.4	61.9	61.9	61.8	60.2
Avg. Dist. to Rail [m]	11.6	5.5	2.0	2.1	2.9	3.6	4.7
Avg. Stride Freq. [Hz]	2.0	2.3	2.2	2.2	2.3	2.3	2.2
Avg. Stride Length [m]	5.6	7.8	7.6	7.6	7.5	7.4	7.4



Report Created: Sat 9 March 2024 21:26 GMT+10

[] Ranking at each section and finish

-:--- No data available at this section

NA No data available



Page 6/11



Horse/Jockey Name Final Rank Fastest Section Time (Section) Top Speed [km/h] (Section) Race State Jubilant 5 0:08.91 (Overall) 66.6 (1200m) Finished



Toowoomba QLD Professional

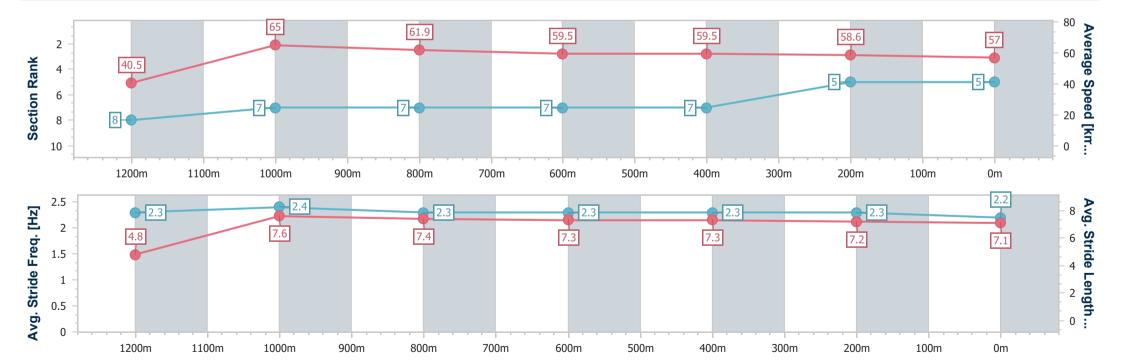
Race 4: DTS HAULAGE Class 3 Handicap - 1300m



09 March 2024 - 19:11

Track Rating: Good 4, Weather: Fine , Rail Position: +1m Entire

Section	Overall	1200m	1000m	800m	600m	400m	200m
Section Times	1:20.87 [5] (0:08.91)	1:11.96 [8] (0:11.08)	1:00.88 [7] (0:11.63)	0:49.25 [7] (0:12.06)	0:37.19 [7] (0:12.16)	0:25.03 [7] (0:12.40)	0:12.63 [5] (0:12.63)
Average Speed [km/h]	40.5	65.0	61.9	59.5	59.5	58.6	57.0
Top Speed [km/h]	62.6	66.6	65.3	60.2	61.3	60.3	58.2
Avg. Dist. to Rail [m]	4.8	1.5	0.3	0.9	1.0	2.4	1.2
Avg. Stride Freq. [Hz]	2.3	2.4	2.3	2.3	2.3	2.3	2.2
Avg. Stride Length [m]	4.8	7.6	7.4	7.3	7.3	7.2	7.1



Report Created: Sat 9 March 2024 21:26 GMT+10

No data available at this section

[] Ranking at each section and finish

NA No data available

-0----





Horse/Jockey Name Fiery Ring Final Rank 6 Fastest Section Time (Section) 0:08.34 (Overall) Top Speed [km/h] (Section) 66.6 (1200m) Race State Finished



Toowoomba QLD Professional

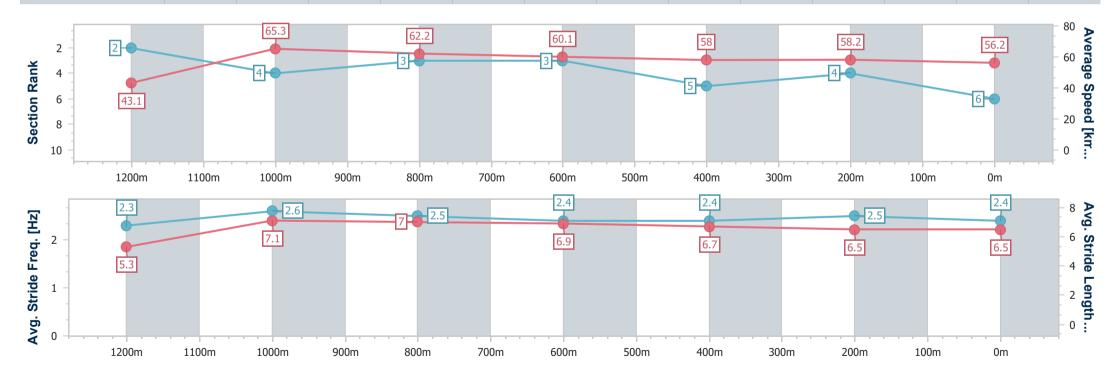
Race 4: DTS HAULAGE Class 3 Handicap - 1300m



09 March 2024 - 19:11

Track Rating: Good 4, Weather: Fine , Rail Position: +1m Entire

Section	Overall	1200m	1000m	800m	600m	400m	200m
Section Times	1:20.92 [6] (0:08.34)	1:12.58 [2] (0:11.07)	1:01.51 [4] (0:11.67)	0:49.84 [3] (0:12.06)	0:37.78 [3] (0:12.53)	0:25.25 [5] (0:12.43)	0:12.82 [4] (0:12.82)
Average Speed [km/h]	43.1	65.3	62.2	60.1	58.0	58.2	56.2
Top Speed [km/h]	62.8	66.6	64.6	61.4	60.7	59.5	58.5
Avg. Dist. to Rail [m]	9.2	4.6	2.7	1.7	2.0	1.1	0.2
Avg. Stride Freq. [Hz]	2.3	2.6	2.5	2.4	2.4	2.5	2.4
Avg. Stride Length [m]	5.3	7.1	7.0	6.9	6.7	6.5	6.5



Report Created: Sat 9 March 2024 21:26 GMT+10

No data available at this section

[] Ranking at each section and finish

NA No data available

-0----





Horse/Jockey Name Final Rank 7 Fastest Section Time (Section) Top Speed [km/h] (Section) Race State Husson's Revenge 7 0:08.30 (Overall) 67.2 (1200m) Finished



Toowoomba QLD Professional

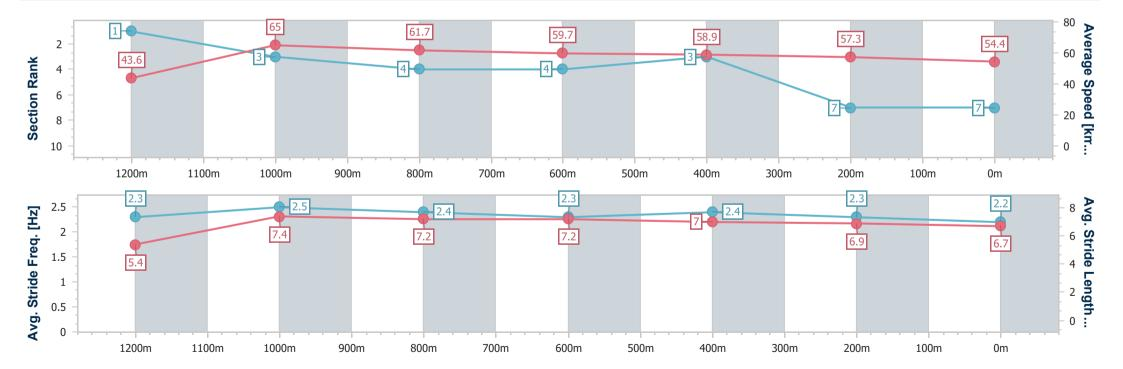
Race 4: DTS HAULAGE Class 3 Handicap - 1300m



09 March 2024 - 19:11

Track Rating: Good 4, Weather: Fine , Rail Position: +1m Entire

Section	Overall	1200m	1000m	800m	600m	400m	200m
Section Times	1:21.50 [7] (0:08.30)	1:13.20 [1] (0:11.08)	1:02.12 [3] (0:11.79)	0:50.33 [4] (0:12.16)	0:38.17 [4] (0:12.25)	0:25.92 [3] (0:12.72)	0:13.20 [7] (0:13.20)
Average Speed [km/h]	43.6	65.0	61.7	59.7	58.9	57.3	54.4
Top Speed [km/h]	61.6	67.2	63.7	60.7	60.5	58.0	56.6
Avg. Dist. to Rail [m]	8.9	3.5	2.6	2.2	1.0	2.8	2.5
Avg. Stride Freq. [Hz]	2.3	2.5	2.4	2.3	2.4	2.3	2.2
Avg. Stride Length [m]	5.4	7.4	7.2	7.2	7.0	6.9	6.7



Report Created: Sat 9 March 2024 21:26 GMT+10

[] Ranking at each section and finish

-:--- No data available at this section

NA No data available



Page 9/11



Horse/Jockey Name Where's Tekay Now Final Rank 8 Fastest Section Time (Section) 0:08.34 (Overall) Top Speed [km/h] (Section) 67.7 (1200m) Race State Finished



Toowoomba QLD Professional

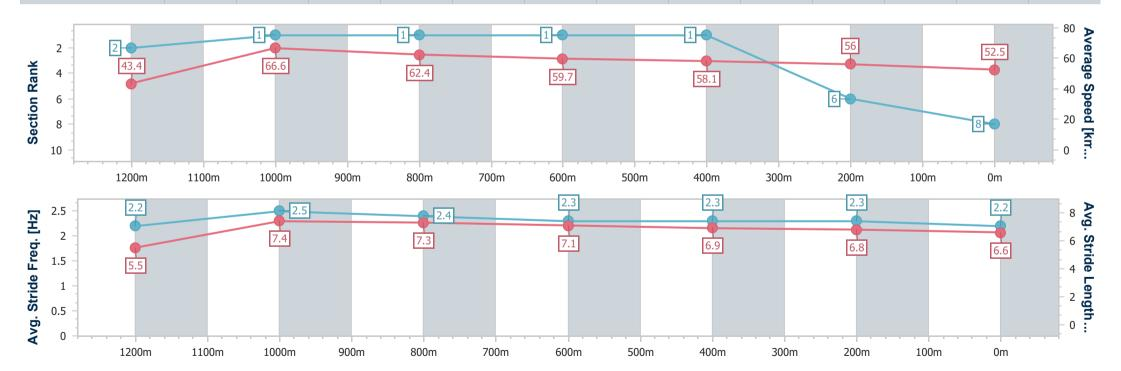
Race 4: DTS HAULAGE Class 3 Handicap - 1300m



09 March 2024 - 19:11

Track Rating: Good 4, Weather: Fine , Rail Position: +1m Entire

Section	Overall	1200m	1000m	800m	600m	400m	200m
Section Times	1:21.96 [8] (0:08.34)	1:13.62 [2] (0:10.81)	1:02.81 [1] (0:11.59)	0:51.22 [1] (0:12.11)	0:39.11 [1] (0:12.49)	0:26.62 [1] (0:12.91)	0:13.71 [6] (0:13.71)
Average Speed [km/h]	43.4	66.6	62.4	59.7	58.1	56.0	52.5
Top Speed [km/h]	63.2	67.7	65.5	61.0	61.0	56.8	54.5
Avg. Dist. to Rail [m]	6.8	2.3	0.8	1.5	1.5	0.4	1.4
Avg. Stride Freq. [Hz]	2.2	2.5	2.4	2.3	2.3	2.3	2.2
Avg. Stride Length [m]	5.5	7.4	7.3	7.1	6.9	6.8	6.6



Report Created: Sat 9 March 2024 21:26 GMT+10

[] Ranking at each section and finish

-:--- No data available at this section

NA No data available



Page 10/11



Horse/Jockey Name	Kasear
Final Rank	9
Fastest Section Time (Section)	0:08.97 (Overall)
Top Speed [km/h] (Section)	66.5 (1200m)
Race State	Finished



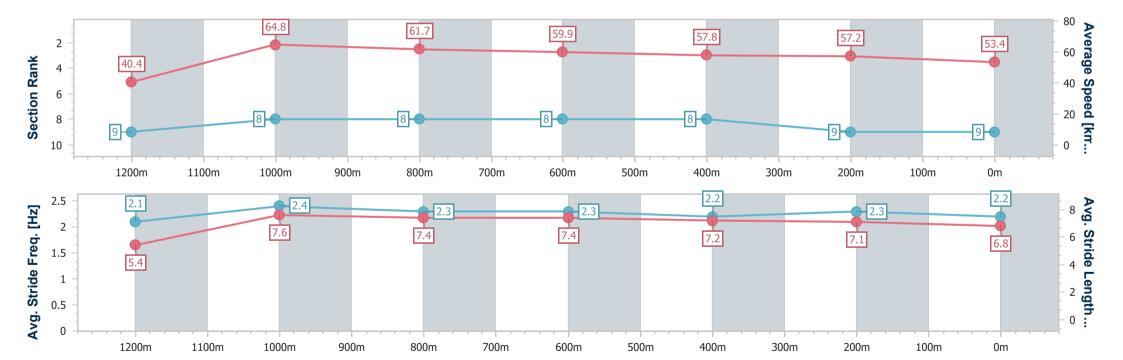
Race 4: DTS HAULAGE Class 3 Handicap - 1300m



09 March 2024 - 19:11

Track Rating: Good 4, Weather: Fine , Rail Position: +1m Entire

Section	Overall	1200m	1000m	800m	600m	400m	200m
Section Times	1:22.46 [9] (0:08.97)	1:13.49 [9] (0:11.16)	1:02.33 [8] (0:11.78)	0:50.55 [8] (0:12.04)	0:38.51 [8] (0:12.53)	0:25.98 [8] (0:12.52)	0:13.46 [9] (0:13.46)
Average Speed [km/h]	40.4	64.8	61.7	59.9	57.8	57.2	53.4
Top Speed [km/h]	61.3	66.5	64.9	60.8	59.7	58.3	56.1
Avg. Dist. to Rail [m]	12.2	4.8	3.3	1.1	0.7	0.9	0.6
Avg. Stride Freq. [Hz]	2.1	2.4	2.3	2.3	2.2	2.3	2.2
Avg. Stride Length [m]	5.4	7.6	7.4	7.4	7.2	7.1	6.8



Report Created: Sat 9 March 2024 21:26 GMT+10

Ranking at each section and finish [] No data available at this section

No data available NA

-:----





Toowoomba QLD Professional Race 5: NQ BULK STORAGE & LOGISTICS BENCHMARK 62 Handicap -

2150m





Track Rating: Good 4, Weather: Fine, Rail Position: +1m Entire

Rank TAB Horse/Jockey Barrier Top Speed Fastest Kenthol Kent	Section Field		5				Overall 2:16.07 (0:11.17)	2000m 2:04.90 (0:11.37)	1800m 1:53.53 (0:11.09)	1600m 1:42.44 (0:11.37)	1400m 1:31.07 (0:11.90)	1200m 1:19.17 (0:12.65)	1000m 1:06.52 (0:12.79)	Last 600m 0:40.57	
Jasper Franklin	Rank	TAB	B Horse/Jockey	Barrier											Distance Travelled [m]
2 10 WINSTON BLUE 10 65.5 0:11.34 2:16.56 [2] 2:04.91 [8] 1:52.78 [7] 1:44.27 [7] 1:29.93 [7] 1:18.31 [8] 1:05.89 [9] 0:40.20 +6 Michael Hellyer 1600m 1600m (0:11.65) (0:12.13) (0:11.51) (0:11.34) (0:11.62) (0:12.42) (0:12.75) 3 3 BADER 3 65.9 0:11.40 2:16.78 [3] 2:05.15 [7] 1:52.97 [8] 1:41.41 [8] 1:30.01 [9] 1:18.52 [9] 1:06.18 [8] 0:40.40 +6 Rikki Jamieson 1600m 1600m (0:11.63) (0:12.18) (0:11.56) (0:11.40) (0:11.49) (0:12.34) (0:12.85) 4 6 ALIRAAJ 6 65.7 0:11.28 2:16.85 [4] 2:05.34 [6] 1:53.96 [2] 1:42.68 [2] 1:31.28 [2] 1:19.42 [3] 1:07.24 [2] 0:41.31 +2 Jason Taylor 1800m 1800m (0:11.45) (0:11.38) (0:11.28) (0:11.40) (0:11.86) (0:12.18) (0:12.75) 5 1 HARBELLE 1 65.4 0:11.45 2:17.17 [5] 2:05.71 [5] 1:53.64 [6] 1:42.01 [6] 1:30.45 [8] 1:19.00 [7] 1:06.69 [7] 0:40.87 -9 Emily Lang 1400m 1400m (0:11.46) (0:12.07) (0:11.63) (0:11.59) (0:11.45) (0:11.45) (0:12.77) 6 8 ZOU ZOUAMORE 8 66.1 0:11.09 2:17.16 [6] 2:06.34 [7] 1:54.97 [7] 1:43.88 [7] 1:32.51 [7] 1:20.61 [7] 1:70.82 [7] 0:42.00 -5 Georgina Cartwright 2000m 1800m (0:11.17) (0:11.37) (0:11.90) (0:11.37) (0:11.90) (0:12.79) (0:12.65) 7 9 MANTINELLO 9 64.3 0:11.26 2:17.60 [7] 2:06.34 [2] 1:54.31 [5] 1:42.77 [5] 1:31.14 [6] 1:19.52 [6] 1:07.15 [6] 0:41.37 +6 Montanna Savva 1400m Overall (0:11.26) (0:12.03) (0:11.54) (0:11.54) (0:11.32) (0:11.32) (0:11.39) (0:12.76) (0:12.82) 9 5 IRISH SALLY 5 64.9 0:11.28 2:20.25 [9] 2:08.95 [3] 1:57.35 [3] 1:46.07 [3] 1:34.55 [3] 1:22.85 [2] 1:10.43 [4] 0:44.56 -5	1	2	GRIPPING	2	64.6	0:11.30	2:16.07 [1]	2:04.67 [4]	1:52.82 [4]	1:41.52 [4]	1:30.14 [4]	1:18.39 [4]	1:06.12 [5]	0:40.05	
Micheal Hellyer 1600m 1600m (0:11.65) (0:12.13) (0:11.51) (0:11.34) (0:11.62) (0:12.42) (0:12.75) 3 3 BADER 3 65.9 0:11.40 2:16.78 [3] 2:05.15 [7] 1:52.97 [8] 1:41.41 [8] 1:30.01 [9] 1:18.52 [9] 1:06.18 [8] 0:40.40 +6 Rikki Jamieson 1600m 1600m (0:11.63) (0:12.18) (0:11.56) (0:11.40) (0:11.49) (0:12.34) (0:12.35) 4 6 ALIRAAJ 6 65.7 0:11.28 2:16.85 [4] 2:05.34 [6] 1:53.96 [2] 1:42.68 [2] 1:31.28 [2] 1:19.42 [3] 1:07.24 [2] 0:41.31 +2 Jason Taylor 1800m 1800m (0:11.51) (0:11.38) (0:11.28) (0:11.40) (0:11.40) (0:11.86) (0:12.18) (0:12.75) 5 1 HARBELLE 1 65.4 0:11.45 2:17.17 [5] 2:05.71 [5] 1:53.64 [6] 1:42.01 [6] 1:30.45 [8] 1:19.00 [7] 1:06.69 [7] 0:40.87 -9 Emily Lang 1400m 1400m (0:11.46) (0:12.07) (0:11.63) (0:11.56) (0:11.45) (0:12.31) (0:12.77) 6 8 ZOU ZOUAMORE 8 66.1 0:11.09 2:17.51 [6] 2:06.34 [1] 1:54.97 [1] 1:43.88 [1] 1:32.51 [1] 1:20.61 [1] 1:07.82 [3] 0:42.00 -5 Georgina Cartwright 2000m 1800m (0:11.17) (0:11.37) (0:11.09) (0:11.37) (0:11.90) (0:12.79) (0:12.79) 7 9 MANTINELLO 9 64.3 0:11.26 2:17.60 [7] 2:06.34 [2] 1:54.31 [5] 1:42.77 [5] 1:31.14 [6] 1:19.52 [6] 1:07.15 [6] 0:41.37 +6 Montanna Savva 1400m Overall (0:11.26) (0:12.03) (0:11.54) (0:11.63) (0:11.62) (0:12.37) (0:12.37) (0:12.76) 8 7 ROYAL GEORGE 7 68.8 0:10.91 2:17.68 [8] 2:05.63 [9] 1:53.54 [9] 1:42.14 [9] 1:31.23 [5] 1:19.91 [5] 1:08.13 [1] 0:42.18 +6 Melea Castle 1600m 1600m (0:12.05) (0:12.09) (0:11.40) (0:11.40) (0:11.32) (0:11.78) (0:11.78) (0:12.85)			Jasper Franklin		1400m	1800m	(0:11.40)	(0:11.85)	(0:11.30)	(0:11.38)	(0:11.75)	(0:12.27)	(0:12.97)		
3 8 ADER 3 66.9 0:11.40 2:16.78 [3] 2:05.15 [7] 1:52.97 [8] 1:41.41 [8] 1:30.01 [9] 1:18.52 [9] 1:06.18 [8] 0:40.40 +6 Rikki Jamieson 1600m 1600m (0:11.63) (0:12.18) (0:12.18) (0:11.56) (0:11.40) (0:11.49) (0:12.34) (0:12.38) (0:12.85)	2	10	WINSTON BLUE	10	65.5	0:11.34	2:16.56 [2]	2:04.91 [8]	1:52.78 [7]	1:41.27 [7]	1:29.93 [7]	1:18.31 [8]	1:05.89 [9]	0:40.20	+6
Rikki Jamieson 1600m 1600m (0:11.63) (0:12.18) (0:11.56) (0:11.40) (0:11.49) (0:12.34) (0:12.85) 4 6 ALIRAAJ 6 65.7 0:11.28 2:16.85 [4] 2:05.34 [6] 1:53.96 [2] 1:42.68 [2] 1:31.28 [2] 1:19.42 [3] 1:07.24 [2] 0:41.31 +2 Jason Taylor 1800m 1800m (0:11.51) (0:11.38) (0:11.28) (0:11.40) (0:11.86) (0:12.18) (0:12.75) 5 1 HARBELLE 1 65.4 0:11.45 2:17.17 [5] 2:05.71 [5] 1:53.64 [6] 1:42.01 [6] 1:30.45 [8] 1:19.00 [7] 1:06.69 [7] 0:40.87 -9 Emily Lang 1400m 1400m (0:11.46) (0:12.07) (0:11.63) (0:11.56) (0:11.45) (0:12.31) (0:12.77) 6 8 ZOU ZOUAMORE 8 66.1 0:11.09 2:17.51 [6] 2:06.34 [1] 1:54.97 [1] 1:43.88 [1] 1:32.51 [1] 1:20.61 [1] 1:07.82 [3] 0:42.00 -5 Georgina Cartwright 2000m 1800m (0:11.17) (0:11.37) (0:11.09) (0:11.37) (0:11.90) (0:12.79) (0:12.65) 7 9 MANTINELLO 9 64.3 0:11.26 2:17.60 [7] 2:06.34 [2] 1:54.31 [5] 1:42.77 [5] 1:31.14 [6] 1:19.52 [6] 1:07.15 [6] 0:41.37 +6 Montanna Savva 1400m Overall (0:11.26) (0:12.03) (0:11.54) (0:11.63) (0:11.62) (0:12.37) (0:12.76) 8 7 ROYAL GEORGE 7 68.8 0:10.91 2:17.68 [8] 2:05.63 [9] 1:53.54 [9] 1:42.14 [9] 1:31.23 [5] 1:19.91 [5] 1:08.13 [1] 0:42.18 +6 Melea Castle 1600m 1600m (0:12.05) (0:12.09) (0:11.40) (0:10.91) (0:11.32) (0:11.78) (0:12.82)			Micheal Hellyer		1600m	1600m	(0:11.65)	(0:12.13)	(0:11.51)	(0:11.34)	(0:11.62)	(0:12.42)	(0:12.75)		
4 6 ALIRAAJ 6 66.7 0:11.28 2:16.85 [4] 2:05.34 [6] 1:53.96 [2] 1:42.68 [2] 1:31.28 [2] 1:19.42 [3] 1:07.24 [2] 0:41.31 +2 Jason Taylor 1800m 1800m (0:11.51) (0:11.38) (0:11.28) (0:11.40) (0:11.86) (0:12.18) (0:12.75) 5 1 HARBELLE 1 65.4 0:11.45 2:17.17 [5] 2:05.71 [5] 1:53.64 [6] 1:42.01 [6] 1:30.45 [8] 1:19.00 [7] 1:06.69 [7] 0:40.87 -9 Emily Lang 1400m 1400m (0:11.46) (0:12.07) (0:11.63) (0:11.56) (0:11.45) (0:12.31) (0:12.31) (0:12.77) 6 8 ZOU ZOUAMORE 8 66.1 0:11.09 2:17.51 [6] 2:06.34 [1] 1:54.97 [1] 1:43.88 [1] 1:32.51 [1] 1:20.61 [1] 1:07.82 [3] 0:42.00 -5 Georgina Cartwright 2000m 1800m (0:11.17) (0:11.37) (0:11.09) (0:11.37) (0:11.90) (0:12.79) (0:12.65) 7 9 MANTINELLO 9 64.3 0:11.26 2:17.60 [7] 2:06.34 [2] 1:54.31 [5] 1:42.77 [5] 1:31.14 [6] 1:19.52 [6] 1:07.15 [6] 0:41.37 +6 Montanna Savva 1400m Overall (0:11.26) (0:12.03) (0:11.54) (0:11.63) (0:11.62) (0:12.37) (0:12.76) 8 7 ROYAL GEORGE 7 68.8 0:10.91 2:17.68 [8] 2:05.63 [9] 1:53.54 [9] 1:42.14 [9] 1:31.23 [5] 1:19.91 [5] 1:08.13 [1] 0:42.18 +6 Melea Castle 1600m 1600m (0:12.05) (0:12.09) (0:11.40) (0:11.40) (0:11.32) (0:11.78) (0:12.82)	3	3	BADER	3	65.9	0:11.40	2:16.78 [3]	2:05.15 [7]	1:52.97 [8]	1:41.41 [8]	1:30.01 [9]	1:18.52 [9]	1:06.18 [8]	0:40.40	+6
Jason Taylor 1800m 1800m (0:11.51) (0:11.38) (0:11.28) (0:11.40) (0:11.86) (0:12.18) (0:12.75) 5 1 HARBELLE 1 65.4 0:11.45 2:17.17 [5] 2:05.71 [5] 1:53.64 [6] 1:42.01 [6] 1:30.45 [8] 1:19.00 [7] 1:06.69 [7] 0:40.87 -9 Emily Lang 1400m 1400m (0:11.46) (0:12.07) (0:11.63) (0:11.56) (0:11.45) (0:12.31) (0:12.77) 6 8 ZOU ZOUAMORE Georgina Cartwright 8 66.1 0:11.09 2:17.51 [6] 2:06.34 [1] 1:54.97 [1] 1:43.88 [1] 1:32.51 [1] 1:20.61 [1] 1:07.82 [3] 0:42.00 -5 Georgina Cartwright 2000m 1800m (0:11.37) (0:11.09) (0:11.90) (0:12.79) (0:12.65) 0:42.00 -5 7 9 MANTINELLO 9 64.3 0:11.26 2:17.60 [7] 2:06.34 [2] 1:54.31 [5] 1:42.77 [5] 1:31.14 [6] 1:19.52 [6] 1:07.15 [6] 0:41.37 +6 Montanna Savva 1400m			Rikki Jamieson		1600m	1600m	(0:11.63)	(0:12.18)	(0:11.56)	(0:11.40)	(0:11.49)	(0:12.34)	(0:12.85)		
5 1 HARBELLE 1 65.4 0:11.45 2:17.17 [5] 2:05.71 [5] 1:53.64 [6] 1:42.01 [6] 1:30.45 [8] 1:19.00 [7] 1:06.69 [7] 0:40.87 -9 Emily Lang 1400m 1400m (0:11.46) (0:12.07) (0:11.63) (0:11.56) (0:11.45) (0:12.31) (0:12.77) 6 8 ZOU ZOUAMORE Georgina Cartwright 8 66.1 0:11.09 2:17.51 [6] 2:06.34 [1] 1:54.97 [1] 1:43.88 [1] 1:32.51 [1] 1:20.61 [1] 1:07.82 [3] 0:42.00 -5 Georgina Cartwright 2000m 1800m (0:11.37) (0:11.09) (0:11.37) (0:11.90) (0:12.79) (0:12.65) 7 9 MANTINELLO 9 64.3 0:11.26 2:17.60 [7] 2:06.34 [2] 1:54.31 [5] 1:42.77 [5] 1:31.14 [6] 1:19.52 [6] 1:07.15 [6] 0:41.37 +6 Montanna Savva 1400m Overall (0:12.03) (0:12.03) (0:11.63) (0:11.62) (0:12.37) (0:12.76) <td< th=""><th>4</th><th>6</th><th>ALIRAAJ</th><th>6</th><th>65.7</th><th>0:11.28</th><th>2:16.85 [4]</th><th>2:05.34 [6]</th><th>1:53.96 [2]</th><th>1:42.68 [2]</th><th>1:31.28 [2]</th><th>1:19.42 [3]</th><th>1:07.24 [2]</th><th>0:41.31</th><th>+2</th></td<>	4	6	ALIRAAJ	6	65.7	0:11.28	2:16.85 [4]	2:05.34 [6]	1:53.96 [2]	1:42.68 [2]	1:31.28 [2]	1:19.42 [3]	1:07.24 [2]	0:41.31	+2
Emily Lang 1400m 1400m (0:11.46) (0:12.07) (0:11.63) (0:11.56) (0:11.45) (0:12.31) (0:12.77) 6 8 ZOU ZOUAMORE 8 66.1 0:11.09 2:17.51 [6] 2:06.34 [1] 1:54.97 [1] 1:43.88 [1] 1:32.51 [1] 1:20.61 [1] 1:07.82 [3] 0:42.00 -5 Georgina Cartwright 2000m 1800m (0:11.17) (0:11.37) (0:11.09) (0:11.37) (0:11.90) (0:12.79) (0:12.79) (0:12.65) 7 9 MANTINELLO 9 64.3 0:11.26 2:17.60 [7] 2:06.34 [2] 1:54.31 [5] 1:42.77 [5] 1:31.14 [6] 1:19.52 [6] 1:07.15 [6] 0:41.37 +6 Montanna Savva 1400m Overall (0:11.26) (0:12.03) (0:11.54) (0:11.63) (0:11.62) (0:12.37) (0:12.76) 8 7 ROYAL GEORGE 7 68.8 0:10.91 2:17.68 [8] 2:05.63 [9] 1:53.54 [9] 1:42.14 [9] 1:31.23 [5] 1:19.91 [5] 1:08.13 [1] 0:42.18 +6 Melea Castle 1600m 1600m (0:12.05) (0:12.09) (0:11.40) (0:10.91) (0:11.32) (0:11.78) (0:12.82) 9 5 IRISH SALLY 5 64.9 0:11.28 2:20.25 [9] 2:08.95 [3] 1:57.35 [3] 1:46.07 [3] 1:34.55 [3] 1:22.85 [2] 1:10.43 [4] 0:44.56 -5			Jason Taylor		1800m	1800m	(0:11.51)	(0:11.38)	(0:11.28)	(0:11.40)	(0:11.86)	(0:12.18)	(0:12.75)		
6 8 ZOU ZOUAMORE 8 66.1 0:11.09 2:17.51 [6] 2:06.34 [1] 1:54.97 [1] 1:43.88 [1] 1:32.51 [1] 1:20.61 [1] 1:07.82 [3] 0:42.00 -5 Georgina Cartwright 2000m 1800m (0:11.17) (0:11.37) (0:11.09) (0:11.37) (0:11.90) (0:12.79) (0:12.65) 7 9 MANTINELLO 9 64.3 0:11.26 2:17.60 [7] 2:06.34 [2] 1:54.31 [5] 1:42.77 [5] 1:31.14 [6] 1:19.52 [6] 1:07.15 [6] 0:41.37 +6 Montanna Savva 1400m Overall (0:11.26) (0:12.03) (0:11.54) (0:11.63) (0:11.62) (0:12.37) (0:12.76) 8 7 ROYAL GEORGE 7 68.8 0:10.91 2:17.68 [8] 2:05.63 [9] 1:53.54 [9] 1:42.14 [9] 1:31.23 [5] 1:19.91 [5] 1:08.13 [1] 0:42.18 +6 Melea Castle 1600m 1600m (0:12.05) (0:12.09) (0:11.40) (0:11.40) (0:10.91) (0:11.32) (0:11.78) (0:12.82) 9 5 IRISH SALLY 5 64.9 0:11.28 2:20.25 [9] 2:08.95 [3] 1:57.35 [3] 1:46.07 [3] 1:34.55 [3] 1:22.85 [2] 1:10.43 [4] 0:44.56 -5	5	1	HARBELLE	1	65.4	0:11.45	2:17.17 [5]	2:05.71 [5]	1:53.64 [6]	1:42.01 [6]	1:30.45 [8]	1:19.00 [7]	1:06.69 [7]	0:40.87	-9
Georgina Cartwright 2000m 1800m (0:11.17) (0:11.37) (0:11.09) (0:11.37) (0:11.90) (0:12.79) (0:12.65) 7 9 MANTINELLO 9 64.3 0:11.26 2:17.60 [7] 2:06.34 [2] 1:54.31 [5] 1:42.77 [5] 1:31.14 [6] 1:19.52 [6] 1:07.15 [6] 0:41.37 +6 Montanna Savva 1400m Overall (0:11.26) (0:12.03) (0:11.54) (0:11.63) (0:11.62) (0:12.37) (0:12.76) 8 7 ROYAL GEORGE 7 68.8 0:10.91 2:17.68 [8] 2:05.63 [9] 1:53.54 [9] 1:42.14 [9] 1:31.23 [5] 1:19.91 [5] 1:08.13 [1] 0:42.18 +6 Melea Castle 1600m 1600m (0:12.05) (0:12.09) (0:11.40) (0:10.91) (0:11.32) (0:11.78) (0:12.82) 9 5 IRISH SALLY 5 64.9 0:11.28 2:20.25 [9] 2:08.95 [3] 1:57.35 [3] 1:46.07 [3] 1:34.55 [3] 1:22.85 [2] 1:10.43 [4] 0:44.56 -5			Emily Lang		1400m	1400m	(0:11.46)	(0:12.07)	(0:11.63)	(0:11.56)	(0:11.45)	(0:12.31)	(0:12.77)		
7 9 MANTINELLO 9 64.3 0:11.26 2:17.60 [7] 2:06.34 [2] 1:54.31 [5] 1:42.77 [5] 1:31.14 [6] 1:19.52 [6] 1:07.15 [6] 0:41.37 +6 Montanna Savva 1400m Overall (0:11.26) (0:12.03) (0:11.54) (0:11.63) (0:11.62) (0:12.37) (0:12.76) 8 7 ROYAL GEORGE 7 68.8 0:10.91 2:17.68 [8] 2:05.63 [9] 1:53.54 [9] 1:42.14 [9] 1:31.23 [5] 1:19.91 [5] 1:08.13 [1] 0:42.18 +6 Melea Castle 1600m 1600m (0:12.05) (0:12.09) (0:11.40) (0:10.91) (0:11.32) (0:11.78) (0:12.82) 9 5 IRISH SALLY 5 64.9 0:11.28 2:20.25 [9] 2:08.95 [3] 1:57.35 [3] 1:46.07 [3] 1:34.55 [3] 1:22.85 [2] 1:10.43 [4] 0:44.56 -5	6	8	ZOU ZOUAMORE	8	66.1	0:11.09	2:17.51 [6]	2:06.34 [1]	1:54.97 [1]	1:43.88 [1]	1:32.51 [1]	1:20.61 [1]	1:07.82 [3]	0:42.00	-5
Montanna Savva 1400m Overall (0:11.26) (0:12.03) (0:11.54) (0:11.63) (0:11.62) (0:12.37) (0:12.76) 8 7 ROYAL GEORGE 7 68.8 0:10.91 2:17.68 [8] 2:05.63 [9] 1:53.54 [9] 1:42.14 [9] 1:31.23 [5] 1:19.91 [5] 1:08.13 [1] 0:42.18 +6 Melea Castle 1600m 1600m (0:12.05) (0:12.09) (0:11.40) (0:10.91) (0:11.32) (0:11.78) (0:12.82) 9 5 IRISH SALLY 5 64.9 0:11.28 2:20.25 [9] 2:08.95 [3] 1:57.35 [3] 1:46.07 [3] 1:34.55 [3] 1:22.85 [2] 1:10.43 [4] 0:44.56 -5			Georgina Cartwright		2000m	1800m	(0:11.17)	(0:11.37)	(0:11.09)	(0:11.37)	(0:11.90)	(0:12.79)	(0:12.65)		
8 7 ROYAL GEORGE 7 68.8 0:10.91 2:17.68 [8] 2:05.63 [9] 1:53.54 [9] 1:42.14 [9] 1:31.23 [5] 1:19.91 [5] 1:08.13 [1] 0:42.18 +6 Melea Castle 1600m 1600m (0:12.05) (0:12.09) (0:11.40) (0:10.91) (0:11.32) (0:11.78) (0:12.82) 9 5 IRISH SALLY 5 64.9 0:11.28 2:20.25 [9] 2:08.95 [3] 1:57.35 [3] 1:46.07 [3] 1:34.55 [3] 1:22.85 [2] 1:10.43 [4] 0:44.56 -5	7	9	MANTINELLO	9	64.3	0:11.26	2:17.60 [7]	2:06.34 [2]	1:54.31 [5]	1:42.77 [5]	1:31.14 [6]	1:19.52 [6]	1:07.15 [6]	0:41.37	+6
Melea Castle 1600m 1600m (0:12.05) (0:12.09) (0:11.40) (0:10.91) (0:11.32) (0:11.78) (0:12.82) 9 5 IRISH SALLY 5 64.9 0:11.28 2:20.25 [9] 2:08.95 [3] 1:57.35 [3] 1:46.07 [3] 1:34.55 [3] 1:22.85 [2] 1:10.43 [4] 0:44.56 -5			Montanna Savva		1400m	Overall	(0:11.26)	(0:12.03)	(0:11.54)	(0:11.63)	(0:11.62)	(0:12.37)	(0:12.76)		
9 5 IRISH SALLY 5 64.9 0:11.28 2:20.25 [9] 2:08.95 [3] 1:57.35 [3] 1:46.07 [3] 1:34.55 [3] 1:22.85 [2] 1:10.43 [4] 0:44.56 -5	8	7	ROYAL GEORGE	7	68.8	0:10.91	2:17.68 [8]	2:05.63 [9]	1:53.54 [9]	1:42.14 [9]	1:31.23 [5]	1:19.91 [5]	1:08.13 [1]	0:42.18	+6
			Melea Castle		1600m	1600m	(0:12.05)	(0:12.09)	(0:11.40)	(0:10.91)	(0:11.32)	(0:11.78)	(0:12.82)		
Alisha Donald 2000m 1800m (0:11.30) (0:11.60) (0:11.52) (0:11.70) (0:12.42) (0:12.72)	9	5	IRISH SALLY	5	64.9	0:11.28	2:20.25 [9]	2:08.95 [3]	1:57.35 [3]	1:46.07 [3]	1:34.55 [3]	1:22.85 [2]	1:10.43 [4]	0:44.56	-5
			Alisha Donald		2000m	1800m	(0:11.30)	(0:11.60)	(0:11.28)	(0:11.52)	(0:11.70)	(0:12.42)	(0:12.72)		

Scratched: Sea Treasures (#4)

Report Created: Sat 9 March 2024 21:27 GMT+10 (Note: Timing is based on position data)

[] Ranking at each section and finish .:-..- No data available at this section

NA No data available

SCN Saddle cloth number
DNF Did not finish
DNT Did not track





Toowoomba QLD Professional Race 5: NQ BULK STORAGE & LOGISTICS BENCHMARK 62 Handicap -

2150m 09 March 2024 - 19:48



Track Rating: Good 4, Weather: Fine, Rail Position: +1m Entire

						_						
Section Field		5				800m 0:53.73 (0:13.16)	600m 0:40.57 (0:13.43)	400m 0:27.14 (0:13.76)	200m 0:13.38 (0:13.38)		Last 600m 0:40.57	
Rank	TAB	B Horse/Jockey	Barrier	Top Speed [km/h]	Fastest Section					Margin		Distance Travelled [m]
1	2	GRIPPING	2	64.6	0:11.30	0:53.15 [5]	0:40.05 [5]	0:26.69 [5]	0:13.38 [1]	2:16.07	0:40.05	
		Jasper Franklin		1400m	1800m	(0:13.10)	(0:13.36)	(0:13.31)	(0:13.38)			
2	10	WINSTON BLUE	10	65.5	0:11.34	0:53.14 [8]	0:40.20 [8]	0:26.96 [7]	0:13.54 [4]	2.8L	0:40.20	+6
		Micheal Hellyer		1600m	1600m	(0:12.94)	(0:13.24)	(0:13.42)	(0:13.54)			
3	3	BADER	3	65.9	0:11.40	0:53.33 [9]	0:40.40 [9]	0:27.12 [8]	0:13.74 [5]	4.1L	0:40.40	+6
		Rikki Jamieson		1600m	1600m	(0:12.93)	(0:13.28)	(0:13.38)	(0:13.74)			
4	6	ALIRAAJ	6	65.7	0:11.28	0:54.49 [2]	0:41.31 [3]	0:27.81 [3]	0:14.05 [2]	4.4L	0:41.31	+2
		Jason Taylor		1800m	1800m	(0:13.18)	(0:13.50)	(0:13.76)	(0:14.05)			
5	1	HARBELLE	1	65.4	0:11.45	0:53.92 [7]	0:40.87 [7]	0:27.48 [9]	0:13.81 [7]	6.2L	0:40.87	-9
		Emily Lang		1400m	1400m	(0:13.05)	(0:13.39)	(0:13.67)	(0:13.81)			
6	8	ZOU ZOUAMORE	8	66.1	0:11.09	0:55.17 [1]	0:42.00 [2]	0:28.58 [1]	0:14.62 [3]	8L	0:42.00	-5
		Georgina Cartwright		2000m	1800m	(0:13.17)	(0:13.42)	(0:13.96)	(0:14.62)			
7	9	MANTINELLO	9	64.3	0:11.26	0:54.39 [6]	0:41.37 [6]	0:28.04 [6]	0:14.19 [8]	8.5L	0:41.37	+6
		Montanna Savva		1400m	Overall	(0:13.02)	(0:13.33)	(0:13.85)	(0:14.19)			
8	7	ROYAL GEORGE	7	68.8	0:10.91	0:55.31 [3]	0:42.18 [1]	0:28.64 [2]	0:14.41 [6]	8.9L	0:42.18	+6
		Melea Castle		1600m	1600m	(0:13.13)	(0:13.54)	(0:14.23)	(0:14.41)			
9	5	IRISH SALLY	5	64.9	0:11.28	0:57.71 [4]	0:44.56 [4]	0:30.89 [4]	0:16.22 [9]	23.9L	0:44.56	-5
		Alisha Donald		2000m	1800m	(0:13.15)	(0:13.67)	(0:14.67)	(0:16.22)			

Scratched: Sea Treasures (#4)

NA

Report Created: Sat 9 March 2024 21:27 GMT+10 (Note: Timing is based on position data)

[] Ranking at each section and finish .:-..- No data available at this section

No data available at this

No data available

SCN Saddle cloth number
DNF Did not finish
DNT Did not track





Horse/Jockey Name Final Rank Fastest Section Time (Section) Top Speed [km/h] (Section) Race State Gripping 0:11.30 (1800m) 64.6 (1400m) Finished



Toowoomba QLD Professional

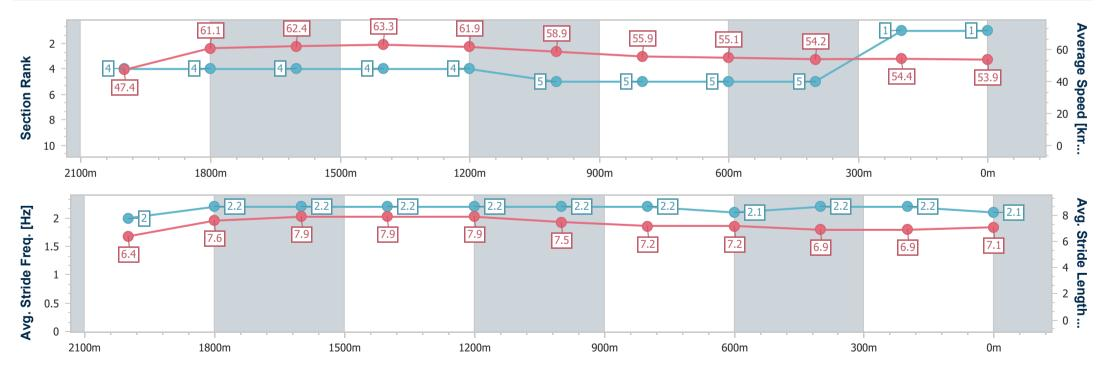
Race 5: NQ BULK STORAGE & LOGISTICS BENCHMARK 62 Handicap - 2150m



09 March 2024 - 19:48

Track Rating: Good 4, Weather: Fine, Rail Position: +1m Entire

Section	Overall	2000m	1800m	1600m	1400m	1200m	1000m	800m	600m	400m	200m	
Section Times	2:16.07 [1] (0:11.40)	2:04.67 [4] (0:11.85)	1:52.82 [4] (0:11.30)	1:41.52 [4] (0:11.38)	1:30.14 [4] (0:11.75)	1:18.39 [4] (0:12.27)	1:06.12 [5] (0:12.97)	0:53.15 [5] (0:13.10)	0:40.05 [5] (0:13.36)	0:26.69 [5] (0:13.31)	0:13.38 [1] (0:13.38)	
Average Speed [km/h]	47.4	61.1	62.4	63.3	61.9	58.9	55.9	55.1	54.2	54.4	53.9	
Top Speed [km/h]	57.7	63.4	63.8	64.6	64.6	62.5	57.7	56.5	54.9	56.2	55.8	
Avg. Dist. to Rail [m]	2.3	2.6	3.2	0.8	2.2	2.6	2.3	0.9	1.2	2.0	3.3	
Avg. Stride Freq. [Hz]	2.0	2.2	2.2	2.2	2.2	2.2	2.2	2.1	2.2	2.2	2.1	
Avg. Stride Length [m]	6.4	7.6	7.9	7.9	7.9	7.5	7.2	7.2	6.9	6.9	7.1	



Report Created: Sat 9 March 2024 21:27 GMT+10

[] Ranking at each section and finish

-:--- No data available at this section

NA No data available



Page 3/11



Horse/Jockey Name Winston Blue Final Rank 2 Fastest Section Time (Section) Top Speed [km/h] (Section) Race State Winston Blue 6:11.34 (1600m) Finished



Toowoomba QLD Professional

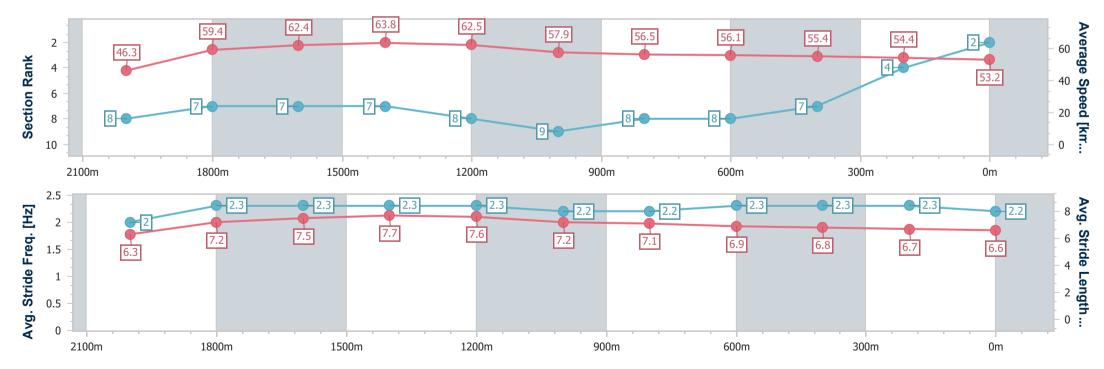
Race 5: NQ BULK STORAGE & LOGISTICS BENCHMARK 62 Handicap - 2150m



09 March 2024 - 19:48

Track Rating: Good 4, Weather: Fine, Rail Position: +1m Entire

Section	Overall	2000m	1800m	1600m	1400m	1200m	1000m	800m	600m	400m	200m	
Section Times	2:16.56 [2] (0:11.65)	2:04.91 [8] (0:12.13)	1:52.78 [7] (0:11.51)	1:41.27 [7] (0:11.34)	1:29.93 [7] (0:11.62)	1:18.31 [8] (0:12.42)	1:05.89 [9] (0:12.75)	0:53.14 [8] (0:12.94)	0:40.20 [8] (0:13.24)	0:26.96 [7] (0:13.42)	0:13.54 [4] (0:13.54)	
Average Speed [km/h]	46.3	59.4	62.4	63.8	62.5	57.9	56.5	56.1	55.4	54.4	53.2	
Top Speed [km/h]	56.6	61.2	63.5	65.5	64.6	61.2	57.5	57.0	57.4	55.8	54.0	
Avg. Dist. to Rail [m]	7.6	1.0	0.9	1.3	1.6	1.5	1.0	2.5	3.8	4.0	3.9	
Avg. Stride Freq. [Hz]	2.0	2.3	2.3	2.3	2.3	2.2	2.2	2.3	2.3	2.3	2.2	
Avg. Stride Length [m]	6.3	7.2	7.5	7.7	7.6	7.2	7.1	6.9	6.8	6.7	6.6	



Report Created: Sat 9 March 2024 21:27 GMT+10

[] Ranking at each section and finish

-:--- No data available at this section

NA No data available



Page 4/11



Horse/Jockey Name Bader **Final Rank** 3 **Fastest Section Time (Section)** 0:11.40 (1600m) Top Speed [km/h] (Section) 65.9 (1600m) Race State Finished



Toowoomba QLD Professional

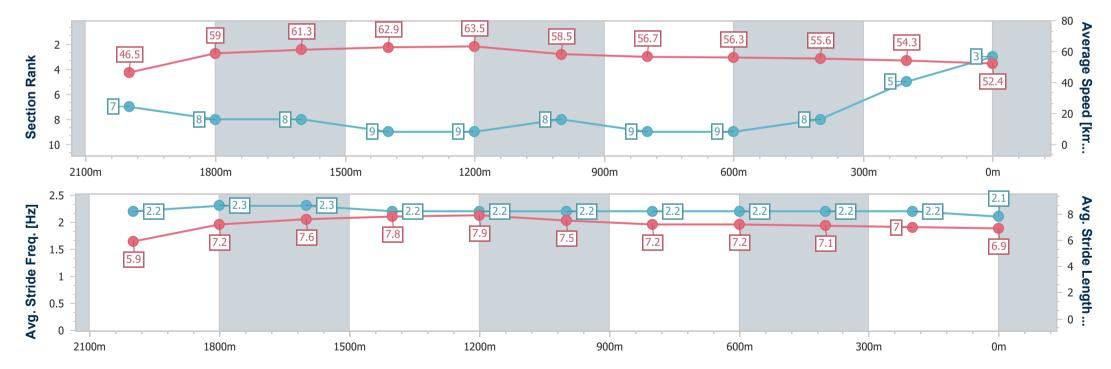
Race 5: NQ BULK STORAGE & LOGISTICS BENCHMARK 62 Handicap - 2150m



09 March 2024 - 19:48

Track Rating: Good 4, Weather: Fine, Rail Position: +1m Entire

Section	Overall	2000m	1800m	1600m	1400m	1200m	1000m	800m	600m	400m	200m	
Section Times	2:16.78 [3] (0:11.63)	2:05.15 [7] (0:12.18)	1:52.97 [8] (0:11.56)	1:41.41 [8] (0:11.40)	1:30.01 [9] (0:11.49)	1:18.52 [9] (0:12.34)	1:06.18 [8] (0:12.85)	0:53.33 [9] (0:12.93)	0:40.40 [9] (0:13.28)	0:27.12 [8] (0:13.38)	0:13.74 [5] (0:13.74)	
Average Speed [km/h]	46.5	59.0	61.3	62.9	63.5	58.5	56.7	56.3	55.6	54.3	52.4	
Top Speed [km/h]	57.8	60.1	62.3	65.9	65.9	61.5	58.5	58.1	57.8	56.1	53.5	
Avg. Dist. to Rail [m]	3.2	2.1	3.0	1.1	2.2	4.1	3.2	4.0	4.7	3.6	4.4	
Avg. Stride Freq. [Hz]	2.2	2.3	2.3	2.2	2.2	2.2	2.2	2.2	2.2	2.2	2.1	
Avg. Stride Length [m]	5.9	7.2	7.6	7.8	7.9	7.5	7.2	7.2	7.1	7.0	6.9	



Report Created: Sat 9 March 2024 21:27 GMT+10

[] Ranking at each section and finish No data available at this section

No data available NA

-0----





Horse/Jockey Name Aliraaj Final Rank 4 Fastest Section Time (Section) Top Speed [km/h] (Section) Race State Aliraaj 6:11.28 (1800m) Finished



Toowoomba QLD Professional

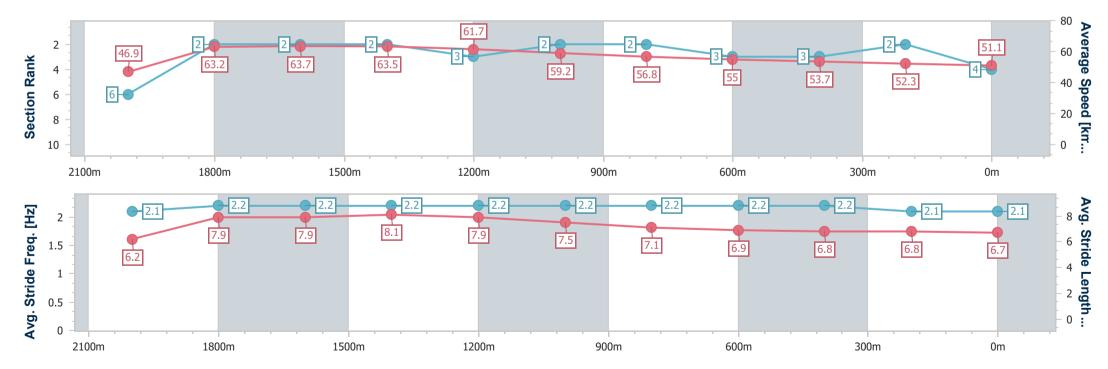
Race 5: NQ BULK STORAGE & LOGISTICS BENCHMARK 62 Handicap - 2150m



09 March 2024 - 19:48

Track Rating: Good 4, Weather: Fine, Rail Position: +1m Entire

Section	Overall	2000m	1800m	1600m	1400m	1200m	1000m	800m	600m	400m	200m	
Section Times	2:16.85 [4] (0:11.51)	2:05.34 [6] (0:11.38)	1:53.96 [2] (0:11.28)	1:42.68 [2] (0:11.40)	1:31.28 [2] (0:11.86)	1:19.42 [3] (0:12.18)	1:07.24 [2] (0:12.75)	0:54.49 [2] (0:13.18)	0:41.31 [3] (0:13.50)	0:27.81 [3] (0:13.76)	0:14.05 [2] (0:14.05)	
Average Speed [km/h]	46.9	63.2	63.7	63.5	61.7	59.2	56.8	55.0	53.7	52.3	51.1	
Top Speed [km/h]	60.8	65.6	65.7	64.3	63.4	60.1	58.9	56.5	55.8	52.8	51.5	
Avg. Dist. to Rail [m]	4.6	0.2	0.7	1.2	2.3	3.2	2.1	1.8	1.1	0.4	0.5	
Avg. Stride Freq. [Hz]	2.1	2.2	2.2	2.2	2.2	2.2	2.2	2.2	2.2	2.1	2.1	
Avg. Stride Length [m]	6.2	7.9	7.9	8.1	7.9	7.5	7.1	6.9	6.8	6.8	6.7	



Report Created: Sat 9 March 2024 21:27 GMT+10

[] Ranking at each section and finish

-:--- No data available at this section

NA No data available



Page 6/11



Horse/Jockey Name Final Rank 5 Fastest Section Time (Section) Top Speed [km/h] (Section) Race State Harbelle 5 0:11.45 (1400m) Finished



Toowoomba QLD Professional

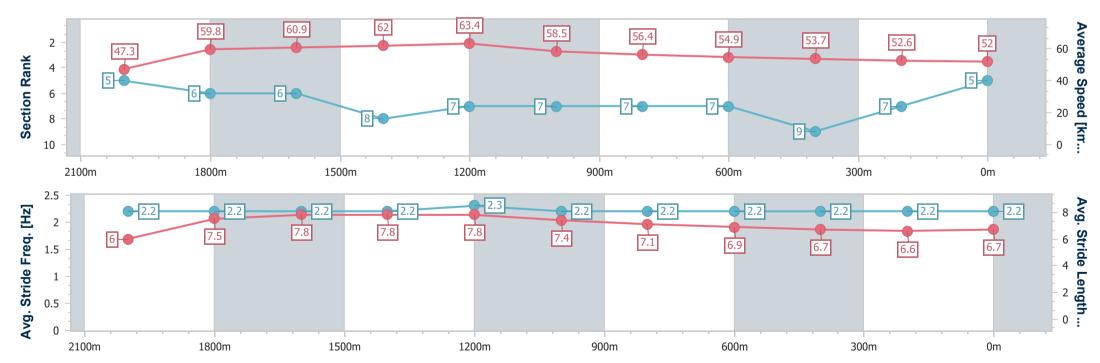
Race 5: NQ BULK STORAGE & LOGISTICS BENCHMARK 62 Handicap - 2150m



09 March 2024 - 19:48

Track Rating: Good 4, Weather: Fine, Rail Position: +1m Entire

Section	Overall	2000m	1800m	1600m	1400m	1200m	1000m	800m	600m	400m	200m	
Section Times	2:17.17 [5] (0:11.46)	2:05.71 [5] (0:12.07)	1:53.64 [6] (0:11.63)	1:42.01 [6] (0:11.56)	1:30.45 [8] (0:11.45)	1:19.00 [7] (0:12.31)	1:06.69 [7] (0:12.77)	0:53.92 [7] (0:13.05)	0:40.87 [7] (0:13.39)	0:27.48 [9] (0:13.67)	0:13.81 [7] (0:13.81)	
Average Speed [km/h]	47.3	59.8	60.9	62.0	63.4	58.5	56.4	54.9	53.7	52.6	52.0	
Top Speed [km/h]	58.6	61.7	62.2	64.3	65.4	61.8	57.1	57.0	55.9	53.5	53.1	
Avg. Dist. to Rail [m]	1.8	1.6	3.2	0.7	1.4	1.6	0.3	0.4	0.4	0.7	2.9	
Avg. Stride Freq. [Hz]	2.2	2.2	2.2	2.2	2.3	2.2	2.2	2.2	2.2	2.2	2.2	
Avg. Stride Length [m]	6.0	7.5	7.8	7.8	7.8	7.4	7.1	6.9	6.7	6.6	6.7	



Report Created: Sat 9 March 2024 21:27 GMT+10

[] Ranking at each section and finish

-:--- No data available at this section

NA No data available



Page 7/11



Horse/Jockey Name Zou Zouamore **Final Rank** 6 **Fastest Section Time (Section)** 0:11.09 (1800m) Top Speed [km/h] (Section) 66.1 (2000m) Race State Finished



Toowoomba QLD Professional

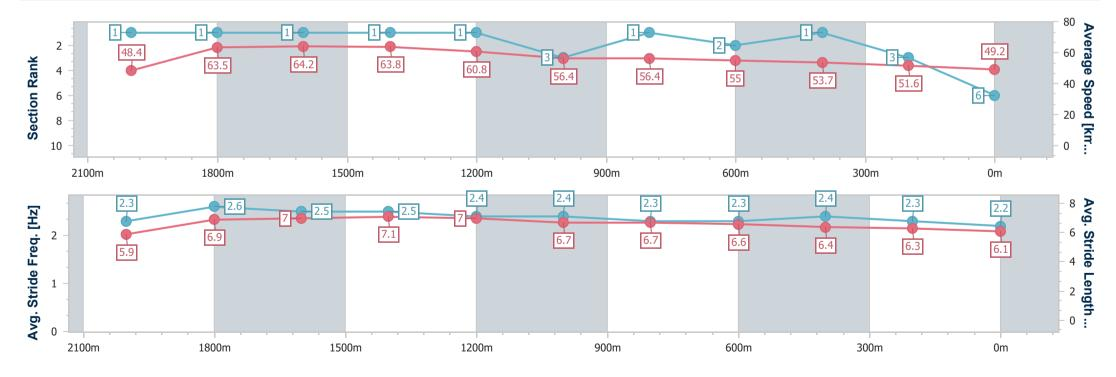
Race 5: NQ BULK STORAGE & LOGISTICS BENCHMARK 62 Handicap - 2150m



09 March 2024 - 19:48

Track Rating: Good 4, Weather: Fine, Rail Position: +1m Entire

Section	Overall	2000m	1800m	1600m	1400m	1200m	1000m	800m	600m	400m	200m	
Section Times	2:17.51 [6] (0:11.17)	2:06.34 [1] (0:11.37)	1:54.97 [1] (0:11.09)	1:43.88 [1] (0:11.37)	1:32.51 [1] (0:11.90)	1:20.61 [1] (0:12.79)	1:07.82 [3] (0:12.65)	0:55.17 [1] (0:13.17)	0:42.00 [2] (0:13.42)	0:28.58 [1] (0:13.96)	0:14.62 [3] (0:14.62)	
Average Speed [km/h]	48.4	63.5	64.2	63.8	60.8	56.4	56.4	55.0	53.7	51.6	49.2	
Top Speed [km/h]	61.6	66.1	65.4	65.2	64.8	57.8	59.0	56.7	55.9	53.6	51.7	
Avg. Dist. to Rail [m]	6.4	1.7	2.0	1.8	1.2	1.0	2.6	1.0	0.6	0.3	1.3	
Avg. Stride Freq. [Hz]	2.3	2.6	2.5	2.5	2.4	2.4	2.3	2.3	2.4	2.3	2.2	
Avg. Stride Length [m]	5.9	6.9	7.0	7.1	7.0	6.7	6.7	6.6	6.4	6.3	6.1	



Report Created: Sat 9 March 2024 21:27 GMT+10

[] Ranking at each section and finish

No data available at this section -0----

No data available NA



Page 8/11



Horse/Jockey Name Mantinello Final Rank 7 Fastest Section Time (Section) 0:11.26 (Overall) Top Speed [km/h] (Section) 64.3 (1400m) Race State Finished



Toowoomba QLD Professional

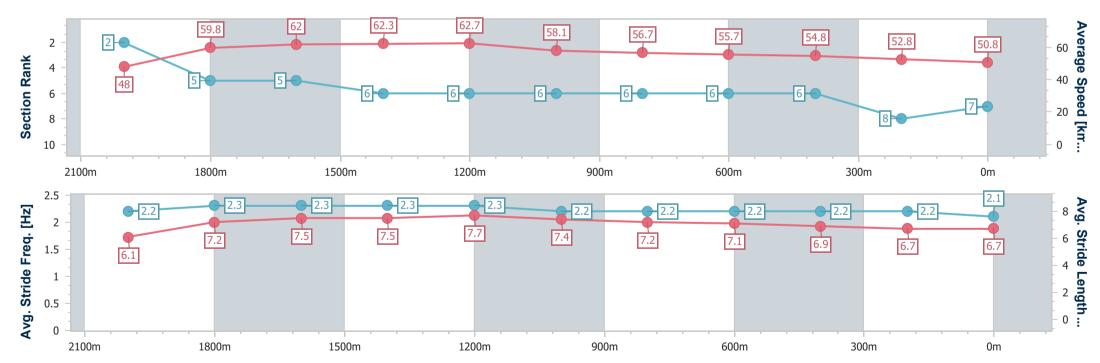
Race 5: NQ BULK STORAGE & LOGISTICS BENCHMARK 62 Handicap - 2150m



09 March 2024 - 19:48

Track Rating: Good 4, Weather: Fine, Rail Position: +1m Entire

Section	Overall	2000m	1800m	1600m	1400m	1200m	1000m	800m	600m	400m	200m	
Section Times	2:17.60 [7] (0:11.26)	2:06.34 [2] (0:12.03)	1:54.31 [5] (0:11.54)	1:42.77 [5] (0:11.63)	1:31.14 [6] (0:11.62)	1:19.52 [6] (0:12.37)	1:07.15 [6] (0:12.76)	0:54.39 [6] (0:13.02)	0:41.37 [6] (0:13.33)	0:28.04 [6] (0:13.85)	0:14.19 [8] (0:14.19)	
Average Speed [km/h]	48.0	59.8	62.0	62.3	62.7	58.1	56.7	55.7	54.8	52.8	50.8	
Top Speed [km/h]	58.7	62.0	63.4	64.3	64.3	61.6	57.3	56.8	56.7	53.6	52.7	
Avg. Dist. to Rail [m]	3.8	0.6	1.3	2.4	1.9	1.5	0.9	2.1	3.4	3.9	3.4	
Avg. Stride Freq. [Hz]	2.2	2.3	2.3	2.3	2.3	2.2	2.2	2.2	2.2	2.2	2.1	
Avg. Stride Length [m]	6.1	7.2	7.5	7.5	7.7	7.4	7.2	7.1	6.9	6.7	6.7	



Report Created: Sat 9 March 2024 21:27 GMT+10

[] Ranking at each section and finish

-:--- No data available at this section

NA No data available



Page 9/11



Horse/Jockey Name Royal George Final Rank 8 Fastest Section Time (Section) 0:10.91 (1600m) Top Speed [km/h] (Section) 68.8 (1600m) Race State Finished



Toowoomba QLD Professional

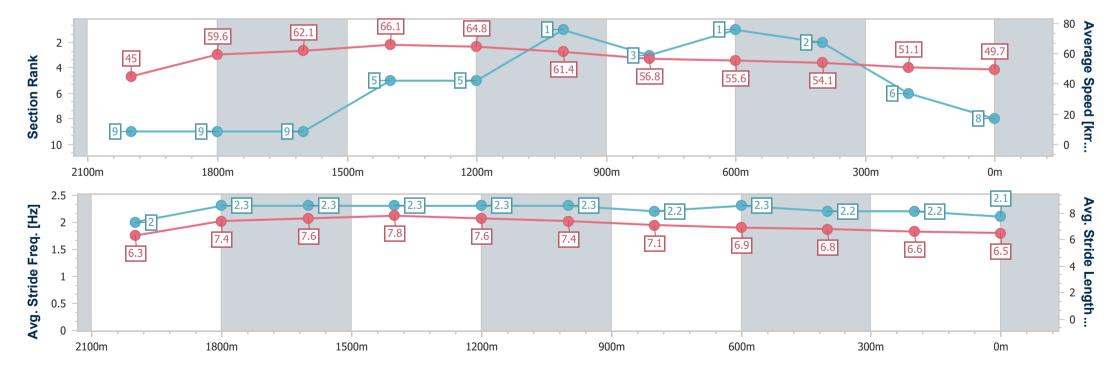
Race 5: NQ BULK STORAGE & LOGISTICS BENCHMARK 62 Handicap - 2150m



09 March 2024 - 19:48

Track Rating: Good 4, Weather: Fine, Rail Position: +1m Entire

Section	Overall	2000m	1800m	1600m	1400m	1200m	1000m	800m	600m	400m	200m	
Section Times	2:17.68 [8] (0:12.05)	2:05.63 [9] (0:12.09)	1:53.54 [9] (0:11.40)	1:42.14 [9] (0:10.91)	1:31.23 [5] (0:11.32)	1:19.91 [5] (0:11.78)	1:08.13 [1] (0:12.82)	0:55.31 [3] (0:13.13)	0:42.18 [1] (0:13.54)	0:28.64 [2] (0:14.23)	0:14.41 [6] (0:14.41)	
Average Speed [km/h]	45.0	59.6	62.1	66.1	64.8	61.4	56.8	55.6	54.1	51.1	49.7	
Top Speed [km/h]	58.6	61.2	63.3	68.8	68.7	63.9	59.7	56.8	55.9	52.2	51.3	
Avg. Dist. to Rail [m]	1.0	2.6	3.3	1.5	3.1	4.8	3.3	4.1	3.5	1.6	0.7	
Avg. Stride Freq. [Hz]	2.0	2.3	2.3	2.3	2.3	2.3	2.2	2.3	2.2	2.2	2.1	
Avg. Stride Length [m]	6.3	7.4	7.6	7.8	7.6	7.4	7.1	6.9	6.8	6.6	6.5	



Report Created: Sat 9 March 2024 21:27 GMT+10

[] Ranking at each section and finish

-:--- No data available at this section

NA No data available



Page 10/11



Horse/Jockey Name Irish Sally Final Rank 9 Fastest Section Time (Section) 0:11.28 (1800m) Top Speed [km/h] (Section) 64.9 (2000m) Race State Finished



Toowoomba QLD Professional

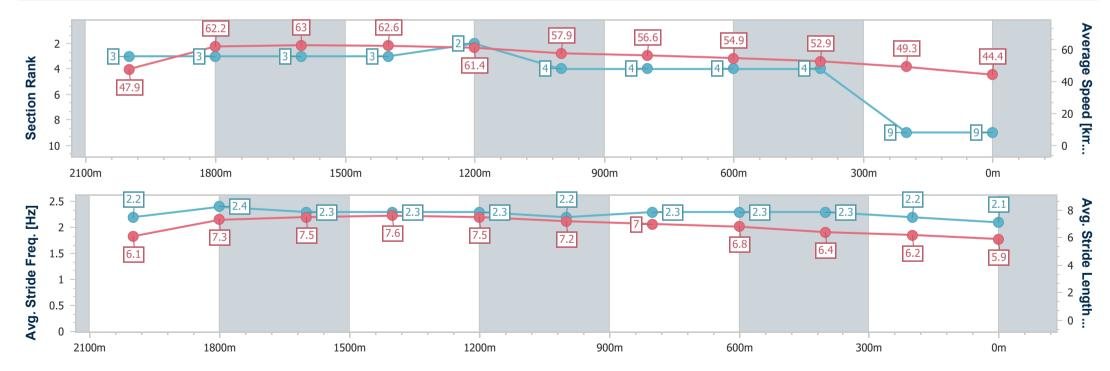
Race 5: NQ BULK STORAGE & LOGISTICS BENCHMARK 62 Handicap - 2150m



09 March 2024 - 19:48

Track Rating: Good 4, Weather: Fine, Rail Position: +1m Entire

Section	Overall	2000m	1800m	1600m	1400m	1200m	1000m	800m	600m	400m	200m	
Section Times	2:20.25 [9] (0:11.30)	2:08.95 [3] (0:11.60)	1:57.35 [3] (0:11.28)	1:46.07 [3] (0:11.52)	1:34.55 [3] (0:11.70)	1:22.85 [2] (0:12.42)	1:10.43 [4] (0:12.72)	0:57.71 [4] (0:13.15)	0:44.56 [4] (0:13.67)	0:30.89 [4] (0:14.67)	0:16.22 [9] (0:16.22)	
Average Speed [km/h]	47.9	62.2	63.0	62.6	61.4	57.9	56.6	54.9	52.9	49.3	44.4	
Top Speed [km/h]	59.9	64.9	64.9	63.5	62.4	59.9	57.8	56.3	54.4	51.2	46.5	
Avg. Dist. to Rail [m]	5.7	0.9	1.8	0.7	0.9	0.5	0.4	1.1	0.8	1.3	1.7	
Avg. Stride Freq. [Hz]	2.2	2.4	2.3	2.3	2.3	2.2	2.3	2.3	2.3	2.2	2.1	
Avg. Stride Length [m]	6.1	7.3	7.5	7.6	7.5	7.2	7.0	6.8	6.4	6.2	5.9	



Report Created: Sat 9 March 2024 21:27 GMT+10

[] Ranking at each section and finish

-:--- No data available at this section

NA No data available





Race 6: CANNON TRAILERS Maiden Handicap - 870m

09 March 2024 - 20:22

09 Warch 2024 - 20.22

Track Rating: Good 4 , Weather: Fine , Rail Position: +1m Entire



Jal	REAM LANTERN ake Molloy IELD OF MARS ozi Tomizawa	3arrier T	Top Speed [km/h] 69.1 800m	Fastest Section 0:06.71	0:51.62 [1]					Margin		Distance
Jal	ake Molloy IELD OF MARS				0.51 62 [1]							Travelled [m]
	IELD OF MARS	13	800m	0	0.01.02[1]	0:44.91 [9]	0:34.10 [7]	0:22.83 [7]	0:11.34 [5]	0:51.62	0:34.10	
2 13 FIE		13		Overall	(0:06.71)	(0:10.81)	(0:11.27)	(0:11.49)	(0:11.34)			
	ozi Tomizawa		69.1	0:06.51	0:51.90 [2]	0:45.39 [2]	0:34.55 [6]	0:23.34 [4]	0:11.90 [3]	1.5L	0:34.55	+2
No			600m	Overall	(0:06.51)	(0:10.84)	(0:11.21)	(0:11.44)	(0:11.90)			
3 2 AL	LL ABOUT HIM	2	70.2	0:06.53	0:51.92 [3]	0:45.39 [4]	0:34.77 [2]	0:23.64 [1]	0:12.09 [1]	1.6L	0:34.77	-6
Le	es Tilley		800m	Overall	(0:06.53)	(0:10.62)	(0:11.13)	(0:11.55)	(0:12.09)			
4 7 SU	UNFYRE	7	70.1	0:06.55	0:51.94 [4]	0:45.39 [6]	0:34.81 [1]	0:23.54 [2]	0:11.98 [2]	1.7L	0:34.81	-2
Ali	lisha Donald		800m	Overall	(0:06.55)	(0:10.58)	(0:11.27)	(0:11.56)	(0:11.98)			
5 3 SA	ARA PRONTA	3	66.2	0:06.63	0:52.26 [5]	0:45.63 [7]	0:34.47 [9]	0:23.15 [9]	0:11.65 [8]	3.5L	0:34.47	-4
Ad	din Thompson		800m	Overall	(0:06.63)	(0:11.16)	(0:11.32)	(0:11.50)	(0:11.65)			
6 ⁹ SI	ISTER GEORGIA	9	68.1	0:06.51	0:52.42 [6]	0:45.91 [2]	0:35.23 [3]	0:23.98 [3]	0:12.19 [4]	4.3L	0:35.23	-5
Ja	ason Taylor		800m	Overall	(0:06.51)	(0:10.68)	(0:11.25)	(0:11.79)	(0:12.19)			
7 14 SP	PRESSI	14	67.6	0:06.54	0:52.53 [7]	0:45.99 [5]	0:35.18 [5]	0:23.94 [6]	0:12.18 [7]	4.8L	0:35.18	-8
Sta	tacey Callow		800m	Overall	(0:06.54)	(0:10.81)	(0:11.24)	(0:11.76)	(0:12.18)			
8 1 WI	/INDANI	1	67.8	0:06.46	0:52.63 [8]	0:46.17 [1]	0:35.34 [4]	0:24.06 [5]	0:12.34 [6]	5.3L	0:35.34	-2
Na	athan Fazackerley		800m	Overall	(0:06.46)	(0:10.83)	(0:11.28)	(0:11.72)	(0:12.34)			
9 5 MC	OROCCAN MOON	5	66.7	0:06.63	0:53.50 [9]	0:46.87 [8]	0:35.83 [8]	0:24.59 [8]	0:12.58 [9]	10.3L	0:35.83	-4
Ka	arl Zechner		800m	Overall	(0:06.63)	(0:11.04)	(0:11.24)	(0:12.01)	(0:12.58)			

Scratched: Ran Na Lady (#4), Casual Man (#12), Pride Of Nala (#10), Historical Gal (#8), Viking Valour (#6)

Report Created: Sat 9 March 2024 21:29 GMT+10 (Note: Timing is based on position data)

[] Ranking at each section and finish .:-..- No data available at this section

No data available

NA

SCN Saddle cloth number
DNF Did not finish
DNT Did not track





Horse/Jockey Name Final Rank Fastest Section Time (Section) Top Speed [km/h] (Section) Race State Dream Lantern 1 0:06.71 (Overall) 69.1 (800m) Finished



Toowoomba QLD Professional

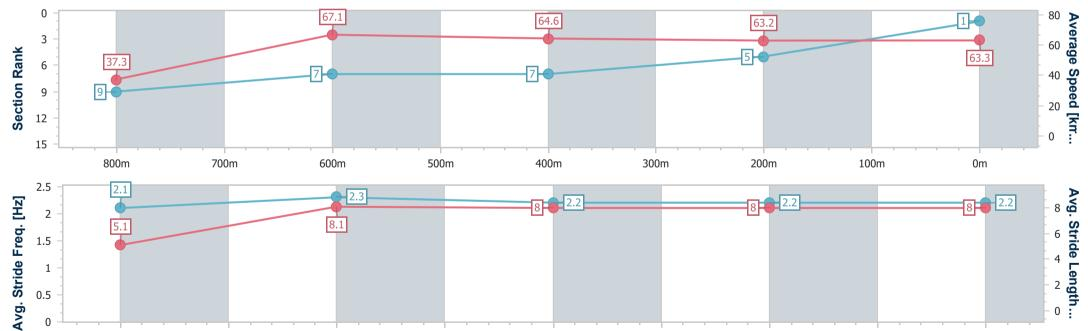
Race 6: CANNON TRAILERS Maiden Handicap - 870m



09 March 2024 - 20:22

Track Rating: Good 4, Weather: Fine, Rail Position: +1m Entire

Section	Overall	800m	600m	400m	200m
Section Times	0:51.62 [1] (0:06.71)	0:44.91 [9] (0:10.81)	0:34.10 [7] (0:11.27)	0:22.83 [7] (0:11.49)	0:11.34 [5] (0:11.34)
Average Speed [km/h]	37.3	67.1	64.6	63.2	63.3
Top Speed [km/h]	61.0	69.1	66.3	64.3	64.7
Avg. Dist. to Rail [m]	2.9	2.3	2.7	2.3	4.4
Avg. Stride Freq. [Hz]	2.1	2.3	2.2	2.2	2.2
Avg. Stride Length [m]	5.1	8.1	8.0	8.0	8.0



400m

300m

200m

Report Created: Sat 9 March 2024 21:29 GMT+10

700m

600m

500m

[] Ranking at each section and finish

-:--- No data available at this section

800m

NA No data available



0m

100m



Horse/Jockey Name Field Of Mars Final Rank 2 Fastest Section Time (Section) 0:06.51 (Overall) Top Speed [km/h] (Section) 69.1 (600m) Race State Finished



Toowoomba QLD Professional

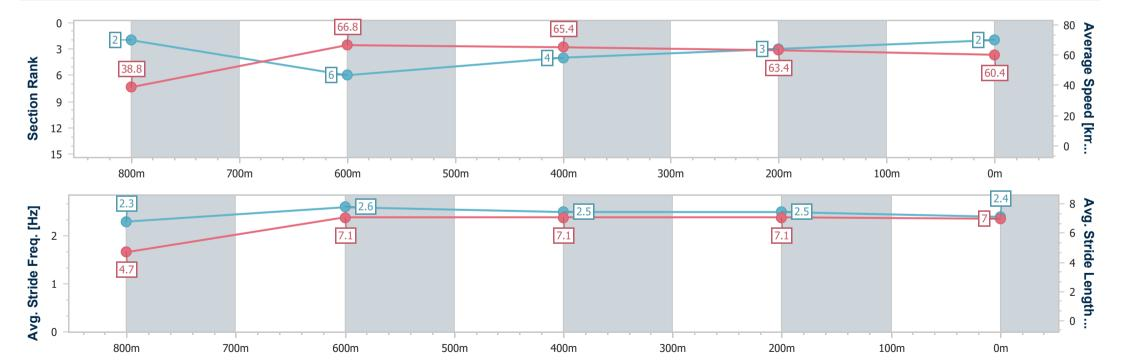
Race 6: CANNON TRAILERS Maiden Handicap - 870m



09 March 2024 - 20:22

Track Rating: Good 4, Weather: Fine, Rail Position: +1m Entire

Section	Overall	800m	600m	400m	200m
Section Times	0:51.90 [2] (0:06.51)	0:45.39 [2] (0:10.84)	0:34.55 [6] (0:11.21)	0:23.34 [4] (0:11.44)	0:11.90 [3] (0:11.90)
Average Speed [km/h]	38.8	66.8	65.4	63.4	60.4
Top Speed [km/h]	60.3	68.1	69.1	64.8	63.3
Avg. Dist. to Rail [m]	4.4	3.5	3.8	1.9	1.5
Avg. Stride Freq. [Hz]	2.3	2.6	2.5	2.5	2.4
Avg. Stride Length [m]	4.7	7.1	7.1	7.1	7.0



Report Created: Sat 9 March 2024 21:29 GMT+10

[] Ranking at each section and finish

-:--- No data available at this section

NA No data available



Page 3/10



Horse/Jockey Name All About Him Final Rank 3 Fastest Section Time (Section) Top Speed [km/h] (Section) Race State All About Him 7 0:06.53 (Overall) 70.2 (800m) Finished



Toowoomba QLD Professional

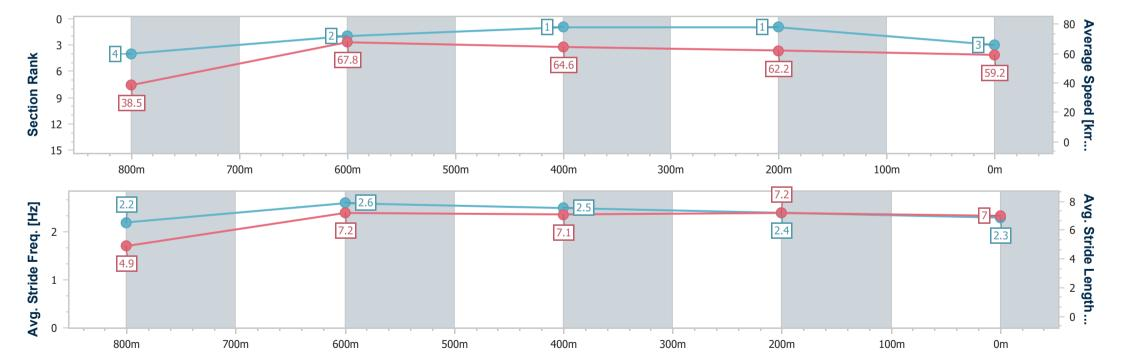
Race 6: CANNON TRAILERS Maiden Handicap - 870m



09 March 2024 - 20:22

Track Rating: Good 4, Weather: Fine, Rail Position: +1m Entire

Section	Overall	800m	600m	400m	200
Section Times	0:51.92 [3] (0:06.53)	0:45.39 [4] (0:10.62)	0:34.77 [2] (0:11.13)	0:23.64 [1] (0:11.55)	0:12.09 [1] (0:12.09)
Average Speed [km/h]	38.5	67.8	64.6	62.2	59.2
Top Speed [km/h]	63.5	70.2	67.4	65.1	61.8
Avg. Dist. to Rail [m]	1.0	0.7	0.3	0.6	0.6
Avg. Stride Freq. [Hz]	2.2	2.6	2.5	2.4	2.3
Avg. Stride Length [m]	4.9	7.2	7.1	7.2	7.0



Report Created: Sat 9 March 2024 21:29 GMT+10

[] Ranking at each section and finish

-:--.- No data available at this section

NA

No data available at this sec No data available



Page 4/10



Horse/Jockey Name Final Rank Fastest Section Time (Section) Top Speed [km/h] (Section) Race State Sunfyre 4 0:06.55 (Overall) 70.1 (800m) Finished



Toowoomba QLD Professional

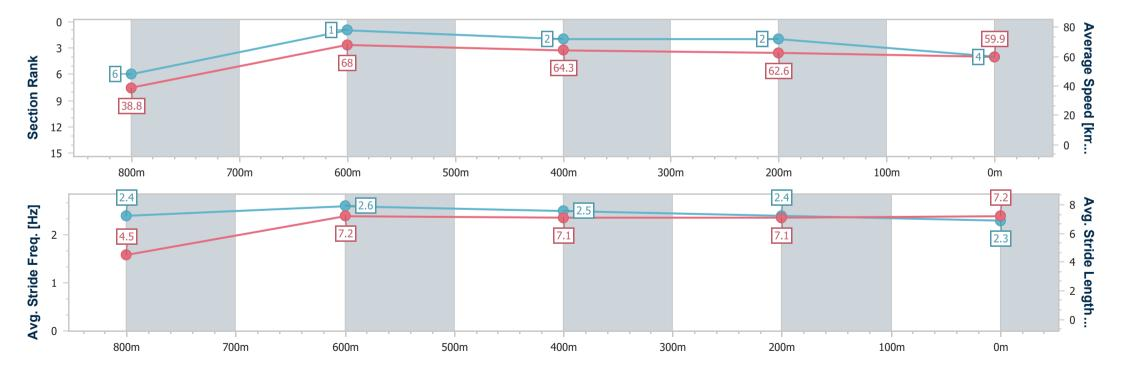
Race 6: CANNON TRAILERS Maiden Handicap - 870m



09 March 2024 - 20:22

Track Rating: Good 4, Weather: Fine, Rail Position: +1m Entire

Section	Overall	800m	600m	400m	200m
Section Times	0:51.94 [4] (0:06.55)	0:45.39 [6] (0:10.58)	0:34.81 [1] (0:11.27)	0:23.54 [2] (0:11.56)	0:11.98 [2] (0:11.98)
Average Speed [km/h]	38.8	68.0	64.3	62.6	59.9
Top Speed [km/h]	63.2	70.1	68.1	64.1	61.0
Avg. Dist. to Rail [m]	3.7	0.9	1.3	1.7	2.3
Avg. Stride Freq. [Hz]	2.4	2.6	2.5	2.4	2.3
Avg. Stride Length [m]	4.5	7.2	7.1	7.1	7.2



Report Created: Sat 9 March 2024 21:29 GMT+10

[] Ranking at each section and finish

-:--- No data available at this section

NA No data available



Page 5/10



Horse/Jockey Name Final Rank 5 Fastest Section Time (Section) Top Speed [km/h] (Section) Race State Sara Pronta 5 66.2 (800m) Finished



Toowoomba QLD Professional

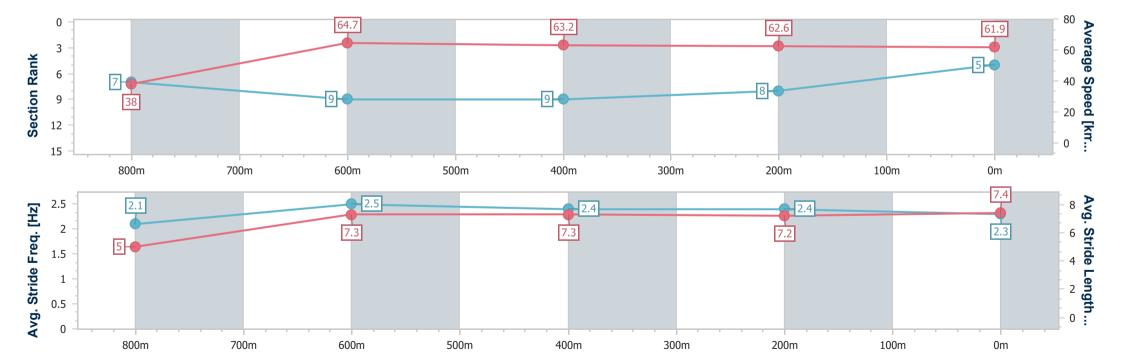
Race 6: CANNON TRAILERS Maiden Handicap - 870m



09 March 2024 - 20:22

Track Rating: Good 4, Weather: Fine, Rail Position: +1m Entire

Section	Overall	800m	600m	400m	200m
Section Times	0:52.26 [5] (0:06.63)	0:45.63 [7] (0:11.16)	0:34.47 [9] (0:11.32)	0:23.15 [9] (0:11.50)	0:11.65 [8] (0:11.65)
Average Speed [km/h]	38.0	64.7	63.2	62.6	61.9
Top Speed [km/h]	58.2	66.2	65.7	64.1	63.9
Avg. Dist. to Rail [m]	2.0	0.7	0.4	1.3	1.2
Avg. Stride Freq. [Hz]	2.1	2.5	2.4	2.4	2.3
Avg. Stride Length [m]	5.0	7.3	7.3	7.2	7.4



Report Created: Sat 9 March 2024 21:29 GMT+10

[] Ranking at each section and finish

-:--- No data available at this section

NA No data available



Page 6/10



Horse/Jockey Name	Sister Georgia
Final Rank	6
Fastest Section Time (Section)	0:06.51 (Overall)
Top Speed [km/h] (Section)	68.1 (800m)
Pace State	Finished



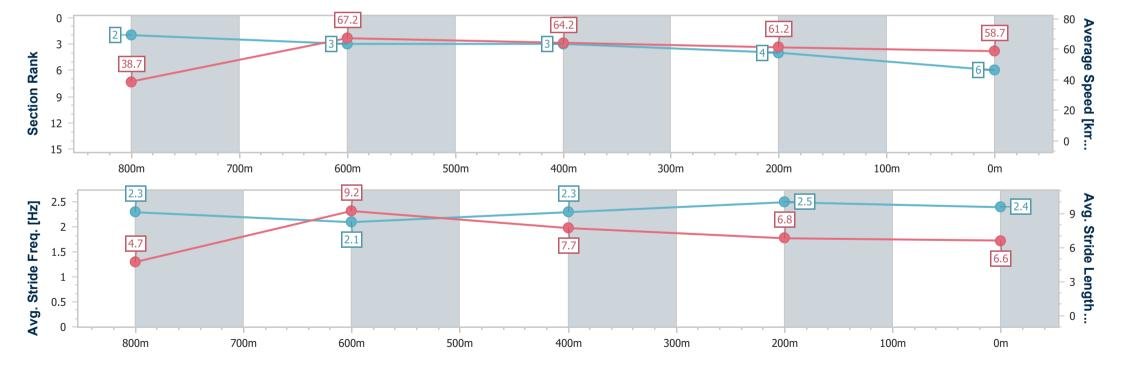
Race 6: CANNON TRAILERS Maiden Handicap - 870m



09 March 2024 - 20:22

Track Rating: Good 4, Weather: Fine, Rail Position: +1m Entire

Section	Overall	800m	600m	400m	200m
Section Times	0:52.42 [6] (0:06.51)	0:45.91 [2] (0:10.68)	0:35.23 [3] (0:11.25)	0:23.98 [3] (0:11.79)	0:12.19 [4] (0:12.19)
Average Speed [km/h]	38.7	67.2	64.2	61.2	58.7
Top Speed [km/h]	64.5	68.1	67.6	62.0	60.4
Avg. Dist. to Rail [m]	2.8	1.3	0.4	0.6	0.5
Avg. Stride Freq. [Hz]	2.3	2.1	2.3	2.5	2.4
Avg. Stride Length [m]	4.7	9.2	7.7	6.8	6.6



Report Created: Sat 9 March 2024 21:29 GMT+10

[] Ranking at each section and finish

-:--- No data available at this section

NA No data available



Page 7/10



Horse/Jockey Name Spressi Final Rank 7 Fastest Section Time (Section) 0:06.54 (Overall) Top Speed [km/h] (Section) 67.6 (800m) Race State Finished



Toowoomba QLD Professional

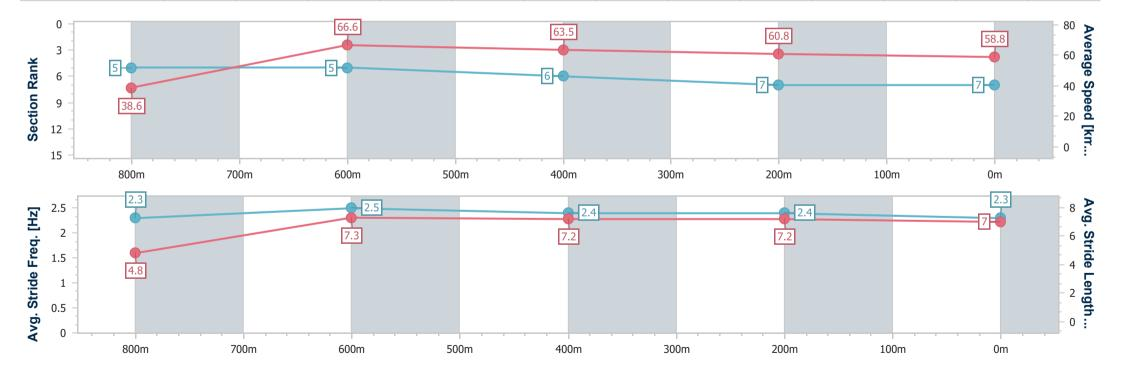
Race 6: CANNON TRAILERS Maiden Handicap - 870m



09 March 2024 - 20:22

Track Rating: Good 4, Weather: Fine, Rail Position: +1m Entire

Section	Overall	800m	600m	400m	20
Section Times	0:52.53 [7] (0:06.54)	0:45.99 [5] (0:10.81)	0:35.18 [5] (0:11.24)	0:23.94 [6] (0:11.76)	0:12.18 [7] (0:12.18)
Average Speed [km/h]	38.6	66.6	63.5	60.8	58.8
Top Speed [km/h]	61.6	67.6	66.3	62.5	62.6
Avg. Dist. to Rail [m]	0.8	0.8	1.9	1.9	2.5
Avg. Stride Freq. [Hz]	2.3	2.5	2.4	2.4	2.3
Avg. Stride Length [m]	4.8	7.3	7.2	7.2	7.0



Report Created: Sat 9 March 2024 21:29 GMT+10

No data available at this section

[] Ranking at each section and finish

NA No data available

-0----





Horse/Jockey Name Windani Final Rank 8 Fastest Section Time (Section) 0:06.46 (Overall) Top Speed [km/h] (Section) 67.8 (800m) Race State Finished



Toowoomba QLD Professional

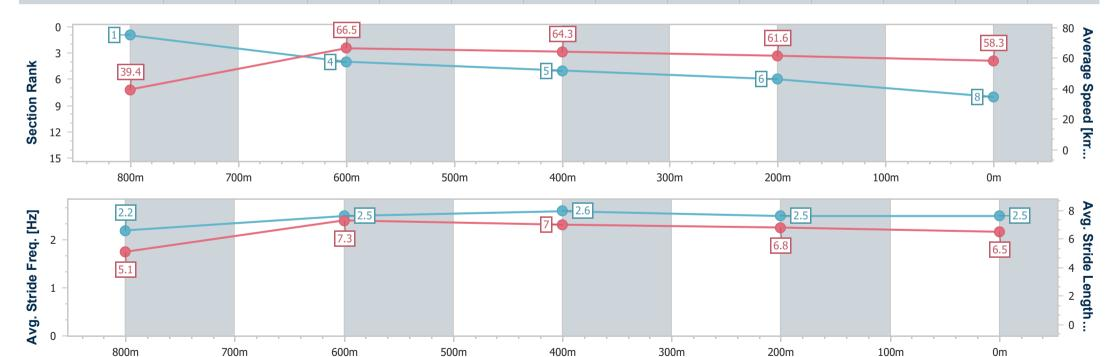
Race 6: CANNON TRAILERS Maiden Handicap - 870m



09 March 2024 - 20:22

Track Rating: Good 4, Weather: Fine, Rail Position: +1m Entire

Section	Overall	800m	600m	400m	200m
Section Times	0:52.63 [8] (0:06.46)	0:46.17 [1] (0:10.83)	0:35.34 [4] (0:11.28)	0:24.06 [5] (0:11.72)	0:12.34 [6] (0:12.34)
Average Speed [km/h]	39.4	66.5	64.3	61.6	58.3
Top Speed [km/h]	64.0	67.8	66.6	63.9	60.0
Avg. Dist. to Rail [m]	1.5	1.0	1.9	0.8	1.5
Avg. Stride Freq. [Hz]	2.2	2.5	2.6	2.5	2.5
Avg. Stride Length [m]	5.1	7.3	7.0	6.8	6.5



Report Created: Sat 9 March 2024 21:29 GMT+10

[] Ranking at each section and finish

-:--- No data available at this section

NA No data available



Page 9/10



Horse/Jockey Name	Moroccan Moon
Final Rank	9
Fastest Section Time (Section)	0:06.63 (Overall)
Top Speed [km/h] (Section)	66.7 (800m)
Race State	Finished



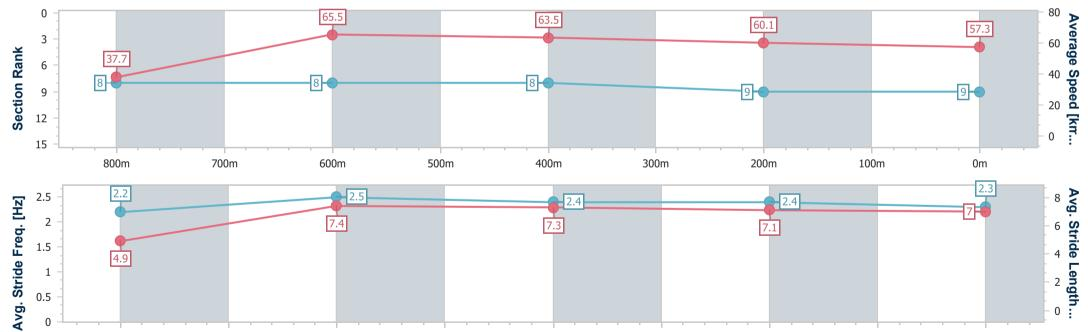
Race 6: CANNON TRAILERS Maiden Handicap - 870m



09 March 2024 - 20:22

Track Rating: Good 4, Weather: Fine, Rail Position: +1m Entire

Section	Overall	800m	600m	400m	200m
Section Times	0:53.50 [9] (0:06.63)	0:46.87 [8] (0:11.04)	0:35.83 [8] (0:11.24)	0:24.59 [8] (0:12.01)	0:12.58 [9] (0:12.58)
Average Speed [km/h]	37.7	65.5	63.5	60.1	57.3
Top Speed [km/h]	62.5	66.7	66.6	61.1	59.7
Avg. Dist. to Rail [m]	1.0	0.8	1.1	2.3	1.8
Avg. Stride Freq. [Hz]	2.2	2.5	2.4	2.4	2.3
Avg. Stride Length [m]	4.9	7.4	7.3	7.1	7.0



400m

300m

200m

500m

600m

Report Created: Sat 9 March 2024 21:29 GMT+10

700m

[] Ranking at each section and finish

-:--- No data available at this section

800m

NA No data available



0m

Page 10/10

100m



Race 7: TTC MEMBER MADELINE CLARK Maiden Plate - 1625m

09 March 2024 - 20:55



Track Rating: Good 4, Weather: Fine, Rail Position: +1m Entire

Section Field		5				Overall 1:43.45 (0:15.13)	1400m 1:28.32 (0:11.73)	1200m 1:16.59 (0:11.93)	1000m 1:04.66 (0:13.10)	800m 0:51.56 (0:13.19)	600m 0:38.37 (0:12.95)	400m 0:25.42 (0:12.71)	Last 600m 0:38.37	
Rank	TAB	B Horse/Jockey	Barrier	Top Speed [km/h]	Fastest Section									Distance Travelled [m]
1	9	WHEN DOVES FLY	9	65.5	0:11.59	1:43.45 [1]	1:27.83 [7]	1:16.24 [6]	1:03.83 [7]	0:50.58 [7]	0:37.80 [7]	0:24.93 [7]	0:37.80	
		Cecily Eaton		Overall	1400m	(0:15.62)	(0:11.59)	(0:12.41)	(0:13.25)	(0:12.78)	(0:12.87)	(0:12.37)		
2	3	KLANG BOY	3	64.9	0:11.66	1:43.48 [2]	1:27.88 [6]	1:16.22 [7]	1:03.95 [6]	0:50.77 [6]	0:37.89 [5]	0:25.27 [2]	0:37.89	+5
		Yvette Lewis		Overall	1400m	(0:15.60)	(0:11.66)	(0:12.27)	(0:13.18)	(0:12.88)	(0:12.62)	(0:12.53)		
3	2	BOMBAY BRAWLER	2	66.7	0:11.73	1:43.52 [3]	1:28.39 [1]	1:16.66 [1]	1:04.71 [2]	0:51.63 [1]	0:38.44 [1]	0:25.49 [1]	0:38.44	-2
		Alisha Donald		Overall	1400m	(0:15.13)	(0:11.73)	(0:11.95)	(0:13.08)	(0:13.19)	(0:12.95)	(0:12.78)		
4	10	DON'T TELL PEGGY	10	66.5	0:11.73	1:43.71 [4]	1:28.54 [2]	1:16.81 [2]	1:04.39 [5]	0:51.23 [4]	0:38.08 [6]	0:25.29 [5]	0:38.08	+7
		Jason Taylor		Overall	1400m	(0:15.17)	(0:11.73)	(0:12.42)	(0:13.16)	(0:13.15)	(0:12.79)	(0:12.62)		
5	8	ENTERPRISE FUSE	8	64.8	0:11.71	1:43.85 [5]	1:28.63 [3]	1:16.92 [3]	1:04.59 [4]	0:51.33 [5]	0:38.27 [4]	0:25.58 [4]	0:38.27	+3
		Nozi Tomizawa		Overall	1400m	(0:15.22)	(0:11.71)	(0:12.33)	(0:13.26)	(0:13.06)	(0:12.69)	(0:12.71)		
6	5	SENNACHIE	5	65.9	0:11.66	1:44.21 [6]	1:28.91 [4]	1:17.25 [4]	1:05.12 [3]	0:51.87 [3]	0:38.75 [3]	0:25.97 [3]	0:38.75	+9
		Tyler Leslight		Overall	1400m	(0:15.30)	(0:11.66)	(0:12.13)	(0:13.25)	(0:13.12)	(0:12.78)	(0:12.79)		
7	6	THE MAGICIAN	6	64.6	0:12.04	1:44.28 [7]	1:28.46 [9]	1:16.42 [10]	1:04.03 [10]	0:50.88 [10]	0:38.09 [10]	0:25.27 [10]	0:38.09	+5
		Karl Zechner		Overall	1400m	(0:15.82)	(0:12.04)	(0:12.39)	(0:13.15)	(0:12.79)	(0:12.82)	(0:12.91)		
8	12	A DEVIL'S CHANCE	12	64.6	0:11.81	1:44.37 [8]	1:28.49 [10]	1:16.68 [9]	1:04.31 [9]	0:51.26 [8]	0:38.38 [8]	0:25.58 [8]	0:38.38	-2
		Shania Willis		Overall	1400m	(0:15.88)	(0:11.81)	(0:12.37)	(0:13.05)	(0:12.88)	(0:12.80)	(0:12.82)		
9	1	AS THE DAYS GO BY	1	67.0	0:11.44	1:45.01 [9]	1:29.49 [5]	1:18.05 [5]	1:06.22 [1]	0:52.98 [2]	0:39.80 [2]	0:26.56 [6]	0:39.80	+13
		Madeleine Wishart		Overall	1400m	(0:15.52)	(0:11.44)	(0:11.83)	(0:13.24)	(0:13.18)	(0:13.24)	(0:13.25)		
10	7	EDGEWISE	7	64.2	0:11.83	1:46.20 [10]	1:30.43 [8]	1:18.60 [8]	1:06.25 [8]	0:53.06 [9]	0:40.21 [9]	0:27.36 [9]	0:40.21	+6
		Montanna Savva		Overall	1400m	(0:15.77)	(0:11.83)	(0:12.35)	(0:13.19)	(0:12.85)	(0:12.85)	(0:13.13)		

Scratched: Night Ruler (#4), Super Fair (#11)

Report Created: Sat 9 March 2024 21:14 GMT+10 (Note: Timing is based on position data)

[] Ranking at each section and finish No data available at this section

No data available NA

SCN Saddle cloth number DNF Did not finish

DNT Did not track



Page 1/12



Race 7: TTC MEMBER MADELINE CLARK Maiden Plate - 1625m





Track Rating: Good 4, Weather: Fine, Rail Position: +1m Entire

Section	200m	Last 600m
Field Times	0:12.71	0:38.37
	(0:12.71)	

						(0.12.11)			
Rank	TAB	3 Horse/Jockey	Barrier	Top Speed [km/h]	Fastest Section		Margin		Distance Travelled [m]
1	9	WHEN DOVES FLY	9	65.5	0:11.59	0:12.56 [3]	1:43.45	0:37.80	
		Cecily Eaton		Overall	1400m	(0:12.56)			
2	3	KLANG BOY	3	64.9	0:11.66	0:12.74 [1]	0.2L	0:37.89	+5
		Yvette Lewis		Overall	1400m	(0:12.74)			
3	2	BOMBAY BRAWLER	2	66.7	0:11.73	0:12.71 [2]	0.4L	0:38.44	-2
		Alisha Donald		Overall	1400m	(0:12.71)			
4	10	DON'T TELL PEGGY	10	66.5	0:11.73	0:12.67 [6]	1.4L	0:38.08	+7
		Jason Taylor		Overall	1400m	(0:12.67)			
5	8	ENTERPRISE FUSE	8	64.8	0:11.71	0:12.87 [4]	2.2L	0:38.27	+3
		Nozi Tomizawa		Overall	1400m	(0:12.87)			
6	5	SENNACHIE	5	65.9	0:11.66	0:13.18 [5]	4.2L	0:38.75	+9
		Tyler Leslight		Overall	1400m	(0:13.18)			
7	6	THE MAGICIAN	6	64.6	0:12.04	0:12.36 [9]	4.6L	0:38.09	+5
		Karl Zechner		Overall	1400m	(0:12.36)			
8	12	A DEVIL'S CHANCE	12	64.6	0:11.81	0:12.76 [7]	5.1L	0:38.38	-2
		Shania Willis		Overall	1400m	(0:12.76)			
9	1	AS THE DAYS GO BY	1	67.0	0:11.44	0:13.31 [8]	8.9L	0:39.80	+13
		Madeleine Wishart		Overall	1400m	(0:13.31)			
10	7	EDGEWISE	7	64.2	0:11.83	0:14.23 [10]	15.7L	0:40.21	+6
		Montanna Savva		Overall	1400m	(0:14.23)			

Scratched: Night Ruler (#4), Super Fair (#11)

Report Created: Sat 9 March 2024 21:14 GMT+10 (Note: Timing is based on position data)

[] Ranking at each section and finish .:-.- No data available at this section

NA

No data available at this sec No data available SCN Saddle cloth number
DNF Did not finish
DNT Did not track





Horse/Jockey Name When Doves Fly Final Rank 1 Fastest Section Time (Section) 0:11.59 (1400m) Top Speed [km/h] (Section) 65.5 (Overall) Race State Finished



Toowoomba QLD Professional

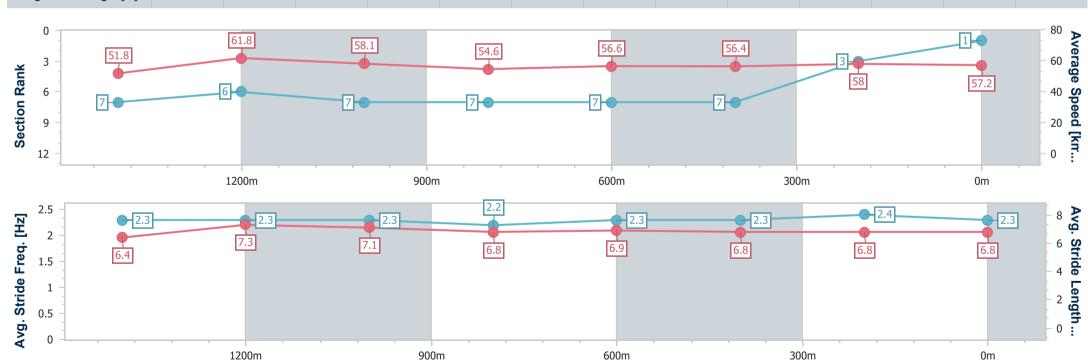
Race 7: TTC MEMBER MADELINE CLARK Maiden Plate - 1625m



09 March 2024 - 20:55

Track Rating: Good 4, Weather: Fine, Rail Position: +1m Entire

Section	Overall	1400m	1200m	1000m	800m	600m	400m	200m	
Section Times	1:43.45 [1] (0:15.62)	1:27.83 [7] (0:11.59)	1:16.24 [6] (0:12.41)	1:03.83 [7] (0:13.25)	0:50.58 [7] (0:12.78)	0:37.80 [7] (0:12.87)	0:24.93 [7] (0:12.37)	0:12.56 [3] (0:12.56)	
Average Speed [km/h]	51.8	61.8	58.1	54.6	56.6	56.4	58.0	57.2	
Top Speed [km/h]	65.5	65.4	59.2	57.1	57.9	57.7	59.7	58.6	
Avg. Dist. to Rail [m]	2.6	1.0	1.6	1.4	1.2	1.6	0.6	1.9	
Avg. Stride Freq. [Hz]	2.3	2.3	2.3	2.2	2.3	2.3	2.4	2.3	
Avg. Stride Length [m]	6.4	7.3	7.1	6.8	6.9	6.8	6.8	6.8	



Report Created: Sat 9 March 2024 21:14 GMT+10

[] Ranking at each section and finish

-:--- No data available at this section

NA No data available



Page 3/12



Horse/Jockey Name Klang Boy Final Rank 2 Fastest Section Time (Section) Top Speed [km/h] (Section) Race State Klang Boy 64.9 (Overall) Finished



Toowoomba QLD Professional

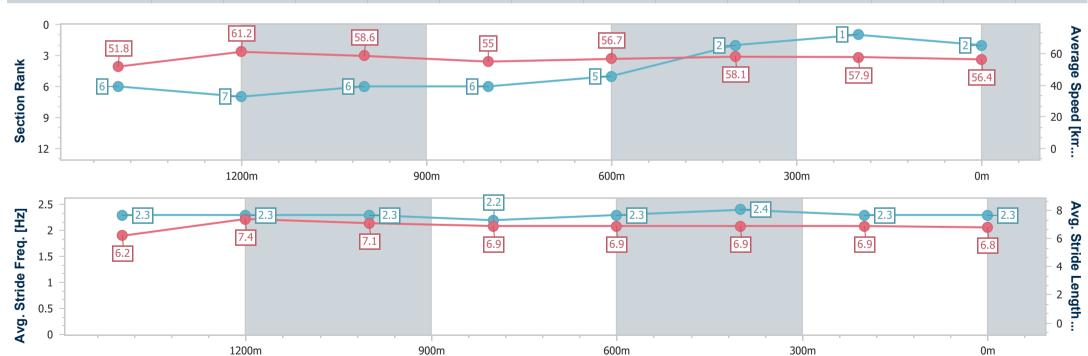
Race 7: TTC MEMBER MADELINE CLARK Maiden Plate - 1625m



09 March 2024 - 20:55

Track Rating: Good 4, Weather: Fine, Rail Position: +1m Entire

Section	Overall	1400m	1200m	1000m	800m	600m	400m	200m			
Section Times	1:43.48 [2] (0:15.60)	1:27.88 [6] (0:11.66)	1:16.22 [7] (0:12.27)	1:03.95 [6] (0:13.18)	0:50.77 [6] (0:12.88)	0:37.89 [5] (0:12.62)	0:25.27 [2] (0:12.53)	0:12.74 [1] (0:12.74)			
Average Speed [km/h]	51.8	61.2	58.6	55.0	56.7	58.1	57.9	56.4			
Top Speed [km/h]	64.9	64.2	59.9	57.1	59.0	59.1	59.0	57.4			
Avg. Dist. to Rail [m]	2.2	1.8	0.7	1.5	4.2	3.5	1.8	1.4			
Avg. Stride Freq. [Hz]	2.3	2.3	2.3	2.2	2.3	2.4	2.3	2.3			
Avg. Stride Length [m]	6.2	7.4	7.1	6.9	6.9	6.9	6.9	6.8			



Report Created: Sat 9 March 2024 21:14 GMT+10

[] Ranking at each section and finish

-:--- No data available at this section

NA No data available





Horse/Jockey Name **Bombay Brawler Final Rank** 3 **Fastest Section Time (Section)** 0:11.73 (1400m) Top Speed [km/h] (Section) 66.7 (Overall) Race State Finished



Toowoomba QLD Professional

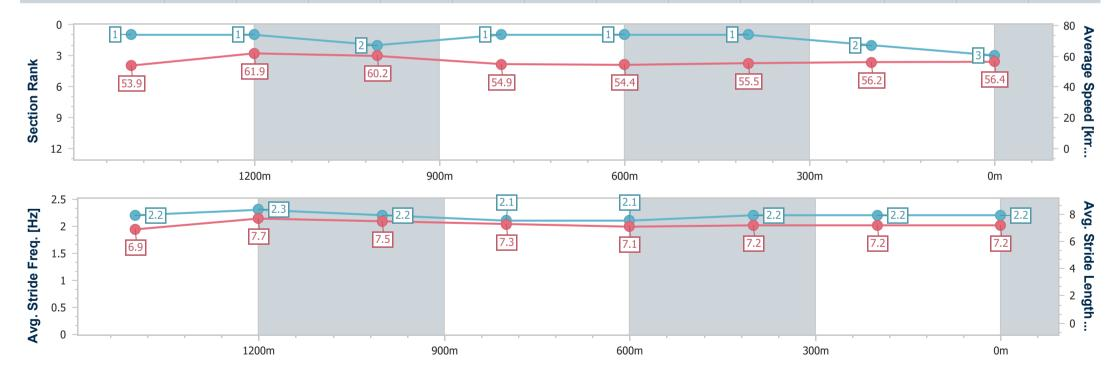
Race 7: TTC MEMBER MADELINE CLARK Maiden Plate -1625m



09 March 2024 - 20:55

Track Rating: Good 4, Weather: Fine, Rail Position: +1m Entire

Section	Overall	1400m	1200m	1000m	800m	600m	400m	200m			
Section Times	1:43.52 [3] (0:15.13)	1:28.39 [1] (0:11.73)	1:16.66 [1] (0:11.95)	1:04.71 [2] (0:13.08)	0:51.63 [1] (0:13.19)	0:38.44 [1] (0:12.95)	0:25.49 [1] (0:12.78)	0:12.71 [2] (0:12.71)			
Average Speed [km/h]	53.9	61.9	60.2	54.9	54.4	55.5	56.2	56.4			
Top Speed [km/h]	66.7	65.5	61.7	57.9	55.8	56.5	57.6	57.3			
Avg. Dist. to Rail [m]	6.0	1.3	0.8	0.8	0.7	0.4	1.1	1.6			
Avg. Stride Freq. [Hz]	2.2	2.3	2.2	2.1	2.1	2.2	2.2	2.2			
Avg. Stride Length [m]	6.9	7.7	7.5	7.3	7.1	7.2	7.2	7.2			



Report Created: Sat 9 March 2024 21:14 GMT+10

[] Ranking at each section and finish

No data available at this section -0----No data available

NA





Horse/Jockey Name Don't Tell Peggy Final Rank 4 Fastest Section Time (Section) 0:11.73 (1400m) Top Speed [km/h] (Section) 66.5 (Overall) Race State Finished



Toowoomba QLD Professional

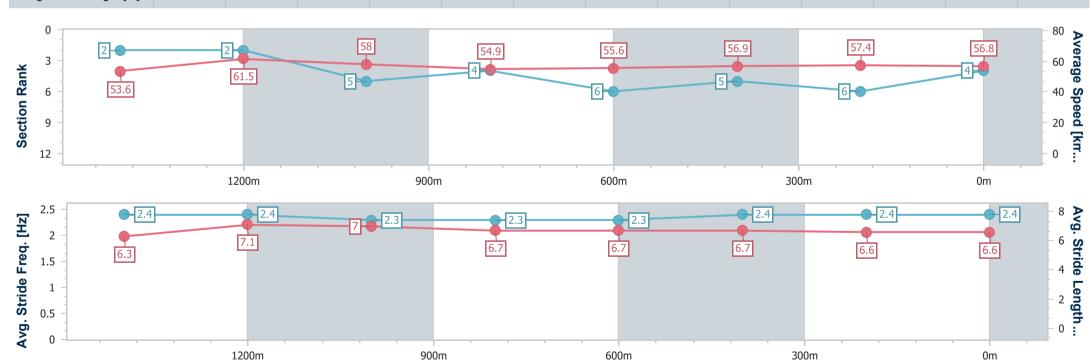
Race 7: TTC MEMBER MADELINE CLARK Maiden Plate - 1625m



09 March 2024 - 20:55

Track Rating: Good 4, Weather: Fine, Rail Position: +1m Entire

Section	Overall	1400m	1200m	1000m	800m	600m	400m	200m		
Section Times	1:43.71 [4] (0:15.17)	1:28.54 [2] (0:11.73)	1:16.81 [2] (0:12.42)	1:04.39 [5] (0:13.16)	0:51.23 [4] (0:13.15)	0:38.08 [6] (0:12.79)	0:25.29 [5] (0:12.62)	0:12.67 [6] (0:12.67)		
Average Speed [km/h]	53.6	61.5	58.0	54.9	55.6	56.9	57.4	56.8		
Top Speed [km/h]	66.5	64.9	60.0	57.0	57.0	57.8	58.3	58.2		
Avg. Dist. to Rail [m]	3.7	0.6	2.5	1.8	3.7	2.1	2.5	5.1		
Avg. Stride Freq. [Hz]	2.4	2.4	2.3	2.3	2.3	2.4	2.4	2.4		
Avg. Stride Length [m]	6.3	7.1	7.0	6.7	6.7	6.7	6.6	6.6		



Report Created: Sat 9 March 2024 21:14 GMT+10

[] Ranking at each section and finish

-:--- No data available at this section

NA No data available



Page 6/12



Horse/Jockey Name Enterprise Fuse Final Rank 5 Fastest Section Time (Section) 0:11.71 (1400m) Top Speed [km/h] (Section) 64.8 (Overall) Race State Finished



Toowoomba QLD Professional

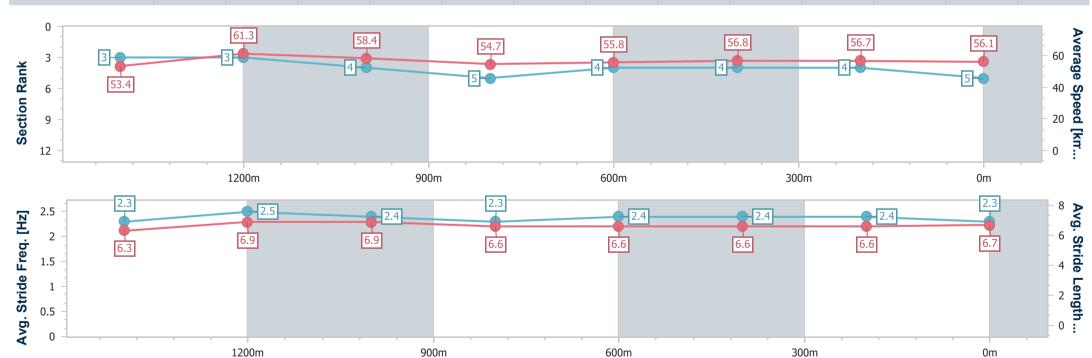
Race 7: TTC MEMBER MADELINE CLARK Maiden Plate - 1625m



09 March 2024 - 20:55

Track Rating: Good 4, Weather: Fine, Rail Position: +1m Entire

Section	Overall	1400m	1200m	1000m	800m	600m	400m	200m			
Section Times	1:43.85 [5] (0:15.22)	1:28.63 [3] (0:11.71)	1:16.92 [3] (0:12.33)	1:04.59 [4] (0:13.26)	0:51.33 [5] (0:13.06)	0:38.27 [4] (0:12.69)	0:25.58 [4] (0:12.71)	0:12.87 [4] (0:12.87)			
Average Speed [km/h]	53.4	61.3	58.4	54.7	55.8	56.8	56.7	56.1			
Top Speed [km/h]	64.8	64.3	59.0	57.8	57.9	57.9	58.3	57.1			
Avg. Dist. to Rail [m]	1.6	0.3	1.0	1.8	2.7	0.6	0.9	3.0			
Avg. Stride Freq. [Hz]	2.3	2.5	2.4	2.3	2.4	2.4	2.4	2.3			
Avg. Stride Length [m]	6.3	6.9	6.9	6.6	6.6	6.6	6.6	6.7			



Report Created: Sat 9 March 2024 21:14 GMT+10

[] Ranking at each section and finish

-:--- No data available at this section

NA No data available





Horse/Jockey Name Final Rank Fastest Section Time (Section) Top Speed [km/h] (Section) Race State Sennachie 6 0:11.66 (1400m) 65.9 (Overall) Finished



Toowoomba QLD Professional

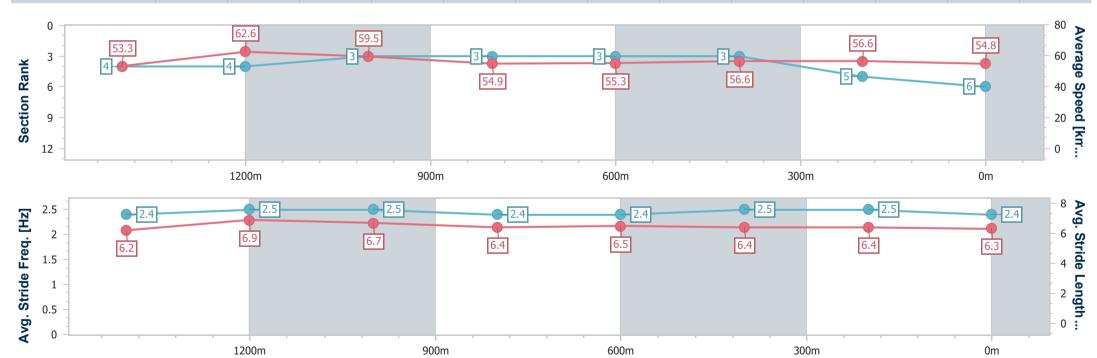
Race 7: TTC MEMBER MADELINE CLARK Maiden Plate - 1625m



09 March 2024 - 20:55

Track Rating: Good 4, Weather: Fine, Rail Position: +1m Entire

Section	Overall	1400m	1200m	1000m	800m	600m	400m	200m		
Section Times	1:44.21 [6] (0:15.30)	1:28.91 [4] (0:11.66)	1:17.25 [4] (0:12.13)	1:05.12 [3] (0:13.25)	0:51.87 [3] (0:13.12)	0:38.75 [3] (0:12.78)	0:25.97 [3] (0:12.79)	0:13.18 [5] (0:13.18)		
Average Speed [km/h]	53.3	62.6	59.5	54.9	55.3	56.6	56.6	54.8		
Top Speed [km/h]	65.9	63.8	62.6	58.2	57.6	57.9	57.8	56.3		
Avg. Dist. to Rail [m]	6.8	2.2	1.8	2.7	2.0	1.1	2.2	3.8		
Avg. Stride Freq. [Hz]	2.4	2.5	2.5	2.4	2.4	2.5	2.5	2.4		
Avg. Stride Length [m]	6.2	6.9	6.7	6.4	6.5	6.4	6.4	6.3		



Report Created: Sat 9 March 2024 21:14 GMT+10

[] Ranking at each section and finish

-:--.- No data available at this section

NA No data available





Horse/Jockey Name The Magician Final Rank 7 Fastest Section Time (Section) Top Speed [km/h] (Section) Race State The Magician 6 64.6 (Overall) Finished



Toowoomba QLD Professional

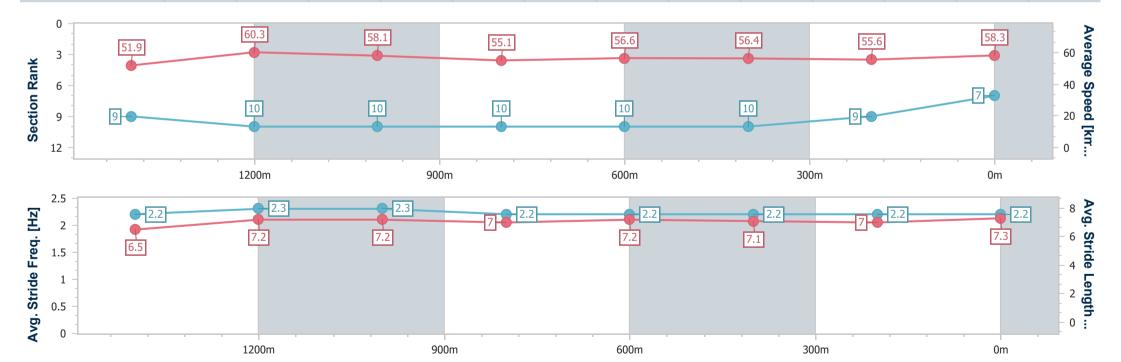
Race 7: TTC MEMBER MADELINE CLARK Maiden Plate - 1625m



09 March 2024 - 20:55

Track Rating: Good 4, Weather: Fine, Rail Position: +1m Entire

Section	Overall	1400m	1200m	1000m	800m	600m	400m	200m			
Section Times	1:44.28 [7] (0:15.82)	1:28.46 [9] (0:12.04)	1:16.42 [10] (0:12.39)	1:04.03 [10] (0:13.15)	0:50.88 [10] (0:12.79)	0:38.09 [10] (0:12.82)	0:25.27 [10] (0:12.91)	0:12.36 [9] (0:12.36)			
Average Speed [km/h]	51.9	60.3	58.1	55.1	56.6	56.4	55.6	58.3			
Top Speed [km/h]	64.6	64.6	59.4	57.9	59.2	57.7	58.6	58.4			
Avg. Dist. to Rail [m]	8.1	1.6	1.6	1.2	1.9	0.8	0.7	0.3			
Avg. Stride Freq. [Hz]	2.2	2.3	2.3	2.2	2.2	2.2	2.2	2.2			
Avg. Stride Length [m]	6.5	7.2	7.2	7.0	7.2	7.1	7.0	7.3			



Report Created: Sat 9 March 2024 21:14 GMT+10

[] Ranking at each section and finish

-:--- No data available at this section

NA No data available



Page 9/12



Horse/Jockey Name Final Rank Fastest Section Time (Section) Top Speed [km/h] (Section) Race State A Devil's Chance 8 0:11.81 (1400m) 64.6 (Overall) Finished



Toowoomba QLD Professional

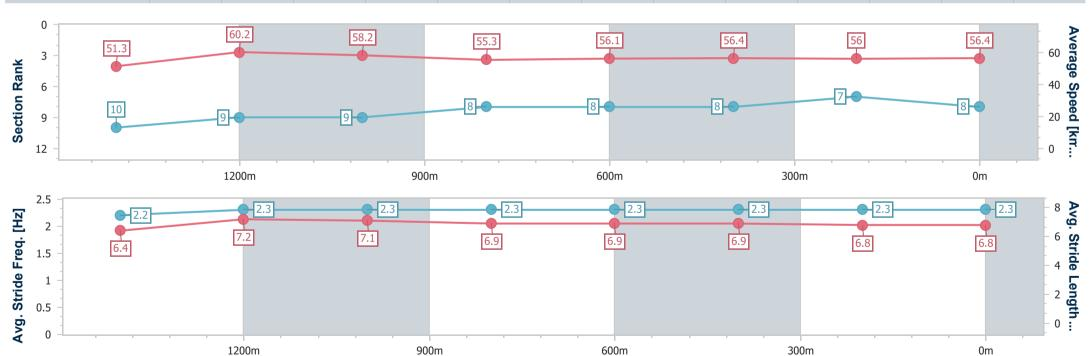
Race 7: TTC MEMBER MADELINE CLARK Maiden Plate - 1625m



09 March 2024 - 20:55

Track Rating: Good 4, Weather: Fine, Rail Position: +1m Entire

Section	Overall	1400m	1200m	1000m	800m	600m	400m	200m			
Section Times	1:44.37 [8] (0:15.88)	1:28.49 [10] (0:11.81)	1:16.68 [9] (0:12.37)	1:04.31 [9] (0:13.05)	0:51.26 [8] (0:12.88)	0:38.38 [8] (0:12.80)	0:25.58 [8] (0:12.82)	0:12.76 [7] (0:12.76)			
Average Speed [km/h]	51.3	60.2	58.2	55.3	56.1	56.4	56.0	56.4			
Top Speed [km/h]	64.6	64.2	58.8	57.7	58.4	58.4	57.6	57.5			
Avg. Dist. to Rail [m]	5.5	2.2	0.5	1.0	1.3	0.9	0.7	1.5			
Avg. Stride Freq. [Hz]	2.2	2.3	2.3	2.3	2.3	2.3	2.3	2.3			
Avg. Stride Length [m]	6.4	7.2	7.1	6.9	6.9	6.9	6.8	6.8			



Report Created: Sat 9 March 2024 21:14 GMT+10

[] Ranking at each section and finish

-:--- No data available at this section

NA No data available



Page 10/12



Horse/Jockey Name As The Days Go By Final Rank 9 Fastest Section Time (Section) Top Speed [km/h] (Section) 67.0 (Overall) Race State Finished



Toowoomba QLD Professional

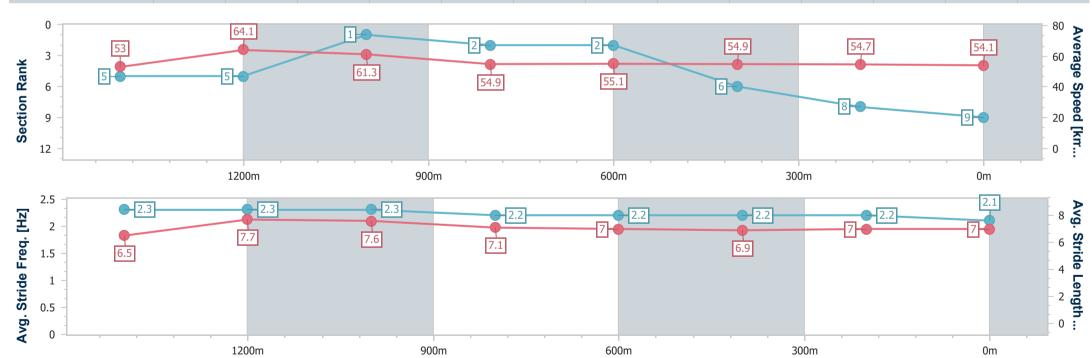
Race 7: TTC MEMBER MADELINE CLARK Maiden Plate - 1625m



09 March 2024 - 20:55

Track Rating: Good 4, Weather: Fine, Rail Position: +1m Entire

Section	Overall	1400m	1200m	1000m	800m	600m	400m	200m			
Section Times	1:45.01 [9] (0:15.52)	1:29.49 [5] (0:11.44)	1:18.05 [5] (0:11.83)	1:06.22 [1] (0:13.24)	0:52.98 [2] (0:13.18)	0:39.80 [2] (0:13.24)	0:26.56 [6] (0:13.25)	0:13.31 [8] (0:13.31)			
Average Speed [km/h]	53.0	64.1	61.3	54.9	55.1	54.9	54.7	54.1			
Top Speed [km/h]	67.0	66.0	63.3	57.3	55.8	55.9	55.6	55.5			
Avg. Dist. to Rail [m]	9.6	3.6	3.4	2.6	2.6	1.5	1.9	2.5			
Avg. Stride Freq. [Hz]	2.3	2.3	2.3	2.2	2.2	2.2	2.2	2.1			
Avg. Stride Length [m]	6.5	7.7	7.6	7.1	7.0	6.9	7.0	7.0			



Report Created: Sat 9 March 2024 21:14 GMT+10

[] Ranking at each section and finish

-:--.- No data available at this section

NA No data available



Page 11/12



Horse/Jockey Name Edgewise Final Rank 10 Fastest Section Time (Section) 0:11.83 (1400m) Top Speed [km/h] (Section) 64.2 (Overall) Race State Finished



Toowoomba QLD Professional

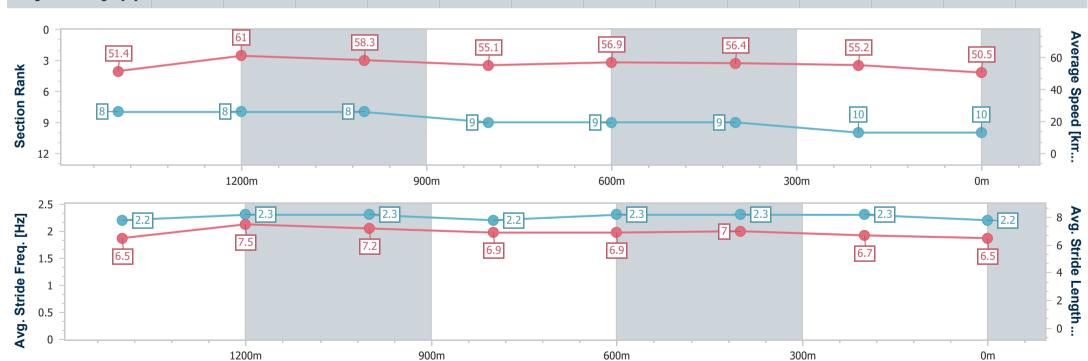
Race 7: TTC MEMBER MADELINE CLARK Maiden Plate - 1625m



09 March 2024 - 20:55

Track Rating: Good 4, Weather: Fine, Rail Position: +1m Entire

Section	Overall	1400m	1200m	1000m	800m	600m	400m	200m			
Section Times	1:46.20 [10] (0:15.77)	1:30.43 [8] (0:11.83)	1:18.60 [8] (0:12.35)	1:06.25 [8] (0:13.19)	0:53.06 [9] (0:12.85)	0:40.21 [9] (0:12.85)	0:27.36 [9] (0:13.13)	0:14.23 [10] (0:14.23)			
Average Speed [km/h]	51.4	61.0	58.3	55.1	56.9	56.4	55.2	50.5			
Top Speed [km/h]	64.2	63.1	59.7	57.6	58.3	58.3	55.8	55.4			
Avg. Dist. to Rail [m]	3.4	0.6	2.2	2.7	3.4	1.8	2.2	2.8			
Avg. Stride Freq. [Hz]	2.2	2.3	2.3	2.2	2.3	2.3	2.3	2.2			
Avg. Stride Length [m]	6.5	7.5	7.2	6.9	6.9	7.0	6.7	6.5			



Report Created: Sat 9 March 2024 21:14 GMT+10

[] Ranking at each section and finish

-:--- No data available at this section

NA No data available



Page 12/12