

Race 2: HAPPY 50TH CHRIS DWYER BENCHMARK 70 Handicap - 1000m

09 March 2024 - 18:00



Track Rating: Good 4, Weather: Fine, Rail Position: +1m Entire

| Section Field | | } | | | | Overall 1:00.50 (0:14.11) | 800m 0:46.39 (0:10.91) | 600m 0:35.48 (0:11.58) | 400m 0:23.90 (0:11.96) | 200m 0:11.94 (0:11.94) | | Last 600m 0:35.48 | |
|---------------|-----|---------------------|---------|---------------------|--------------------|---------------------------------|------------------------------|------------------------------|------------------------------|------------------------------|---------|----------------------|---------------------------|
| Rank | TAB | Horse/Jockey | Barrier | Top Speed [km/h] | Fastest Section | | | | | | Margin | | Distance Travelled [m] |
| 1 | 10 | SPOOKY SPIRIT | 10 | 66.4 | 0:11.03 | 1:00.50 [1] | 0:46.20 [6] | 0:35.17 [5] | 0:23.64 [4] | 0:11.80 [3] | 1:00.50 | 0:35.17 | |
| | | Nozi Tomizawa | | 800m | 800m | (0:14.30) | (0:11.03) | (0:11.53) | (0:11.84) | (0:11.80) | | | |
| 2 | 11 | VONZITHER | 11 | 66.6 | 0:11.28 | 1:00.75 [2] | 0:46.48 [4] | 0:35.20 [6] | 0:23.65 [7] | 0:11.84 [6] | 1.5L | 0:35.20 | +13 |
| | | Karl Zechner | | 800m | 800m | (0:14.27) | (0:11.28) | (0:11.55) | (0:11.81) | (0:11.84) | | | |
| 3 | 9 | KITRI | 9 | 68.4 | 0:10.81 | 1:00.89 [3] | 0:46.53 [7] | 0:35.72 [4] | 0:24.29 [1] | 0:12.33 [2] | 2.3L | 0:35.72 | +10 |
| | | Savannah McCann | | Overall | 800m | (0:14.36) | (0:10.81) | (0:11.43) | (0:11.96) | (0:12.33) | | | |
| 4 | 5 | INCOMPARABLE | 5 | 66.0 | 0:11.27 | 1:00.94 [4] | 0:46.24 [10] | 0:34.97 [10] | 0:23.52 [10] | 0:11.83 [8] | 2.5L | 0:34.97 | +7 |
| | | Jake Molloy | | 800m | 800m | (0:14.70) | (0:11.27) | (0:11.45) | (0:11.69) | (0:11.83) | | | |
| 5 | 1 | RUSHEEN | 1 | 67.4 | 0:10.89 | 1:01.00 [5] | 0:46.87 [3] | 0:35.98 [1] | 0:24.38 [2] | 0:12.44 [1] | 2.7L | 0:35.98 | +11 |
| | | Georgina Cartwright | | 800m | 800m | (0:14.13) | (0:10.89) | (0:11.60) | (0:11.94) | (0:12.44) | | | |
| 6 | 3 | FLANK SPEED | 3 | 67.7 | 0:11.05 | 1:01.18 [6] | 0:47.07 [1] | 0:36.02 [3] | 0:24.33 [3] | 0:12.41 [4] | 3.7L | 0:36.02 | +18 |
| | | Olivia Webb | | 800m | 800m | (0:14.11) | (0:11.05) | (0:11.69) | (0:11.92) | (0:12.41) | | | |
| 7 | 4 | OVERSEAS | 4 | 65.6 | 0:11.14 | 1:01.19 [7] | 0:46.74 [8] | 0:35.60 [8] | 0:24.00 [8] | 0:12.33 [5] | 3.8L | 0:35.60 | +4 |
| | | Tyler Leslight | | 800m | 800m | (0:14.45) | (0:11.14) | (0:11.60) | (0:11.67) | (0:12.33) | | | |
| 8 | 6 | PANUARA BOY | 6 | 68.8 | 0:10.91 | 1:01.78 [8] | 0:47.66 [2] | 0:36.75 [2] | 0:24.87 [5] | 0:12.79 [7] | 7.3L | 0:36.75 | +17 |
| | | Adin Thompson | | Overall | 800m | (0:14.12) | (0:10.91) | (0:11.88) | (0:12.08) | (0:12.79) | | | |
| 9 | 2 | SHOCK AND AWE | 2 | 67.0 | 0:11.01 | 1:01.99 [9] | 0:47.42 [9] | 0:36.41 [7] | 0:24.93 [6] | 0:12.82 [9] | 8.3L | 0:36.41 | +15 |
| | | Stacey Callow | | 800m | 800m | (0:14.57) | (0:11.01) | (0:11.48) | (0:12.11) | (0:12.82) | | | |
| 10 | 8 | KING'S GOLD | 8 | 65.7 | 0:11.34 | 1:02.47 [10] | 0:48.17 [5] | 0:36.83 [9] | 0:25.16 [9] | 0:13.07 [10] | 11.1L | 0:36.83 | +12 |
| | | Jason Taylor | | Overall | 800m | (0:14.30) | (0:11.34) | (0:11.67) | (0:12.09) | (0:13.07) | | | |

Scratched: Destiny's Republic (#7)

Report Created: Sat 9 March 2024 21:23 GMT+10 (Note: Timing is based on position data)

[] Ranking at each section and finish No data available at this section

No data available NA

SCN Saddle cloth number DNF Did not finish Did not track

DNT

Page 1/11



| Horse/Jockey Name | Spooky Spirit |
|--------------------------------|----------------|
| Final Rank | 1 |
| Fastest Section Time (Section) | 0:11.03 (800m) |
| Top Speed [km/h] (Section) | 66.4 (800m) |
| Race State | Finished |



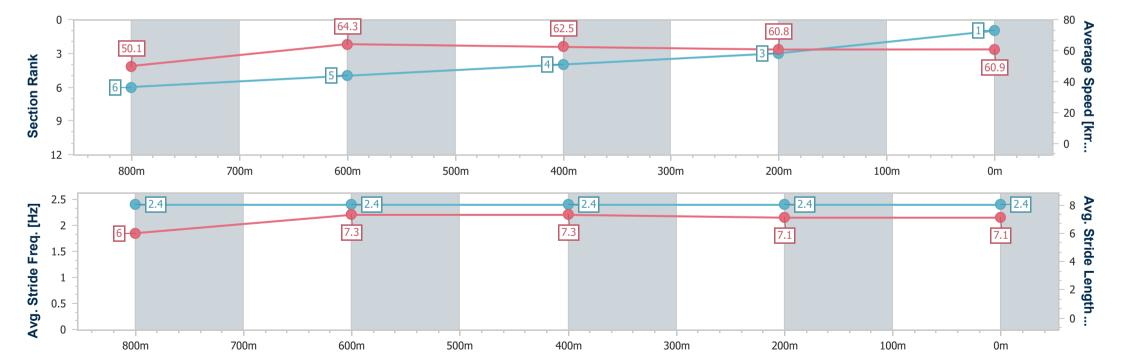
Race 2: HAPPY 50TH CHRIS DWYER BENCHMARK 70 Handicap - 1000m



09 March 2024 - 18:00

Track Rating: Good 4, Weather: Fine, Rail Position: +1m Entire

| Section | Overall | 800m | 600m | 400m | 200m |
|------------------------|--------------------------|--------------------------|--------------------------|--------------------------|--------------------------|
| Section Times | 1:00.50 [1] (0:14.30) | 0:46.20 [6] (0:11.03) | 0:35.17 [5] (0:11.53) | 0:23.64 [4] (0:11.84) | 0:11.80 [3] (0:11.80) |
| Average Speed [km/h] | 50.1 | 64.3 | 62.5 | 60.8 | 60.9 |
| Top Speed [km/h] | 65.7 | 66.4 | 64.5 | 62.0 | 61.6 |
| Avg. Dist. to Rail [m] | 2.0 | 2.0 | 0.8 | 0.4 | 0.2 |
| Avg. Stride Freq. [Hz] | 2.4 | 2.4 | 2.4 | 2.4 | 2.4 |
| Avg. Stride Length [m] | 6.0 | 7.3 | 7.3 | 7.1 | 7.1 |



Report Created: Sat 9 March 2024 21:23 GMT+10

[] Ranking at each section and finish

-:--.- No data available at this section

NA No data available



Page 2/11



Horse/Jockey Name Final Rank 2 Fastest Section Time (Section) Top Speed [km/h] (Section) Race State Vonzither 2 0:11.28 (800m) 66.6 (800m) Finished



Toowoomba QLD Professional

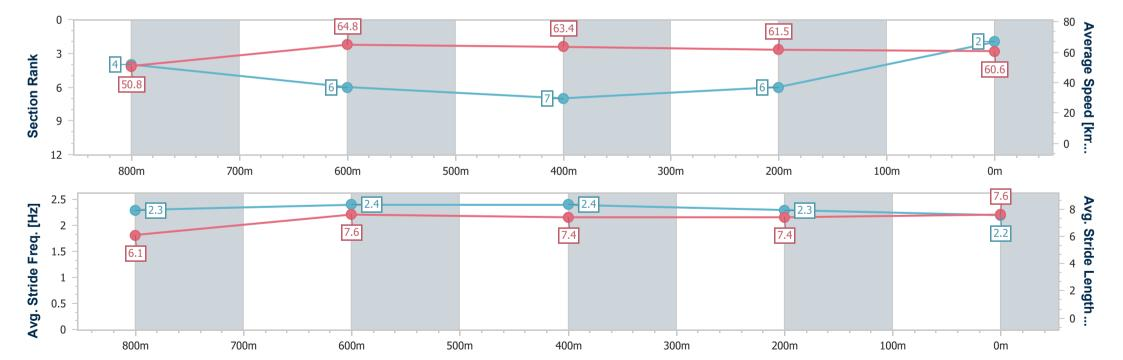
Race 2: HAPPY 50TH CHRIS DWYER BENCHMARK 70 Handicap - 1000m



09 March 2024 - 18:00

Track Rating: Good 4, Weather: Fine, Rail Position: +1m Entire

| Section | Overall | 800m | 600m | 400m | 200m |
|------------------------|--------------------------|--------------------------|--------------------------|--------------------------|--------------------------|
| Section Times | 1:00.75 [2] (0:14.27) | 0:46.48 [4] (0:11.28) | 0:35.20 [6] (0:11.55) | 0:23.65 [7] (0:11.81) | 0:11.84 [6] (0:11.84) |
| Average Speed [km/h] | 50.8 | 64.8 | 63.4 | 61.5 | 60.6 |
| Top Speed [km/h] | 65.6 | 66.6 | 66.3 | 63.3 | 63.7 |
| Avg. Dist. to Rail [m] | 3.2 | 4.0 | 3.6 | 2.1 | 2.3 |
| Avg. Stride Freq. [Hz] | 2.3 | 2.4 | 2.4 | 2.3 | 2.2 |
| Avg. Stride Length [m] | 6.1 | 7.6 | 7.4 | 7.4 | 7.6 |



Report Created: Sat 9 March 2024 21:23 GMT+10

[] Ranking at each section and finish

-:--- No data available at this section

NA No data available



Page 3/11



Horse/Jockey Name Kitri Final Rank 3 Fastest Section Time (Section) Top Speed [km/h] (Section) Race State Kitri 68.4 (Overall) Finished



Toowoomba QLD Professional

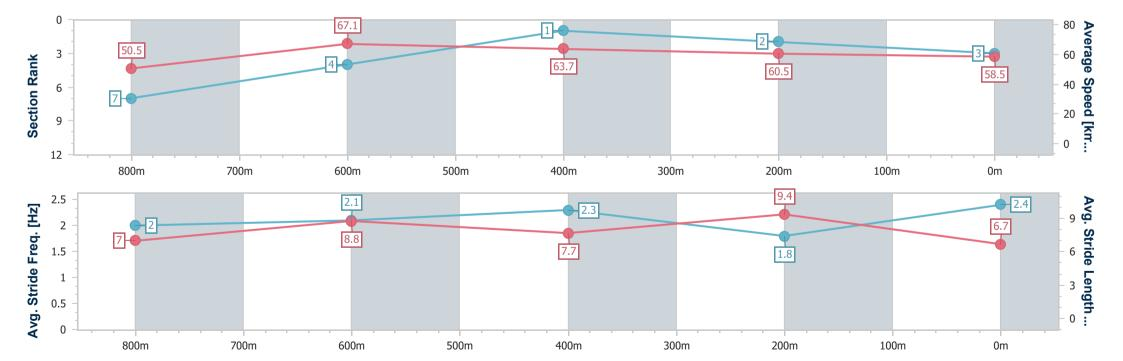
Race 2: HAPPY 50TH CHRIS DWYER BENCHMARK 70 Handicap - 1000m



09 March 2024 - 18:00

Track Rating: Good 4, Weather: Fine, Rail Position: +1m Entire

| Section | Overall | 800m | 600m | 400m | 200m |
|------------------------|--------------------------|--------------------------|--------------------------|--------------------------|--------------------------|
| Section Times | 1:00.89 [3] (0:14.36) | 0:46.53 [7] (0:10.81) | 0:35.72 [4] (0:11.43) | 0:24.29 [1] (0:11.96) | 0:12.33 [2] (0:12.33) |
| Average Speed [km/h] | 50.5 | 67.1 | 63.7 | 60.5 | 58.5 |
| Top Speed [km/h] | 68.4 | 67.9 | 67.4 | 62.0 | 59.7 |
| Avg. Dist. to Rail [m] | 4.4 | 2.3 | 1.7 | 2.1 | 1.5 |
| Avg. Stride Freq. [Hz] | 2.0 | 2.1 | 2.3 | 1.8 | 2.4 |
| Avg. Stride Length [m] | 7.0 | 8.8 | 7.7 | 9.4 | 6.7 |



Report Created: Sat 9 March 2024 21:23 GMT+10

No data available at this section

[] Ranking at each section and finish

NA No data available

-0----



Page 4/11



Horse/Jockey Name Incomparable Final Rank 4 Fastest Section Time (Section) 0:11.27 (800m) Top Speed [km/h] (Section) 66.0 (800m) Race State Finished



Toowoomba QLD Professional

Race 2: HAPPY 50TH CHRIS DWYER BENCHMARK 70 Handicap - 1000m



09 March 2024 - 18:00

Track Rating: Good 4, Weather: Fine, Rail Position: +1m Entire

| Sect | tion | Overall | 800m | 600m | 400m | 200m | | | | | | | |
|-----------------------|--------------------|--------------------------|---------------------------|---------------------------|---------------------------|--------------------------|--------------------|------|---|--------------|------|-----|----------------------|
| Section | | 1:00.94 [4] (0:14.70) | 0:46.24 [10] (0:11.27) | 0:34.97 [10] (0:11.45) | 0:23.52 [10] (0:11.69) | 0:11.83 [8] (0:11.83) | | | | | | | |
| Average Sp | peed [km/h] | 49.5 | 64.1 | 63.2 | 61.2 | 61.0 | | | | | | | |
| Top Spee | ed [km/h] | 64.9 | 66.0 | 65.5 | 62.8 | 63.3 | | | | | | | |
| Avg. Dist. | to Rail [m] | 8.0 | 1.5 | 0.6 | 1.2 | 2.5 | | | | | | | |
| Avg. Stride | e Freq. [Hz] | 2.4 | 2.5 | 2.5 | 2.5 | 2.5 | | | | | | | |
| Avg. Stride | Length [m] | 5.8 | 7.0 | 7.0 | 6.7 | 6.7 | | | | | | | |
| Section Rank 3 | 49.5 10 800m | 70 | 00m | 64.1 10 600m | 50 |)00m | 63.2 10 400m | 300r | m | 61.2 200m | 100m | 0m | 80 Average Speed [km |
| 2.5 - 2 - | 5.8 | | | 7 2.5 | | | 7 2.5 | | | 6.7 | | 6.7 | Avg. Stride Length |

400m

300m

200m

Report Created: Sat 9 March 2024 21:23 GMT+10

700m

600m

500m

[] Ranking at each section and finish

-:--- No data available at this section

800m

NA No data available



0m

100m



| Horse/Jockey Name | Rusheen |
|--------------------------------|----------------|
| Final Rank | 5 |
| Fastest Section Time (Section) | 0:10.89 (800m) |
| Top Speed [km/h] (Section) | 67.4 (800m) |
| Race State | Finished |



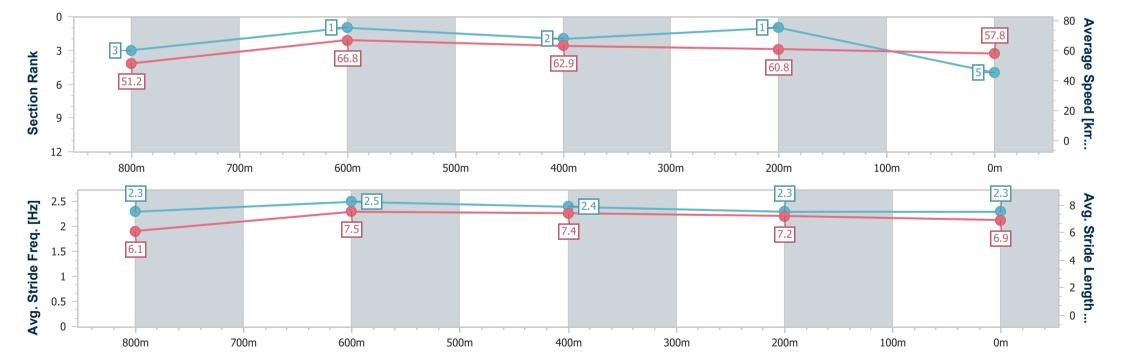
Race 2: HAPPY 50TH CHRIS DWYER BENCHMARK 70 Handicap - 1000m



09 March 2024 - 18:00

Track Rating: Good 4, Weather: Fine, Rail Position: +1m Entire

| Section | Overall | 800m | 600m | 400m | 200m |
|------------------------|--------------------------|--------------------------|--------------------------|--------------------------|--------------------------|
| Section Times | 1:01.00 [5] (0:14.13) | 0:46.87 [3] (0:10.89) | 0:35.98 [1] (0:11.60) | 0:24.38 [2] (0:11.94) | 0:12.44 [1] (0:12.44) |
| Average Speed [km/h] | 51.2 | 66.8 | 62.9 | 60.8 | 57.8 |
| Top Speed [km/h] | 66.7 | 67.4 | 65.8 | 62.4 | 60.5 |
| Avg. Dist. to Rail [m] | 3.8 | 2.3 | 2.5 | 1.6 | 1.2 |
| Avg. Stride Freq. [Hz] | 2.3 | 2.5 | 2.4 | 2.3 | 2.3 |
| Avg. Stride Length [m] | 6.1 | 7.5 | 7.4 | 7.2 | 6.9 |



Report Created: Sat 9 March 2024 21:23 GMT+10

[] Ranking at each section and finish

-:--- No data available at this section

NA No data available



Page 6/11



| Horse/Jockey Name | Flank Speed |
|--------------------------------|----------------|
| Final Rank | 6 |
| Fastest Section Time (Section) | 0:11.05 (800m) |
| Top Speed [km/h] (Section) | 67.7 (800m) |
| Race State | Finished |



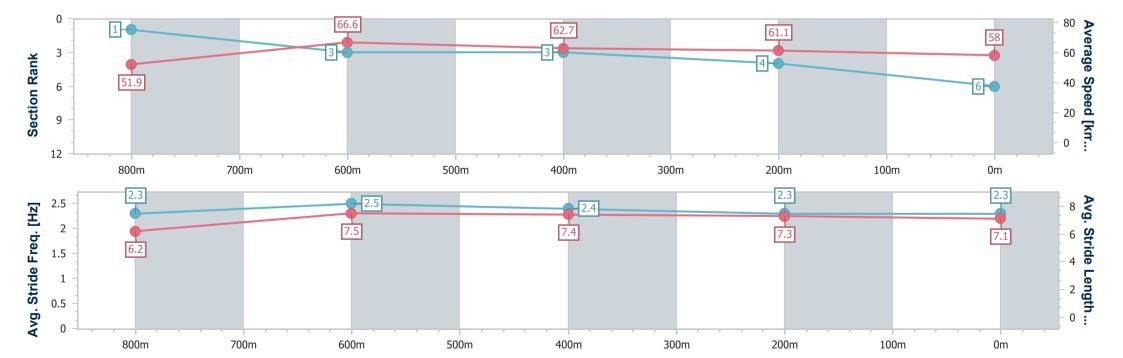
Race 2: HAPPY 50TH CHRIS DWYER BENCHMARK 70 Handicap - 1000m



09 March 2024 - 18:00

Track Rating: Good 4, Weather: Fine, Rail Position: +1m Entire

| Section | Overall | 800m | 600m | 400m | 20 |
|------------------------|--------------------------|--------------------------|--------------------------|--------------------------|--------------------------|
| Section | Overall | 000111 | 600111 | 400111 | 200m |
| Section Times | 1:01.18 [6] (0:14.11) | 0:47.07 [1] (0:11.05) | 0:36.02 [3] (0:11.69) | 0:24.33 [3] (0:11.92) | 0:12.41 [4] (0:12.41) |
| Average Speed [km/h] | 51.9 | 66.6 | 62.7 | 61.1 | 58.0 |
| Top Speed [km/h] | 67.3 | 67.7 | 66.1 | 62.1 | 59.6 |
| Avg. Dist. to Rail [m] | 6.9 | 5.8 | 3.7 | 3.0 | 3.4 |
| Avg. Stride Freq. [Hz] | 2.3 | 2.5 | 2.4 | 2.3 | 2.3 |
| Avg. Stride Length [m] | 6.2 | 7.5 | 7.4 | 7.3 | 7.1 |



Report Created: Sat 9 March 2024 21:23 GMT+10

[] Ranking at each section and finish

-:--- No data available at this section

NA No data available



Page 7/11



| Horse/Jockey Name | Overseas |
|--------------------------------|----------------|
| Final Rank | 7 |
| Fastest Section Time (Section) | 0:11.14 (800m) |
| Top Speed [km/h] (Section) | 65.6 (800m) |
| Paca State | Finished |



Race 2: HAPPY 50TH CHRIS DWYER BENCHMARK 70 Handicap - 1000m



09 March 2024 - 18:00

Track Rating: Good 4, Weather: Fine, Rail Position: +1m Entire

| 12 2.5 - 2 - 1.5 - 1 - 1 | 800m | | 00m | 600m | | 00m | 400m | 00m | 200m | 100m | 0m | 20 d [km Avg. |
|--------------------------|----------------------------------|--------------------------|--------------------------|--------------------------|--------------------------|--------------------------|------|-----|------|------|------|---------------|
| Section Kank | 49.6 | | | 64.5 | | | 62.3 | | 61.6 | | 58.6 | Average Speed |
| Avg. Str | ide Length [m] | 5.9 | 7.1 | 7.1 | 7.0 | 6.8 | | | | | | |
| | ride Freq. [Hz] | 2.4 | 2.5 | 2.5 | 2.4 | 2.4 | | | | | | |
| | speed [km/h] ist. to Rail [m] | 64.9 1.7 | 65.6 0.9 | 65.1 1.5 | 62.8 0.3 | 60.3 0.8 | | | | | | |
| | e Speed [km/h] | 49.6 | 64.5 | 62.3 | 61.6 | 58.6 | | | | | | |
| Sec | tion Times | 1:01.19 [7] (0:14.45) | 0:46.74 [8] (0:11.14) | 0:35.60 [8] (0:11.60) | 0:24.00 [8] (0:11.67) | 0:12.33 [5] (0:12.33) | | | | | | |
| | | | | 600m | 400m | 200m | | | | | | |

400m

300m

200m

Report Created: Sat 9 March 2024 21:23 GMT+10

700m

600m

500m

[] Ranking at each section and finish

-:--- No data available at this section

800m

NA No data available



0m

Page 8/11

100m



Horse/Jockey Name Panuara Boy Final Rank 8 Fastest Section Time (Section) 0:10.91 (800m) Top Speed [km/h] (Section) 68.8 (Overall) Race State Finished



Toowoomba QLD Professional

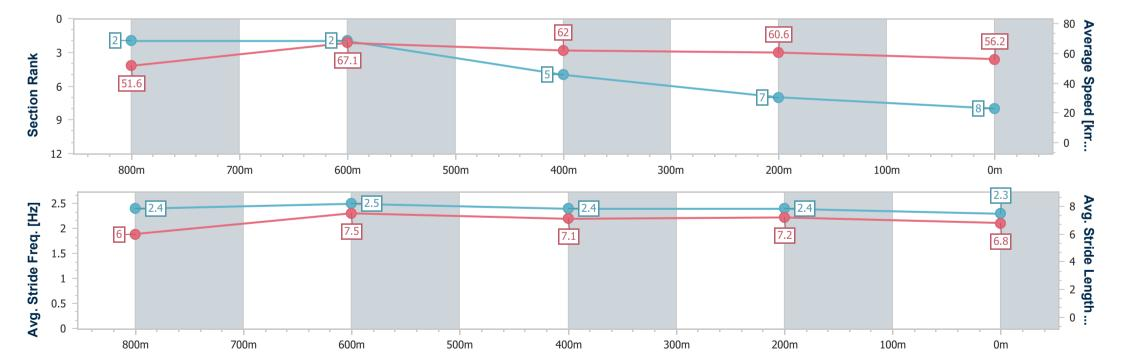
Race 2: HAPPY 50TH CHRIS DWYER BENCHMARK 70 Handicap - 1000m



09 March 2024 - 18:00

Track Rating: Good 4, Weather: Fine, Rail Position: +1m Entire

| Section | Overall | 800m | 600m | 400m | 200m |
|------------------------|--------------------------|--------------------------|--------------------------|--------------------------|--------------------------|
| Section Times | 1:01.78 [8] (0:14.12) | 0:47.66 [2] (0:10.91) | 0:36.75 [2] (0:11.88) | 0:24.87 [5] (0:12.08) | 0:12.79 [7] (0:12.79) |
| Average Speed [km/h] | 51.6 | 67.1 | 62.0 | 60.6 | 56.2 |
| Top Speed [km/h] | 68.8 | 67.9 | 64.8 | 61.7 | 58.1 |
| Avg. Dist. to Rail [m] | 8.0 | 4.3 | 4.2 | 4.2 | 5.4 |
| Avg. Stride Freq. [Hz] | 2.4 | 2.5 | 2.4 | 2.4 | 2.3 |
| Avg. Stride Length [m] | 6.0 | 7.5 | 7.1 | 7.2 | 6.8 |



Report Created: Sat 9 March 2024 21:23 GMT+10

[] Ranking at each section and finish

-:--- No data available at this section

NA No data available



Page 9/11



Horse/Jockey Name Final Rank 9 Fastest Section Time (Section) Top Speed [km/h] (Section) Race State Shock And Awe 9 67.0 (800m) Finished



Toowoomba QLD Professional

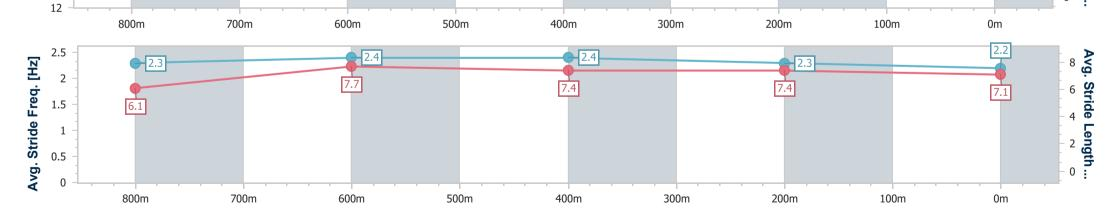
Race 2: HAPPY 50TH CHRIS DWYER BENCHMARK 70 Handicap - 1000m



09 March 2024 - 18:00

Track Rating: Good 4, Weather: Fine, Rail Position: +1m Entire

| | | | | | | Track teating. Good 4, Weather. Time, teat 1 contains. Time Entire |
|------------------------|--------------------------|--------------------------|--------------------------|--------------------------|--------------------------|--|
| Section | Overall | 800m | 600m | 400m | 200m | |
| Section Times | 1:01.99 [9] (0:14.57) | 0:47.42 [9] (0:11.01) | 0:36.41 [7] (0:11.48) | 0:24.93 [6] (0:12.11) | 0:12.82 [9] (0:12.82) | |
| Average Speed [km/h] | 50.1 | 66.1 | 63.6 | 60.5 | 56.1 | |
| Top Speed [km/h] | 65.4 | 67.0 | 65.1 | 62.6 | 58.8 | |
| Avg. Dist. to Rail [m] | 7.3 | 3.3 | 3.5 | 4.2 | 4.1 | |
| Avg. Stride Freq. [Hz] | 2.3 | 2.4 | 2.4 | 2.3 | 2.2 | |
| Avg. Stride Length [m] | 6.1 | 7.7 | 7.4 | 7.4 | 7.1 | |
| 3 3 50.1 6 9 9 9 9 9 | | | 66.1 | | | 60.5 60.5 60.5 60.5 60.5 60.5 |



Report Created: Sat 9 March 2024 21:23 GMT+10

[] Ranking at each section and finish

-:--- No data available at this section

NA No data available





Horse/Jockey Name King's Gold Final Rank 10 Fastest Section Time (Section) Top Speed [km/h] (Section) 65.7 (Overall) Race State Finished



Toowoomba QLD Professional

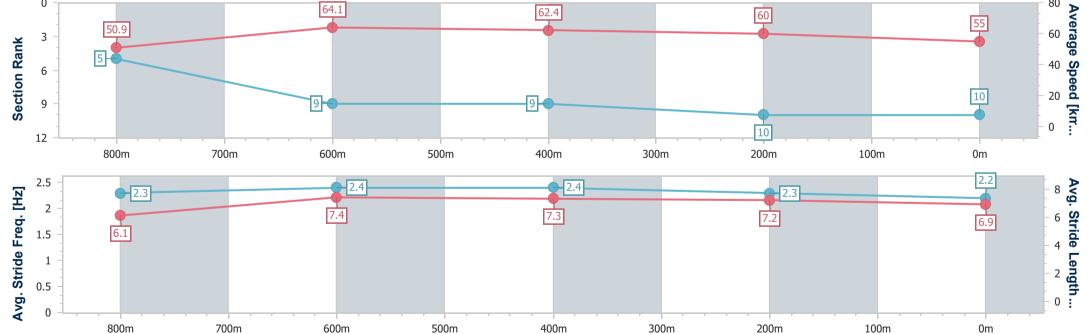
Race 2: HAPPY 50TH CHRIS DWYER BENCHMARK 70 Handicap - 1000m



09 March 2024 - 18:00

Track Rating: Good 4, Weather: Fine, Rail Position: +1m Entire

| Section | Overall | 800m | 600m | 400m | 200m | | | |
|------------------------|---------------------------|--------------------------|--------------------------|--------------------------|---------------------------|--|--|--|
| Section Times | 1:02.47 [10] (0:14.30) | 0:48.17 [5] (0:11.34) | 0:36.83 [9] (0:11.67) | 0:25.16 [9] (0:12.09) | 0:13.07 [10] (0:13.07) | | | |
| Average Speed [km/h] | 50.9 | 64.1 | 62.4 | 60.0 | 55.0 | | | |
| Top Speed [km/h] | 65.7 | 65.5 | 64.1 | 62.1 | 58.8 | | | |
| Avg. Dist. to Rail [m] | 4.4 | 2.9 | 2.6 | 1.6 | 1.7 | | | |
| Avg. Stride Freq. [Hz] | 2.3 | 2.4 | 2.4 | 2.3 | 2.2 | | | |
| Avg. Stride Length [m] | 6.1 | 7.4 | 7.3 | 7.2 | 6.9 | | | |
| 0 - | | | | | | | | |



Report Created: Sat 9 March 2024 21:23 GMT+10

[] Ranking at each section and finish

-:--- No data available at this section

NA No data available



Page 11/11