

## Race 3: LAND TRANSPORT QTIS Three-Year-Old Maiden Handicap - 1000m

09 March 2024 - 18:38



Track Rating: Good 4, Weather: Fine, Rail Position: +1m Entire

Section Field		5				Overall 1:00.16 (0:13.56)	800m 0:46.60 (0:11.06)	600m 0:35.54 (0:11.67)	400m 0:23.87 (0:11.66)	200m 0:12.21 (0:12.21)		Last 600m 0:35.54	
Rank	TAE	B Horse/Jockey	Barrier	Top Speed [km/h]	Fastest Section						Margin		Distance Travelled [m]
1	9	THAT'S AN EXTRA	9	67.1	0:11.06	1:00.16 [1]	0:46.60 [1]	0:35.54 [1]	0:23.87 [1]	0:12.21 [1]	1:00.16	0:35.54	
		Alisha Donald		Overall	800m	(0:13.56)	(0:11.06)	(0:11.67)	(0:11.66)	(0:12.21)			
2	5	NOMIKAI	5	66.2	0:11.27	1:00.71 [2]	0:46.43 [7]	0:35.16 [8]	0:23.41 [6]	0:11.72 [4]	3L	0:35.16	+6
		Emily Lang		800m	800m	(0:14.28)	(0:11.27)	(0:11.75)	(0:11.69)	(0:11.72)			
3	3	RHUVAAL	3	64.3	0:11.54	1:01.24 [3]	0:46.84 [9]	0:35.30 [10]	0:23.47 [10]	0:11.82 [6]	6L	0:35.30	+2
		Jasper Franklin		800m	800m	(0:14.40)	(0:11.54)	(0:11.83)	(0:11.65)	(0:11.82)			
4	4	DESERT GRIT	4	67.6	0:11.23	1:01.33 [4]	0:47.54 [2]	0:36.31 [3]	0:24.25 [4]	0:12.28 [5]	6.5L	0:36.31	+8
		Karl Zechner		800m	800m	(0:13.79)	(0:11.23)	(0:12.06)	(0:11.97)	(0:12.28)			
5	1	ALMOST EVEN	1	66.9	0:11.19	1:01.34 [5]	0:47.30 [5]	0:36.11 [4]	0:24.46 [3]	0:12.38 [3]	6.6L	0:36.11	-5
		Olivia Webb		Overall	800m	(0:14.04)	(0:11.19)	(0:11.65)	(0:12.08)	(0:12.38)			
6	6	SWITCH AND SLIDE	6	66.9	0:11.01	1:01.39 [6]	0:47.47 [3]	0:36.46 [2]	0:24.72 [2]	0:12.63 [2]	6.8L	0:36.46	-2
		Melea Castle		Overall	800m	(0:13.92)	(0:11.01)	(0:11.74)	(0:12.09)	(0:12.63)			
7	7	VITTHAL	7	66.5	0:11.24	1:01.70 [7]	0:47.68 [4]	0:36.44 [5]	0:24.44 [5]	0:12.26 [8]	8.6L	0:36.44	+7
		Nozi Tomizawa		800m	800m	(0:14.02)	(0:11.24)	(0:12.00)	(0:12.18)	(0:12.26)			
8	11	SOMBOR SHUFFLE	11	65.7	0:11.34	1:01.89 [8]	0:47.70 [6]	0:36.36 [7]	0:24.47 [7]	0:12.45 [7]	9.6L	0:36.36	-1
		Jason Taylor		Overall	800m	(0:14.19)	(0:11.34)	(0:11.89)	(0:12.02)	(0:12.45)			
9	15	THREDBO	15	65.7	0:11.32	1:01.91 [9]	0:47.45 [10]	0:36.13 [9]	0:24.36 [9]	0:12.24 [10]	9.7L	0:36.13	+3
		Luke Miller		Overall	800m	(0:14.46)	(0:11.32)	(0:11.77)	(0:12.12)	(0:12.24)			
10	12	POT POT BOOM	12	65.3	0:11.22	1:01.95 [10]	0:47.66 [8]	0:36.44 [6]	0:24.48 [8]	0:12.28 [9]	9.9L	0:36.44	+2
		Georgina Cartwright		800m	800m	(0:14.29)	(0:11.22)	(0:11.96)	(0:12.20)	(0:12.28)			

Scratched: Tetchy (#8), Northernontap (#2), Sunfyre (#13), Window Tapper (#10), Outta Beauty (#14)

Report Created: Sat 9 March 2024 21:25 GMT+10 (Note: Timing is based on position data)

[] Ranking at each section and finish .:-..- No data available at this section

NA No data available

SCN Saddle cloth number
DNF Did not finish
DNT Did not track





# Horse/Jockey Name That's An Extra Final Rank 1 Fastest Section Time (Section) Top Speed [km/h] (Section) Race State That's An Extra 67.1 (Overall) Finished



### Toowoomba QLD Professional

## Race 3: LAND TRANSPORT QTIS Three-Year-Old Maiden Handicap - 1000m



09 March 2024 - 18:38

Track Rating: Good 4, Weather: Fine, Rail Position: +1m Entire

Section	Overall	800m	600m	400m	200m								
Section Times	1:00.16 [1] (0:13.56)	0:46.60 [1] (0:11.06)	0:35.54 [1] (0:11.67)	0:23.87 [1] (0:11.66)	0:12.21 [1] (0:12.21)								
Average Speed [km/h]	53.1	65.4	61.8	61.9	59.0								
Top Speed [km/h]	67.1	66.5	63.9	62.8	61.7								
Avg. Dist. to Rail [m]	3.7	1.0	1.1	1.4	0.9								
Avg. Stride Freq. [Hz]	2.4	2.4	2.4	2.4	2.3								
Avg. Stride Length [m]	6.0	7.5	7.3	7.3	7.0								
0 1 1 53.1 800m	70	00m	65.4 600m	50	00m	61.8 400m	30	00m	61.9 200m	100m	1	0m	80 Average opeed   Kir
2.5 2.4 2.4 2.4 2.4 2.4 2.4 2.4 2.4 2.4 2.4			7.5			7.3			7.3			2.3	8 9 6 1 6 1 2 9 1 1 1 1 1 1 1 1 1 1 1 1 1 1 1 1 1

400m

300m

Report Created: Sat 9 March 2024 21:25 GMT+10

700m

600m

500m

[] Ranking at each section and finish

-:--- No data available at this section

800m

NA No data available



0m

Page 2/11

100m



Horse/Jockey Name	Nomikai
Final Rank	2
Fastest Section Time (Section)	0:11.27 (800m)
Top Speed [km/h] (Section)	66.2 (800m)
Race State	Finished



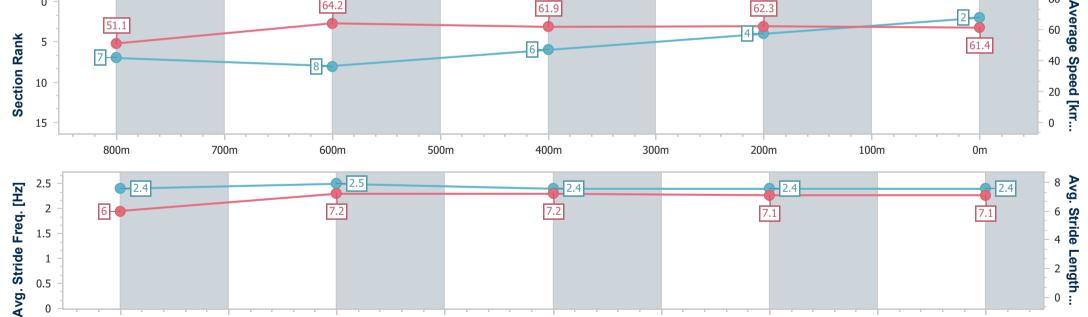
#### Race 3: LAND TRANSPORT QTIS Three-Year-Old Maiden Handicap - 1000m



09 March 2024 - 18:38

Track Rating: Good 4, Weather: Fine, Rail Position: +1m Entire

Section	Overall	800m	600m	400m	200m				
Section Times	1:00.71 [2] (0:14.28)	0:46.43 [7] (0:11.27)	0:35.16 [8] (0:11.75)	0:23.41 [6] (0:11.69)	0:11.72 [4] (0:11.72)				
Average Speed [km/h]	51.1	64.2	61.9	62.3	61.4				
Top Speed [km/h]	66.2	66.2	64.0	63.2	63.4				
Avg. Dist. to Rail [m]	8.1	1.9	2.0	3.3	4.8				
Avg. Stride Freq. [Hz]	2.4	2.5	2.4	2.4	2.4				
Avg. Stride Length [m]	6.0	7.2	7.2	7.1	7.1				



400m

300m

200m

Report Created: Sat 9 March 2024 21:25 GMT+10

700m

600m

500m

Ranking at each section and finish []

No data available at this section -:----

800m

No data available NA

0



0m



Horse/Jockey Name	Rhuvaal
Final Rank	3
Fastest Section Time (Section)	0:11.54 (800m)
Top Speed [km/h] (Section)	64.3 (800m)
Race State	Finished



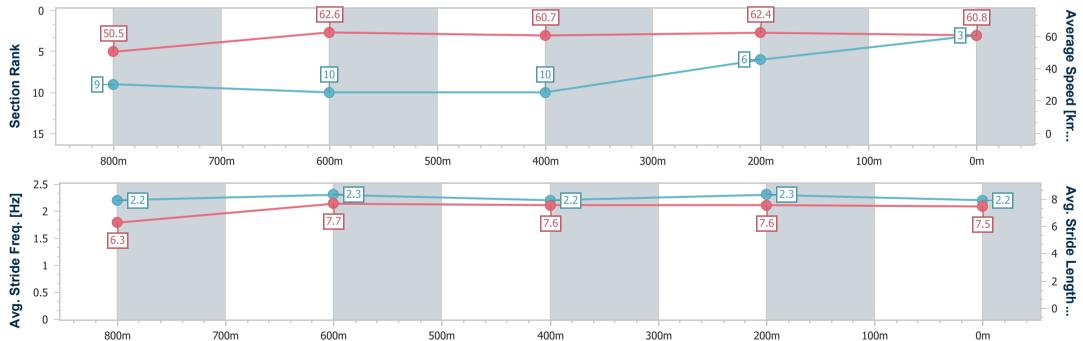
## Race 3: LAND TRANSPORT QTIS Three-Year-Old Maiden Handicap - 1000m



09 March 2024 - 18:38

Track Rating: Good 4, Weather: Fine, Rail Position: +1m Entire

0 "	0 "	000	000	400	200				
Section	Overall	800m	600m	400m	200m				
Section Times	1:01.24 [3] (0:14.40)	0:46.84 [9] (0:11.54)	0:35.30 [10] (0:11.83)	0:23.47 [10] (0:11.65)	0:11.82 [6] (0:11.82)				
Average Speed [km/h]	50.5	62.6	60.7	62.4	60.8				
Top Speed [km/h]	63.2	64.3	62.2	63.0	61.8				
Avg. Dist. to Rail [m]	5.4	1.6	0.4	2.2	4.8				
Avg. Stride Freq. [Hz]	2.2	2.3	2.2	2.3	2.2				
Avg. Stride Length [m]	6.3	7.7	7.6	7.6	7.5				
0 -			60.6				60.4		



Report Created: Sat 9 March 2024 21:25 GMT+10

[] Ranking at each section and finish

-:--- No data available at this section

NA No data available



Page 4/11



## Horse/Jockey Name Desert Grit Final Rank 4 Fastest Section Time (Section) Top Speed [km/h] (Section) Race State Desert Grit 67.6 (800m) Finished



#### Toowoomba QLD Professional

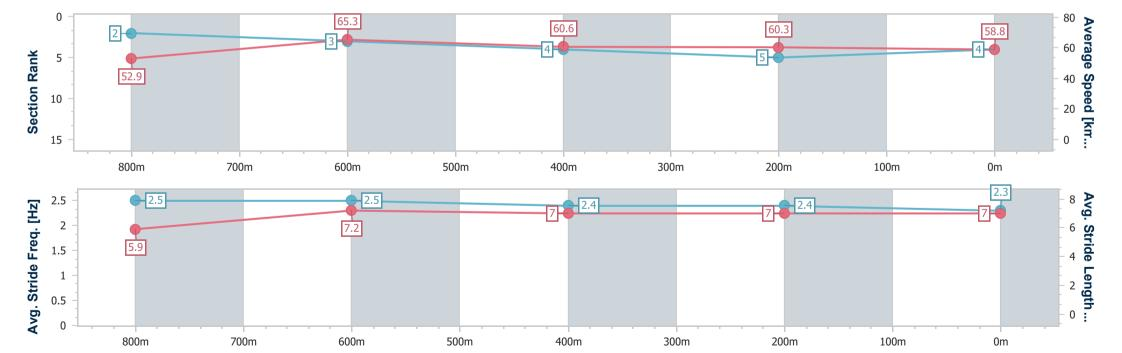
## Race 3: LAND TRANSPORT QTIS Three-Year-Old Maiden Handicap - 1000m



09 March 2024 - 18:38

Track Rating: Good 4, Weather: Fine, Rail Position: +1m Entire

Continu	Overell	900m	600	400m	200
Section	Overall	800m	600m	400m	200m
Section Times	1:01.33 [4] (0:13.79)	0:47.54 [2] (0:11.23)	0:36.31 [3] (0:12.06)	0:24.25 [4] (0:11.97)	0:12.28 [5] (0:12.28)
Average Speed [km/h]	52.9	65.3	60.6	60.3	58.8
Top Speed [km/h]	67.5	67.6	65.6	61.5	60.5
Avg. Dist. to Rail [m]	7.6	4.4	2.7	1.4	3.2
Avg. Stride Freq. [Hz]	2.5	2.5	2.4	2.4	2.3
Avg. Stride Length [m]	5.9	7.2	7.0	7.0	7.0



Report Created: Sat 9 March 2024 21:25 GMT+10

[] Ranking at each section and finish

-:--- No data available at this section

NA No data available





## Horse/Jockey Name Final Rank 5 Fastest Section Time (Section) Top Speed [km/h] (Section) Race State Almost Even 5 0:11.19 (800m) Finished



#### Toowoomba QLD Professional

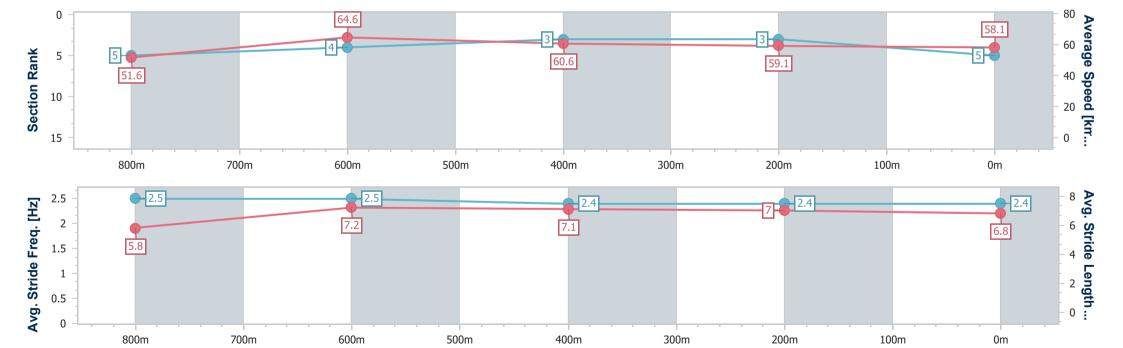
## Race 3: LAND TRANSPORT QTIS Three-Year-Old Maiden Handicap - 1000m



09 March 2024 - 18:38

Track Rating: Good 4, Weather: Fine, Rail Position: +1m Entire

Section	Overall	800m	600m	400m	200m
Section Times	1:01.34 [5] (0:14.04)	0:47.30 [5] (0:11.19)	0:36.11 [4] (0:11.65)	0:24.46 [3] (0:12.08)	0:12.38 [3] (0:12.38)
Average Speed [km/h]	51.6	64.6	60.6	59.1	58.1
Top Speed [km/h]	66.9	66.4	63.5	60.6	58.9
Avg. Dist. to Rail [m]	6.1	0.8	3.4	1.8	1.1
Avg. Stride Freq. [Hz]	2.5	2.5	2.4	2.4	2.4
Avg. Stride Length [m]	5.8	7.2	7.1	7.0	6.8



Report Created: Sat 9 March 2024 21:25 GMT+10

[] Ranking at each section and finish

-:--- No data available at this section

NA No data available



Page 6/11



# Horse/Jockey Name Switch And Slide Final Rank 6 Fastest Section Time (Section) Top Speed [km/h] (Section) Race State Switch And Slide 6 9 (Overall) Finished



#### Toowoomba QLD Professional

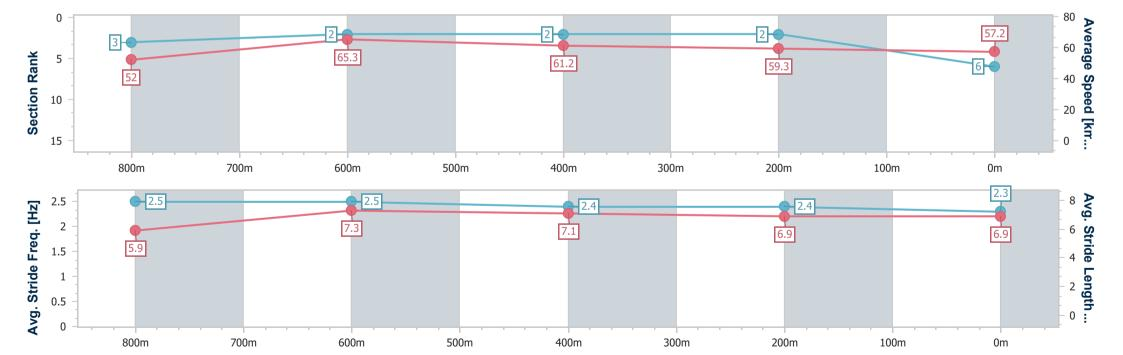
## Race 3: LAND TRANSPORT QTIS Three-Year-Old Maiden Handicap - 1000m



09 March 2024 - 18:38

Track Rating: Good 4, Weather: Fine, Rail Position: +1m Entire

Section	Overall	800m	600m	400m	200m
Section Times	1:01.39 [6] (0:13.92)	0:47.47 [3] (0:11.01)	0:36.46 [2] (0:11.74)	0:24.72 [2] (0:12.09)	0:12.63 [2] (0:12.63)
Average Speed [km/h]	52.0	65.3	61.2	59.3	57.2
Top Speed [km/h]	66.9	66.8	64.5	60.6	58.4
Avg. Dist. to Rail [m]	3.3	0.5	0.5	0.9	0.5
Avg. Stride Freq. [Hz]	2.5	2.5	2.4	2.4	2.3
Avg. Stride Length [m]	5.9	7.3	7.1	6.9	6.9



Report Created: Sat 9 March 2024 21:25 GMT+10

[] Ranking at each section and finish

-:--- No data available at this section

NA No data available



Page 7/11



Horse/Jockey Name	Vitthal
Final Rank	7
Fastest Section Time (Section)	0:11.24 (800m)
Top Speed [km/h] (Section)	66.5 (800m)
Race State	Finished



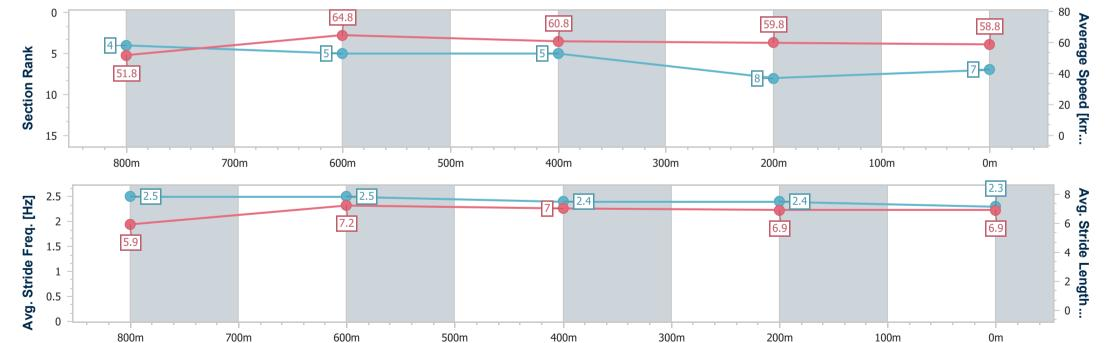
## Race 3: LAND TRANSPORT QTIS Three-Year-Old Maiden Handicap - 1000m



09 March 2024 - 18:38

Track Rating: Good 4, Weather: Fine, Rail Position: +1m Entire

Section	Overall	800m	600m	400m	200m
Section Times	1:01.70 [7] (0:14.02)	0:47.68 [4] (0:11.24)	0:36.44 [5] (0:12.00)	0:24.44 [5] (0:12.18)	0:12.26 [8] (0:12.26)
Average Speed [km/h]	51.8	64.8	60.8	59.8	58.8
Top Speed [km/h]	64.7	66.5	62.7	60.4	60.4
Avg. Dist. to Rail [m]	4.9	2.7	3.1	2.5	3.5
Avg. Stride Freq. [Hz]	2.5	2.5	2.4	2.4	2.3
Avg. Stride Length [m]	5.9	7.2	7.0	6.9	6.9



Report Created: Sat 9 March 2024 21:25 GMT+10

[] Ranking at each section and finish

-:--- No data available at this section

NA No data available



Page 8/11



Horse/Jockey Name	Sombor Shuffle
Final Rank	8
Fastest Section Time (Section)	0:11.34 (800m)
Top Speed [km/h] (Section)	65.7 (Overall)
Race State	Finished



## Race 3: LAND TRANSPORT QTIS Three-Year-Old Maiden Handicap - 1000m



09 March 2024 - 18:38

Track Rating: Good 4, Weather: Fine, Rail Position: +1m Entire

<b>.</b>												
Section	Overall	800m	600m	400m	200m							
Section Times	1:01.89 [8] (0:14.19)	0:47.70 [6] (0:11.34)	0:36.36 [7] (0:11.89)	0:24.47 [7] (0:12.02)	0:12.45 [7] (0:12.45)							
Average Speed [km/h]	50.8	63.9	60.7	59.7	57.7							
Top Speed [km/h]	65.7	65.6	62.4	60.9	59.7							
Avg. Dist. to Rail [m]	3.1	8.0	0.5	0.4	0.5							
Avg. Stride Freq. [Hz]	2.4	2.5	2.4	2.4	2.4							
Avg. Stride Length [m]	5.9	7.1	6.9	6.8	6.7							
5 - 50.8 10 - 15 - 800m	70	00m	63.9 7	5/	00m	60.7 7	300m	7	9.7 00m	100m	57.7 0m	- 40 G
2.5 - 2.4 2 - 1.5 - 5.9 1 - 0.5 - 0			7.1			6.9	33011		2.4		6.7	8 Avg. orride rengm

400m

300m

200m

Report Created: Sat 9 March 2024 21:25 GMT+10

700m

600m

500m

[] Ranking at each section and finish

-:--- No data available at this section

800m

NA No data available



0m



# Horse/Jockey Name Final Rank 9 Fastest Section Time (Section) Top Speed [km/h] (Section) Race State Thredbo 0:11.32 (800m) 65.7 (Overall) Finished



#### Toowoomba QLD Professional

## Race 3: LAND TRANSPORT QTIS Three-Year-Old Maiden Handicap - 1000m



09 March 2024 - 18:38

Track Rating: Good 4, Weather: Fine, Rail Position: +1m Entire

04	0	000	000	400	000							
Section	Overall	800m	600m	400m	200m							
Section Times	1:01.91 [9] (0:14.46)	0:47.45 [10] (0:11.32)	0:36.13 [9] (0:11.77)	0:24.36 [9] (0:12.12)	0:12.24 [10] (0:12.24)							
Average Speed [km/h]	50.4	64.0	61.7	59.0	58.9							
Top Speed [km/h]	65.7	65.4	63.9	60.5	59.8							
Avg. Dist. to Rail [m]	8.8	2.3	1.2	1.1	1.2							
Avg. Stride Freq. [Hz]	2.2	2.3	2.3	2.3	2.3							
Avg. Stride Length [m]	6.4	7.8	7.5	7.2	7.1							
5 50.4 5 10 10 15 800m		00m	9 600m		00m	61.7 9	200	00m	59 10 200m	100m	9 0m	60 age of Ring
2.5 2 2 6.4 6.4			7.8			7.5	30		2.3		7.1	8 6 4 Length

400m

300m

200m

Report Created: Sat 9 March 2024 21:25 GMT+10

700m

600m

500m

[] Ranking at each section and finish

-:--- No data available at this section

800m

NA No data available



0m



Horse/Jockey Name	Pot Pot Boom
Final Rank	10
Fastest Section Time (Section)	0:11.22 (800m)
Top Speed [km/h] (Section)	65.3 (800m)
Race State	Finished



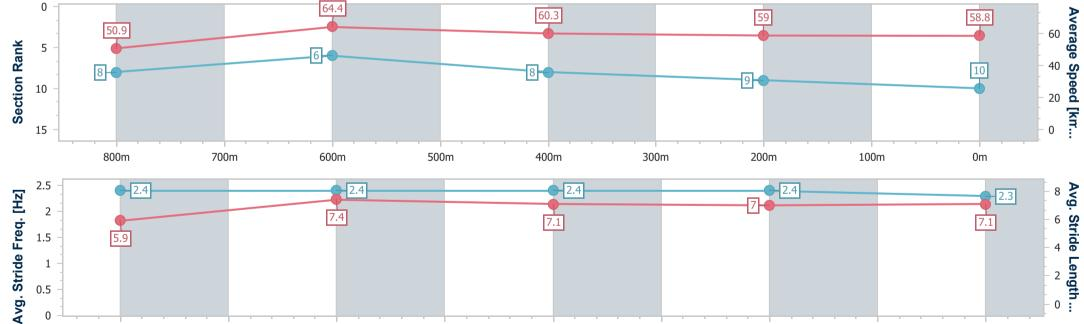
## Race 3: LAND TRANSPORT QTIS Three-Year-Old Maiden Handicap - 1000m



09 March 2024 - 18:38

Track Rating: Good 4, Weather: Fine, Rail Position: +1m Entire

Section	Overall	800m	600m	400m	200m
Section Times	1:01.95 [10] (0:14.29)	0:47.66 [8] (0:11.22)	0:36.44 [6] (0:11.96)	0:24.48 [8] (0:12.20)	0:12.28 [9] (0:12.28)
Average Speed [km/h]	50.9	64.4	60.3	59.0	58.8
Top Speed [km/h]	64.6	65.3	62.6	60.7	60.1
Avg. Dist. to Rail [m]	4.9	1.4	0.7	0.6	1.1
Avg. Stride Freq. [Hz]	2.4	2.4	2.4	2.4	2.3
Avg. Stride Length [m]	5.9	7.4	7.1	7.0	7.1
0			C4.4		



400m

300m

200m

Report Created: Sat 9 March 2024 21:25 GMT+10

700m

600m

500m

[] Ranking at each section and finish

-:--- No data available at this section

800m

NA No data available



0m