

Race 2: BECOME A MEMBER MTC Maiden Handicap - 1100m

11 March 2024 - 12:27



Track Rating: Soft 7, Weather: Overcast, Rail Position: True

Section Field		5				Overall 1:05.44 (0:07.49)	1000m 0:57.95 (0:11.03)	800m 0:46.92 (0:11.16)	600m 0:35.76 (0:11.78)	400m 0:23.98 (0:11.77)	200m 0:12.21 (0:12.21)		Last 600m 0:00.00	
Rank	TAE	B Horse/Jockey	Barrier	Top Speed [km/h]	Fastest Section						Margin	Margin		Distance Travelled [m]
1	4	DIVINE SIENNA	4	67.1	0:07.49	1:05.44 [1]	0:57.95 [2]	0:46.90 [2]	0:35.71 [2]	0:23.98 [1]	0:12.21 [1]	1:05.44	0:35.71	
		Chris Whiteley		1000m	Overall	(0:07.49)	(0:11.05)	(0:11.19)	(0:11.73)	(0:11.77)	(0:12.21)			
2	13	ONLY ONE LOOK	13	65.8	0:07.67	1:05.51 [2]	0:57.84 [8]	0:46.66 [5]	0:35.40 [5]	0:23.58 [5]	0:12.02 [3]	0.42L	0:35.40	-2
		Nathan Thomas		1000m	Overall	(0:07.67)	(0:11.18)	(0:11.26)	(0:11.82)	(0:11.56)	(0:12.02)			
3	12	KAISA	12	67.1	0:08.55	1:05.80 [3]	0:57.25 [13]	0:46.00 [12]	0:34.76 [11]	0:23.37 [8]	0:11.94 [5]	2.17L	0:34.76	-4
		Scott Sheargold		1000m	Overall	(0:08.55)	(0:11.25)	(0:11.24)	(0:11.39)	(0:11.43)	(0:11.94)			
4	6	NAHEIGHTKAY	6	65.5	0:07.93	1:05.85 [4]	0:57.92 [11]	0:46.28 [11]	0:34.66 [12]	0:22.89 [12]	0:11.61 [10]	2.44L	0:34.66	+2
		Georgina Cartwright		400m	Overall	(0:07.93)	(0:11.64)	(0:11.62)	(0:11.77)	(0:11.28)	(0:11.61)			
5	15	SNUGGLE BANG YAHOO	15	65.5	0:07.57	1:06.14 [5]	0:58.57 [5]	0:47.13 [6]	0:35.67 [7]	0:23.84 [7]	0:12.15 [7]	4.14L	0:35.67	+0
		Brooke Johnson		1000m	Overall	(0:07.57)	(0:11.44)	(0:11.46)	(0:11.83)	(0:11.69)	(0:12.15)			
6	9	GOGGLEBOX	9	66.2	0:07.91	1:06.15 [6]	0:58.24 [10]	0:47.12 [7]	0:35.84 [6]	0:23.95 [6]	0:12.16 [8]	4.19L	0:35.84	-4
		Tasha Chambers		1000m	Overall	(0:07.91)	(0:11.12)	(0:11.28)	(0:11.89)	(0:11.79)	(0:12.16)			
7	8	EYES ARE LION	8	Data was no	t able to be	-(,	-:	-(,	-(,	-:	-:	4.87L	-:	
		Corey Bayliss		tracked for	this horse									
8	1	BARRY'S GALAH	1	66.2	0:07.51	1:06.37 [8]	0:58.86 [4]	0:47.75 [3]	0:36.51 [3]	0:24.67 [3]	0:12.69 [4]	5.48L	0:36.51	+0
		Chris McIver		1000m	Overall	(0:07.51)	(0:11.11)	(0:11.24)	(0:11.84)	(0:11.98)	(0:12.69)			
9	7	RUBY LAGO	7	66.4	0:07.51	1:06.41 [9]	0:58.90 [3]	0:47.75 [4]	0:36.50 [4]	0:24.52 [4]	0:12.53 [6]	5.71L	0:36.50	-7
		Colin Lennon		1000m	Overall	(0:07.51)	(0:11.15)	(0:11.25)	(0:11.98)	(0:11.99)	(0:12.53)			
10	11	MY LITTLE VIKING	11	65.2	0:07.86	1:06.55 [10]	0:58.69 [9]	0:47.18 [9]	0:35.59 [10]	0:23.62 [11]	0:12.05 [11]	6.54L	0:35.59	-1
		Adrian Layt		1000m	Overall	(0:07.86)	(0:11.51)	(0:11.59)	(0:11.97)	(0:11.57)	(0:12.05)			

Scratched: Fairybower Flyer (#18), Grovers Prediction (#10), Lord Vader (#16), Tour De Field (#3), Tsunami Force (#17)

Report Created: Mon 11 March 2024 13:52 GMT+1 (Note: Timing is based on position data)

- [] Ranking at each section and finish
- -:--.- No data available at this section
- NA No data available

- SCN Saddle cloth number DNF Did not finish
- **DNT** Did not track



Page 1/15



Race 2: BECOME A MEMBER MTC Maiden Handicap - 1100m

11 March 2024 - 12:27



Track Rating: Soft 7, Weather: Overcast, Rail Position: True

Sectio Field		5				Overall 1:05.44 (0:07.49)	1000m 0:57.95 (0:11.03)	800m 0:46.92 (0:11.16)	600m 0:35.76 (0:11.78)	400m 0:23.98 (0:11.77)	200m 0:12.21 (0:12.21)		Last 600m 0:00.00	
Rank	TAB	B Horse/Jockey	Barrier	Top Speed [km/h]	Fastest Section							Margin		Distance Travelled [m]
11	5	SALEM	5	67.3	0:07.58	1:06.61 [11]	0:59.03 [6]	0:48.09 [1]	0:36.93 [1]	0:25.14 [2]	0:13.15 [2]	6.88L	0:36.93	-3
		Warwick Satherley		1000m	Overall	(0:07.58)	(0:10.94)	(0:11.16)	(0:11.79)	(0:11.99)	(0:13.15)			
12	2	SMOKIN' RUBI	2	64.8	0:07.66	1:06.63 [12]	0:58.97 [7]	0:47.47 [8]	0:35.88 [8]	0:24.03 [10]	0:12.02 [12]	7.01L	0:35.88	+0
		Gabrielle Semmens		1000m	Overall	(0:07.66)	(0:11.50)	(0:11.59)	(0:11.85)	(0:12.01)	(0:12.02)			
13	14	FRESH START	14	66.3	0:08.13	1:06.71 [13]	0:58.58 [12]	0:47.18 [10]	0:35.90 [9]	0:24.27 [9]	0:12.54 [9]	7.5L	0:35.90	-7
		Nicole Seymour		1000m	Overall	(0:08.13)	(0:11.40)	(0:11.28)	(0:11.63)	(0:11.73)	(0:12.54)			

Scratched: Fairybower Flyer (#18), Grovers Prediction (#10), Lord Vader (#16), Tour De Field (#3), Tsunami Force (#17)

Report Created: Mon 11 March 2024 13:52 GMT+1 (Note: Timing is based on position data)

[] Ranking at each section and finish

-:--- No data available at this section

NA No data available

SCNSaddle cloth numberDNFDid not finish

DNT Did not track



Page 2/15

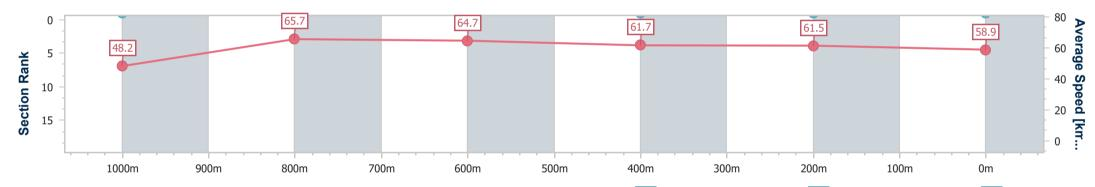
Horse/Jockey Name	Divine Sienna
Final Rank	1
Fastest Section Time (Section)	0:07.49 (Overall)
Top Speed [km/h] (Section)	67.1 (1000m)
Race State	Finished

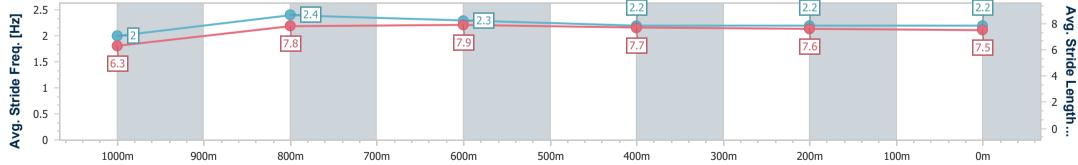




11 March 2024 - 12:27 Track Rating: Soft 7, Weather: Overcast, Rail Position: True

Section	Overall	1000m	800m	600m	400m	200m				
Section Times	1:05.44 [1] (0:07.49)	0:57.95 [2] (0:11.05)	0:46.90 [2] (0:11.19)	0:35.71 [2] (0:11.73)	0:23.98 [1] (0:11.77)	0:12.21 [1] (0:12.21)				
Average Speed [km/h]	48.2	65.7	64.7	61.7	61.5	58.9				
Top Speed [km/h]	62.0	67.1	66.4	63.1	62.1	61.2				
Avg. Dist. to Rail [m]	6.1	2.9	1.7	1.1	1.9	2.7				
Avg. Stride Freq. [Hz]	2.0	2.4	2.3	2.2	2.2	2.2				
Avg. Stride Length [m]	6.3	7.8	7.9	7.7	7.6	7.5				





Report Created: Mon 11 March 2024 13:52 GMT+10

[] Ranking at each section and finish

-:--- No data available at this section

NA No data available



Page 3/15

Horse/Jockey Name	Only One Look	
Final Rank	2	0
Fastest Section Time (Section)	0:07.67 (Overall)	U
Top Speed [km/h] (Section)	65.8 (1000m)	
Race State	Finished	

Race 2: BECOME A MEMBER MTC Maiden Handicap - 1100m



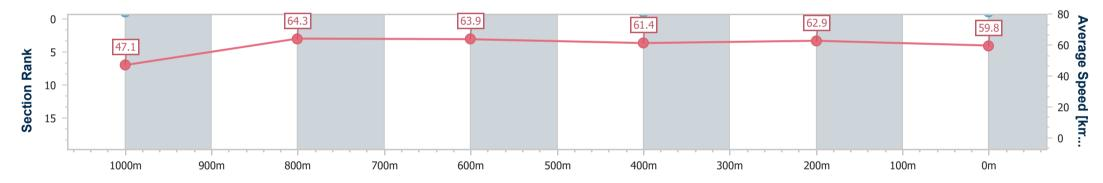
Page 4/15

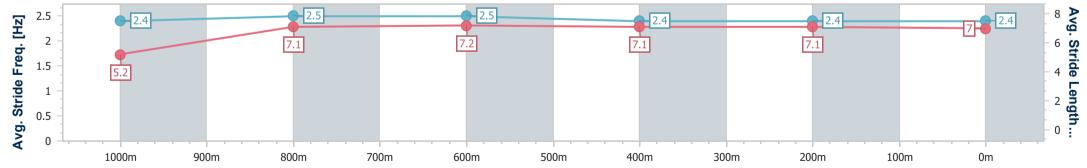
TRIPLESDATA

11 March 2024 - 12:27 Track Rating: Soft 7, Weather: Overcast, Rail Position: True

data processed by

Section	Overall	1000m	800m	600m	400m	200m				
Section Times	1:05.51 [2] (0:07.67)	0:57.84 [8] (0:11.18)	0:46.66 [5] (0:11.26)	0:35.40 [5] (0:11.82)	0:23.58 [5] (0:11.56)	0:12.02 [3] (0:12.02)				
Average Speed [km/h]	47.1	64.3	63.9	61.4	62.9	59.8				
Top Speed [km/h]	61.4	65.8	65.1	64.1	65.6	63.4				
Avg. Dist. to Rail [m]	2.3	0.5	0.5	1.3	3.7	5.4				
Avg. Stride Freq. [Hz]	2.4	2.5	2.5	2.4	2.4	2.4				
Avg. Stride Length [m]	5.2	7.1	7.2	7.1	7.1	7.0				





Report Created: Mon 11 March 2024 13:52 GMT+10

[] Ranking at each section and finish

-:--- No data available at this section

NA No data available

<u> </u>

Horse/Jockey Name	Kaisa
Final Rank	3
Fastest Section Time (Section)	0:08.55 (Overall)
Top Speed [km/h] (Section)	67.1 (1000m)
Race State	Finished

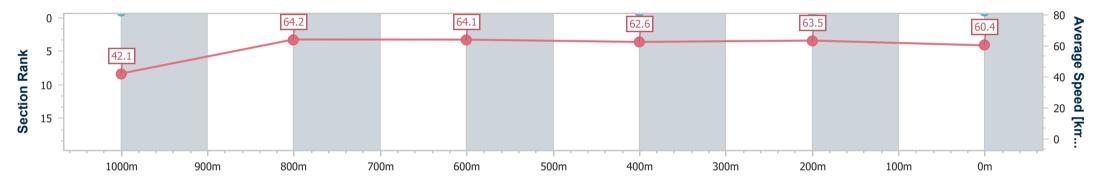
Race 2: BECOME A MEMBER MTC Maiden Handicap - 1100m

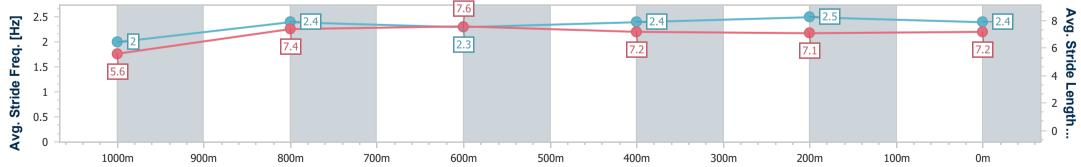


11 March 2024 - 12:27 Track Rating: Soft 7, Weather: Overcast, Rail Position: True

Section	Overall	1000m	800m	600m	400m	200m			
Section Times	1:05.80 [3] (0:08.55)	0:57.25 [13] (0:11.25)	0:46.00 [12] (0:11.24)	0:34.76 [11] (0:11.39)	0:23.37 [8] (0:11.43)	0:11.94 [5] (0:11.94)			
Average Speed [km/h]	42.1	64.2	64.1	62.6	63.5	60.4			
Top Speed [km/h]	59.9	67.1	66.6	63.5	64.3	64.0			
Avg. Dist. to Rail [m]	8.2	1.2	0.3	0.9	4.0	5.1			
Avg. Stride Freq. [Hz]	2.0	2.4	2.3	2.4	2.5	2.4			
Avg. Stride Length [m]	5.6	7.4	7.6	7.2	7.1	7.2			

RACING





Report Created: Mon 11 March 2024 13:52 GMT+10

[] Ranking at each section and finish

-:--- No data available at this section

NA No data available



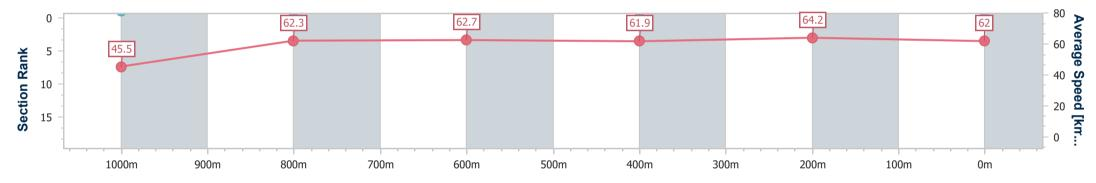
Page 5/15

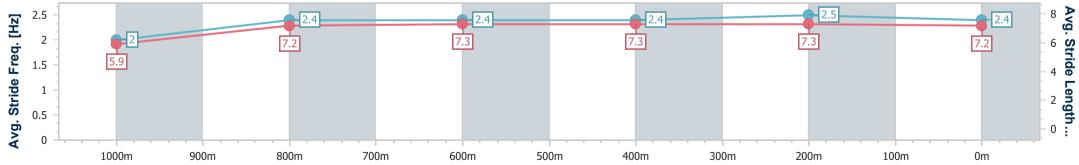
Horse/Jockey Name	Naheightkay	
Final Rank	4	0
Fastest Section Time (Section)	0:07.93 (Overall)	
Top Speed [km/h] (Section)	65.5 (400m)	
Race State	Finished	



11 March 2024 - 12:27 Track Rating: Soft 7, Weather: Overcast, Rail Position: True

Section	Overall	1000m	800m	600m	400m	200m				
Section Times	1:05.85 [4] (0:07.93)	0:57.92 [11] (0:11.64)	0:46.28 [11] (0:11.62)	0:34.66 [12] (0:11.77)	0:22.89 [12] (0:11.28)	0:11.61 [10] (0:11.61)				
Average Speed [km/h]	45.5	62.3	62.7	61.9	64.2	62.0				
Top Speed [km/h]	58.2	64.7	65.0	63.2	65.5	64.6				
Avg. Dist. to Rail [m]	10.5	2.2	2.7	1.8	3.2	7.4				
Avg. Stride Freq. [Hz]	2.0	2.4	2.4	2.4	2.5	2.4				
Avg. Stride Length [m]	5.9	7.2	7.3	7.3	7.3	7.2				





Report Created: Mon 11 March 2024 13:52 GMT+10

[] Ranking at each section and finish

-:--- No data available at this section

NA No data available



Page 6/15

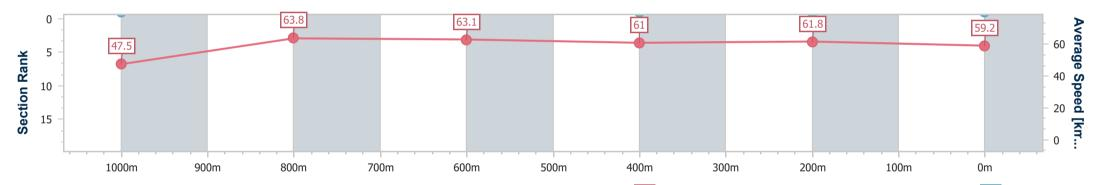
Horse/Jockey Name	Snuggle Bang Yahoo	
Final Rank	5	0
Fastest Section Time (Section)	0:07.57 (Overall)	
Top Speed [km/h] (Section)	65.5 (1000m)	
Race State	Finished	

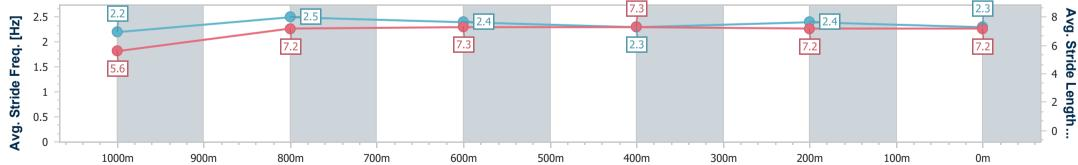




11 March 2024 - 12:27 Track Rating: Soft 7, Weather: Overcast, Rail Position: True

Section	Overall	1000m	800m	600m	400m	200m				
Section Times	1:06.14 [5] (0:07.57)	0:58.57 [5] (0:11.44)	0:47.13 [6] (0:11.46)	0:35.67 [7] (0:11.83)	0:23.84 [7] (0:11.69)	0:12.15 [7] (0:12.15)				
Average Speed [km/h]	47.5	63.8	63.1	61.0	61.8	59.2				
Top Speed [km/h]	60.2	65.5	64.6	63.1	63.2	61.9				
Avg. Dist. to Rail [m]	9.2	4.7	1.1	0.6	2.9	5.8				
Avg. Stride Freq. [Hz]	2.2	2.5	2.4	2.3	2.4	2.3				
Avg. Stride Length [m]	5.6	7.2	7.3	7.3	7.2	7.2				





Report Created: Mon 11 March 2024 13:52 GMT+10

[] Ranking at each section and finish

-:--- No data available at this section

NA No data available



Page 7/15

	Horse/Jockey Name	Gogglebox					
5	Final Rank	6					
	Fastest Section Time (Section)	0:07.91 (Overall)					
	Top Speed [km/h] (Section)	66.2 (1000m)					
	Race State	Finished					

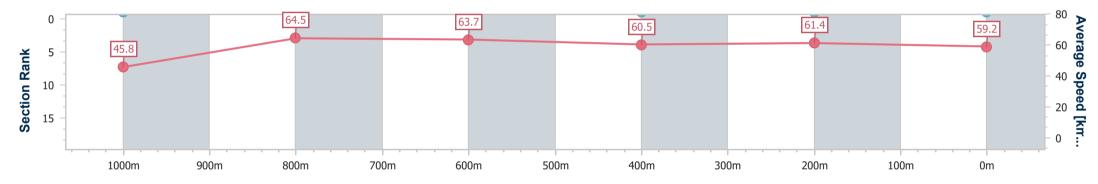


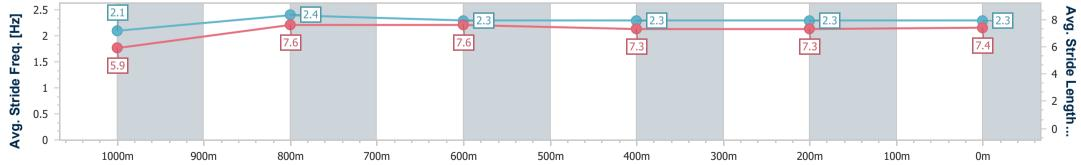


11 March 2024 - 12:27 Track Rating: Soft 7, Weather: Overcast, Rail Position: True

Section	Overall	1000m	800m	600m	400m	200m				
Section Times	1:06.15 [6] (0:07.91)	0:58.24 [10] (0:11.12)	0:47.12 [7] (0:11.28)	0:35.84 [6] (0:11.89)	0:23.95 [6] (0:11.79)	0:12.16 [8] (0:12.16)				
Average Speed [km/h]	45.8	64.5	63.7	60.5	61.4	59.2				
Top Speed [km/h]	61.8	66.2	65.6	62.4	62.7	62.0				
Avg. Dist. to Rail [m]	4.4	0.4	0.4	0.8	3.1	4.0				
Avg. Stride Freq. [Hz]	2.1	2.4	2.3	2.3	2.3	2.3				
Avg. Stride Length [m]	5.9	7.6	7.6	7.3	7.3	7.4				

RACING





Report Created: Mon 11 March 2024 13:52 GMT+10

[] Ranking at each section and finish

-:--- No data available at this section

NA No data available



Page 8/15

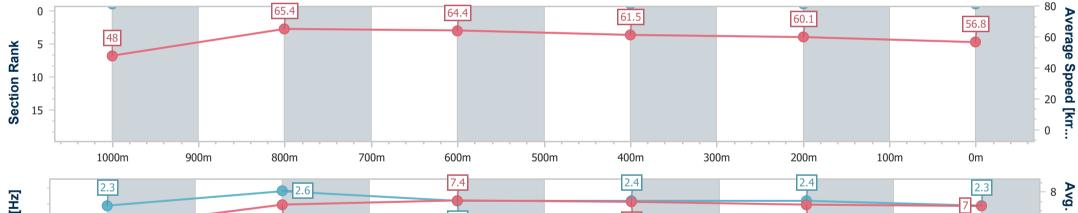
	Horse/Jockey Name	Barry's Galah
	Final Rank	8
	Fastest Section Time (Section)	0:07.51 (Overall)
	Top Speed [km/h] (Section)	66.2 (1000m)
	Race State	Finished

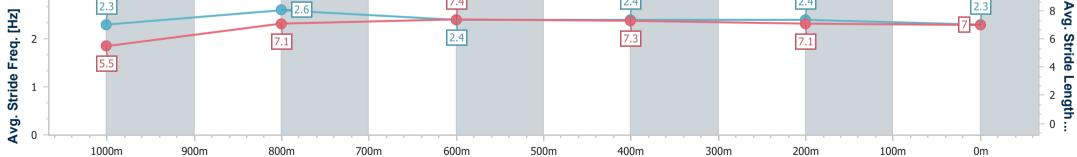
Race 2: BECOME A MEMBER MTC Maiden Handicap - 1100m



11 March 2024 - 12:27 Track Rating: Soft 7, Weather: Overcast, Rail Position: True

Section	Overall	1000m	800m	600m	400m	200m			
Section Times	1:06.37 [8] (0:07.51)	0:58.86 [4] (0:11.11)	0:47.75 [3] (0:11.24)	0:36.51 [3] (0:11.84)	0:24.67 [3] (0:11.98)	0:12.69 [4] (0:12.69)			
Average Speed [km/h]	48.0	65.4	64.4	61.5	60.1	56.8			
Top Speed [km/h]	62.9	66.2	65.7	62.0	60.9	59.5			
Avg. Dist. to Rail [m]	7.5	2.8	1.5	1.3	1.6	3.4			
Avg. Stride Freq. [Hz]	2.3	2.6	2.4	2.4	2.4	2.3			
Avg. Stride Length [m]	5.5	7.1	7.4	7.3	7.1	7.0			





Report Created: Mon 11 March 2024 13:52 GMT+10

[] Ranking at each section and finish

-:--- No data available at this section

NA No data available



Page 9/15

Horse/Jockey Name
Final Rank
Fastest Section Time (
Top Speed [km/h] (Sec
Race State

orse/Jockey Name	Ruby Lago
nal Rank	9
stest Section Time (Section)	0:07.51 (Overall)
p Speed [km/h] (Section)	66.4 (1000m)
ice State	Finished

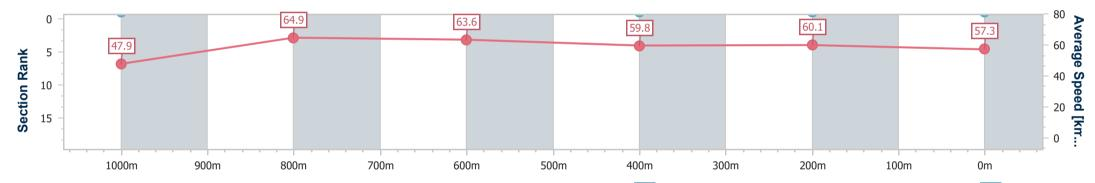
Race 2: BECOME A MEMBER MTC Maiden Handicap - 1100m

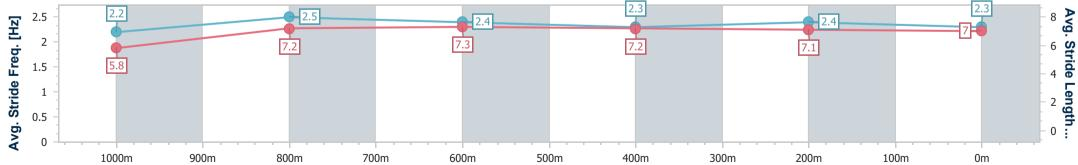


11 March 2024 - 12:27 Track Rating: Soft 7, Weather: Overcast, Rail Position: True

Section	Overall	1000m	800m	600m	400m	200m			
Section Times	1:06.41 [9] (0:07.51)	0:58.90 [3] (0:11.15)	0:47.75 [4] (0:11.25)	0:36.50 [4] (0:11.98)	0:24.52 [4] (0:11.99)	0:12.53 [6] (0:12.53)			
Average Speed [km/h]	47.9	64.9	63.6	59.8	60.1	57.3			
Top Speed [km/h]	61.2	66.4	65.3	60.9	61.4	60.5			
Avg. Dist. to Rail [m]	1.6	1.0	0.8	0.7	0.9	1.4			
Avg. Stride Freq. [Hz]	2.2	2.5	2.4	2.3	2.4	2.3			
Avg. Stride Length [m]	5.8	7.2	7.3	7.2	7.1	7.0			

RACING





Report Created: Mon 11 March 2024 13:52 GMT+10

[] Ranking at each section and finish

-:--- No data available at this section

NA No data available



Page 10/15

	Horse/Jockey Name	My Little Viking		
	Final Rank	10		Ν
	Fastest Section Time (Section)	0:07.86 (Overall)	Race 2: BECC)ME
	Top Speed [km/h] (Section)	65.2 (1000m)	RACING GUEENSLAND	
	Race State	Finished	Track Rating	g: S

Race 2: BECOME A MEMBER MTC Maiden Handicap - 1100m 11 March 2024 - 12:27



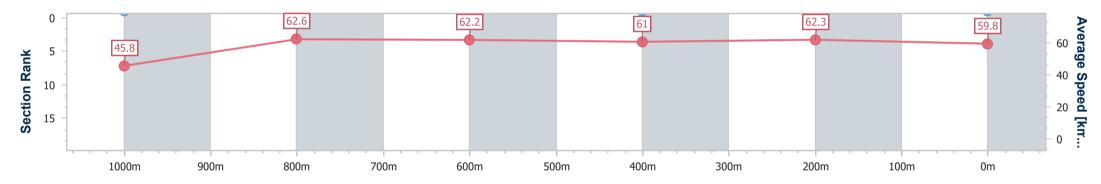
Page 11/15

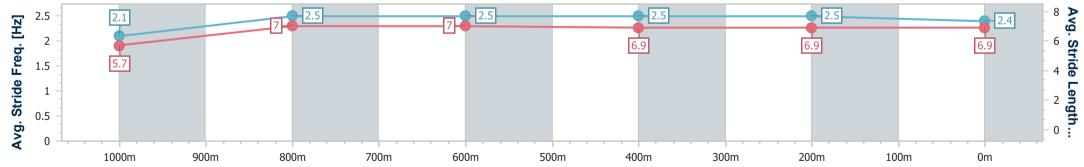
TRIPLESDATA

Track Rating: Soft 7, Weather: Overcast, Rail Position: True

data processed by

Section	Overall	1000m	800m	600m	400m	200m				
Section Times	1:06.55 [10] (0:07.86)	0:58.69 [9] (0:11.51)	0:47.18 [9] (0:11.59)	0:35.59 [10] (0:11.97)	0:23.62 [11] (0:11.57)	0:12.05 [11] (0:12.05)				
Average Speed [km/h]	45.8	62.6	62.2	61.0	62.3	59.8				
Top Speed [km/h]	58.6	65.2	64.6	61.7	63.2	62.2				
Avg. Dist. to Rail [m]	6.3	1.0	0.5	1.6	2.6	5.3				
Avg. Stride Freq. [Hz]	2.1	2.5	2.5	2.5	2.5	2.4				
Avg. Stride Length [m]	5.7	7.0	7.0	6.9	6.9	6.9				





Report Created: Mon 11 March 2024 13:52 GMT+10

[] Ranking at each section and finish

-:--- No data available at this section

NA No data available

Horse/Jockey Name	Salem
Final Rank	11
Fastest Section Time (Section)	0:07.58 (Overall)
Top Speed [km/h] (Section)	67.3 (1000m)
Race State	Finished



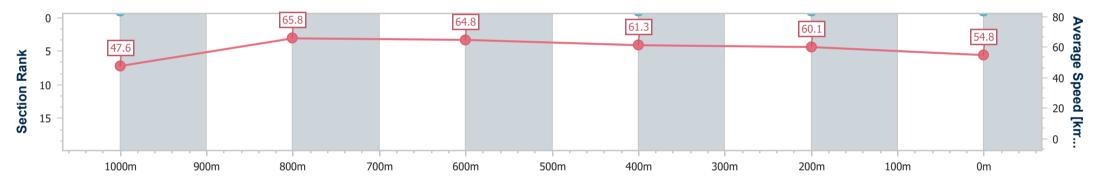
Race 2: BECOME A MEMBER MTC Maiden Handicap - 1100m

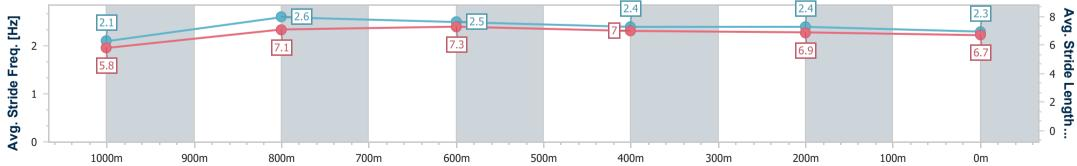


11 March 2024 - 12:27 Track Rating: Soft 7, Weather: Overcast, Rail Position: True

Section	Overall	1000m	800m	600m	400m	200m				
Section Times	1:06.61 [11] (0:07.58)	0:59.03 [6] (0:10.94)	0:48.09 [1] (0:11.16)	0:36.93 [1] (0:11.79)	0:25.14 [2] (0:11.99)	0:13.15 [2] (0:13.15)				
Average Speed [km/h]	47.6	65.8	64.8	61.3	60.1	54.8				
Top Speed [km/h]	62.6	67.3	66.0	63.3	62.3	58.3				
Avg. Dist. to Rail [m]	1.1	1.0	0.5	0.9	1.3	2.0				
Avg. Stride Freq. [Hz]	2.1	2.6	2.5	2.4	2.4	2.3				
Avg. Stride Length [m]	5.8	7.1	7.3	7.0	6.9	6.7				

RACING





Report Created: Mon 11 March 2024 13:52 GMT+10

[] Ranking at each section and finish

No data available at this section -0----

No data available NA



Page 12/15

	Horse/Jockey Name	Smokin' Rubi
	Final Rank	12
	Fastest Section Time (Section)	0:07.66 (Overall)
	Top Speed [km/h] (Section)	64.8 (1000m)
	Race State	Finished

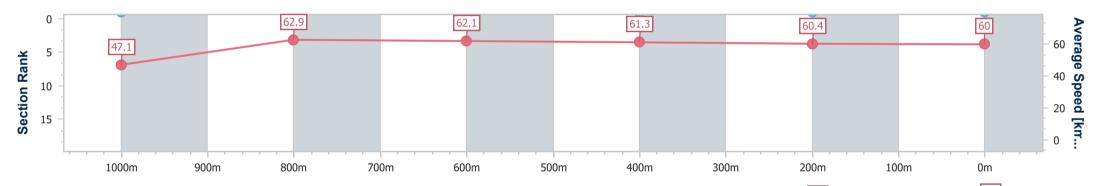


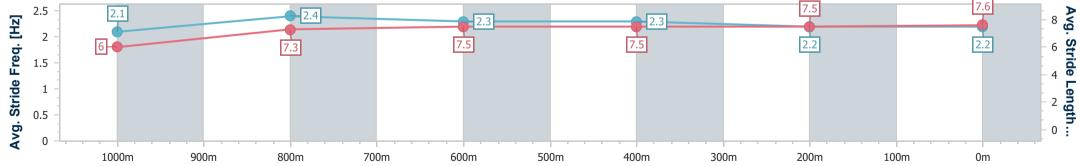


11 March 2024 - 12:27 Track Rating: Soft 7, Weather: Overcast, Rail Position: True

Section	Overall	1000m	800m	600m	400m	200m				
Section Times	1:06.63 [12] (0:07.66)	0:58.97 [7] (0:11.50)	0:47.47 [8] (0:11.59)	0:35.88 [8] (0:11.85)	0:24.03 [10] (0:12.01)	0:12.02 [12] (0:12.02)				
Average Speed [km/h]	47.1	62.9	62.1	61.3	60.4	60.0				
Top Speed [km/h]	60.0	64.8	63.6	61.5	61.6	61.3				
Avg. Dist. to Rail [m]	4.3	2.2	0.6	1.0	5.4	8.8				
Avg. Stride Freq. [Hz]	2.1	2.4	2.3	2.3	2.2	2.2				
Avg. Stride Length [m]	6.0	7.3	7.5	7.5	7.5	7.6				

RACING





Report Created: Mon 11 March 2024 13:52 GMT+10

[] Ranking at each section and finish

-:--- No data available at this section

NA No data available



Page 13/15

Но
Fin
Fas
То
Ra

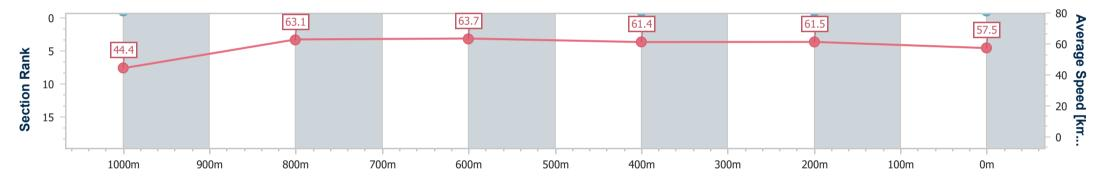
Horse/Jockey Name	Fresh Start
Final Rank	13
Fastest Section Time (Section)	0:08.13 (Overall)
Top Speed [km/h] (Section)	66.3 (1000m)
Race State	Finished

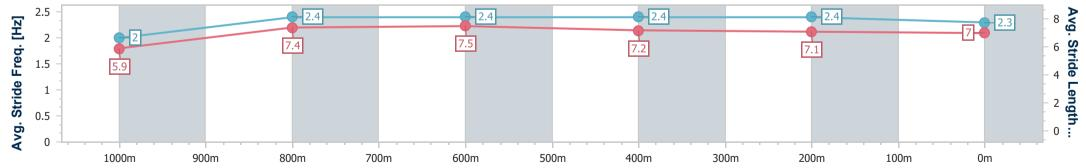




11 March 2024 - 12:27 Track Rating: Soft 7, Weather: Overcast, Rail Position: True

Section	Overall	1000m	800m	600m	400m	200m				
Section Times	1:06.71 [13] (0:08.13)	0:58.58 [12] (0:11.40)	0:47.18 [10] (0:11.28)	0:35.90 [9] (0:11.63)	0:24.27 [9] (0:11.73)	0:12.54 [9] (0:12.54)				
Average Speed [km/h]	44.4	63.1	63.7	61.4	61.5	57.5				
Top Speed [km/h]	58.5	66.3	66.0	63.3	62.4	61.1				
Avg. Dist. to Rail [m]	1.1	0.3	0.3	0.7	1.3	2.5				
Avg. Stride Freq. [Hz]	2.0	2.4	2.4	2.4	2.4	2.3				
Avg. Stride Length [m]	5.9	7.4	7.5	7.2	7.1	7.0				





Report Created: Mon 11 March 2024 13:52 GMT+10

[] Ranking at each section and finish

-:--- No data available at this section

NA No data available



Page 14/15

	Fina Fas Top	se/Jockey Name al Rank test Section Tim Speed [km/h] (S se State	e (Section)	Eyes Are L 7 -: DidNotTrac				RACING	ECOME A MEN 11 N	V QLD Profes MBER MTC Ma March 2024 - 12: Veather: Overca	iden Handicap :27	MACKAY TURF CLUB Ooralea Racecourse
Secti	on	Overall	1000m	800m	600m	400m	200m					

-0----

--,-

--.-

 $\sigma_{\rm e} \sigma_{\rm e}$

--.-

--,-

[] Ranking at each section and finish

-:--- No data available at this section

NA No data available

Section Times

Average Speed [km/h]

Top Speed [km/h]

Avg. Dist. to Rail [m]

Avg. Stride Freq. [Hz]

Avg. Stride Length [m]

-)----

--.-

--.-

 $\sigma_{\rm eff}$

--.-

--.-

-0----

--.-

--.-

 $\sigma_{\rm eff}$

--.-

--.-

-)----

--.-

--.-

 $\sigma_{\rm eff}$

--.-

--,-

-)----

--.-

--.-

-,-

--.-

--.-

-)----

--.-

--.-

-.-

--.-

 $\{ a_{i}, a_{i} \}$



Page 15/15