

Race 6: CASCADE QTIS Three-Year-Old Maiden Plate - 1200m





Track Rating: Soft 7, Weather: Fine, Rail Position: +10.5 Entire

Section Field		5				Overall 1:11.77 (0:13.40)	1000m 0:58.37 (0:10.90)	800m 0:47.47 (0:11.80)	600m 0:35.67 (0:11.84)	400m 0:23.83 (0:11.41)	200m 0:12.42 (0:12.42)		Last 600m 0:35.67	
Rank	TAE	3 Horse/Jockey	Barrier	Top Speed [km/h]	Fastest Section							Margin		Distance Travelled [m]
1	15	GOLDEN IMAGE	15	69.1	0:10.81	1:11.77 [1]	0:58.28 [4]	0:47.47 [1]	0:35.67 [1]	0:23.83 [1]	0:12.42 [1]	1:11.77	0:35.67	
		Justin Huxtable		1000m	1000m	(0:13.49)	(0:10.81)	(0:11.80)	(0:11.84)	(0:11.41)	(0:12.42)			
2	13	READY AND LUCKY	13	68.1	0:11.14	1:12.04 [2]	0:58.61 [2]	0:47.47 [4]	0:35.59 [4]	0:23.74 [3]	0:12.22 [2]	0.27L	0:35.59	+2
		Angela Jones		1000m	1000m	(0:13.43)	(0:11.14)	(0:11.88)	(0:11.85)	(0:11.52)	(0:12.22)			
3	2	DAYU	2	67.7	0:10.98	1:12.11 [3]	0:58.43 [7]	0:47.45 [6]	0:35.61 [6]	0:23.58 [6]	0:12.12 [3]	0.07L	0:35.61	-2
		Bailey Wheeler		Overall	1000m	(0:13.68)	(0:10.98)	(0:11.84)	(0:12.03)	(0:11.46)	(0:12.12)			
4	14	EASTOWN	14	68.1	0:10.89	1:12.15 [4]	0:58.05 [12]	0:47.16 [10]	0:35.42 [8]	0:23.51 [8]	0:12.07 [5]	0.04L	0:35.42	+1
		Damien Thornton		1000m	1000m	(0:14.10)	(0:10.89)	(0:11.74)	(0:11.91)	(0:11.44)	(0:12.07)			
5	10	FIND MY CALM	10	68.1	0:11.02	1:12.58 [5]	0:58.95 [5]	0:47.93 [5]	0:36.11 [5]	0:24.20 [5]	0:12.52 [4]	0.43L	0:36.11	+5
		Nikita Beriman		Overall	1000m	(0:13.63)	(0:11.02)	(0:11.82)	(0:11.91)	(0:11.68)	(0:12.52)			
6	18	RUMBLING AWAY	18	66.8	0:11.15	1:12.95 [6]	0:58.97 [10]	0:47.82 [11]	0:35.98 [11]	0:24.02 [11]	0:12.54 [8]	0.37L	0:35.98	+10
		Mark Du Plessis		Overall	1000m	(0:13.98)	(0:11.15)	(0:11.84)	(0:11.96)	(0:11.48)	(0:12.54)			
7	5	IT'S RAINING AGAIN	5	69.0	0:11.15	1:13.07 [7]	0:59.67 [1]	0:48.52 [3]	0:36.75 [3]	0:24.76 [4]	0:12.95 [6]	0.12L	0:36.75	+6
		Jag Guthmann-Chester		Overall	1000m	(0:13.40)	(0:11.15)	(0:11.77)	(0:11.99)	(0:11.81)	(0:12.95)			
8	6	JONNY DA WOLF	6	66.3	0:11.15	1:13.13 [8]	0:59.33 [9]	0:48.18 [8]	0:36.31 [9]	0:24.30 [9]	0:12.54 [9]	0.06L	0:36.31	+8
		James Orman		1000m	1000m	(0:13.80)	(0:11.15)	(0:11.87)	(0:12.01)	(0:11.76)	(0:12.54)			
9	7	MEAN APPROACH	7	67.8	0:11.20	1:13.64 [9]	0:59.66 [10]	0:48.46 [12]	0:36.60 [12]	0:24.62 [12]	0:12.79 [11]	0.51L	0:36.60	+9
		Andrew Mallyon		1000m	1000m	(0:13.98)	(0:11.20)	(0:11.86)	(0:11.98)	(0:11.83)	(0:12.79)			
10	16	GRAPE EXPECTATIONS	16	68.0	0:11.06	1:14.25 [10]	1:00.58 [6]	0:49.52 [7]	0:37.70 [7]	0:25.71 [7]	0:13.51 [10]	0.61L	0:37.70	+7
		Jake Bayliss		Overall	1000m	(0:13.67)	(0:11.06)	(0:11.82)	(0:11.99)	(0:12.20)	(0:13.51)			

Scratched: Sobute (#8), Missile One (#11), Hell And Back (#3), Towers Hill (#9), Phyliss (#19), Capital Chase (#1), Herecomesantorini (#4)

Report Created: Wed 13 March 2024 17:47 GMT+1 (Note: Timing is based on position data)

[] Ranking at each section and finish .:-..- No data available at this section

NA No data available

SCN Saddle cloth number
DNF Did not finish
DNT Did not track





Race 6: CASCADE QTIS Three-Year-Old Maiden Plate - 1200m





Track Rating: Soft 7, Weather: Fine, Rail Position: +10.5 Entire

Section Field	on Times	5				Overall 1:11.77 (0:13.40)	1000m 0:58.37 (0:10.90)	800m 0:47.47 (0:11.80)	600m 0:35.67 (0:11.84)	400m 0:23.83 (0:11.41)	200m 0:12.42 (0:12.42)		Last 600m 0:35.67	
Rank	TAB	B Horse/Jockey	Barrier	Top Speed [km/h]	Fastest Section							Margin		Distance Travelled [m]
11	17	RISK ASSESSMENT	17	69.6	0:10.99	1:14.27 [11]	1:00.84 [2]	0:49.85 [2]	0:38.15 [2]	0:26.16 [2]	0:14.14 [7]	0.02L	0:38.15	+5
		Michael Rodd		1000m	1000m	(0:13.43)	(0:10.99)	(0:11.70)	(0:11.99)	(0:12.02)	(0:14.14)			
12	12	TOROS	12	67.2	0:11.22	1:14.60 [12]	1:00.87 [8]	0:49.65 [9]	0:37.78 [9]	0:25.70 [10]	0:13.49 [12]	0.33L	0:37.78	+10
		Elione Chaves		1000m	1000m	(0:13.73)	(0:11.22)	(0:11.87)	(0:12.08)	(0:12.21)	(0:13.49)			

Scratched: Sobute (#8), Missile One (#11), Hell And Back (#3), Towers Hill (#9), Phyliss (#19), Capital Chase (#1), Herecomesantorini (#4)



[] Ranking at each section and finish No data available at this section

Report Created: Wed 13 March 2024 17:47 GMT+1 (Note: Timing is based on position data)





Horse/Jockey Name	Golden Image
Final Rank	1
Fastest Section Time (Section)	0:10.81 (1000m)
Top Speed [km/h] (Section)	69.1 (1000m)
Race State	Finished



Race 6: CASCADE QTIS Three-Year-Old Maiden Plate - 1200m

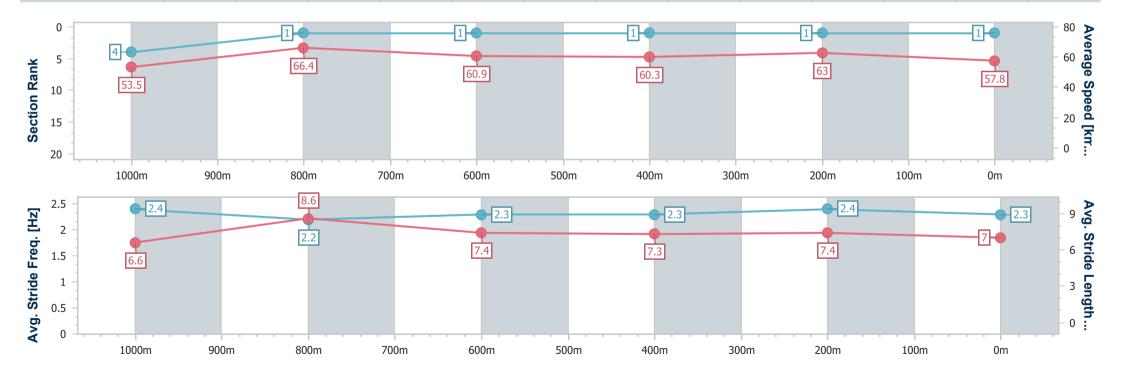


13 March 2024 - 15:59

Track Rating: Soft 7, Weather: Fine, Rail Position: +10.5 Entire

В	R	I	S	В	A	Ν	E
R	A C	Ι	Ν	G	С	LU	В

Section	Overall	1000m	800m	600m	400m	200m
Section Times	1:11.77 [1] (0:13.49)	0:58.28 [4] (0:10.81)	0:47.47 [1] (0:11.80)	0:35.67 [1] (0:11.84)	0:23.83 [1] (0:11.41)	0:12.42 [1] (0:12.42)
Average Speed [km/h]	53.5	66.4	60.9	60.3	63.0	57.8
Top Speed [km/h]	68.6	69.1	62.2	62.1	64.2	61.2
Avg. Dist. to Rail [m]	1.3	0.4	0.3	1.2	2.3	1.7
Avg. Stride Freq. [Hz]	2.4	2.2	2.3	2.3	2.4	2.3
Avg. Stride Length [m]	6.6	8.6	7.4	7.3	7.4	7.0



Report Created: Wed 13 March 2024 17:47 GMT+10

[] Ranking at each section and finish

-:--- No data available at this section

NA No data available



Page 3/14



Horse/Jockey Name Ready And Lucky Final Rank 2 Fastest Section Time (Section) 0:11.14 (1000m) Top Speed [km/h] (Section) 68.1 (1000m) Race State Finished



Doomben QLD Professional

Race 6: CASCADE QTIS Three-Year-Old Maiden Plate - 1200m

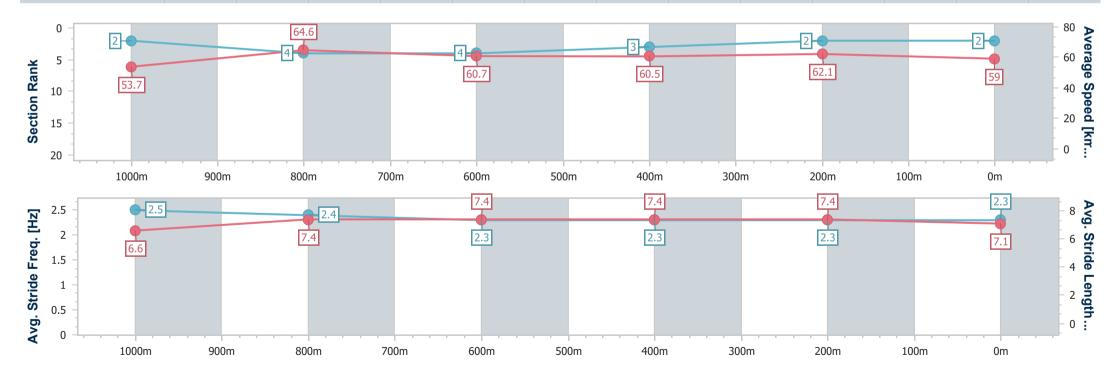


13 March 2024 - 15:59

Track Rating: Soft 7, Weather: Fine, Rail Position: +10.5 Entire

В	R I	S	В	A	Ν	E
R	A C	ΙN	G	С	LU	В

Section	Overall	1000m	800m	600m	400m	200m						
Section Times	1:12.04 [2] (0:13.43)	0:58.61 [2] (0:11.14)	0:47.47 [4] (0:11.88)	0:35.59 [4] (0:11.85)	0:23.74 [3] (0:11.52)	0:12.22 [2] (0:12.22)		·				
Average Speed [km/h]	53.7	64.6	60.7	60.5	62.1	59.0						
Top Speed [km/h]	68.0	68.1	62.0	61.9	62.8	61.8						
Avg. Dist. to Rail [m]	3.2	1.0	0.2	0.8	1.6	0.6						
Avg. Stride Freq. [Hz]	2.5	2.4	2.3	2.3	2.3	2.3						
Avg. Stride Length [m]	6.6	7.4	7.4	7.4	7.4	7.1						



Report Created: Wed 13 March 2024 17:47 GMT+10

[] Ranking at each section and finish

-:--- No data available at this section

NA No data available



Page 4/14



Horse/Jockey Name	Dayu
Final Rank	3
Fastest Section Time (Section)	0:10.98 (1000m)
Top Speed [km/h] (Section)	67.7 (Overall)
Race State	Finished



Race 6: CASCADE QTIS Three-Year-Old Maiden Plate - 1200m

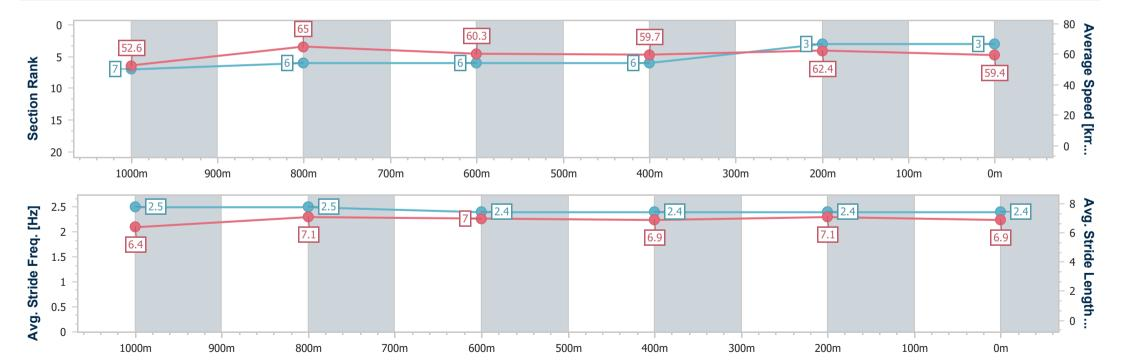


13 March 2024 - 15:59

Track Rating: Soft 7, Weather: Fine, Rail Position: +10.5 Entire

В	R	I	S	В	A	Ν	E
R	A C	Ι	N	G	С	LU	В

Section	Overall	1000m	800m	600m	400m	200m
Section Times	1:12.11 [3] (0:13.68)	0:58.43 [7] (0:10.98)	0:47.45 [6] (0:11.84)	0:35.61 [6] (0:12.03)	0:23.58 [6] (0:11.46)	0:12.12 [3] (0:12.12)
Average Speed [km/h]	52.6	65.0	60.3	59.7	62.4	59.4
Top Speed [km/h]	67.7	67.7	61.1	60.6	63.1	63.1
Avg. Dist. to Rail [m]	0.5	1.1	1.8	0.7	3.7	2.3
Avg. Stride Freq. [Hz]	2.5	2.5	2.4	2.4	2.4	2.4
Avg. Stride Length [m]	6.4	7.1	7.0	6.9	7.1	6.9



Report Created: Wed 13 March 2024 17:47 GMT+10

[] Ranking at each section and finish

-:--- No data available at this section

NA No data available



Page 5/14



Horse/Jockey Name	Eastown
Final Rank	4
Fastest Section Time (Section)	0:10.89 (1000m)
Top Speed [km/h] (Section)	68.1 (1000m)
Race State	Finished



Race 6: CASCADE QTIS Three-Year-Old Maiden Plate - 1200m

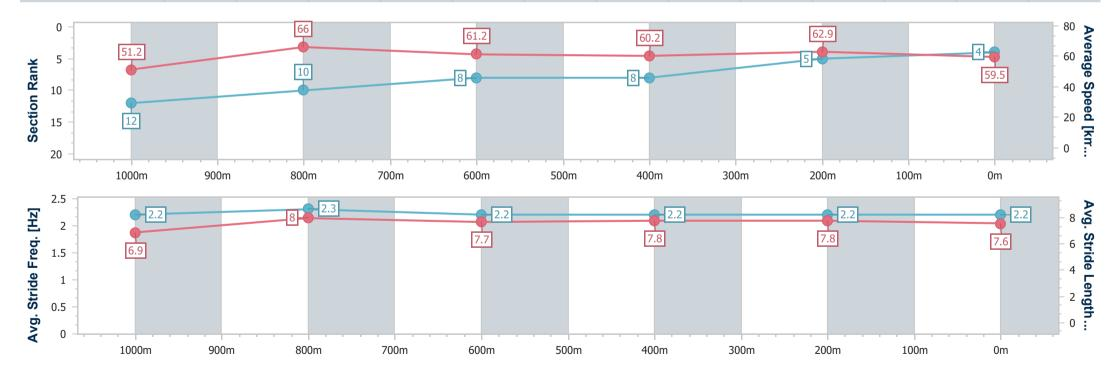


13 March 2024 - 15:59

Track Rating: Soft 7, Weather: Fine, Rail Position: +10.5 Entire



Section	Overall	1000m	800m	600m	400m	200m
Section Times	1:12.15 [4] (0:14.10)	0:58.05 [12] (0:10.89)	0:47.16 [10] (0:11.74)	0:35.42 [8] (0:11.91)	0:23.51 [8] (0:11.44)	0:12.07 [5] (0:12.07)
Average Speed [km/h]	51.2	66.0	61.2	60.2	62.9	59.5
Top Speed [km/h]	66.8	68.1	62.1	62.2	64.2	61.5
Avg. Dist. to Rail [m]	2.5	0.2	0.5	0.7	0.6	1.6
Avg. Stride Freq. [Hz]	2.2	2.3	2.2	2.2	2.2	2.2
Avg. Stride Length [m]	6.9	8.0	7.7	7.8	7.8	7.6



Report Created: Wed 13 March 2024 17:47 GMT+10

[] Ranking at each section and finish

-:--- No data available at this section

NA No data available



Page 6/14



Horse/Jockey Name	Find My Calm
Final Rank	5
Fastest Section Time (Section)	0:11.02 (1000m)
Top Speed [km/h] (Section)	68.1 (Overall)
Race State	Finished



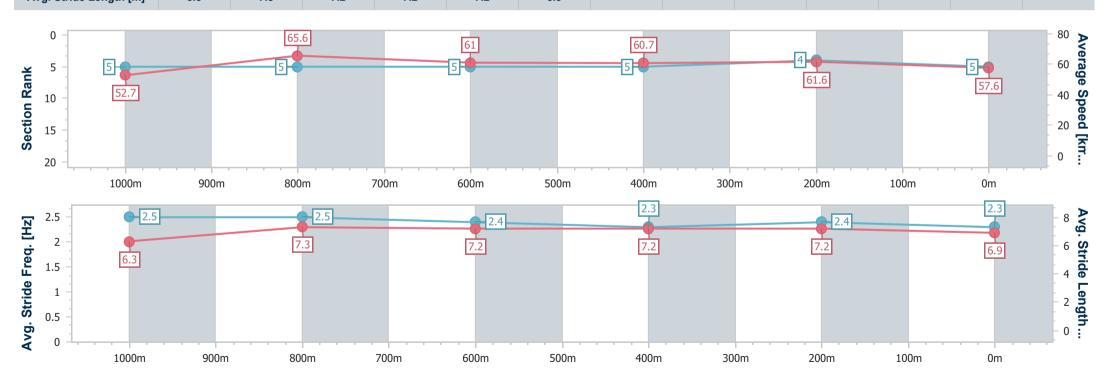
Race 6: CASCADE QTIS Three-Year-Old Maiden Plate - 1200m



13 March 2024 - 15:59

Track Rating: Soft 7, Weather: Fine, Rail Position: +10.5 Entire

Section	Overall	1000m	800m	600m	400m	200m
Section Times	1:12.58 [5] (0:13.63)	0:58.95 [5] (0:11.02)	0:47.93 [5] (0:11.82)	0:36.11 [5] (0:11.91)	0:24.20 [5] (0:11.68)	0:12.52 [4] (0:12.52)
Average Speed [km/h]	52.7	65.6	61.0	60.7	61.6	57.6
Top Speed [km/h]	68.1	67.9	61.9	61.8	63.2	60.5
Avg. Dist. to Rail [m]	1.9	0.8	0.7	0.4	1.7	2.1
Avg. Stride Freq. [Hz]	2.5	2.5	2.4	2.3	2.4	2.3
Avg. Stride Length [m]	6.3	7.3	7.2	7.2	7.2	6.9



Report Created: Wed 13 March 2024 17:47 GMT+10

[] Ranking at each section and finish

-:--- No data available at this section

NA No data available





Horse/Jockey Name	Rumbling Away
Final Rank	6
Fastest Section Time (Section)	0:11.15 (1000m)
Top Speed [km/h] (Section)	66.8 (Overall)
Race State	Finished



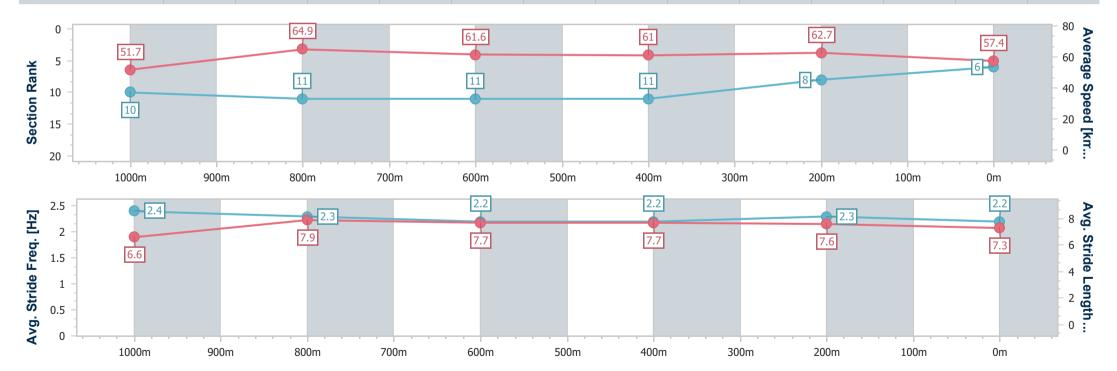
Race 6: CASCADE QTIS Three-Year-Old Maiden Plate - 1200m



Track Ra

13 March 2024 - 15:59	BRISBANE
ating: Soft 7, Weather: Fine, Rail Position: +10.5 Entire	RACING CLUB

Section	Overall	1000m	800m	600m	400m	200m
Section Times	1:12.95 [6] (0:13.98)	0:58.97 [10] (0:11.15)	0:47.82 [11] (0:11.84)	0:35.98 [11] (0:11.96)	0:24.02 [11] (0:11.48)	0:12.54 [8] (0:12.54)
Average Speed [km/h]	51.7	64.9	61.6	61.0	62.7	57.4
Top Speed [km/h]	66.8	66.6	62.9	63.0	64.2	61.2
Avg. Dist. to Rail [m]	4.3	1.8	2.8	2.0	1.0	2.3
Avg. Stride Freq. [Hz]	2.4	2.3	2.2	2.2	2.3	2.2
Avg. Stride Length [m]	6.6	7.9	7.7	7.7	7.6	7.3



Report Created: Wed 13 March 2024 17:47 GMT+10

[] Ranking at each section and finish

No data available at this section -:----

No data available NA



Page 8/14



Horse/Jockey Name	It's Raining Again
Final Rank	7
Fastest Section Time (Section)	0:11.15 (1000m)
Top Speed [km/h] (Section)	69.0 (Overall)
Race State	Finished



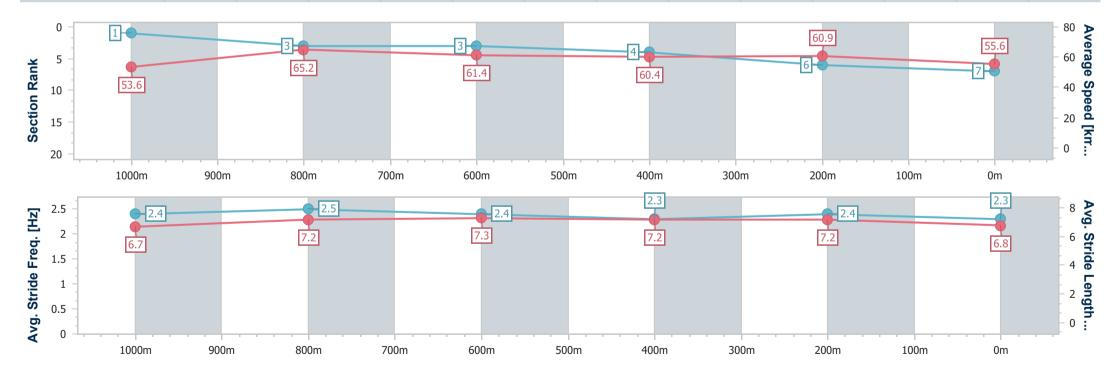
Race 6: CASCADE QTIS Three-Year-Old Maiden Plate - 1200m



Track Ra

13 March 2024 - 15:59	BRISBANE
ating: Soft 7, Weather: Fine, Rail Position: +10.5 Entire	RACING CLUB

Section	Overall	1000m	800m	600m	400m	200m						
Section Times	1:13.07 [7] (0:13.40)	0:59.67 [1] (0:11.15)	0:48.52 [3] (0:11.77)	0:36.75 [3] (0:11.99)	0:24.76 [4] (0:11.81)	0:12.95 [6] (0:12.95)						
Average Speed [km/h]	53.6	65.2	61.4	60.4	60.9	55.6						
Top Speed [km/h]	69.0	68.9	62.3	61.3	62.1	59.2		·			·	
Avg. Dist. to Rail [m]	7.4	2.5	0.9	1.2	0.5	0.9						
Avg. Stride Freq. [Hz]	2.4	2.5	2.4	2.3	2.4	2.3						
Avg. Stride Length [m]	6.7	7.2	7.3	7.2	7.2	6.8						



Report Created: Wed 13 March 2024 17:47 GMT+10

[] Ranking at each section and finish

No data available at this section -:----

No data available NA



Page 9/14



Horse/Jockey Name	Jonny Da Wolf
Final Rank	8
Fastest Section Time (Section)	0:11.15 (1000m)
Top Speed [km/h] (Section)	66.3 (1000m)
Race State	Finished



Race 6: CASCADE QTIS Three-Year-Old Maiden Plate - 1200m

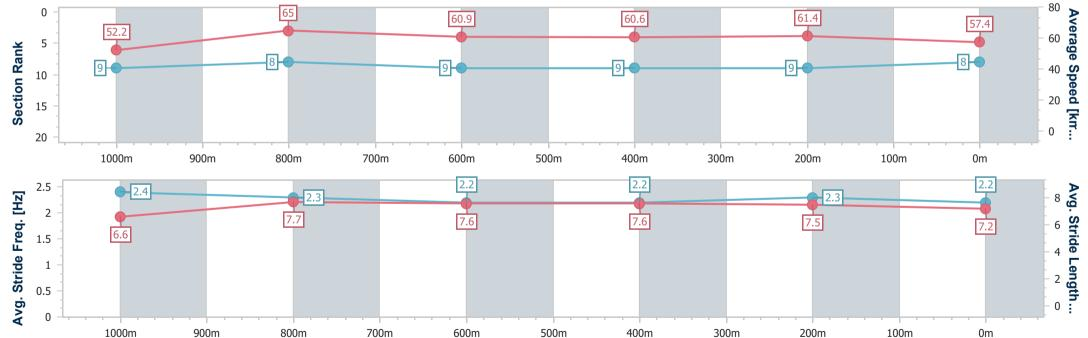


13 March 2024 - 15:59

Track Rating: Soft 7, Weather: Fine, Rail Position: +10.5 Entire



Section	Overall	1000m	800m	600m	400m	200m			
Section Times	1:13.13 [8] (0:13.80)	0:59.33 [9] (0:11.15)	0:48.18 [8] (0:11.87)	0:36.31 [9] (0:12.01)	0:24.30 [9] (0:11.76)	0:12.54 [9] (0:12.54)			
Average Speed [km/h]	52.2	65.0	60.9	60.6	61.4	57.4			
Top Speed [km/h]	64.7	66.3	62.5	61.6	62.5	60.3			
Avg. Dist. to Rail [m]	2.6	1.5	1.7	1.6	2.3	4.8			
Avg. Stride Freq. [Hz]	2.4	2.3	2.2	2.2	2.3	2.2			
Avg. Stride Length [m]	6.6	7.7	7.6	7.6	7.5	7.2			



Report Created: Wed 13 March 2024 17:47 GMT+10

[] Ranking at each section and finish

-:--- No data available at this section

NA No data available



Page 10/14



Horse/Jockey Name	Mean Approach
Final Rank	9
Fastest Section Time (Section)	0:11.20 (1000m)
Top Speed [km/h] (Section)	67.8 (1000m)
Race State	Finished



Race 6: CASCADE QTIS Three-Year-Old Maiden Plate - 1200m

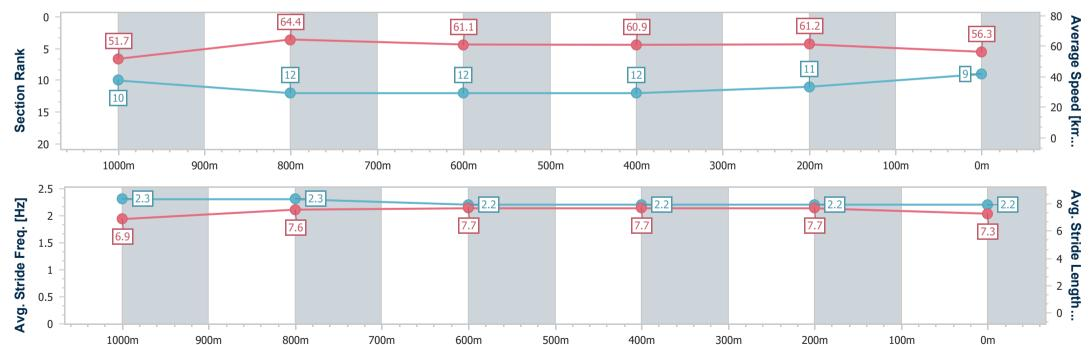


13 March 2024 - 15:59

Track Rating: Soft 7, Weather: Fine, Rail Position: +10.5 Entire

		/ /	~	11		
В	R	S	В	A	N	E
R	A C	ΙN	G	С	LU	В

Section	Overall	1000m	800m	600m	400m	200m
Section Times	1:13.64 [9] (0:13.98)	0:59.66 [10] (0:11.20)	0:48.46 [12] (0:11.86)	0:36.60 [12] (0:11.98)	0:24.62 [12] (0:11.83)	0:12.79 [11] (0:12.79)
Average Speed [km/h]	51.7	64.4	61.1	60.9	61.2	56.3
Top Speed [km/h]	65.4	67.8	62.3	62.1	63.8	60.2
Avg. Dist. to Rail [m]	7.8	1.9	1.4	2.3	2.3	2.0
Avg. Stride Freq. [Hz]	2.3	2.3	2.2	2.2	2.2	2.2
Avg. Stride Length [m]	6.9	7.6	7.7	7.7	7.7	7.3



Report Created: Wed 13 March 2024 17:47 GMT+10

[] Ranking at each section and finish

-:--- No data available at this section

NA No data available



Page 11/14



Horse/Jockey Name	Grape Expectations
Final Rank	10
Fastest Section Time (Section)	0:11.06 (1000m)
Top Speed [km/h] (Section)	68.0 (Overall)
Race State	Finished



Race 6: CASCADE QTIS Three-Year-Old Maiden Plate - 1200m

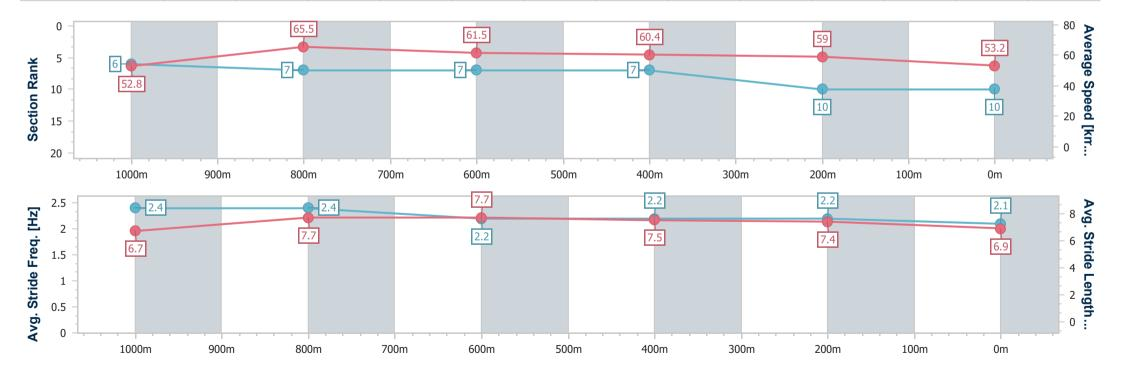


13 March 2024 - 15:59

Track Rating: Soft 7, Weather: Fine, Rail Position: +10.5 Entire

D	D	т	C	D	٨	N.T	г
D	K	I	3	D	А	N	Ľ
R	A C	I	Ν	G	С	LU	В

Section	Overall	1000m	800m	600m	400m	200m			
Section Times	1:14.25 [10] (0:13.67)	1:00.58 [6] (0:11.06)	0:49.52 [7] (0:11.82)	0:37.70 [7] (0:11.99)	0:25.71 [7] (0:12.20)	0:13.51 [10] (0:13.51)			
Average Speed [km/h]	52.8	65.5	61.5	60.4	59.0	53.2			
Top Speed [km/h]	68.0	67.4	62.2	61.4	60.6	56.5	·		
Avg. Dist. to Rail [m]	4.4	3.0	1.9	0.9	0.2	1.0			
Avg. Stride Freq. [Hz]	2.4	2.4	2.2	2.2	2.2	2.1	·		
Avg. Stride Length [m]	6.7	7.7	7.7	7.5	7.4	6.9			



Report Created: Wed 13 March 2024 17:47 GMT+10

[] Ranking at each section and finish

-:--- No data available at this section

NA No data available



Page 12/14



Horse/Jockey Name	Risk Assessment
Final Rank	11
Fastest Section Time (Section)	0:10.99 (1000m)
Top Speed [km/h] (Section)	69.6 (1000m)
Race State	Finished



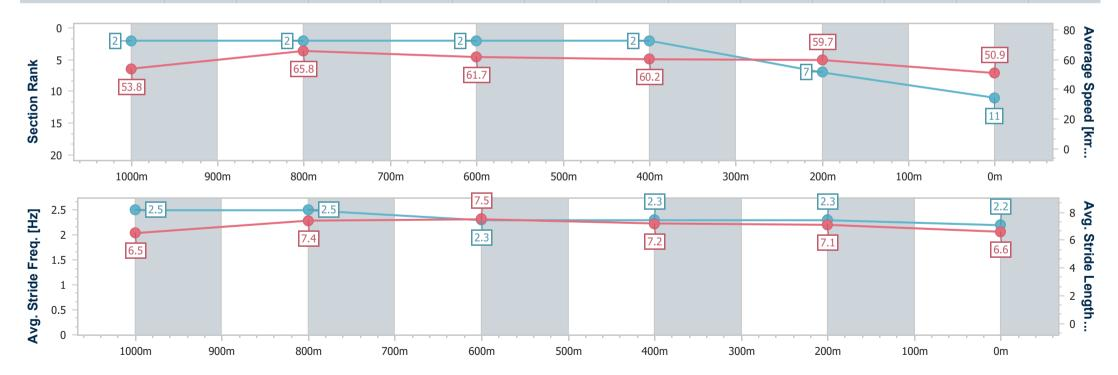
Race 6: CASCADE QTIS Three-Year-Old Maiden Plate - 1200m



13 March 2024 - 15:59

Track Rating: Soft 7, Weather: Fine, Rail Position: +10.5 Entire

Section	Overall	1000m	800m	600m	400m	200m
Section Times	1:14.27 [11] (0:13.43)	1:00.84 [2] (0:10.99)	0:49.85 [2] (0:11.70)	0:38.15 [2] (0:11.99)	0:26.16 [2] (0:12.02)	0:14.14 [7] (0:14.14)
Average Speed [km/h]	53.8	65.8	61.7	60.2	59.7	50.9
Top Speed [km/h]	69.2	69.6	62.7	61.0	61.5	56.3
Avg. Dist. to Rail [m]	6.8	1.9	0.8	0.7	0.7	1.1
Avg. Stride Freq. [Hz]	2.5	2.5	2.3	2.3	2.3	2.2
Avg. Stride Length [m]	6.5	7.4	7.5	7.2	7.1	6.6



Report Created: Wed 13 March 2024 17:47 GMT+10

[] Ranking at each section and finish

No data available at this section -:----

No data available NA



Page 13/14



Horse/Jockey Name	Toros
Final Rank	12
Fastest Section Time (Section)	0:11.22 (1000m)
Top Speed [km/h] (Section)	67.2 (1000m)
Race State	Finished



Race 6: CASCADE QTIS Three-Year-Old Maiden Plate - 1200m

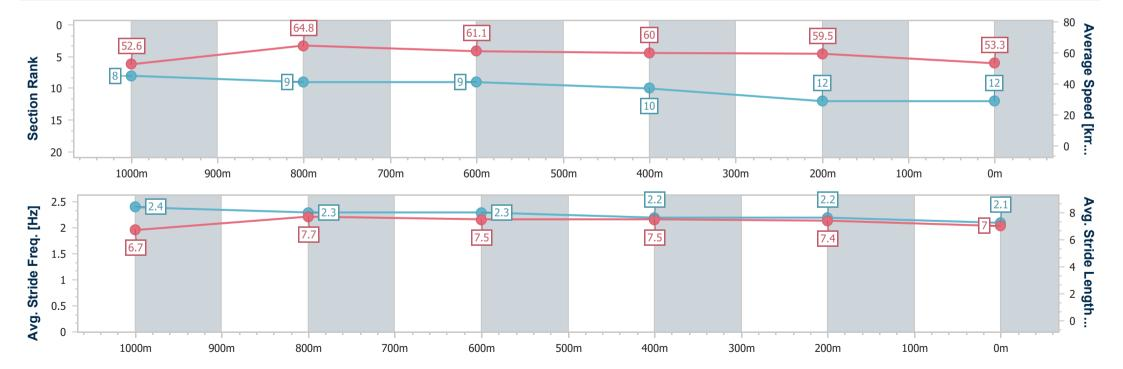


13 March 2024 - 15:59

Track Rating: Soft 7, Weather: Fine, Rail Position: +10.5 Entire

n n	I C D	A	г
ВK	1 2 B	ΑN	Ė
RAC	ING	CLU	J B

Section	Overall	1000m	800m	600m	400m	200m			
Section Times	1:14.60 [12] (0:13.73)	1:00.87 [8] (0:11.22)	0:49.65 [9] (0:11.87)	0:37.78 [9] (0:12.08)	0:25.70 [10] (0:12.21)	0:13.49 [12] (0:13.49)			
Average Speed [km/h]	52.6	64.8	61.1	60.0	59.5	53.3			
Top Speed [km/h]	67.2	67.2	62.7	61.9	60.5	56.5			
Avg. Dist. to Rail [m]	6.8	2.7	1.6	1.5	3.0	0.6			
Avg. Stride Freq. [Hz]	2.4	2.3	2.3	2.2	2.2	2.1			
Avg. Stride Length [m]	6.7	7.7	7.5	7.5	7.4	7.0			



Report Created: Wed 13 March 2024 17:47 GMT+10

[] Ranking at each section and finish

-:--- No data available at this section

NA No data available



Page 14/14