

Race 1: DULUX QTIS Two-Year-Old Maiden Plate - 1000m

15 March 2024 - 17:53



Track Rating: Synthetic, Weather: Fine, Rail Position: True

Section Field Times						Overall 0:59.60 (0:13.60)	800m 0:46.00 (0:11.29)	600m 0:34.71 (0:11.38)	400m 0:23.33 (0:11.33)	200m 0:12.00 (0:12.00)		Last 600m 0:34.71	
Rank	TAE	B Horse/Jockey	Barrier	Top Speed [km/h]	Fastest Section						Margin		Distance Travelled [m]
1	2	STEP ALONG	2	66.4	0:11.17	0:59.60 [1]	0:45.88 [3]	0:34.71 [1]	0:23.33 [1]	0:12.00 [1]	0:59.60	0:34.71	
		Jim Byrne		800m	800m	(0:13.72)	(0:11.17)	(0:11.38)	(0:11.33)	(0:12.00)			
2	7	OOHLALOUVRE	7	65.7	0:11.25	1:00.24 [2]	0:46.53 [2]	0:35.28 [3]	0:23.86 [2]	0:12.28 [2]	3.5L	0:35.28	-1
		Jake Bayliss		800m	800m	(0:13.71)	(0:11.25)	(0:11.42)	(0:11.58)	(0:12.28)			
3	3	BLIND DESIRE	3	65.3	0:11.42	1:00.85 [3]	0:46.82 [6]	0:35.40 [6]	0:23.91 [6]	0:12.39 [4]	7L	0:35.40	+7
		Micheal Hellyer		800m	800m	(0:14.03)	(0:11.42)	(0:11.49)	(0:11.52)	(0:12.39)			
4	8	RISING RUBY	8	67.3	0:11.35	1:01.39 [4]	0:47.79 [1]	0:36.44 [2]	0:24.98 [3]	0:13.07 [3]	10L	0:36.44	+2
		Angela Jones		Overall	800m	(0:13.60)	(0:11.35)	(0:11.46)	(0:11.91)	(0:13.07)			
5	1	ACTIVATED	1	66.6	0:11.19	1:01.86 [5]	0:47.85 [4]	0:36.66 [5]	0:25.05 [5]	0:13.04 [6]	12.8L	0:36.66	+0
		Jai Williams		800m	800m	(0:14.01)	(0:11.19)	(0:11.61)	(0:12.01)	(0:13.04)			
6	4	GOLD COAST MILLO	4	65.3	0:11.17	1:01.99 [6]	0:47.98 [4]	0:36.81 [4]	0:25.28 [4]	0:13.20 [5]	13.3L	0:36.81	-5
		Damien Thornton		Overall	800m	(0:14.01)	(0:11.17)	(0:11.53)	(0:12.08)	(0:13.20)			

Scratched: Good Girl Polly (#5), Heart And Spirit (#6)

Report Created: Fri 15 March 2024 21:39 GMT+10 (Note: Timing is based on position data)

- [] Ranking at each section and finish
- No data available at this section -0-----

NA No data available SCN Saddle cloth number DNF Did not finish

DNT

Did not track



Page 1/7

Horse/Jockey Name	Step Along
Final Rank	1
Fastest Section Time (Section)	0:11.17 (800m)
Top Speed [km/h] (Section)	66.4 (800m)
Race State	Finished

Race 1: DULUX QTIS Two-Year-Old Maiden Plate - 1000m 15 March 2024 - 17:53



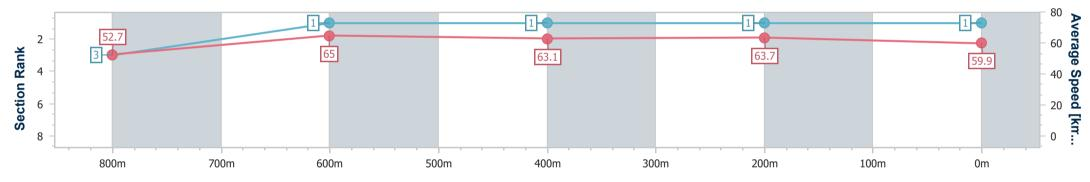
Page 2/7

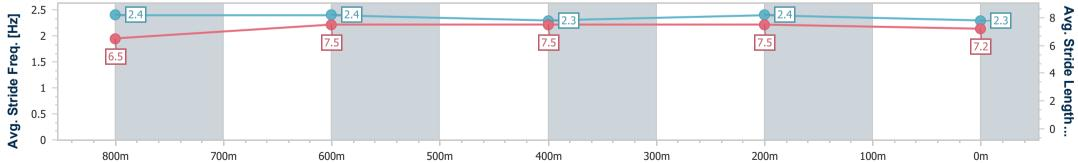
TRIPLESDATA

data processed by

Track Rating: Synthetic, Weather: Fine, Rail Position: True

Section	Overall	800m	600m	400m	200m
Section Times	0:59.60 [1] (0:13.72)	0:45.88 [3] (0:11.17)	0:34.71 [1] (0:11.38)	0:23.33 [1] (0:11.33)	0:12.00 [1] (0:12.00)
Average Speed [km/h]	52.7	65.0	63.1	63.7	59.9
Top Speed [km/h]	65.9	66.4	64.0	64.2	62.9
Avg. Dist. to Rail [m]	4.4	1.4	0.2	0.3	0.5
Avg. Stride Freq. [Hz]	2.4	2.4	2.3	2.4	2.3
Avg. Stride Length [m]	6.5	7.5	7.5	7.5	7.2





Report Created: Fri 15 March 2024 21:39 GMT+10

[] Ranking at each section and finish

-:--- No data available at this section

Oohlalouvre
2
0:11.25 (800m)
65.7 (800m)
Finished

Race 1: DULUX QTIS Two-Year-Old Maiden Plate - 1000m 15 March 2024 - 17:53



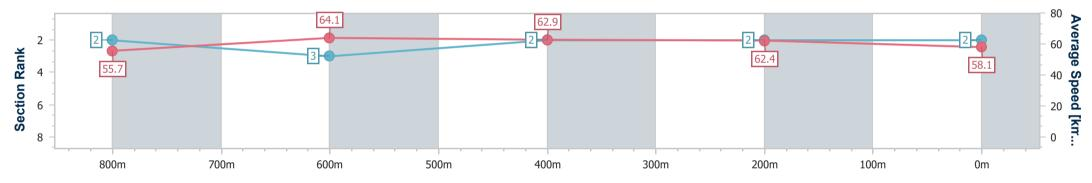
Page 3/7

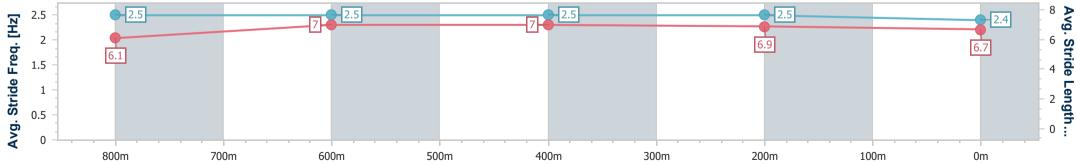
TRIPLESDATA

data processed by

Track Rating: Synthetic, Weather: Fine, Rail Position: True

Section	Overall	800m	600m	400m	200m
Section Times	1:00.24 [2] (0:13.71)	0:46.53 [2] (0:11.25)	0:35.28 [3] (0:11.42)	0:23.86 [2] (0:11.58)	0:12.28 [2] (0:12.28)
Average Speed [km/h]	55.7	64.1	62.9	62.4	58.1
Top Speed [km/h]	62.6	65.7	64.9	63.9	62.7
Avg. Dist. to Rail [m]	5.4	1.5	0.6	1.8	1.6
Avg. Stride Freq. [Hz]	2.5	2.5	2.5	2.5	2.4
Avg. Stride Length [m]	6.1	7.0	7.0	6.9	6.7





Report Created: Fri 15 March 2024 21:39 GMT+10

[] Ranking at each section and finish

-:--- No data available at this section

Horse/Jockey Name	Blind Desire
Final Rank	3
Fastest Section Time (Section)	0:11.42 (800m)
Top Speed [km/h] (Section)	65.3 (800m)
Race State	Finished

Race 1: DULUX QTIS Two-Year-Old Maiden Plate - 1000m 15 March 2024 - 17:53



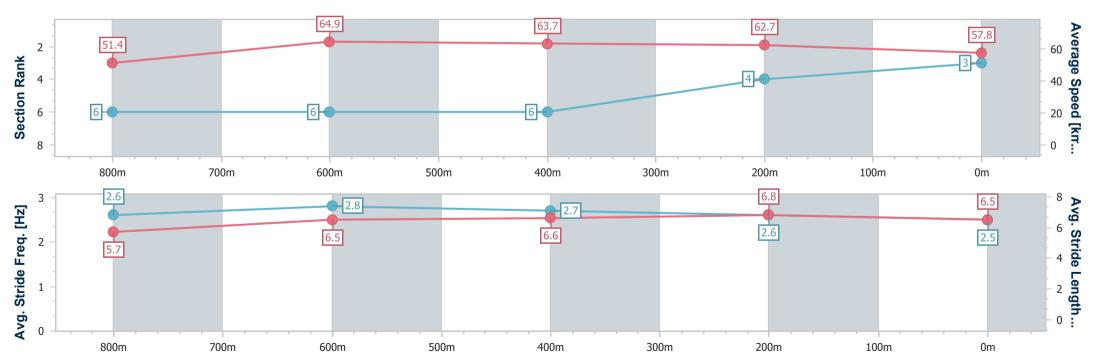
Page 4/7

data processed by

Track Rating: Synthetic, Weather: Fine, Rail Position: True

Section	Overall	800m	600m	400m	200m
Section Times	1:00.85 [3] (0:14.03)	0:46.82 [6] (0:11.42)	0:35.40 [6] (0:11.49)	0:23.91 [6] (0:11.52)	0:12.39 [4] (0:12.39)
Average Speed [km/h]	51.4	64.9	63.7	62.7	57.8
Top Speed [km/h]	65.3	65.3	64.6	64.1	60.4
Avg. Dist. to Rail [m]	4.9	4.0	2.7	4.4	3.8
Avg. Stride Freq. [Hz]	2.6	2.8	2.7	2.6	2.5
Avg. Stride Length [m]	5.7	6.5	6.6	6.8	6.5

RACING GUEENSLAND



Report Created: Fri 15 March 2024 21:39 GMT+10

[] Ranking at each section and finish

-:--- No data available at this section

Horse/Jockey Name	Rising Ruby
Final Rank	4
Fastest Section Time (Section)	0:11.35 (800m)
Top Speed [km/h] (Section)	67.3 (Overall)
Race State	Finished

Race 1: DULUX QTIS Two-Year-Old Maiden Plate - 1000m 15 March 2024 - 17:53

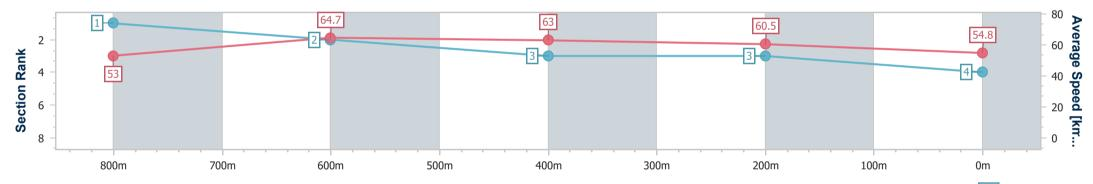


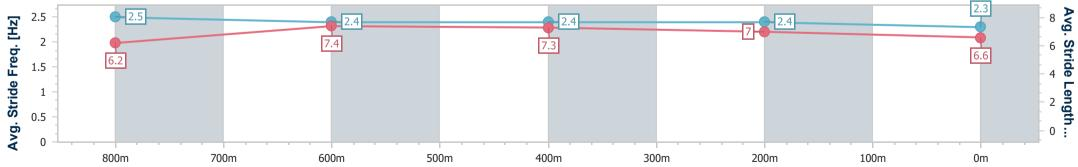
Page 5/7

data processed by

Track Rating: Synthetic, Weather: Fine, Rail Position: True

Section	Overall	800m	600m	400m	200m
Section Times	1:01.39 [4] (0:13.60)	0:47.79 [1] (0:11.35)	0:36.44 [2] (0:11.46)	0:24.98 [3] (0:11.91)	0:13.07 [3] (0:13.07)
Average Speed [km/h]	53.0	64.7	63.0	60.5	54.8
Top Speed [km/h]	67.3	66.4	64.0	63.0	58.6
Avg. Dist. to Rail [m]	6.6	2.9	0.6	0.4	0.2
Avg. Stride Freq. [Hz]	2.5	2.4	2.4	2.4	2.3
Avg. Stride Length [m]	6.2	7.4	7.3	7.0	6.6





Report Created: Fri 15 March 2024 21:39 GMT+10

[] Ranking at each section and finish

-:--- No data available at this section

5	

Horse/Jockey Name	Activated
Final Rank	5
Fastest Section Time (Section)	0:11.19 (800m)
Top Speed [km/h] (Section)	66.6 (800m)
Race State	Finished

Race 1: DULUX QTIS Two-Year-Old Maiden Plate - 1000m 15 March 2024 - 17:53

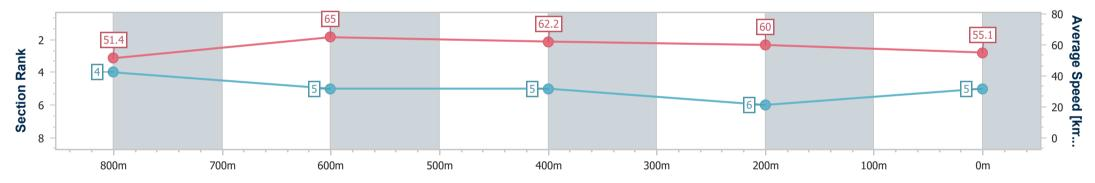


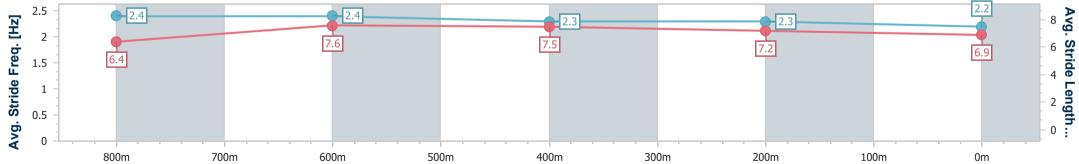
Page 6/7

data processed by

Track Rating: Synthetic, Weather: Fine, Rail Position: True

Section	Overall	800m	600m	400m	200m
Section Times	1:01.86 [5] (0:14.01)	0:47.85 [4] (0:11.19)	0:36.66 [5] (0:11.61)	0:25.05 [5] (0:12.01)	0:13.04 [6] (0:13.04)
Average Speed [km/h]	51.4	65.0	62.2	60.0	55.1
Top Speed [km/h]	65.9	66.6	64.2	61.2	58.3
Avg. Dist. to Rail [m]	3.6	1.5	0.6	2.1	1.5
Avg. Stride Freq. [Hz]	2.4	2.4	2.3	2.3	2.2
Avg. Stride Length [m]	6.4	7.6	7.5	7.2	6.9





Report Created: Fri 15 March 2024 21:39 GMT+10

[] Ranking at each section and finish

-:--- No data available at this section

Gold Coast Millo
6
0:11.17 (800m)
65.3 (Overall)
Finished

Race 1: DULUX QTIS Two-Year-Old Maiden Plate - 1000m 15 March 2024 - 17:53

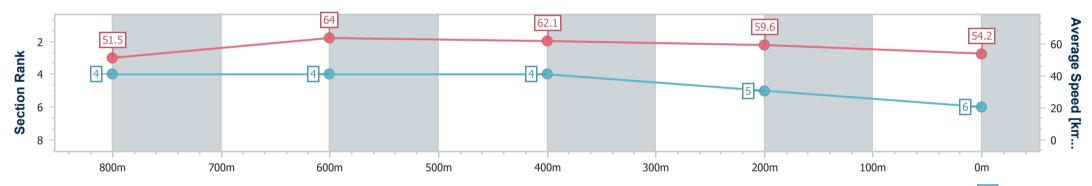


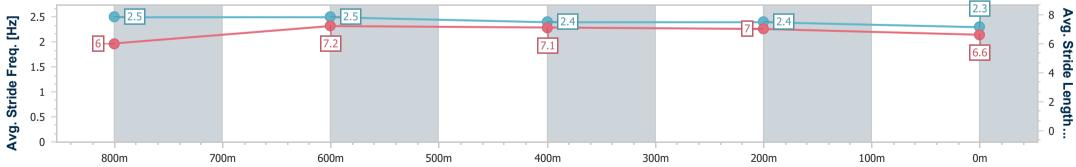
Page 7/7

data processed by

Track Rating: Synthetic, Weather: Fine, Rail Position: True

Section	Overall	800m	600m	400m	200m
Section Times	1:01.99 [6] (0:14.01)	0:47.98 [4] (0:11.17)	0:36.81 [4] (0:11.53)	0:25.28 [4] (0:12.08)	0:13.20 [5] (0:13.20)
Average Speed [km/h]	51.5	64.0	62.1	59.6	54.2
Top Speed [km/h]	65.3	65.1	63.2	61.1	57.1
Avg. Dist. to Rail [m]	1.1	0.8	1.0	0.2	0.8
Avg. Stride Freq. [Hz]	2.5	2.5	2.4	2.4	2.3
Avg. Stride Length [m]	6.0	7.2	7.1	7.0	6.6





Report Created: Fri 15 March 2024 21:39 GMT+10

[] Ranking at each section and finish

-:--- No data available at this section



Race 2: HIGGINS 75 YEARS Maiden Handicap - 1400m

15 March 2024 - 18:25



Track Rating: Synthetic, Weather: Fine, Rail Position: True

Section Field		5				Overall 1:25.85 (0:13.75)	1200m 1:12.10 (0:11.35)	1000m 1:00.75 (0:11.94)	800m 0:48.81 (0:12.37)	600m 0:36.44 (0:12.12)	400m 0:24.32 (0:11.95)	Last 600m 0:36.44	
Rank	TAE	3 Horse/Jockey	Barrier	Top Speed [km/h]	Fastest Section								Distance Travelled [m]
1	6	PAULI	6	66.3	0:11.41	1:25.85 [1]	1:12.00 [2]	1:00.59 [2]	0:48.56 [2]	0:36.21 [2]	0:24.23 [3]	0:36.21	
		Jai Williams		Overall	1200m	(0:13.85)	(0:11.41)	(0:12.03)	(0:12.35)	(0:11.98)	(0:11.86)		
2	10	SMASH IT MADDI	10	64.9	0:11.58	1:26.27 [2]	1:12.36 [3]	1:00.78 [4]	0:48.77 [4]	0:36.41 [4]	0:24.66 [2]	0:36.41	+3
		Damien Thornton		Overall	1200m	(0:13.91)	(0:11.58)	(0:12.01)	(0:12.36)	(0:11.75)	(0:11.88)		
3	4	HIGH CURRENCY	4	66.5	0:11.35	1:26.67 [3]	1:12.92 [1]	1:01.57 [1]	0:49.63 [1]	0:37.26 [1]	0:25.14 [1]	0:37.26	-4
		Trudy Thornton		1200m	1200m	(0:13.75)	(0:11.35)	(0:11.94)	(0:12.37)	(0:12.12)	(0:12.17)		
4	3	NAVILLUS HELLFIRE	3	63.7	0:11.67	1:27.20 [4]	1:12.93 [7]	1:01.26 [7]	0:49.26 [7]	0:36.87 [7]	0:25.03 [6]	0:36.87	+6
		Karl Zechner		1200m	1200m	(0:14.27)	(0:11.67)	(0:12.00)	(0:12.39)	(0:11.84)	(0:12.09)		
5	2	ELSIE'S ADALYN	2	64.4	0:11.52	1:27.42 [5]	1:13.50 [4]	1:01.98 [3]	0:50.02 [3]	0:37.56 [3]	0:25.44 [4]	0:37.56	+0
		Cody Collis		1200m	1200m	(0:13.92)	(0:11.52)	(0:11.96)	(0:12.46)	(0:12.12)	(0:12.28)		
6	8	IKNOWICANFLY	8	65.2	0:11.53	1:27.44 [6]	1:12.85 [8]	1:01.32 [8]	0:49.32 [8]	0:36.93 [8]	0:24.99 [8]	0:36.93	-3
		Shania Willis		1200m	1200m	(0:14.59)	(0:11.53)	(0:12.00)	(0:12.39)	(0:11.94)	(0:11.99)		
7	5	MISS RIBCHESTER	5	64.5	0:11.55	1:27.95 [7]	1:13.73 [6]	1:02.18 [6]	0:50.10 [6]	0:37.71 [6]	0:25.55 [7]	0:37.71	+0
		Chris Meehan		Overall	1200m	(0:14.22)	(0:11.55)	(0:12.08)	(0:12.39)	(0:12.16)	(0:12.38)		
8	1	HOSTWIN ERICO	1	64.9	0:11.55	1:28.41 [8]	1:14.21 [5]	1:02.66 [5]	0:50.69 [5]	0:38.33 [5]	0:26.38 [5]	0:38.33	+4
		Morgan Butler		1200m	1200m	(0:14.20)	(0:11.55)	(0:11.97)	(0:12.36)	(0:11.95)	(0:12.42)		

Scratched: Ready To Thunder (#9), Ballroom Blitz (#7)

Report Created: Fri 15 March 2024 21:40 GMT+10 (Note: Timing is based on position data)

- [] Ranking at each section and finish
- -:--- No data available at this section

NA No data available

- SCN Saddle cloth number DNF Did not finish
- **DNT** Did not track



Page 1/10



Race 2: HIGGINS 75 YEARS Maiden Handicap - 1400m

15 March 2024 - 18:25



Track Rating: Synthetic, Weather: Fine, Rail Position: True

Section Field		;				200m 0:12.37 (0:12.37)			Last 600m 0:36.44	
Rank	TAE	Horse/Jockey	Barrier	Top Speed [km/h]	Fastest Section		Margin			Distance Travelled [m]
1	6	PAULI	6	66.3	0:11.41	0:12.37 [1]	1:25.85		0:36.21	
		Jai Williams		Overall	1200m	(0:12.37)				
2	10	SMASH IT MADDI	10	64.9	0:11.58	0:12.78 [2]	2.3L		0:36.41	+3
		Damien Thornton		Overall	1200m	(0:12.78)				
3	4	HIGH CURRENCY	4	66.5	0:11.35	0:12.97 [3]	4.6L		0:37.26	-4
		Trudy Thornton		1200m	1200m	(0:12.97)				
4	3	NAVILLUS HELLFIRE	3	63.7	0:11.67	0:12.94 [4]	7.6L		0:36.87	+6
		Karl Zechner		1200m	1200m	(0:12.94)				
5	2	ELSIE'S ADALYN	2	64.4	0:11.52	0:13.16 [5]	8.9L		0:37.56	+0
		Cody Collis		1200m	1200m	(0:13.16)				
6	8	IKNOWICANFLY	8	65.2	0:11.53	0:13.00 [6]	9L		0:36.93	-3
		Shania Willis		1200m	1200m	(0:13.00)				
7	5	MISS RIBCHESTER	5	64.5	0:11.55	0:13.17 [8]	11.8L		0:37.71	+0
		Chris Meehan		Overall	1200m	(0:13.17)				
8	1	HOSTWIN ERICO	1	64.9	0:11.55	0:13.96 [7]	14.3L		0:38.33	+4
		Morgan Butler		1200m	1200m	(0:13.96)				

Scratched: Ready To Thunder (#9), Ballroom Blitz (#7)

Report Created: Fri 15 March 2024 21:40 GMT+10 (Note: Timing is based on position data)

- [] Ranking at each section and finish
- -:--.- No data available at this section

NA No data available

SCN Saddle cloth number DNF Did not finish

DNT Did not track



Page 2/10

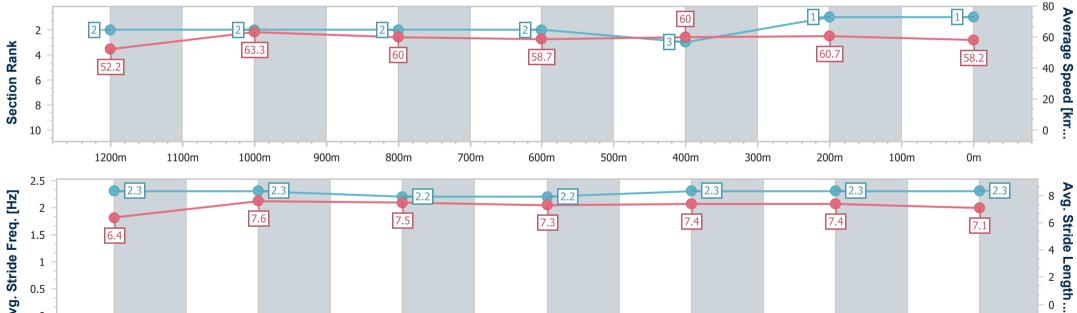
Horse/Jockey Name	Pauli
Final Rank	1
Fastest Section Time (Section)	0:11.41 (1200m)
Top Speed [km/h] (Section)	66.3 (Overall)
Race State	Finished

Race 2: HIGGINS 75 YEARS Maiden Handicap - 1400m



15 March 2024 - 18:25 Track Rating: Synthetic, Weather: Fine, Rail Position: True

Section	Overall	1200m	1000m	800m	600m	400m	200m			
Section Times	1:25.85 [1] (0:13.85)	1:12.00 [2] (0:11.41)	1:00.59 [2] (0:12.03)	0:48.56 [2] (0:12.35)	0:36.21 [2] (0:11.98)	0:24.23 [3] (0:11.86)	0:12.37 [1] (0:12.37)			
Average Speed [km/h]	52.2	63.3	60.0	58.7	60.0	60.7	58.2			
Top Speed [km/h]	66.3	65.5	61.3	59.6	60.8	61.4	60.6			
Avg. Dist. to Rail [m]	5.3	1.7	1.8	0.9	0.4	1.8	1.0			
Avg. Stride Freq. [Hz]	2.3	2.3	2.2	2.2	2.3	2.3	2.3			
Avg. Stride Length [m]	6.4	7.6	7.5	7.3	7.4	7.4	7.1			



Avg. Stride Freq. [Hz] 1 0.5 0 400m 1200m 1100m 1000m 900m 800m 700m 600m 500m 300m 200m 100m 0m

Report Created: Fri 15 March 2024 21:40 GMT+10

[] Ranking at each section and finish

No data available at this section -0----

No data available NA



Page 3/10

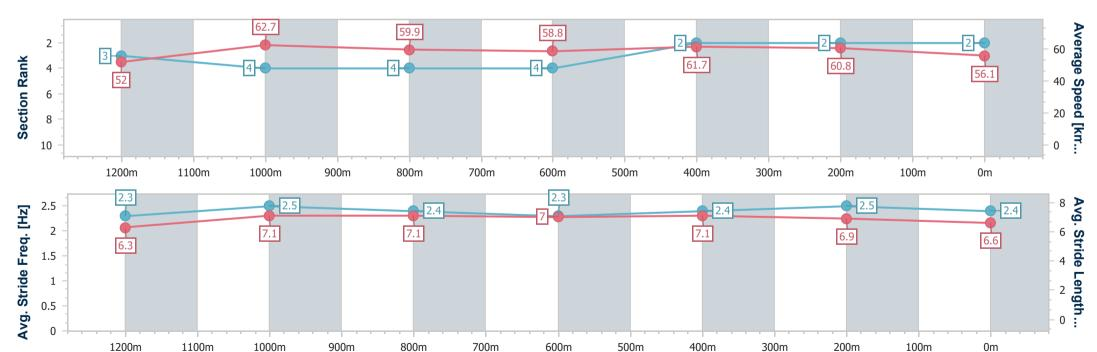
Horse/Jockey Name	Smash It Maddi
Final Rank	2
Fastest Section Time (Section)	0:11.58 (1200m)
Top Speed [km/h] (Section)	64.9 (Overall)
Race State	Finished

Race 2: HIGGINS 75 YEARS Maiden Handicap - 1400m



15 March 2024 - 18:25 Track Rating: Synthetic, Weather: Fine, Rail Position: True

Section	Overall	1200m	1000m	800m	600m	400m	200m
Section Times	1:26.27 [2] (0:13.91)	1:12.36 [3] (0:11.58)	1:00.78 [4] (0:12.01)	0:48.77 [4] (0:12.36)	0:36.41 [4] (0:11.75)	0:24.66 [2] (0:11.88)	0:12.78 [2] (0:12.78)
Average Speed [km/h]	52.0	62.7	59.9	58.8	61.7	60.8	56.1
Top Speed [km/h]	64.9	64.4	61.2	61.8	62.4	61.9	58.9
Avg. Dist. to Rail [m]	6.2	1.9	2.1	1.5	1.3	3.3	3.4
Avg. Stride Freq. [Hz]	2.3	2.5	2.4	2.3	2.4	2.5	2.4
Avg. Stride Length [m]	6.3	7.1	7.1	7.0	7.1	6.9	6.6



Report Created: Fri 15 March 2024 21:40 GMT+10

[] Ranking at each section and finish

-:--- No data available at this section

NA No data available



Page 4/10

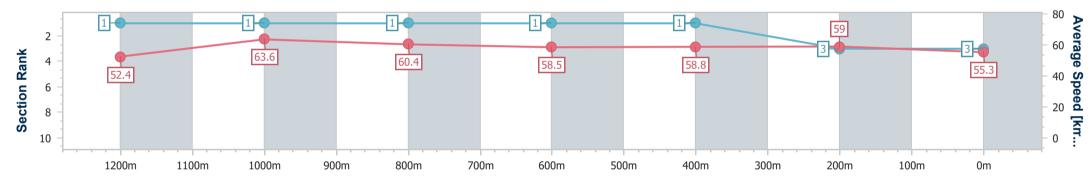
Horse/Jockey Name	High Currency
Final Rank	3
Fastest Section Time (Section)	0:11.35 (1200m)
Top Speed [km/h] (Section)	66.5 (1200m)
Race State	Finished

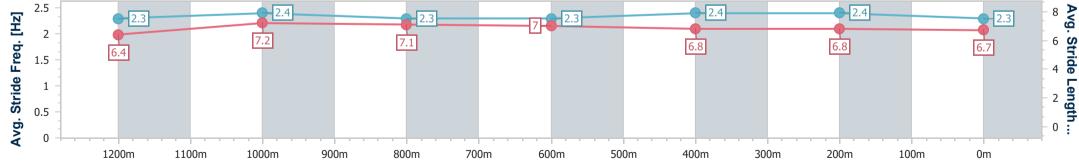
Race 2: HIGGINS 75 YEARS Maiden Handicap - 1400m



15 March 2024 - 18:25 Track Rating: Synthetic, Weather: Fine, Rail Position: True

Section	Overall	1200m	1000m	800m	600m	400m	200m
Section Times	1:26.67 [3] (0:13.75)	1:12.92 [1] (0:11.35)	1:01.57 [1] (0:11.94)	0:49.63 [1] (0:12.37)	0:37.26 [1] (0:12.12)	0:25.14 [1] (0:12.17)	0:12.97 [3] (0:12.97)
Average Speed [km/h]	52.4	63.6	60.4	58.5	58.8	59.0	55.3
Top Speed [km/h]	65.3	66.5	62.3	60.9	59.9	60.3	57.8
Avg. Dist. to Rail [m]	1.1	0.4	0.9	1.1	1.6	2.0	1.1
Avg. Stride Freq. [Hz]	2.3	2.4	2.3	2.3	2.4	2.4	2.3
Avg. Stride Length [m]	6.4	7.2	7.1	7.0	6.8	6.8	6.7





Report Created: Fri 15 March 2024 21:40 GMT+10

[] Ranking at each section and finish

-:--- No data available at this section

NA No data available



Page 5/10

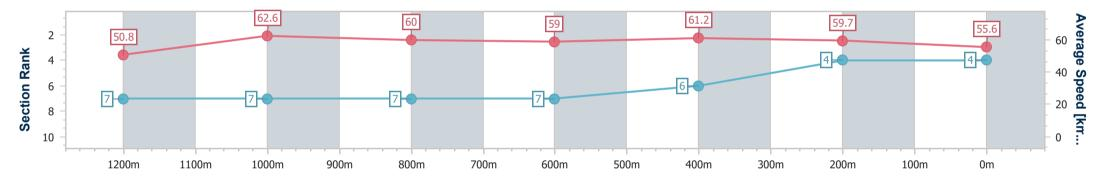
Horse/Jockey Name	Navillus Hellfire
Final Rank	4
Fastest Section Time (Section)	0:11.67 (1200m)
Top Speed [km/h] (Section)	63.7 (1200m)
Race State	Finished

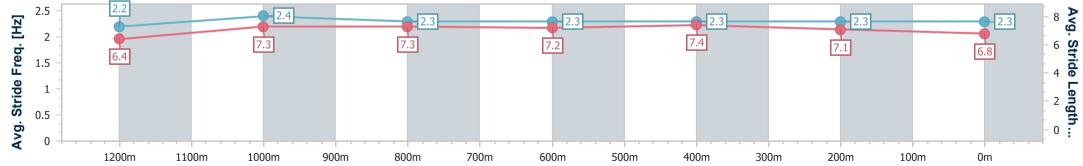
Race 2: HIGGINS 75 YEARS Maiden Handicap - 1400m



15 March 2024 - 18:25 Track Rating: Synthetic, Weather: Fine, Rail Position: True

Section	Overall	1200m	1000m	800m	600m	400m	200m
Section Times	1:27.20 [4] (0:14.27)	1:12.93 [7] (0:11.67)	1:01.26 [7] (0:12.00)	0:49.26 [7] (0:12.39)	0:36.87 [7] (0:11.84)	0:25.03 [6] (0:12.09)	0:12.94 [4] (0:12.94)
Average Speed [km/h]	50.8	62.6	60.0	59.0	61.2	59.7	55.6
Top Speed [km/h]	62.5	63.7	61.0	61.3	62.0	60.9	58.1
Avg. Dist. to Rail [m]	7.9	3.9	2.6	2.1	1.6	4.0	2.9
Avg. Stride Freq. [Hz]	2.2	2.4	2.3	2.3	2.3	2.3	2.3
Avg. Stride Length [m]	6.4	7.3	7.3	7.2	7.4	7.1	6.8





Report Created: Fri 15 March 2024 21:40 GMT+10

[] Ranking at each section and finish

-:--- No data available at this section

NA No data available



Page 6/10

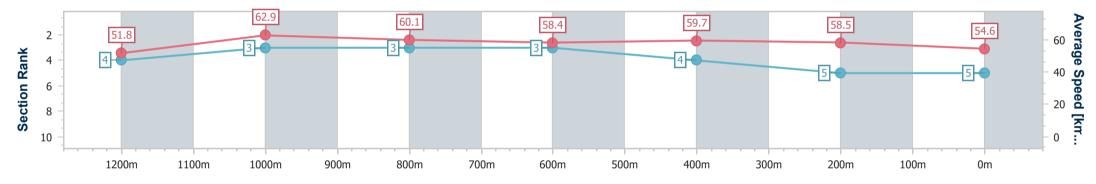
Horse/Jockey Name	Elsie's Adalyn
Final Rank	5
Fastest Section Time (Section)	0:11.52 (1200m)
Top Speed [km/h] (Section)	64.4 (1200m)
Race State	Finished

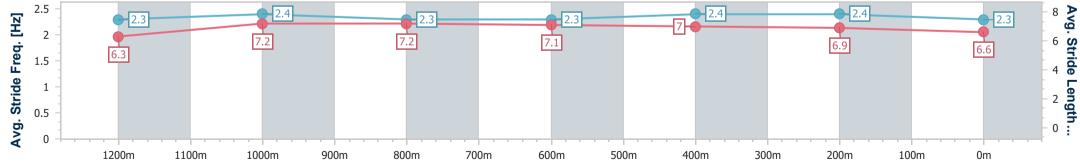
Race 2: HIGGINS 75 YEARS Maiden Handicap - 1400m



15 March 2024 - 18:25 Track Rating: Synthetic, Weather: Fine, Rail Position: True

Section	Overall	1200m	1000m	800m	600m	400m	200m			
Section Times	1:27.42 [5] (0:13.92)	1:13.50 [4] (0:11.52)	1:01.98 [3] (0:11.96)	0:50.02 [3] (0:12.46)	0:37.56 [3] (0:12.12)	0:25.44 [4] (0:12.28)	0:13.16 [5] (0:13.16)			
Average Speed [km/h]	51.8	62.9	60.1	58.4	59.7	58.5	54.6			
Top Speed [km/h]	64.1	64.4	61.6	59.7	60.4	60.3	57.1			
Avg. Dist. to Rail [m]	3.7	1.5	1.4	1.2	0.7	0.8	1.2			
Avg. Stride Freq. [Hz]	2.3	2.4	2.3	2.3	2.4	2.4	2.3			
Avg. Stride Length [m]	6.3	7.2	7.2	7.1	7.0	6.9	6.6			





Report Created: Fri 15 March 2024 21:40 GMT+10

[] Ranking at each section and finish

-:--- No data available at this section

NA No data available



Page 7/10

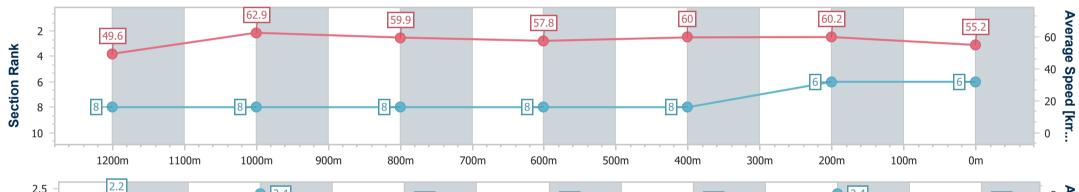
Horse/Jockey Name	Iknowicanfly
Final Rank	6
Fastest Section Time (Section)	0:11.53 (1200m)
Top Speed [km/h] (Section)	65.2 (1200m)
Race State	Finished

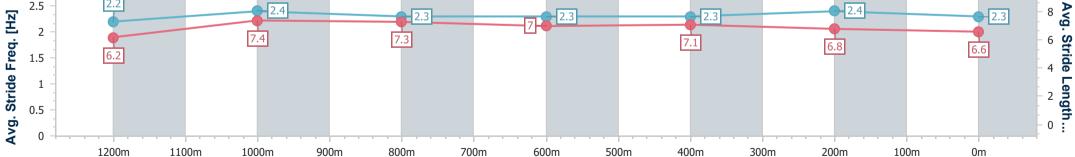
Race 2: HIGGINS 75 YEARS Maiden Handicap - 1400m



15 March 2024 - 18:25 Track Rating: Synthetic, Weather: Fine, Rail Position: True

Section	Overall	1200m	1000m	800m	600m	400m	200m			
Section Times	1:27.44 [6] (0:14.59)	1:12.85 [8] (0:11.53)	1:01.32 [8] (0:12.00)	0:49.32 [8] (0:12.39)	0:36.93 [8] (0:11.94)	0:24.99 [8] (0:11.99)	0:13.00 [6] (0:13.00)			
Average Speed [km/h]	49.6	62.9	59.9	57.8	60.0	60.2	55.2			
Top Speed [km/h]	63.9	65.2	61.7	59.8	61.3	61.1	59.0			
Avg. Dist. to Rail [m]	6.4	1.7	1.0	1.2	1.1	4.2	5.2			
Avg. Stride Freq. [Hz]	2.2	2.4	2.3	2.3	2.3	2.4	2.3			
Avg. Stride Length [m]	6.2	7.4	7.3	7.0	7.1	6.8	6.6			





Report Created: Fri 15 March 2024 21:40 GMT+10

[] Ranking at each section and finish

-:--- No data available at this section

NA No data available



Page 8/10

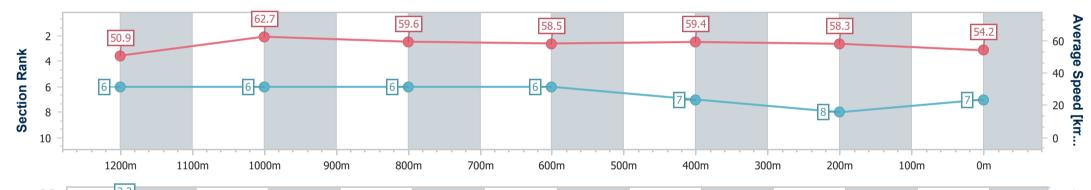
Horse/Jockey Name	Miss Ribchester
Final Rank	7
Fastest Section Time (Section)	0:11.55 (1200m)
Top Speed [km/h] (Section)	64.5 (Overall)
Race State	Finished

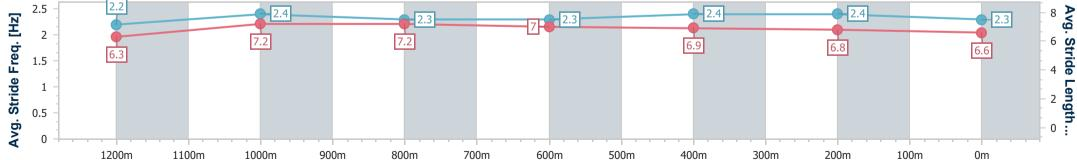
Race 2: HIGGINS 75 YEARS Maiden Handicap - 1400m



15 March 2024 - 18:25 Track Rating: Synthetic, Weather: Fine, Rail Position: True

Section	Overall	1200m	1000m	800m	600m	400m	200m			
Section Times	1:27.95 [7] (0:14.22)	1:13.73 [6] (0:11.55)	1:02.18 [6] (0:12.08)	0:50.10 [6] (0:12.39)	0:37.71 [6] (0:12.16)	0:25.55 [7] (0:12.38)	0:13.17 [8] (0:13.17)			
Average Speed [km/h]	50.9	62.7	59.6	58.5	59.4	58.3	54.2			
Top Speed [km/h]	64.5	64.1	60.6	60.5	60.8	60.1	57.3			
Avg. Dist. to Rail [m]	3.5	2.3	2.0	1.3	0.5	1.3	1.3			
Avg. Stride Freq. [Hz]	2.2	2.4	2.3	2.3	2.4	2.4	2.3			-
Avg. Stride Length [m]	6.3	7.2	7.2	7.0	6.9	6.8	6.6			





Report Created: Fri 15 March 2024 21:40 GMT+10

[] Ranking at each section and finish

-:--- No data available at this section

NA No data available



Page 9/10

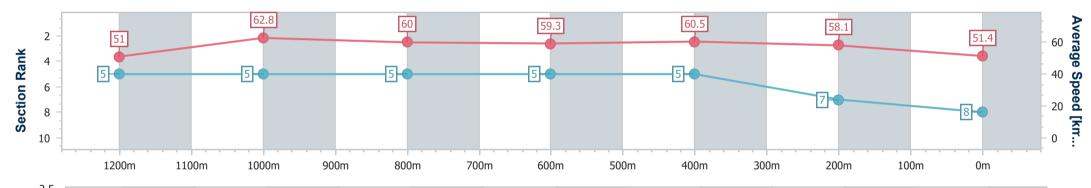
Horse/Jockey Name	Hostwin Erico
Final Rank	8
Fastest Section Time (Section)	0:11.55 (1200m)
Top Speed [km/h] (Section)	64.9 (1200m)
Race State	Finished

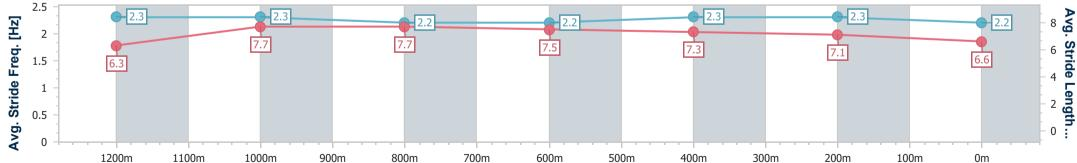
Race 2: HIGGINS 75 YEARS Maiden Handicap - 1400m



15 March 2024 - 18:25 Track Rating: Synthetic, Weather: Fine, Rail Position: True

	Section	Overall	1200m	1000m	800m	600m	400m	200m		
	Section Times	1:28.41 [8] (0:14.20)	1:14.21 [5] (0:11.55)	1:02.66 [5] (0:11.97)	0:50.69 [5] (0:12.36)	0:38.33 [5] (0:11.95)	0:26.38 [5] (0:12.42)	0:13.96 [7] (0:13.96)		
/	Average Speed [km/h]	51.0	62.8	60.0	59.3	60.5	58.1	51.4		
	Top Speed [km/h]	64.4	64.9	60.7	60.6	61.6	59.9	54.5		
	Avg. Dist. to Rail [m]	4.3	2.1	1.7	2.0	1.4	2.8	2.4		
	Avg. Stride Freq. [Hz]	2.3	2.3	2.2	2.2	2.3	2.3	2.2		
A	vg. Stride Length [m]	6.3	7.7	7.7	7.5	7.3	7.1	6.6		





Report Created: Fri 15 March 2024 21:40 GMT+10

[] Ranking at each section and finish

-:--- No data available at this section

NA No data available



Page 10/10



Race 3: HAYMES BENCHMARK 65 Handicap - 1100m

15 March 2024 - 18:55



Track Rating: Synthetic, Weather: Fine, Rail Position: True

Section Field		5				Overall 1:05.01 (0:08.25)	1000m 0:56.76 (0:10.53)	800m 0:46.23 (0:11.42)	600m 0:34.81 (0:11.46)	400m 0:23.35 (0:11.44)	200m 0:11.91 (0:11.91)		Last 600m 0:34.81	
Rank	TAE	3 Horse/Jockey	Barrier	Top Speed [km/h]	Fastest Section							Margin		Distance Travelled [m]
1	6	RUSTIC BOOM	6	67.1	0:08.25	1:05.01 [1]	0:56.76 [1]	0:45.85 [4]	0:34.49 [4]	0:23.03 [4]	0:11.91 [1]	1:05.01	0:34.49	
		Michael Rodd		1000m	Overall	(0:08.25)	(0:10.91)	(0:11.36)	(0:11.46)	(0:11.12)	(0:11.91)			
2	7	TOW THE LINE	7	67.2	0:08.39	1:05.42 [2]	0:57.03 [6]	0:46.15 [6]	0:34.66 [6]	0:23.31 [5]	0:12.03 [3]	2.3L	0:34.66	-6
		Cody Collis		1000m	Overall	(0:08.39)	(0:10.88)	(0:11.49)	(0:11.35)	(0:11.28)	(0:12.03)			
3	2	GALAXY GENERAL	2	68.4	0:08.29	1:05.66 [3]	0:57.37 [3]	0:46.63 [3]	0:35.22 [3]	0:23.74 [3]	0:12.26 [4]	3.6L	0:35.22	-5
		Jai Williams		1000m	Overall	(0:08.29)	(0:10.74)	(0:11.41)	(0:11.48)	(0:11.48)	(0:12.26)			
4	9	JUST LOOKING	9	70.9	0:08.28	1:05.83 [4]	0:57.55 [2]	0:47.05 [1]	0:35.63 [1]	0:24.17 [1]	0:12.61 [2]	4.4L	0:35.63	-6
		Emily Lang		1000m	Overall	(0:08.28)	(0:10.50)	(0:11.42)	(0:11.46)	(0:11.56)	(0:12.61)			
5	3	PERSEVERE	3	66.9	0:08.45	1:05.91 [5]	0:57.46 [7]	0:46.51 [8]	0:35.12 [8]	0:23.67 [7]	0:12.15 [6]	4.8L	0:35.12	-1
		Nikita Beriman		1000m	Overall	(0:08.45)	(0:10.95)	(0:11.39)	(0:11.45)	(0:11.52)	(0:12.15)			
6	8	FIFTY CARATS	8	66.9	0:08.51	1:06.18 [6]	0:57.67 [8]	0:46.79 [7]	0:35.40 [7]	0:23.77 [8]	0:12.24 [8]	6.3L	0:35.40	+1
		Damien Thornton		1000m	Overall	(0:08.51)	(0:10.88)	(0:11.39)	(0:11.63)	(0:11.53)	(0:12.24)			
7	10	LUCKY JESS	10	68.0	0:08.38	1:06.26 [7]	0:57.88 [5]	0:47.00 [5]	0:35.62 [5]	0:24.09 [6]	0:12.44 [7]	6.6L	0:35.62	+0
		Samantha Collett		1000m	Overall	(0:08.38)	(0:10.88)	(0:11.38)	(0:11.53)	(0:11.65)	(0:12.44)			
8	5	HOOKS	5	69.0	0:08.29	1:06.58 [8]	0:58.29 [4]	0:47.67 [2]	0:36.29 [2]	0:24.86 [2]	0:12.89 [5]	8.4L	0:36.29	-4
		Trudy Thornton		1000m	Overall	(0:08.29)	(0:10.62)	(0:11.38)	(0:11.43)	(0:11.97)	(0:12.89)			

Scratched: Marleedoone (#11), Mr Vista (#1), Mr Brose (#4)

Report Created: Fri 15 March 2024 21:41 GMT+10 (Note: Timing is based on position data)

- [] Ranking at each section and finish
- No data available at this section -0-----

NA No data available SCN Saddle cloth number DNF

Did not finish

DNT Did not track



Page 1/9

	Horse/Jockey Name	Rustic Boom
	Final Rank	1
	Fastest Section Time (Section)	0:08.25 (Overall)
	Top Speed [km/h] (Section)	67.1 (1000m)
	Race State	Finished

Race 3: HAYMES BENCHMARK 65 Handicap - 1100m



Page 2/9

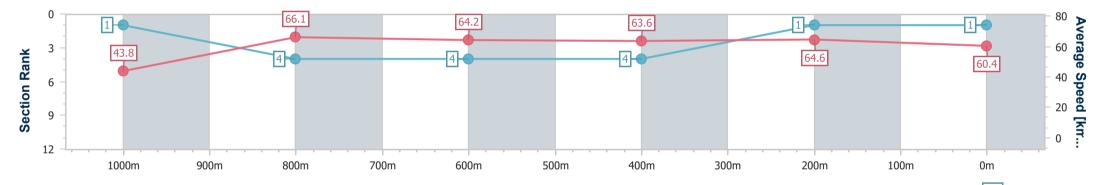
TRIPLESDATA

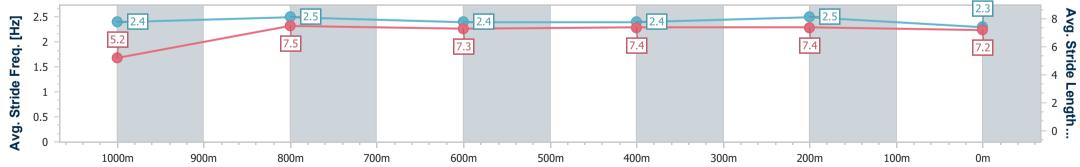
data processed by

15 March 2024 - 18:55 Track Rating: Synthetic, Weather: Fine, Rail Position: True

Section	Overall	1000m	800m	600m	400m	200m				
Section Times	1:05.01 [1] (0:08.25)	0:56.76 [1] (0:10.91)	0:45.85 [4] (0:11.36)	0:34.49 [4] (0:11.46)	0:23.03 [4] (0:11.12)	0:11.91 [1] (0:11.91)				
Average Speed [km/h]	43.8	66.1	64.2	63.6	64.6	60.4				
Top Speed [km/h]	64.2	67.1	66.5	64.7	65.6	63.5				
Avg. Dist. to Rail [m]	6.5	3.8	2.1	1.4	1.8	2.7				
Avg. Stride Freq. [Hz]	2.4	2.5	2.4	2.4	2.5	2.3				
Avg. Stride Length [m]	5.2	7.5	7.3	7.4	7.4	7.2				

RACING QUEENSLAND





Report Created: Fri 15 March 2024 21:41 GMT+10

[] Ranking at each section and finish

-:--- No data available at this section

Horse/Jockey Name	Tow The Line
Final Rank	2
Fastest Section Time (Section)	0:08.39 (Overall)
Top Speed [km/h] (Section)	67.2 (1000m)
Race State	Finished

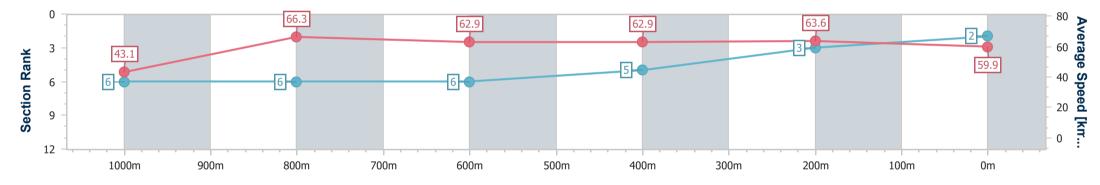
Race 3: HAYMES BENCHMARK 65 Handicap - 1100m

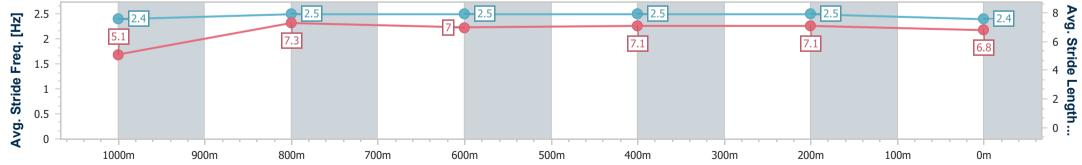


15 March 2024 - 18:55 Track Rating: Synthetic, Weather: Fine, Rail Position: True

Section	Overall	1000m	800m	600m	400m	200m				
Section Times	1:05.42 [2] (0:08.39)	0:57.03 [6] (0:10.88)	0:46.15 [6] (0:11.49)	0:34.66 [6] (0:11.35)	0:23.31 [5] (0:11.28)	0:12.03 [3] (0:12.03)				
Average Speed [km/h]	43.1	66.3	62.9	62.9	63.6	59.9				
Top Speed [km/h]	63.6	67.2	66.0	63.5	64.7	62.3				
Avg. Dist. to Rail [m]	3.1	1.7	0.7	1.6	1.9	3.6				
Avg. Stride Freq. [Hz]	2.4	2.5	2.5	2.5	2.5	2.4				-
Avg. Stride Length [m]	5.1	7.3	7.0	7.1	7.1	6.8				

Ĵ





Report Created: Fri 15 March 2024 21:41 GMT+10

[] Ranking at each section and finish

-:--- No data available at this section

NA No data available



Page 3/9

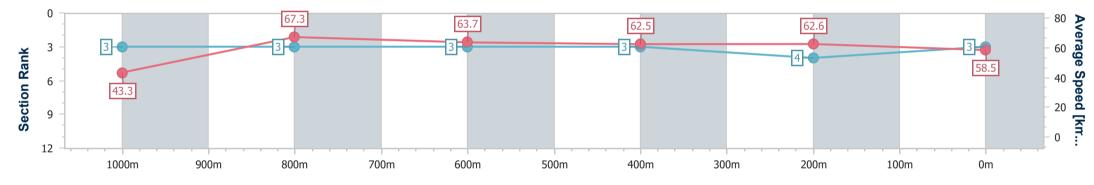
Horse/Jockey Name	Galaxy General	
Final Rank	3	0
Fastest Section Time (Section)	0:08.29 (Overall)	U
Top Speed [km/h] (Section)	68.4 (1000m)	QUEENSLAND
Race State	Finished	

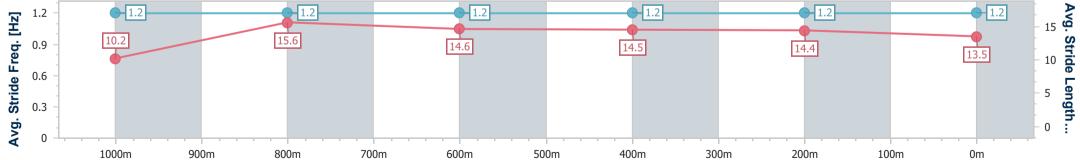
Race 3: HAYMES BENCHMARK 65 Handicap - 1100m



15 March 2024 - 18:55 Track Rating: Synthetic, Weather: Fine, Rail Position: True

Section	Overall	1000m	800m	600m	400m	200m				
Section Times	1:05.66 [3] (0:08.29)	0:57.37 [3] (0:10.74)	0:46.63 [3] (0:11.41)	0:35.22 [3] (0:11.48)	0:23.74 [3] (0:11.48)	0:12.26 [4] (0:12.26)				
Average Speed [km/h]	43.3	67.3	63.7	62.5	62.6	58.5				
Top Speed [km/h]	63.3	68.4	66.3	63.1	63.4	61.8				
Avg. Dist. to Rail [m]	4.3	1.8	1.2	0.5	0.4	2.3				
Avg. Stride Freq. [Hz]	1.2	1.2	1.2	1.2	1.2	1.2				
Avg. Stride Length [m]	10.2	15.6	14.6	14.5	14.4	13.5				





Report Created: Fri 15 March 2024 21:41 GMT+10

[] Ranking at each section and finish

-:--- No data available at this section

NA No data available



Page 4/9

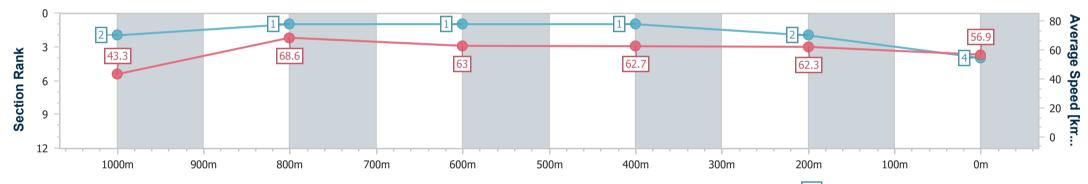
Horse/Jockey Name	Just Looking		
Final Rank	4		Sunshine Co
Fastest Section Time (Section)	0:08.28 (Overall)	U	Race 3: HAYM
Top Speed [km/h] (Section)	70.9 (1000m)		
Race State	Finished		Track Rating: Sy

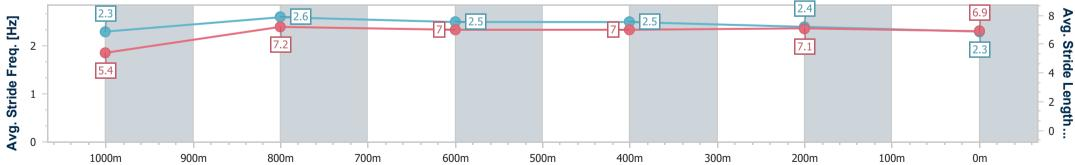
Race 3: HAYMES BENCHMARK 65 Handicap - 1100m



15 March 2024 - 18:55 Track Rating: Synthetic, Weather: Fine, Rail Position: True

	Section	Overall	1000m	800m	600m	400m	200m
	Section Times	1:05.83 [4] (0:08.28)	0:57.55 [2] (0:10.50)	0:47.05 [1] (0:11.42)	0:35.63 [1] (0:11.46)	0:24.17 [1] (0:11.56)	0:12.61 [2] (0:12.61)
A	verage Speed [km/h]	43.3	68.6	63.0	62.7	62.3	56.9
	Top Speed [km/h]	66.5	70.9	66.5	63.2	63.4	60.0
1	Avg. Dist. to Rail [m]	8.5	4.4	0.8	0.2	0.6	0.2
A	vg. Stride Freq. [Hz]	2.3	2.6	2.5	2.5	2.4	2.3
Α	vg. Stride Length [m]	5.4	7.2	7.0	7.0	7.1	6.9





Report Created: Fri 15 March 2024 21:41 GMT+10

[] Ranking at each section and finish

-:--- No data available at this section

NA No data available



Page 5/9

A.	
- 8	

Horse/Jockey Name	Persevere
Final Rank	5
Fastest Section Time (Section)	0:08.45 (Overall)
Top Speed [km/h] (Section)	66.9 (1000m)
Race State	Finished

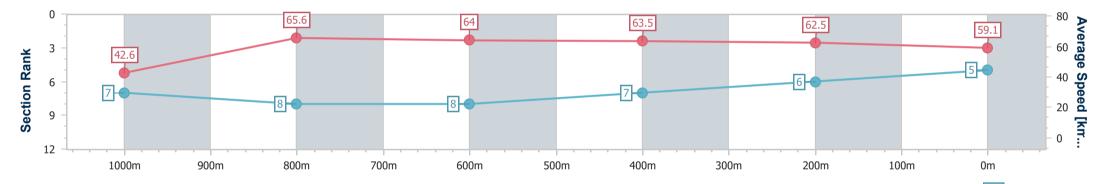
Race 3: HAYMES BENCHMARK 65 Handicap - 1100m

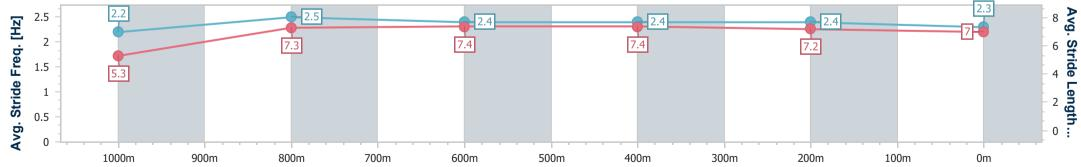


15 March 2024 - 18:55 Track Rating: Synthetic, Weather: Fine, Rail Position: True

Section	Overall	1000m	800m	600m	400m	200m				
Section Times	1:05.91 [5] (0:08.45)	0:57.46 [7] (0:10.95)	0:46.51 [8] (0:11.39)	0:35.12 [8] (0:11.45)	0:23.67 [7] (0:11.52)	0:12.15 [6] (0:12.15)				
Average Speed [km/h]	42.6	65.6	64.0	63.5	62.5	59.1				
Top Speed [km/h]	61.4	66.9	65.8	64.4	63.7	61.9				
Avg. Dist. to Rail [m]	5.5	3.1	1.5	1.3	3.5	4.6				
Avg. Stride Freq. [Hz]	2.2	2.5	2.4	2.4	2.4	2.3				
Avg. Stride Length [m]	5.3	7.3	7.4	7.4	7.2	7.0				

Ĵ





Report Created: Fri 15 March 2024 21:41 GMT+10

[] Ranking at each section and finish

-:--- No data available at this section

NA No data available



Page 6/9

Horse/Jockey Name	Fifty Carats
Final Rank	6
Fastest Section Time (Section)	0:08.51 (Overall)
Top Speed [km/h] (Section)	66.9 (1000m)
Race State	Finished

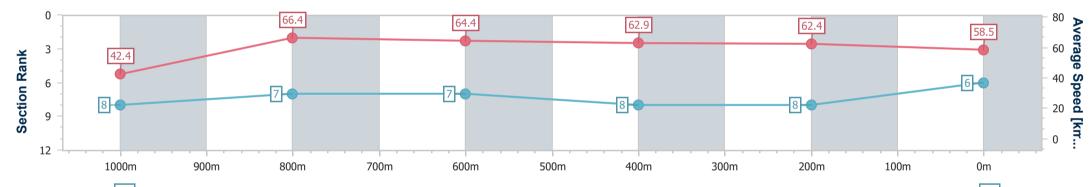
Race 3: HAYMES BENCHMARK 65 Handicap - 1100m

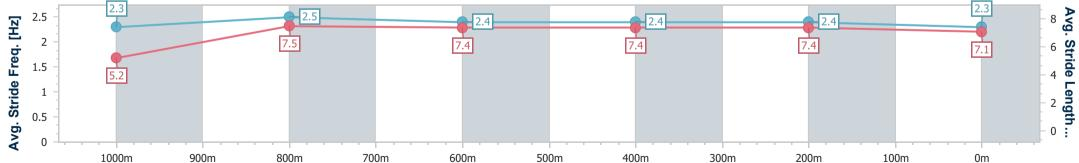


15 March 2024 - 18:55 Track Rating: Synthetic, Weather: Fine, Rail Position: True

Section	Overall	1000m	800m	600m	400m	200m				
Section Times	1:06.18 [6] (0:08.51)	0:57.67 [8] (0:10.88)	0:46.79 [7] (0:11.39)	0:35.40 [7] (0:11.63)	0:23.77 [8] (0:11.53)	0:12.24 [8] (0:12.24)				
Average Speed [km/h]	42.4	66.4	64.4	62.9	62.4	58.5				
Top Speed [km/h]	63.3	66.9	66.9	63.5	64.0	60.9				
Avg. Dist. to Rail [m]	6.6	4.2	2.7	2.2	5.8	8.4				
Avg. Stride Freq. [Hz]	2.3	2.5	2.4	2.4	2.4	2.3				
Avg. Stride Length [m]	5.2	7.5	7.4	7.4	7.4	7.1				

RACING GUEENSLAND





Report Created: Fri 15 March 2024 21:41 GMT+10

[] Ranking at each section and finish

-:--- No data available at this section

NA No data available



Page 7/9

Horse/Jockey Name	Lucky Jess
Final Rank	7
Fastest Section Time (Section)	0:08.38 (Overall)
Top Speed [km/h] (Section)	68.0 (1000m)
Race State	Finished

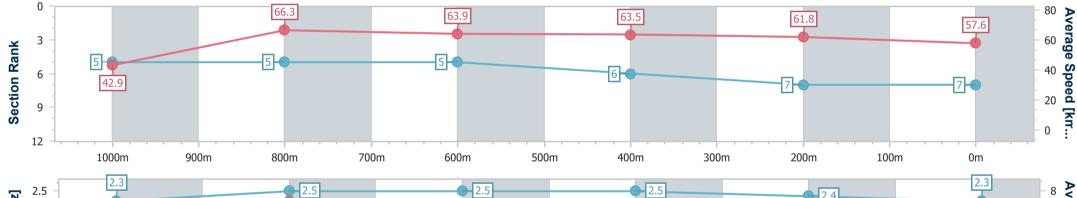
Race 3: HAYMES BENCHMARK 65 Handicap - 1100m

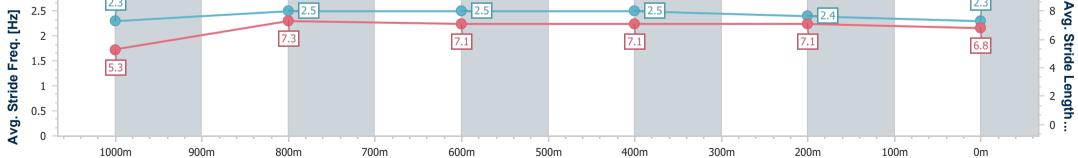


15 March 2024 - 18:55 Track Rating: Synthetic, Weather: Fine, Rail Position: True

Section	Overall	1000m	800m	600m	400m	200m			
Section Times	1:06.26 [7] (0:08.38)	0:57.88 [5] (0:10.88)	0:47.00 [5] (0:11.38)	0:35.62 [5] (0:11.53)	0:24.09 [6] (0:11.65)	0:12.44 [7] (0:12.44)			
Average Speed [km/h]	42.9	66.3	63.9	63.5	61.8	57.6			
Top Speed [km/h]	62.4	68.0	65.9	64.1	63.5	61.0			
Avg. Dist. to Rail [m]	9.9	5.5	1.4	2.5	4.7	6.6			
Avg. Stride Freq. [Hz]	2.3	2.5	2.5	2.5	2.4	2.3			
Avg. Stride Length [m]	5.3	7.3	7.1	7.1	7.1	6.8			

Ĵ





Report Created: Fri 15 March 2024 21:41 GMT+10

[] Ranking at each section and finish

-:--- No data available at this section

NA No data available



Page 8/9

Horse/Jockey Name	Hooks
Final Rank	8
Fastest Section Time (Section)	0:08.29 (Overall)
Top Speed [km/h] (Section)	69.0 (1000m)
Race State	Finished

Race 3: HAYMES BENCHMARK 65 Handicap - 1100m



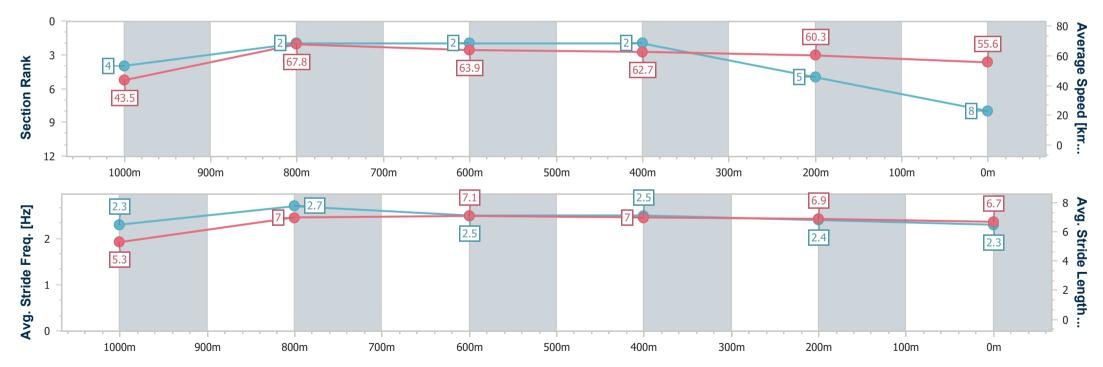
Page 9/9

data processed by

15 March 2024 - 18:55 Track Rating: Synthetic, Weather: Fine, Rail Position: True

	Section	Overall	1000m	800m	600m	400m	200m		
	Section Times	1:06.58 [8] (0:08.29)	0:58.29 [4] (0:10.62)	0:47.67 [2] (0:11.38)	0:36.29 [2] (0:11.43)	0:24.86 [2] (0:11.97)	0:12.89 [5] (0:12.89)		
A	verage Speed [km/h]	43.5	67.8	63.9	62.7	60.3	55.6		
	Top Speed [km/h]	64.1	69.0	66.4	63.4	61.4	58.6		
4	vg. Dist. to Rail [m]	8.0	4.2	1.2	0.4	1.7	1.7		
Α	vg. Stride Freq. [Hz]	2.3	2.7	2.5	2.5	2.4	2.3		
A	vg. Stride Length [m]	5.3	7.0	7.1	7.0	6.9	6.7		

Ĵ



Report Created: Fri 15 March 2024 21:41 GMT+10

[] Ranking at each section and finish

-:--- No data available at this section



Race 4: WHATEVER IT TAKES BENCHMARK 58 Handicap - 2000m

15 March 2024 - 19:25



Track Rating: Synthetic, Weather: Fine, Rail Position: True

Sectio Field		s				Overall 2:05.44 (0:13.68)	1800m 1:51.76 (0:11.30)	1600m 1:40.46 (0:12.21)	1400m 1:28.25 (0:12.81)	1200m 1:15.44 (0:13.13)	1000m 1:02.31 (0:13.23)	800m 0:49.08 (0:12.82)	Last 600m 0:36.26	
Rank	TA	B Horse/Jockey	Barrier	Top Speed [km/h]	Fastest Section									Distance Travelled [m]
1	6	SEERESS	6	65.3	0:11.44	2:05.44 [1]	1:51.41 [4]	1:39.97 [4]	1:27.88 [4]	1:15.04 [4]	1:01.91 [3]	0:48.65 [3]	0:35.85	
		Shania Willis		Overall	1800m	(0:14.03)	(0:11.44)	(0:12.09)	(0:12.84)	(0:13.13)	(0:13.26)	(0:12.80)		
2	4	MAN OF HEART	4	64.2	0:11.43	2:05.77 [2]	1:50.96 [9]	1:39.53 [9]	1:27.61 [9]	1:14.58 [9]	1:01.48 [9]	0:48.27 [9]	0:35.80	-3
		Micheal Hellyer		Overall	1800m	(0:14.81)	(0:11.43)	(0:11.92)	(0:13.03)	(0:13.10)	(0:13.21)	(0:12.47)		
3	3	HEREDITARY	3	64.6	0:11.45	2:05.88 [3]	1:51.95 [3]	1:40.50 [3]	1:28.44 [3]	1:15.52 [3]	1:02.33 [4]	0:49.06 [4]	0:36.27	-9
		Jake Bayliss		Overall	1800m	(0:13.93)	(0:11.45)	(0:12.06)	(0:12.92)	(0:13.19)	(0:13.27)	(0:12.79)		
4	5	ZOUY'S COMET	5	63.8	0:11.60	2:06.52 [4]	1:52.14 [7]	1:40.54 [7]	1:28.60 [7]	1:15.61 [7]	1:02.46 [7]	0:49.23 [7]	0:36.48	-8
		Dale Smith		Overall	1800m	(0:14.38)	(0:11.60)	(0:11.94)	(0:12.99)	(0:13.15)	(0:13.23)	(0:12.75)		
5	9	ROCK WAR	9	64.4	0:11.45	2:06.79 [5]	1:52.66 [5]	1:41.21 [5]	1:29.18 [5]	1:16.22 [5]	1:03.02 [5]	0:49.84 [5]	0:37.03	-12
		Jai Williams		Overall	1800m	(0:14.13)	(0:11.45)	(0:12.03)	(0:12.96)	(0:13.20)	(0:13.18)	(0:12.81)		
6	10	FORCE ME	10	65.1	0:11.37	2:06.81 [6]	1:53.05 [2]	1:41.68 [2]	1:29.55 [2]	1:16.80 [2]	1:03.64 [2]	0:50.32 [2]	0:37.43	-4
		Georgina Cartwright		Overall	1800m	(0:13.76)	(0:11.37)	(0:12.13)	(0:12.75)	(0:13.16)	(0:13.32)	(0:12.89)		
7	2	SNAPOUTOFIT	2	65.6	0:11.30	2:07.56 [7]	1:53.88 [1]	1:42.58 [1]	1:30.37 [1]	1:17.56 [1]	1:04.43 [1]	0:51.20 [1]	0:38.38	-7
		Michael Cahill		1800m	1800m	(0:13.68)	(0:11.30)	(0:12.21)	(0:12.81)	(0:13.13)	(0:13.23)	(0:12.82)		
8	8	PRINCE OF TOKYO	8	64.8	0:11.47	2:07.63 [8]	1:53.03 [8]	1:41.56 [8]	1:29.64 [8]	1:16.69 [8]	1:03.53 [8]	0:50.32 [8]	0:37.57	-3
		Mark Du Plessis		Overall	1800m	(0:14.60)	(0:11.47)	(0:11.92)	(0:12.95)	(0:13.16)	(0:13.21)	(0:12.75)		
9	7	PERSUAL	7	63.3	0:11.65	2:07.63 [9]	1:53.42 [6]	1:41.77 [6]	1:29.73 [6]	1:16.92 [6]	1:03.76 [6]	0:50.56 [6]	0:37.77	+0
		Trudy Thornton		1800m	1800m	(0:14.21)	(0:11.65)	(0:12.04)	(0:12.81)	(0:13.16)	(0:13.20)	(0:12.79)		

Scratched: Never Bird (#1)

Report Created: Fri 15 March 2024 21:41 GMT+10 (Note: Timing is based on position data)

- [] Ranking at each section and finish
- No data available at this section -0-----

NA No data available

- SCN Saddle cloth number DNF
 - Did not finish
- DNT Did not track



Page 1/11



Race 4: WHATEVER IT TAKES BENCHMARK 58 Handicap - 2000m

15 March 2024 - 19:25



Track Rating: Synthetic, Weather: Fine, Rail Position: True

Sectio Field		3				600m 0:36.26 (0:12.34)	400m 0:23.92 (0:11.70)	200m 0:12.22 (0:12.22)		Last 600 0:36.26	
Rank	TAE	B Horse/Jockey	Barrier	Top Speed [km/h]	Fastest Section				Margin		Distance Travelled [m]
1	6	SEERESS	6	65.3	0:11.44	0:35.85 [3]	0:23.85 [3]	0:12.22 [1]	2:05.44	0:35.85	
		Shania Willis		Overall	1800m	(0:12.00)	(0:11.63)	(0:12.22)			
2	4	MAN OF HEART	4	64.2	0:11.43	0:35.80 [7]	0:23.90 [6]	0:12.06 [3]	1.8L	0:35.80	-3
		Micheal Hellyer		Overall	1800m	(0:11.90)	(0:11.84)	(0:12.06)			
3	3	HEREDITARY	3	64.6	0:11.45	0:36.27 [4]	0:24.32 [2]	0:12.47 [2]	2.3L	0:36.27	-9
		Jake Bayliss		Overall	1800m	(0:11.95)	(0:11.85)	(0:12.47)			
4	5	ZOUY'S COMET	5	63.8	0:11.60	0:36.48 [8]	0:24.28 [7]	0:12.32 [7]	6.1L	0:36.48	-8
		Dale Smith		Overall	1800m	(0:12.20)	(0:11.96)	(0:12.32)			
5	9	ROCK WAR	9	64.4	0:11.45	0:37.03 [5]	0:24.95 [5]	0:12.71 [6]	7.6L	0:37.03	-12
		Jai Williams		Overall	1800m	(0:12.08)	(0:12.24)	(0:12.71)			
6	10	FORCE ME	10	65.1	0:11.37	0:37.43 [2]	0:25.12 [4]	0:12.80 [5]	7.7L	0:37.43	-4
		Georgina Cartwright		Overall	1800m	(0:12.31)	(0:12.32)	(0:12.80)			
7	2	SNAPOUTOFIT	2	65.6	0:11.30	0:38.38 [1]	0:26.04 [1]	0:13.57 [4]	12L	0:38.38	-7
		Michael Cahill		1800m	1800m	(0:12.34)	(0:12.47)	(0:13.57)			
8	8	PRINCE OF TOKYO	8	64.8	0:11.47	0:37.57 [9]	0:25.24 [9]	0:12.90 [8]	12.3L	0:37.57	-3
		Mark Du Plessis		Overall	1800m	(0:12.33)	(0:12.34)	(0:12.90)			
9	7	PERSUAL	7	63.3	0:11.65	0:37.77 [6]	0:25.39 [8]	0:12.88 [9]	12.4L	0:37.77	+0
		Trudy Thornton		1800m	1800m	(0:12.38)	(0:12.51)	(0:12.88)			

Scratched: Never Bird (#1)

Report Created: Fri 15 March 2024 21:41 GMT+10 (Note: Timing is based on position data)

- [] Ranking at each section and finish
- -:--- No data available at this section

NA No data available

SCN Saddle cloth number DNF Did not finish

DNT Did not track



Page 2/11

Horse/Jockey Name	Seeress
Final Rank	1
Fastest Section Time (Section)	0:11.44 (1800m)
Top Speed [km/h] (Section)	65.3 (Overall)
Race State	Finished

Sunshine Coast Poly Track QLD Professional

Race 4: WHATEVER IT TAKES BENCHMARK 58 Handicap -2000m



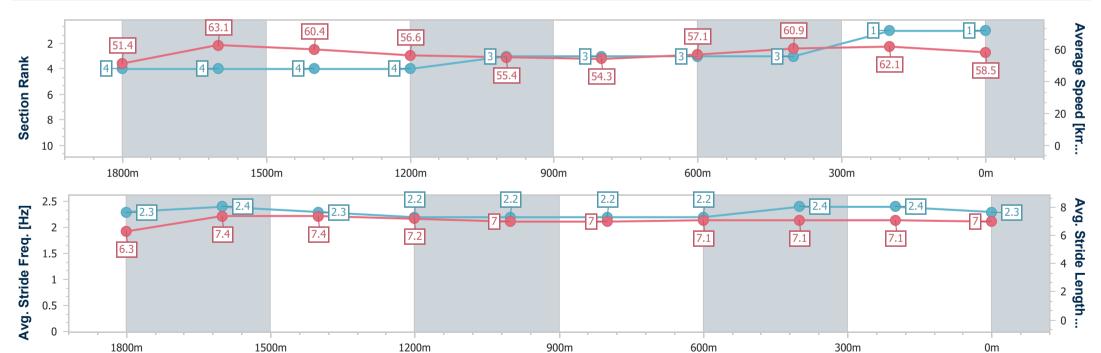
Page 3/11

TRIPLESDATA

15 March 2024 - 19:25 Track Rating: Synthetic, Weather: Fine, Rail Position: True

data processed by

Section	Overall	1800m	1600m	1400m	1200m	1000m	800m	600m	400m	200m		
Section Times	2:05.44 [1] (0:14.03)	1:51.41 [4] (0:11.44)	1:39.97 [4] (0:12.09)	1:27.88 [4] (0:12.84)	1:15.04 [4] (0:13.13)	1:01.91 [3] (0:13.26)	0:48.65 [3] (0:12.80)	0:35.85 [3] (0:12.00)	0:23.85 [3] (0:11.63)	0:12.22 [1] (0:12.22)		
Average Speed [km/h]	51.4	63.1	60.4	56.6	55.4	54.3	57.1	60.9	62.1	58.5		
Top Speed [km/h]	65.3	64.5	62.1	58.7	56.3	55.3	58.8	62.8	62.8	61.0		
Avg. Dist. to Rail [m]	4.1	0.7	2.7	3.4	2.7	2.5	2.1	2.0	4.8	5.4		
Avg. Stride Freq. [Hz]	2.3	2.4	2.3	2.2	2.2	2.2	2.2	2.4	2.4	2.3		
Avg. Stride Length [m]	6.3	7.4	7.4	7.2	7.0	7.0	7.1	7.1	7.1	7.0		



Report Created: Fri 15 March 2024 21:41 GMT+10

[] Ranking at each section and finish

No data available at this section -0----

No data available NA

Horse/Jockey Name	Man Of Heart
Final Rank	2
Fastest Section Time (Section)	0:11.43 (1800m)
Top Speed [km/h] (Section)	64.2 (Overall)
Race State	Finished





15 March 2024 - 19:25 Track Rating: Synthetic, Weather: Fine, Rail Position: True

300m

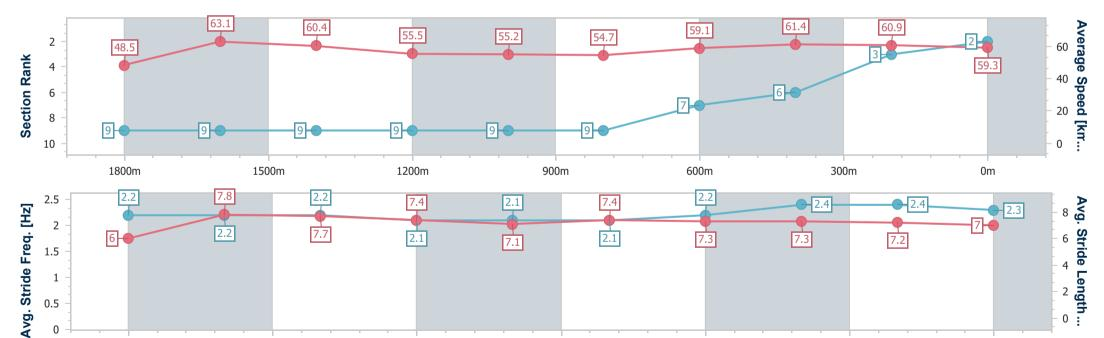
data processed by

0m

TRIPLESDATA

Page 4/11

Section	Overall	1800m	1600m	1400m	1200m	1000m	800m	600m	400m	200m		
Section Times	2:05.77 [2] (0:14.81)	1:50.96 [9] (0:11.43)	1:39.53 [9] (0:11.92)	1:27.61 [9] (0:13.03)	1:14.58 [9] (0:13.10)	1:01.48 [9] (0:13.21)	0:48.27 [9] (0:12.47)	0:35.80 [7] (0:11.90)	0:23.90 [6] (0:11.84)	0:12.06 [3] (0:12.06)		
Average Speed [km/h]	48.5	63.1	60.4	55.5	55.2	54.7	59.1	61.4	60.9	59.3		
Top Speed [km/h]	64.2	63.8	61.7	57.5	55.9	55.8	60.9	62.3	62.2	60.5		
Avg. Dist. to Rail [m]	0.9	0.3	0.4	2.1	2.1	3.0	3.4	2.4	5.1	5.7		
Avg. Stride Freq. [Hz]	2.2	2.2	2.2	2.1	2.1	2.1	2.2	2.4	2.4	2.3		
Avg. Stride Length [m]	6.0	7.8	7.7	7.4	7.1	7.4	7.3	7.3	7.2	7.0		



900m

600m

Report Created: Fri 15 March 2024 21:41 GMT+10

1500m

1200m

[] Ranking at each section and finish

1800m

No data available at this section -0----

No data available NA

0

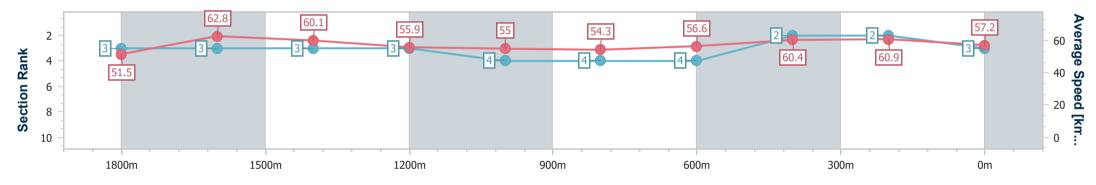
7

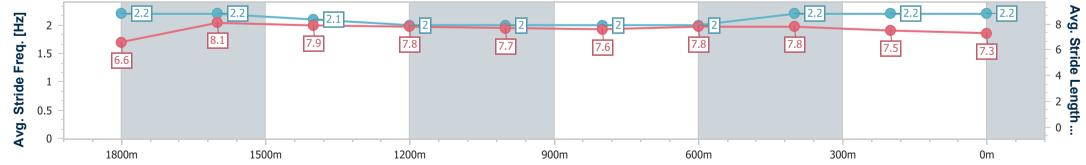
Horse/Jockey Name	Hereditary
Final Rank	3
Fastest Section Time (Section)	0:11.45 (1800m)
Top Speed [km/h] (Section)	64.6 (Overall)
Race State	Finished

SCTC SUNSHINE COAST TURF CLUB

15 March 2024 - 19:25 Track Rating: Synthetic, Weather: Fine, Rail Position: True

Section	Overall	1800m	1600m	1400m	1200m	1000m	800m	600m	400m	200m		
Section Times	2:05.88 [3] (0:13.93)	1:51.95 [3] (0:11.45)	1:40.50 [3] (0:12.06)	1:28.44 [3] (0:12.92)	1:15.52 [3] (0:13.19)	1:02.33 [4] (0:13.27)	0:49.06 [4] (0:12.79)	0:36.27 [4] (0:11.95)	0:24.32 [2] (0:11.85)	0:12.47 [2] (0:12.47)		
Average Speed [km/h]	51.5	62.8	60.1	55.9	55.0	54.3	56.6	60.4	60.9	57.2		
Top Speed [km/h]	64.6	64.3	61.9	57.1	55.8	55.3	58.9	61.6	61.7	59.2		
Avg. Dist. to Rail [m]	1.6	0.7	0.8	1.7	1.8	1.7	1.3	0.3	2.6	3.0		
Avg. Stride Freq. [Hz]	2.2	2.2	2.1	2.0	2.0	2.0	2.0	2.2	2.2	2.2		
Avg. Stride Length [m]	6.6	8.1	7.9	7.8	7.7	7.6	7.8	7.8	7.5	7.3		





Report Created: Fri 15 March 2024 21:41 GMT+10

[] Ranking at each section and finish


-:--- No data available at this section

NA No data available



Page 5/11

Horse/Jockey Name	Zouy's Comet
Final Rank	4
Fastest Section Time (Section)	0:11.60 (1800m)
Top Speed [km/h] (Section)	63.8 (Overall)
Race State	Finished

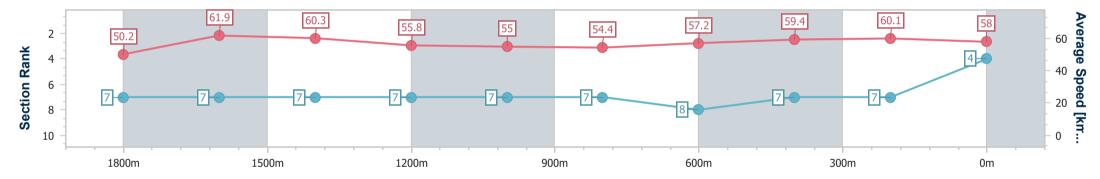


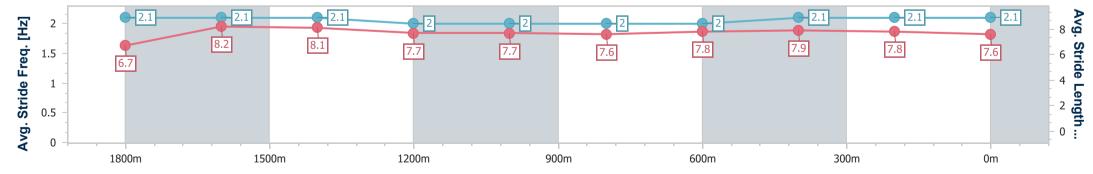
Race 4: WHATEVER IT TAKES BENCHMARK 58 Handicap -2000m



15 March 2024 - 19:25 Track Rating: Synthetic, Weather: Fine, Rail Position: True

Section	Overall	1800m	1600m	1400m	1200m	1000m	800m	600m	400m	200m		
Section Times	2:06.52 [4] (0:14.38)	1:52.14 [7] (0:11.60)	1:40.54 [7] (0:11.94)	1:28.60 [7] (0:12.99)	1:15.61 [7] (0:13.15)	1:02.46 [7] (0:13.23)	0:49.23 [7] (0:12.75)	0:36.48 [8] (0:12.20)	0:24.28 [7] (0:11.96)	0:12.32 [7] (0:12.32)		
Average Speed [km/h]	50.2	61.9	60.3	55.8	55.0	54.4	57.2	59.4	60.1	58.0		
Top Speed [km/h]	63.8	62.9	62.1	57.2	55.4	55.8	59.4	61.2	61.2	59.2		
Avg. Dist. to Rail [m]	1.9	0.7	0.5	2.1	2.1	1.9	1.9	0.7	2.3	3.9		
Avg. Stride Freq. [Hz]	2.1	2.1	2.1	2.0	2.0	2.0	2.0	2.1	2.1	2.1		
Avg. Stride Length [m]	6.7	8.2	8.1	7.7	7.7	7.6	7.8	7.9	7.8	7.6		





Report Created: Fri 15 March 2024 21:41 GMT+10

[] Ranking at each section and finish

No data available at this section -0----

No data available NA



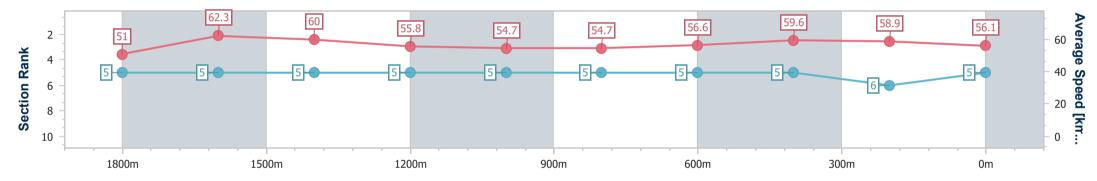
Page 6/11

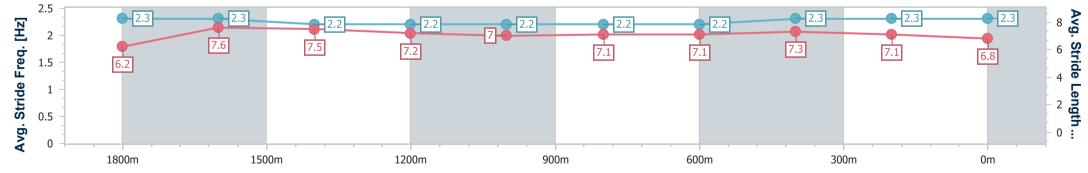
Horse/Jockey Name	Rock War
Final Rank	5
Fastest Section Time (Section)	0:11.45 (1800m)
Top Speed [km/h] (Section)	64.4 (Overall)
Race State	Finished



15 March 2024 - 19:25 Track Rating: Synthetic, Weather: Fine, Rail Position: True

Section	Overall	1800m	1600m	1400m	1200m	1000m	800m	600m	400m	200m		
Section Times	2:06.79 [5] (0:14.13)	1:52.66 [5] (0:11.45)	1:41.21 [5] (0:12.03)	1:29.18 [5] (0:12.96)	1:16.22 [5] (0:13.20)	1:03.02 [5] (0:13.18)	0:49.84 [5] (0:12.81)	0:37.03 [5] (0:12.08)	0:24.95 [5] (0:12.24)	0:12.71 [6] (0:12.71)		
Average Speed [km/h]	51.0	62.3	60.0	55.8	54.7	54.7	56.6	59.6	58.9	56.1		
Top Speed [km/h]	64.4	64.1	61.1	57.2	55.2	55.2	58.7	61.2	60.3	57.7		
Avg. Dist. to Rail [m]	1.8	1.4	0.6	1.8	1.6	1.6	1.2	0.6	0.4	0.4		
Avg. Stride Freq. [Hz]	2.3	2.3	2.2	2.2	2.2	2.2	2.2	2.3	2.3	2.3		
Avg. Stride Length [m]	6.2	7.6	7.5	7.2	7.0	7.1	7.1	7.3	7.1	6.8		





Report Created: Fri 15 March 2024 21:41 GMT+10

[] Ranking at each section and finish

-:--- No data available at this section

NA No data available



Page 7/11

Horse/Jockey Name	Force Me
Final Rank	6
Fastest Section Time (Section)	0:11.37 (1800m)
Top Speed [km/h] (Section)	65.1 (Overall)
Race State	Finished



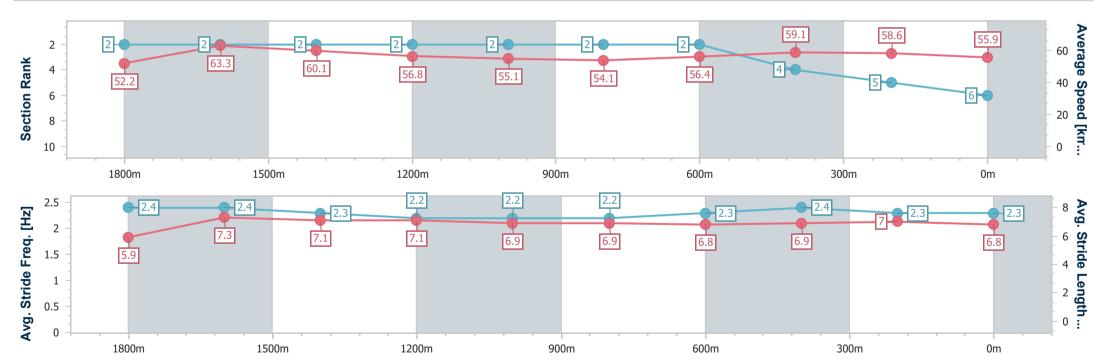
Page 8/11

TRIPLESDATA

15 March 2024 - 19:25 Track Rating: Synthetic, Weather: Fine, Rail Position: True

data processed by

Section	Overall	1800m	1600m	1400m	1200m	1000m	800m	600m	400m	200m		
Section Times	2:06.81 [6] (0:13.76)	1:53.05 [2] (0:11.37)	1:41.68 [2] (0:12.13)	1:29.55 [2] (0:12.75)	1:16.80 [2] (0:13.16)	1:03.64 [2] (0:13.32)	0:50.32 [2] (0:12.89)	0:37.43 [2] (0:12.31)	0:25.12 [4] (0:12.32)	0:12.80 [5] (0:12.80)		
Average Speed [km/h]	52.2	63.3	60.1	56.8	55.1	54.1	56.4	59.1	58.6	55.9		
Top Speed [km/h]	65.1	64.8	61.5	58.5	55.9	55.0	58.1	60.9	59.9	57.2		
Avg. Dist. to Rail [m]	6.4	0.5	1.6	2.7	2.7	2.8	1.9	1.2	2.6	2.1		
Avg. Stride Freq. [Hz]	2.4	2.4	2.3	2.2	2.2	2.2	2.3	2.4	2.3	2.3		
Avg. Stride Length [m]	5.9	7.3	7.1	7.1	6.9	6.9	6.8	6.9	7.0	6.8		



Report Created: Fri 15 March 2024 21:41 GMT+10

[] Ranking at each section and finish

-:--- No data available at this section

1	

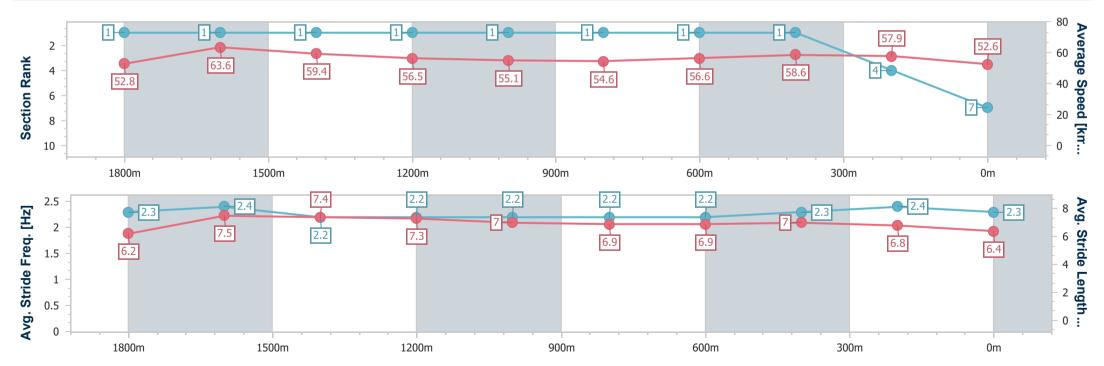
Horse/Jockey Name	Snapoutofit
Final Rank	7
Fastest Section Time (Section)	0:11.30 (1800m)
Top Speed [km/h] (Section)	65.6 (1800m)
Race State	Finished



15 March 2024 - 19:25 Track Rating: Synthetic, Weather: Fine, Rail Position: True

Section	Overall	1800m	1600m	1400m	1200m	1000m	800m	600m	400m	200m		
Section Times	2:07.56 [7] (0:13.68)	1:53.88 [1] (0:11.30)	1:42.58 [1] (0:12.21)	1:30.37 [1] (0:12.81)	1:17.56 [1] (0:13.13)	1:04.43 [1] (0:13.23)	0:51.20 [1] (0:12.82)	0:38.38 [1] (0:12.34)	0:26.04 [1] (0:12.47)	0:13.57 [4] (0:13.57)		
Average Speed [km/h]	52.8	63.6	59.4	56.5	55.1	54.6	56.6	58.6	57.9	52.6		
Top Speed [km/h]	65.5	65.6	61.0	58.0	56.1	55.3	58.9	59.5	59.1	55.9		
Avg. Dist. to Rail [m]	4.9	0.8	1.1	2.6	2.6	1.9	1.2	0.9	2.2	1.8		
Avg. Stride Freq. [Hz]	2.3	2.4	2.2	2.2	2.2	2.2	2.2	2.3	2.4	2.3		
Avg. Stride Length [m]	6.2	7.5	7.4	7.3	7.0	6.9	6.9	7.0	6.8	6.4		

Ĵ



Report Created: Fri 15 March 2024 21:41 GMT+10

[] Ranking at each section and finish

-:--- No data available at this section

NA No data available



Page 9/11

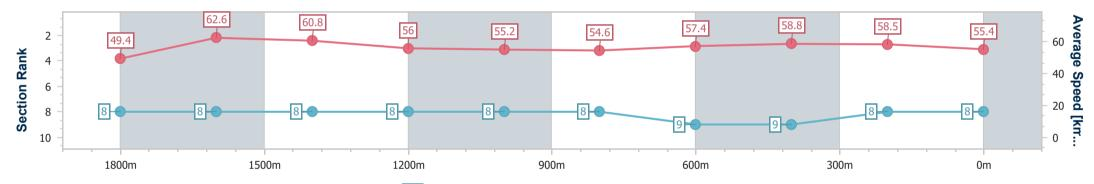
Horse/Jockey Name	Prince Of Tokyo
Final Rank	8
Fastest Section Time (Section)	0:11.47 (1800m)
Top Speed [km/h] (Section)	64.8 (Overall)
Race State	Finished

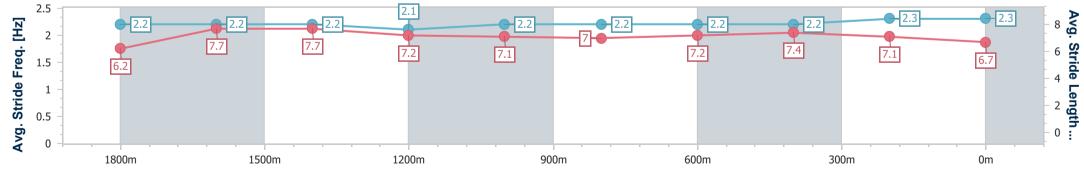




15 March 2024 - 19:25 Track Rating: Synthetic, Weather: Fine, Rail Position: True

Section	Overall	1800m	1600m	1400m	1200m	1000m	800m	600m	400m	200m		
Section Times	2:07.63 [8] (0:14.60)	1:53.03 [8] (0:11.47)	1:41.56 [8] (0:11.92)	1:29.64 [8] (0:12.95)	1:16.69 [8] (0:13.16)	1:03.53 [8] (0:13.21)	0:50.32 [8] (0:12.75)	0:37.57 [9] (0:12.33)	0:25.24 [9] (0:12.34)	0:12.90 [8] (0:12.90)		
Average Speed [km/h]	49.4	62.6	60.8	56.0	55.2	54.6	57.4	58.8	58.5	55.4		
Top Speed [km/h]	64.8	63.3	62.3	57.9	55.7	55.5	59.3	59.6	59.3	57.7		
Avg. Dist. to Rail [m]	3.1	0.4	1.2	3.0	2.8	3.1	2.4	1.3	4.7	4.1		
Avg. Stride Freq. [Hz]	2.2	2.2	2.2	2.1	2.2	2.2	2.2	2.2	2.3	2.3		
Avg. Stride Length [m]	6.2	7.7	7.7	7.2	7.1	7.0	7.2	7.4	7.1	6.7		





Report Created: Fri 15 March 2024 21:41 GMT+10

[] Ranking at each section and finish

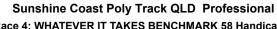
-:--- No data available at this section

NA No data available



Page 10/11

Horse/Jockey Name	Persual
Final Rank	9
Fastest Section Time (Section)	0:11.65 (1800m)
Top Speed [km/h] (Section)	63.3 (1800m)
Race State	Finished

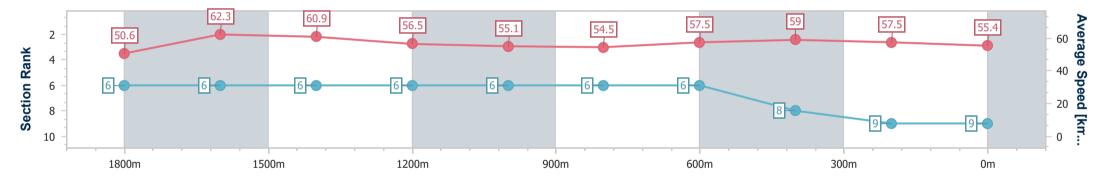


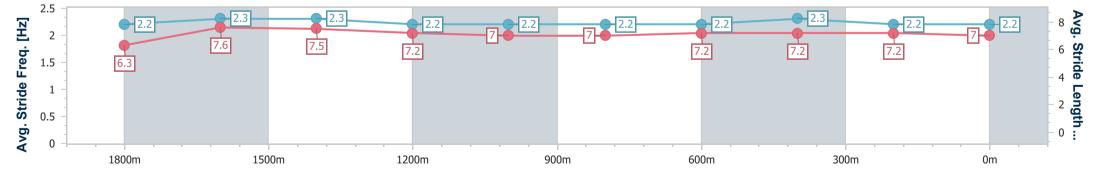
Race 4: WHATEVER IT TAKES BENCHMARK 58 Handicap - 2000m



15 March 2024 - 19:25 Track Rating: Synthetic, Weather: Fine, Rail Position: True

Section	Overall	1800m	1600m	1400m	1200m	1000m	800m	600m	400m	200m	
Section Times	2:07.63 [9] (0:14.21)	1:53.42 [6] (0:11.65)	1:41.77 [6] (0:12.04)	1:29.73 [6] (0:12.81)	1:16.92 [6] (0:13.16)	1:03.76 [6] (0:13.20)	0:50.56 [6] (0:12.79)	0:37.77 [6] (0:12.38)	0:25.39 [8] (0:12.51)	0:12.88 [9] (0:12.88)	
Average Speed [km/h]	50.6	62.3	60.9	56.5	55.1	54.5	57.5	59.0	57.5	55.4	
Top Speed [km/h]	63.2	63.3	62.8	58.2	55.9	55.8	59.4	59.4	59.4	57.0	
Avg. Dist. to Rail [m]	3.4	1.3	2.6	2.7	2.4	3.1	2.8	1.8	3.9	2.8	
Avg. Stride Freq. [Hz]	2.2	2.3	2.3	2.2	2.2	2.2	2.2	2.3	2.2	2.2	
Avg. Stride Length [m]	6.3	7.6	7.5	7.2	7.0	7.0	7.2	7.2	7.2	7.0	





Report Created: Fri 15 March 2024 21:41 GMT+10

[] Ranking at each section and finish

-:--- No data available at this section

NA No data available



Page 11/11



Race 5: 24/7 ACCESS BENCHMARK 58 Handicap - 1400m

15 March 2024 - 20:00



Track Rating: Synthetic, Weather: Fine, Rail Position: True

Section Field		i				Overall 1:24.92 (0:13.57)	1200m 1:11.35 (0:11.39)	1000m 0:59.96 (0:11.90)	800m 0:48.06 (0:11.98)	600m 0:36.08 (0:12.07)	400m 0:24.01 (0:11.85)	Last 600m 0:36.08	
Rank	TAB	Horse/Jockey	Barrier	Top Speed [km/h]	Fastest Section								Distance Travelled [m]
1	3	HE'S ESSENTIAL	3	65.8	0:11.39	1:24.92 [1]	1:11.35 [1]	0:59.96 [1]	0:48.06 [1]	0:36.08 [1]	0:24.01 [1]	0:36.08	
		Nikita Beriman		Overall	1200m	(0:13.57)	(0:11.39)	(0:11.90)	(0:11.98)	(0:12.07)	(0:11.85)		
2	2	ENTERPRISE LASSIE	2	67.2	0:11.39	1:24.94 [2]	1:11.24 [3]	0:59.85 [2]	0:48.01 [3]	0:36.00 [2]	0:23.90 [2]	0:36.00	+7
		Cody Collis		Overall	1200m	(0:13.70)	(0:11.39)	(0:11.84)	(0:12.01)	(0:12.10)	(0:11.82)		
3	6	ASTERN VILLA	6	64.9	0:11.48	1:24.98 [3]	1:11.36 [2]	0:59.88 [3]	0:48.07 [2]	0:35.96 [3]	0:23.82 [3]	0:35.96	+11
		Mark Du Plessis		Overall	1200m	(0:13.62)	(0:11.48)	(0:11.81)	(0:12.11)	(0:12.14)	(0:11.71)		
4	1	ROCKED	1	65.2	0:11.46	1:25.63 [4]	1:11.34 [7]	0:59.88 [8]	0:48.22 [7]	0:36.16 [7]	0:24.28 [6]	0:36.16	+7
		Chris Meehan		Overall	1200m	(0:14.29)	(0:11.46)	(0:11.66)	(0:12.06)	(0:11.88)	(0:11.93)		
5	9	CLAUDIUS	9	65.5	0:11.16	1:25.66 [5]	1:11.21 [8]	1:00.05 [6]	0:48.50 [6]	0:36.30 [6]	0:24.14 [7]	0:36.30	+15
		Casey Waddell		1200m	1200m	(0:14.45)	(0:11.16)	(0:11.55)	(0:12.20)	(0:12.16)	(0:11.92)		
6	4	BAMBALAM	4	65.9	0:11.32	1:26.38 [6]	1:12.43 [5]	1:01.11 [5]	0:49.32 [5]	0:37.10 [5]	0:25.05 [4]	0:37.10	+12
		Shania Willis		1200m	1200m	(0:13.95)	(0:11.32)	(0:11.79)	(0:12.22)	(0:12.05)	(0:12.06)		
7	8	AWESOME MOON	8	64.1	0:11.60	1:26.67 [7]	1:12.58 [6]	1:00.98 [7]	0:49.19 [8]	0:36.90 [8]	0:24.88 [8]	0:36.90	-1
		Jake Bayliss		Overall	1200m	(0:14.09)	(0:11.60)	(0:11.79)	(0:12.29)	(0:12.02)	(0:12.15)		
8	10	THE BRUMBY	10	64.9	0:11.42	1:27.06 [8]	1:13.34 [4]	1:01.92 [4]	0:50.02 [4]	0:37.86 [4]	0:25.73 [5]	0:37.86	+1
		Micheal Hellyer		1200m	1200m	(0:13.72)	(0:11.42)	(0:11.90)	(0:12.16)	(0:12.13)	(0:12.39)		

Scratched: Negation (#5), Kellers Shelter (#7), Mussel Lines (#11)

Report Created: Fri 15 March 2024 21:43 GMT+10 (Note: Timing is based on position data)

- [] Ranking at each section and finish
- -:--- No data available at this section

NA No data available

SCN Saddle cloth number DNF Did not finish

DNT Did not track



Page 1/10



Race 5: 24/7 ACCESS BENCHMARK 58 Handicap - 1400m

15 March 2024 - 20:00



Track Rating: Synthetic, Weather: Fine, Rail Position: True

Section Field		5				200m 0:12.16 (0:12.16)			Last 600m 0:36.08	
Rank	TAE	3 Horse/Jockey	Barrier	· Top Speed [km/h]	Fastest Section		Margin			Distance Travelled [m]
1	3	HE'S ESSENTIAL	3	65.8	0:11.39	0:12.16 [1]	1:24.92		0:36.08	
		Nikita Beriman		Overall	1200m	(0:12.16)				
2	2	ENTERPRISE LASSIE	2	67.2	0:11.39	0:12.08 [2]	0.1L		0:36.00	+7
		Cody Collis		Overall	1200m	(0:12.08)				
3	6	ASTERN VILLA	6	64.9	0:11.48	0:12.11 [3]	0.3L		0:35.96	+11
		Mark Du Plessis		Overall	1200m	(0:12.11)				
4	1	ROCKED	1	65.2	0:11.46	0:12.35 [4]	4.1L		0:36.16	+7
		Chris Meehan		Overall	1200m	(0:12.35)				
5	9	CLAUDIUS	9	65.5	0:11.16	0:12.22 [6]	4.3L		0:36.30	+15
		Casey Waddell		1200m	1200m	(0:12.22)				
6	4	BAMBALAM	4	65.9	0:11.32	0:12.99 [5]	8.3L		0:37.10	+12
		Shania Willis		1200m	1200m	(0:12.99)				
7	8	AWESOME MOON	8	64.1	0:11.60	0:12.73 [8]	9.8L		0:36.90	-1
		Jake Bayliss		Overall	1200m	(0:12.73)				
8	10	THE BRUMBY	10	64.9	0:11.42	0:13.34 [7]	12.1L		0:37.86	+1
		Micheal Hellyer		1200m	1200m	(0:13.34)				

Scratched: Negation (#5), Kellers Shelter (#7), Mussel Lines (#11)

Report Created: Fri 15 March 2024 21:43 GMT+10 (Note: Timing is based on position data)

- [] Ranking at each section and finish
- -:--- No data available at this section

NA No data available

SCNSaddle cloth numberDNFDid not finish

DNT Did not track



Page 2/10

1

Horse/Jockey Name	He's Essential
Final Rank	1
Fastest Section Time (Section)	0:11.39 (1200m)
Top Speed [km/h] (Section)	65.8 (Overall)
Race State	Finished

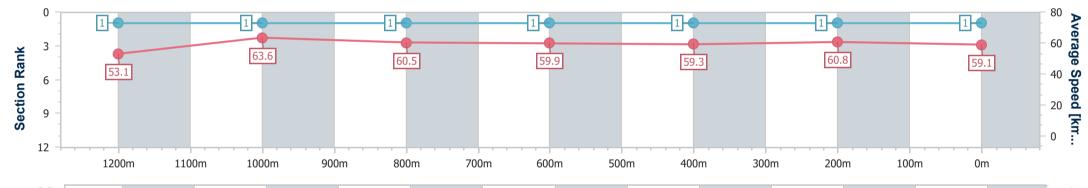
Sunshine Coast Poly Track QLD Professional

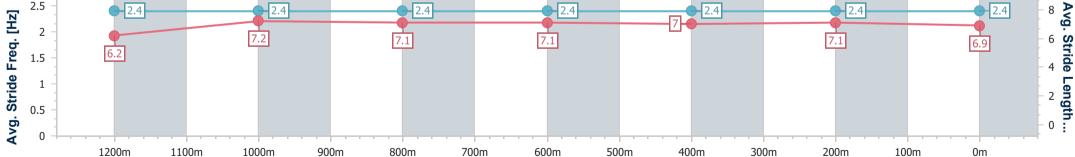
Race 5: 24/7 ACCESS BENCHMARK 58 Handicap - 1400m



15 March 2024 - 20:00 Track Rating: Synthetic, Weather: Fine, Rail Position: True

Section	Overall	1200m	1000m	800m	600m	400m	200m
Section Times	1:24.92 [1] (0:13.57)	1:11.35 [1] (0:11.39)	0:59.96 [1] (0:11.90)	0:48.06 [1] (0:11.98)	0:36.08 [1] (0:12.07)	0:24.01 [1] (0:11.85)	0:12.16 [1] (0:12.16)
Average Speed [km/h]	53.1	63.6	60.5	59.9	59.3	60.8	59.1
Top Speed [km/h]	65.8	65.6	61.5	61.2	60.7	62.0	60.9
Avg. Dist. to Rail [m]	5.1	0.9	0.3	0.5	0.8	0.4	0.7
Avg. Stride Freq. [Hz]	2.4	2.4	2.4	2.4	2.4	2.4	2.4
Avg. Stride Length [m]	6.2	7.2	7.1	7.1	7.0	7.1	6.9





Report Created: Fri 15 March 2024 21:43 GMT+10

[] Ranking at each section and finish

-:--- No data available at this section

NA No data available



Page 3/10

Horse/Jockey Name	Enterprise Lassie
Final Rank	2
Fastest Section Time (Section)	0:11.39 (1200m)
Top Speed [km/h] (Section)	67.2 (Overall)
Race State	Finished

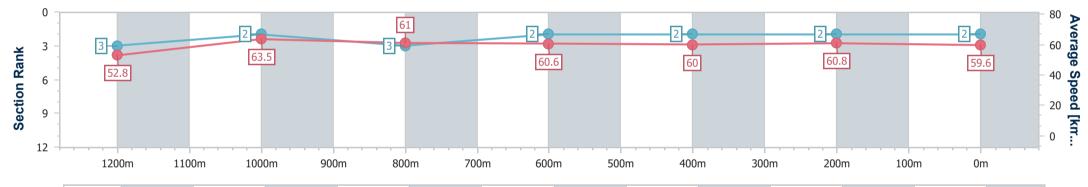
Sunshine Coast Poly Track QLD Professional

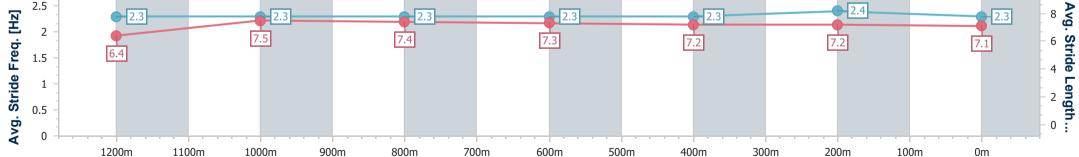
Race 5: 24/7 ACCESS BENCHMARK 58 Handicap - 1400m 15 March 2024 - 20:00



Track Rating: Synthetic, Weather: Fine, Rail Position: True

Section	Overall	1200m	1000m	800m	600m	400m	200m			
Section Times	1:24.94 [2] (0:13.70)	1:11.24 [3] (0:11.39)	0:59.85 [2] (0:11.84)	0:48.01 [3] (0:12.01)	0:36.00 [2] (0:12.10)	0:23.90 [2] (0:11.82)	0:12.08 [2] (0:12.08)			
Average Speed [km/h]	52.8	63.5	61.0	60.6	60.0	60.8	59.6			
Top Speed [km/h]	67.2	66.5	61.6	61.8	61.4	61.7	60.7			
Avg. Dist. to Rail [m]	6.5	2.4	2.0	1.5	1.1	1.4	2.7			
Avg. Stride Freq. [Hz]	2.3	2.3	2.3	2.3	2.3	2.4	2.3			
Avg. Stride Length [m]	6.4	7.5	7.4	7.3	7.2	7.2	7.1			





Report Created: Fri 15 March 2024 21:43 GMT+10

[] Ranking at each section and finish

No data available at this section -0----

No data available NA



Page 4/10

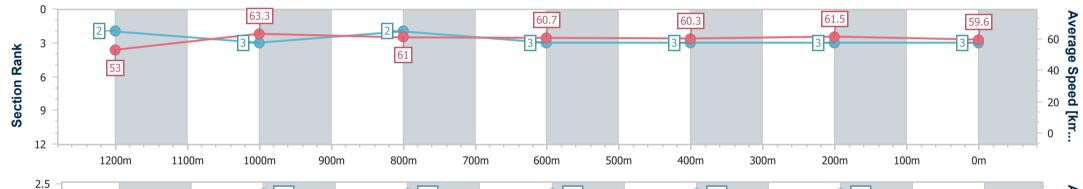
Horse/Jockey Name	Astern Villa
Final Rank	3
Fastest Section Time (Section)	0:11.48 (1200m)
Top Speed [km/h] (Section)	64.9 (Overall)
Race State	Finished

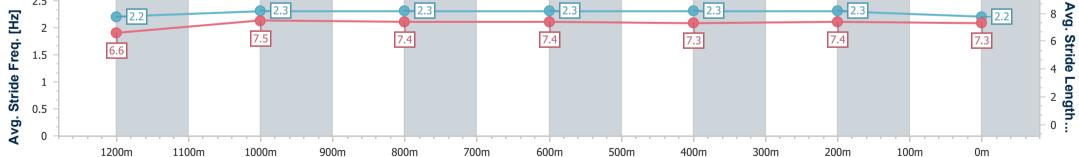
Race 5: 24/7 ACCESS BENCHMARK 58 Handicap - 1400m



15 March 2024 - 20:00 Track Rating: Synthetic, Weather: Fine, Rail Position: True

Section	Overall	1200m	1000m	800m	600m	400m	200m
Section Times	1:24.98 [3] (0:13.62)	1:11.36 [2] (0:11.48)	0:59.88 [3] (0:11.81)	0:48.07 [2] (0:12.11)	0:35.96 [3] (0:12.14)	0:23.82 [3] (0:11.71)	0:12.11 [3] (0:12.11)
Average Speed [km/h]	53.0	63.3	61.0	60.7	60.3	61.5	59.6
Top Speed [km/h]	64.9	64.5	62.1	61.3	60.9	62.0	61.2
Avg. Dist. to Rail [m]	4.6	3.0	3.4	3.2	2.3	2.2	3.5
Avg. Stride Freq. [Hz]	2.2	2.3	2.3	2.3	2.3	2.3	2.2
Avg. Stride Length [m]	6.6	7.5	7.4	7.4	7.3	7.4	7.3





Report Created: Fri 15 March 2024 21:43 GMT+10

[] Ranking at each section and finish

-:--- No data available at this section

NA No data available



Page 5/10

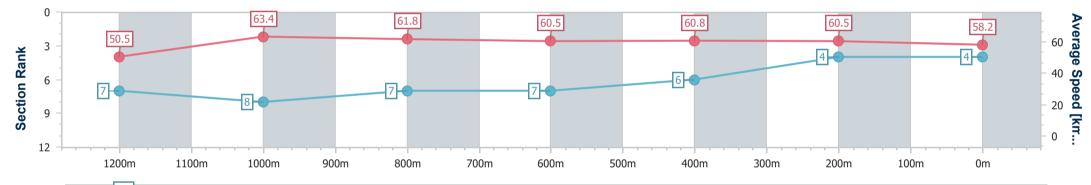
Horse/Jockey Name	Rocked
Final Rank	4
Fastest Section Time (Section)	0:11.46 (1200m)
Top Speed [km/h] (Section)	65.2 (Overall)
Race State	Finished

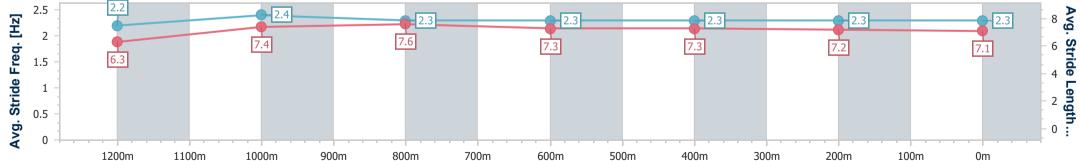
Race 5: 24/7 ACCESS BENCHMARK 58 Handicap - 1400m 15 March 2024 - 20:00



Track Rating: Synthetic, Weather: Fine, Rail Position: True

Section	Overall	1200m	1000m	800m	600m	400m	200m			
Section Times	1:25.63 [4] (0:14.29)	1:11.34 [7] (0:11.46)	0:59.88 [8] (0:11.66)	0:48.22 [7] (0:12.06)	0:36.16 [7] (0:11.88)	0:24.28 [6] (0:11.93)	0:12.35 [4] (0:12.35)			
Average Speed [km/h]	50.5	63.4	61.8	60.5	60.8	60.5	58.2			
Top Speed [km/h]	65.2	64.2	63.6	61.7	61.6	61.9	59.1			
Avg. Dist. to Rail [m]	5.8	3.2	4.3	1.7	0.5	3.7	5.5			
Avg. Stride Freq. [Hz]	2.2	2.4	2.3	2.3	2.3	2.3	2.3			
Avg. Stride Length [m]	6.3	7.4	7.6	7.3	7.3	7.2	7.1			





Report Created: Fri 15 March 2024 21:43 GMT+10

[] Ranking at each section and finish

-:--- No data available at this section

NA No data available



Page 6/10

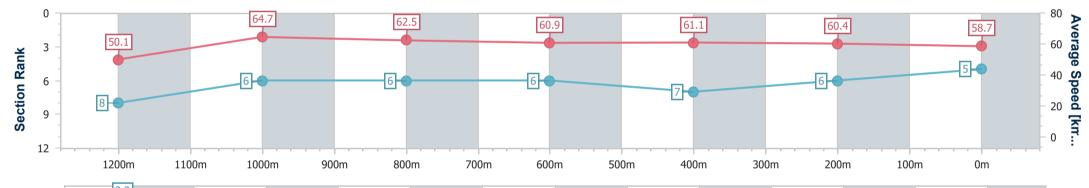
Horse/Jockey Name	Claudius
Final Rank	5
Fastest Section Time (Section)	0:11.16 (1200m)
Top Speed [km/h] (Section)	65.5 (1200m)
Race State	Finished

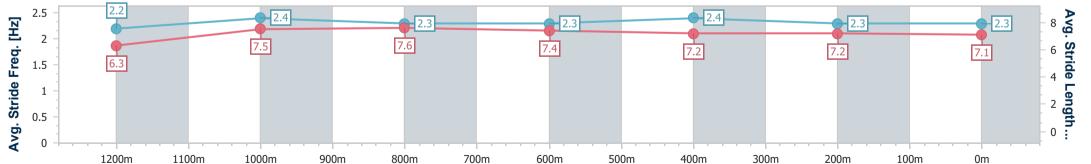
Race 5: 24/7 ACCESS BENCHMARK 58 Handicap - 1400m



15 March 2024 - 20:00 Track Rating: Synthetic, Weather: Fine, Rail Position: True

Section	Overall	1200m	1000m	800m	600m	400m	200m
Section Times	1:25.66 [5] (0:14.45)	1:11.21 [8] (0:11.16)	1:00.05 [6] (0:11.55)	0:48.50 [6] (0:12.20)	0:36.30 [6] (0:12.16)	0:24.14 [7] (0:11.92)	0:12.22 [6] (0:12.22)
Average Speed [km/h]	50.1	64.7	62.5	60.9	61.1	60.4	58.7
Top Speed [km/h]	64.3	65.5	65.1	62.3	61.5	61.4	60.6
Avg. Dist. to Rail [m]	3.3	2.2	4.9	4.6	4.2	7.3	8.2
Avg. Stride Freq. [Hz]	2.2	2.4	2.3	2.3	2.4	2.3	2.3
Avg. Stride Length [m]	6.3	7.5	7.6	7.4	7.2	7.2	7.1





Report Created: Fri 15 March 2024 21:43 GMT+10

[] Ranking at each section and finish

-:--- No data available at this section

NA No data available



Page 7/10

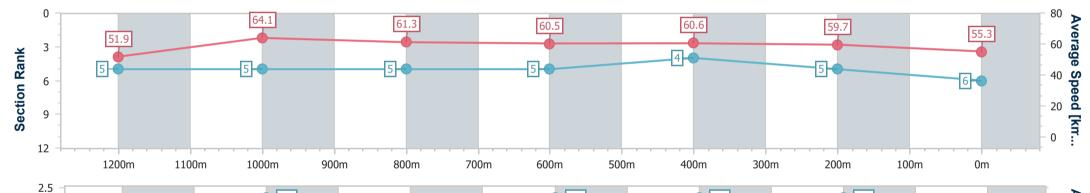
Horse/Jockey Name	Bambalam
Final Rank	6
Fastest Section Time (Section)	0:11.32 (1200m)
Top Speed [km/h] (Section)	65.9 (1200m)
Race State	Finished

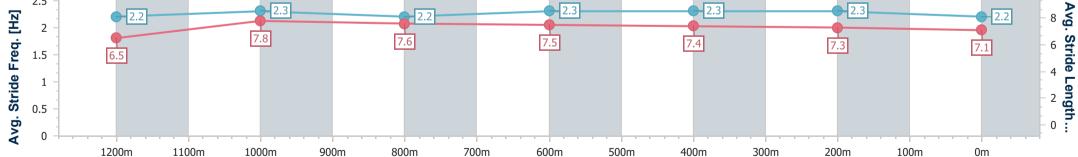
Race 5: 24/7 ACCESS BENCHMARK 58 Handicap - 1400m 15 March 2024 - 20:00



Track Rating: Synthetic, Weather: Fine, Rail Position: True

Section	Overall	1200m	1000m	800m	600m	400m	200m			
Section Times	1:26.38 [6] (0:13.95)	1:12.43 [5] (0:11.32)	1:01.11 [5] (0:11.79)	0:49.32 [5] (0:12.22)	0:37.10 [5] (0:12.05)	0:25.05 [4] (0:12.06)	0:12.99 [5] (0:12.99)			
Average Speed [km/h]	51.9	64.1	61.3	60.5	60.6	59.7	55.3			
Top Speed [km/h]	65.6	65.9	62.1	61.0	60.9	60.6	58.5			
Avg. Dist. to Rail [m]	8.3	4.0	4.4	3.9	2.0	4.5	6.2			
Avg. Stride Freq. [Hz]	2.2	2.3	2.2	2.3	2.3	2.3	2.2			
Avg. Stride Length [m]	6.5	7.8	7.6	7.5	7.4	7.3	7.1			





Report Created: Fri 15 March 2024 21:43 GMT+10

[] Ranking at each section and finish

-:--- No data available at this section

NA No data available



Page 8/10

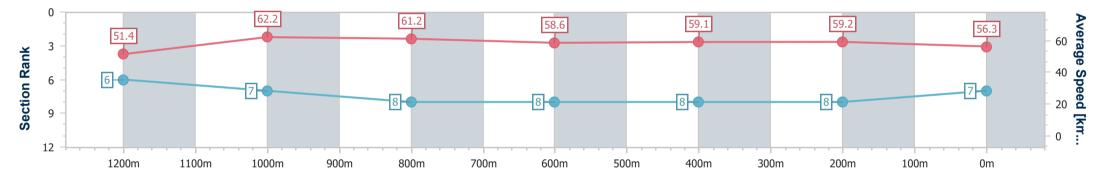
Horse/Jockey Name	Awesome Moon
Final Rank	7
Fastest Section Time (Section)	0:11.60 (1200m)
Top Speed [km/h] (Section)	64.1 (Overall)
Race State	Finished

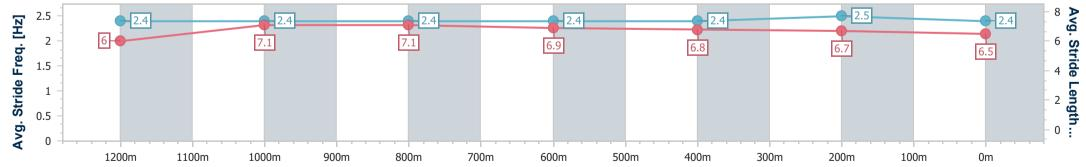
Race 5: 24/7 ACCESS BENCHMARK 58 Handicap - 1400m 15 March 2024 - 20:00



Track Rating: Synthetic, Weather: Fine, Rail Position: True

Section	Overall	1200m	1000m	800m	600m	400m	200m
Section Times	1:26.67 [7] (0:14.09)	1:12.58 [6] (0:11.60)	1:00.98 [7] (0:11.79)	0:49.19 [8] (0:12.29)	0:36.90 [8] (0:12.02)	0:24.88 [8] (0:12.15)	0:12.73 [8] (0:12.73)
Average Speed [km/h]	51.4	62.2	61.2	58.6	59.1	59.2	56.3
Top Speed [km/h]	64.1	63.2	62.9	61.3	61.1	60.3	58.3
Avg. Dist. to Rail [m]	6.7	1.6	1.5	0.8	1.6	1.5	3.5
Avg. Stride Freq. [Hz]	2.4	2.4	2.4	2.4	2.4	2.5	2.4
Avg. Stride Length [m]	6.0	7.1	7.1	6.9	6.8	6.7	6.5





Report Created: Fri 15 March 2024 21:43 GMT+10

[] Ranking at each section and finish

-:--- No data available at this section

NA No data available



Page 9/10

Horse/Jockey Name	The Brumby
Final Rank	8
Fastest Section Time (Section)	0:11.42 (1200m)
Top Speed [km/h] (Section)	64.9 (1200m)
Race State	Finished

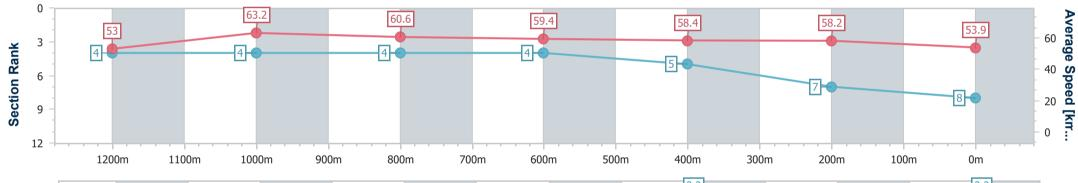
Sunshine Coast Poly Track QLD Professional

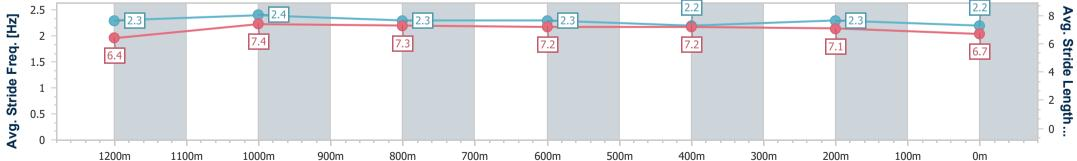
Race 5: 24/7 ACCESS BENCHMARK 58 Handicap - 1400m



15 March 2024 - 20:00 Track Rating: Synthetic, Weather: Fine, Rail Position: True

Section	Overall	1200m	1000m	800m	600m	400m	200m			
Section Times	1:27.06 [8] (0:13.72)	1:13.34 [4] (0:11.42)	1:01.92 [4] (0:11.90)	0:50.02 [4] (0:12.16)	0:37.86 [4] (0:12.13)	0:25.73 [5] (0:12.39)	0:13.34 [7] (0:13.34)			
Average Speed [km/h]	53.0	63.2	60.6	59.4	58.4	58.2	53.9			
Top Speed [km/h]	64.4	64.9	61.9	61.2	59.3	59.3	56.8			
Avg. Dist. to Rail [m]	2.7	1.3	1.5	1.0	2.3	1.5	1.8			
Avg. Stride Freq. [Hz]	2.3	2.4	2.3	2.3	2.2	2.3	2.2			
Avg. Stride Length [m]	6.4	7.4	7.3	7.2	7.2	7.1	6.7			





Report Created: Fri 15 March 2024 21:43 GMT+10

[] Ranking at each section and finish

No data available at this section -0----

No data available NA



Page 10/10



Race 6: HIGGINS COATINGS BENCHMARK 58 Handicap - 1000m

15 March 2024 - 20:30



Track Rating: Synthetic, Weather: Fine, Rail Position: True

Section Field		5				Overall 0:59.41 (0:13.52)	800m 0:45.89 (0:11.20)	600m 0:34.69 (0:11.60)	400m 0:23.09 (0:11.39)	200m 0:11.70 (0:11.70)		Last 600m 0:34.69	
Rank	TAE	Horse/Jockey	Barrier	Top Speed [km/h]	Fastest Section						Margin		Distance Travelled [m]
1	8	READY TO TORQUE	8	66.5	0:11.23	0:59.41 [1]	0:45.89 [2]	0:34.66 [2]	0:22.99 [2]	0:11.70 [1]	0:59.41	0:34.66	
		Damien Thornton		Overall	800m	(0:13.52)	(0:11.23)	(0:11.67)	(0:11.29)	(0:11.70)			
2	3	KING OF THE JUNGLE	3	68.6	0:11.28	0:59.62 [2]	0:46.09 [3]	0:34.72 [3]	0:23.10 [3]	0:11.82 [3]	1L	0:34.72	+1
		Jai Williams		Overall	400m	(0:13.53)	(0:11.37)	(0:11.62)	(0:11.28)	(0:11.82)			
3	13	TANTRUMS	13	67.8	0:11.13	0:59.76 [3]	0:45.97 [4]	0:34.64 [6]	0:23.03 [4]	0:11.90 [4]	1.8L	0:34.64	+15
		Dane Smith		800m	400m	(0:13.79)	(0:11.33)	(0:11.61)	(0:11.13)	(0:11.90)			
4	4	BEEFEATERS	4	67.9	0:11.20	0:59.94 [4]	0:46.42 [1]	0:35.22 [1]	0:23.62 [1]	0:12.20 [2]	2.8L	0:35.22	+8
		Olivia Webb		Overall	800m	(0:13.52)	(0:11.20)	(0:11.60)	(0:11.42)	(0:12.20)			
5	14	MAXIE TAP	14	66.7	0:11.19	1:00.01 [5]	0:46.18 [6]	0:34.99 [4]	0:23.11 [6]	0:11.75 [5]	3.1L	0:34.99	+4
		Trudy Thornton		800m	800m	(0:13.83)	(0:11.19)	(0:11.88)	(0:11.36)	(0:11.75)			
6	7	TORQUE BOSSANOVA	7	65.9	0:11.34	1:00.16 [6]	0:46.00 [7]	0:34.66 [8]	0:23.13 [7]	0:11.73 [7]	3.9L	0:34.66	+4
		Cody Collis		Overall	800m	(0:14.16)	(0:11.34)	(0:11.53)	(0:11.40)	(0:11.73)			
7	11	GLENGARRY	11	67.7	0:11.25	1:00.71 [7]	0:46.90 [5]	0:35.65 [5]	0:23.86 [5]	0:12.34 [6]	7.2L	0:35.65	+7
		Luke Tarrant		800m	800m	(0:13.81)	(0:11.25)	(0:11.79)	(0:11.52)	(0:12.34)			
8	15	CRUISING BILL	15	66.2	0:11.24	1:01.08 [8]	0:46.90 [8]	0:35.66 [7]	0:23.90 [8]	0:12.37 [8]	9.2L	0:35.66	+8
		Shania Willis		800m	800m	(0:14.18)	(0:11.24)	(0:11.76)	(0:11.53)	(0:12.37)			

Scratched: Iron Power (#5), Just Looking (#10), Marleedoone (#12), Mr Brose (#1), Our Red Planet (#2), Miss Sheaf (#6), Deep Mystique (#9)

Report Created: Fri 15 March 2024 21:44 GMT+10 (Note: Timing is based on position data)

- [] Ranking at each section and finish
- -:--- No data available at this section

NA No data available

SCN Saddle cloth number

DNF Did not finish

DNT Did not track



Page 1/9

E

Т

Horse/Jockey Name	Ready To Torque
Final Rank	1
Fastest Section Time (Section)	0:11.23 (800m)
Top Speed [km/h] (Section)	66.5 (Overall)
Race State	Finished
Fastest Section Time (Section) Top Speed [km/h] (Section)	66.5 (Overall)



Sunshine Coast Poly Track QLD Professional Race 6: HIGGINS COATINGS BENCHMARK 58 Handicap -1000m 15 March 2024 - 20:30



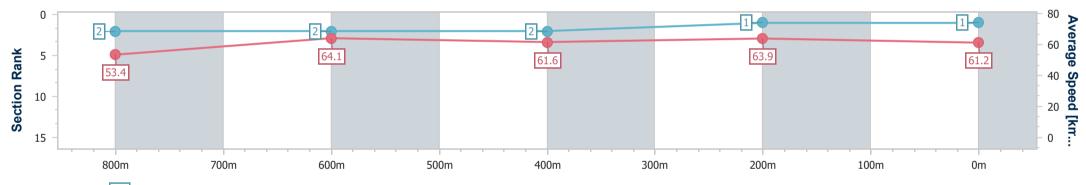
Page 2/9

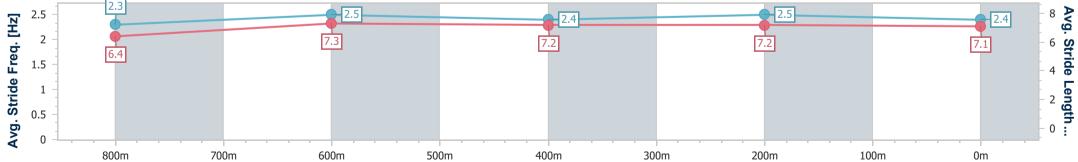
TRIPLESDATA

Track Rating: Synthetic, Weather: Fine, Rail Position: True

data processed by

Section	Overall	800m	600m	400m	200m	
Section Times	0:59.41 [1] (0:13.52)	0:45.89 [2] (0:11.23)	0:34.66 [2] (0:11.67)	0:22.99 [2] (0:11.29)	0:11.70 [1] (0:11.70)	
Average Speed [km/h]	53.4	64.1	61.6	63.9	61.2	
Top Speed [km/h]	66.5	66.5	62.2	64.6	63.3	
Avg. Dist. to Rail [m]	3.4	0.4	0.6	0.2	0.4	
Avg. Stride Freq. [Hz]	2.3	2.5	2.4	2.5	2.4	
Avg. Stride Length [m]	6.4	7.3	7.2	7.2	7.1	





Report Created: Fri 15 March 2024 21:44 GMT+10

[] Ranking at each section and finish

-:--- No data available at this section

Horse/Jockey Name	King Of The Jungle
Final Rank	2
Fastest Section Time (Section)	0:11.28 (400m)
Top Speed [km/h] (Section)	68.6 (Overall)
Race State	Finished



Sunshine Coast Poly Track QLD Professional Race 6: HIGGINS COATINGS BENCHMARK 58 Handicap -1000m 15 March 2024 - 20:30



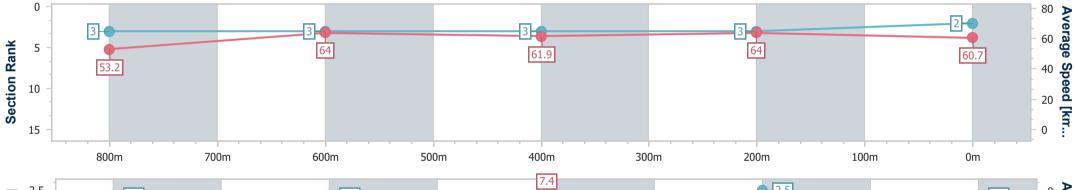
Page 3/9

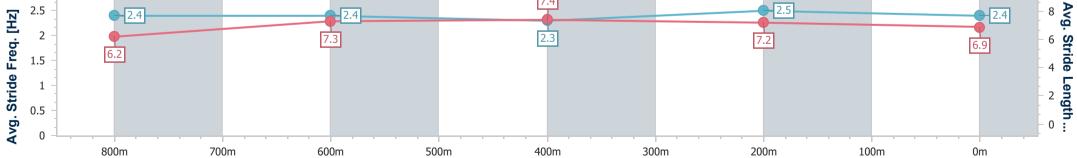
TRIPLESDATA

Track Rating: Synthetic, Weather: Fine, Rail Position: True

data processed by

Section	Overall	800m	600m	400m	200m				
Section Times	0:59.62 [2] (0:13.53)	0:46.09 [3] (0:11.37)	0:34.72 [3] (0:11.62)	0:23.10 [3] (0:11.28)	0:11.82 [3] (0:11.82)				
Average Speed [km/h]	53.2	64.0	61.9	64.0	60.7				
Top Speed [km/h]	68.6	66.3	63.0	64.7	64.1				
Avg. Dist. to Rail [m]	4.5	1.4	0.4	0.4	1.1				
Avg. Stride Freq. [Hz]	2.4	2.4	2.3	2.5	2.4				
Avg. Stride Length [m]	6.2	7.3	7.4	7.2	6.9				





Report Created: Fri 15 March 2024 21:44 GMT+10

[] Ranking at each section and finish

No data available at this section -0----

No data available NA

Horse/Jockey Name	Tantrums
Final Rank	3
Fastest Section Time (Section)	0:11.13 (400m)
Top Speed [km/h] (Section)	67.8 (800m)
Race State	Finished

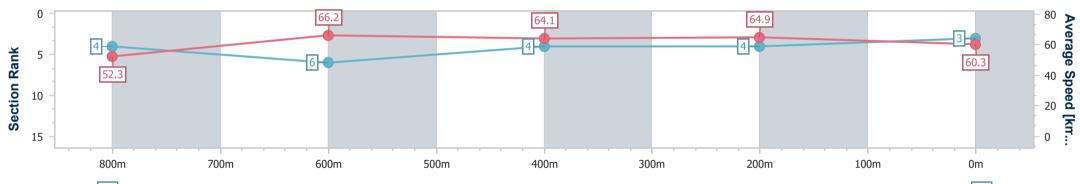


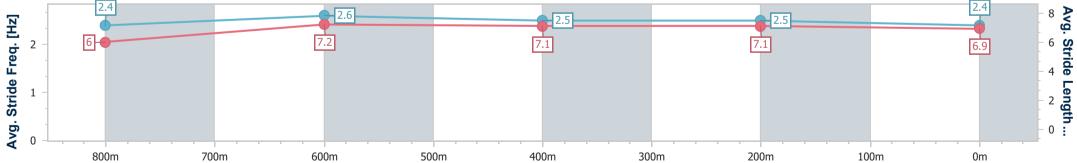
Sunshine Coast Poly Track QLD Professional Race 6: HIGGINS COATINGS BENCHMARK 58 Handicap -1000m 15 March 2024 - 20:30



Track Rating: Synthetic, Weather: Fine, Rail Position: True

Section	Overall	800m	600m	400m	200m				
Section Times	0:59.76 [3] (0:13.79)	0:45.97 [4] (0:11.33)	0:34.64 [6] (0:11.61)	0:23.03 [4] (0:11.13)	0:11.90 [4] (0:11.90)				
Average Speed [km/h]	52.3	66.2	64.1	64.9	60.3				
Top Speed [km/h]	67.1	67.8	65.1	65.8	62.8				
Avg. Dist. to Rail [m]	9.2	5.9	4.6	5.5	4.7				
Avg. Stride Freq. [Hz]	2.4	2.6	2.5	2.5	2.4				
Avg. Stride Length [m]	6.0	7.2	7.1	7.1	6.9				





Report Created: Fri 15 March 2024 21:44 GMT+10

[] Ranking at each section and finish

No data available at this section -0----

No data available NA



Page 4/9

Horse/Jockey Name	Beefeaters
Final Rank	4
Fastest Section Time (Section)	0:11.20 (800m)
Top Speed [km/h] (Section)	67.9 (Overall)
Race State	Finished



Sunshine Coast Poly Track QLD Professional Race 6: HIGGINS COATINGS BENCHMARK 58 Handicap -1000m 15 March 2024 - 20:30



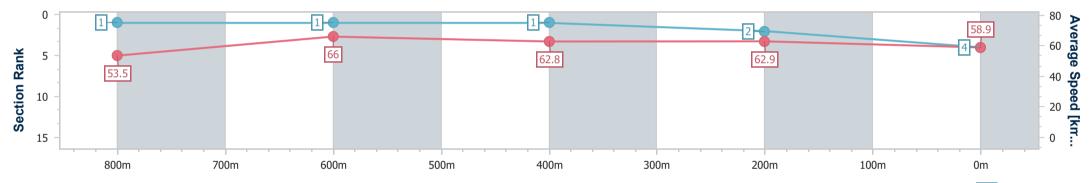
Page 5/9

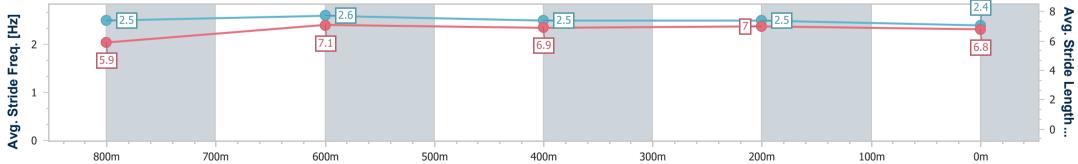
TRIPLESDATA

Track Rating: Synthetic, Weather: Fine, Rail Position: True

data processed by

Section	Overall	800m	600m	400m	200m				
Section Times	0:59.94 [4] (0:13.52)	0:46.42 [1] (0:11.20)	0:35.22 [1] (0:11.60)	0:23.62 [1] (0:11.42)	0:12.20 [2] (0:12.20)				
Average Speed [km/h]	53.5	66.0	62.8	62.9	58.9				
Top Speed [km/h]	67.9	67.9	63.9	63.8	62.3				
Avg. Dist. to Rail [m]	7.3	4.0	1.3	1.5	2.1				
Avg. Stride Freq. [Hz]	2.5	2.6	2.5	2.5	2.4				
Avg. Stride Length [m]	5.9	7.1	6.9	7.0	6.8				





Report Created: Fri 15 March 2024 21:44 GMT+10

[] Ranking at each section and finish

-:--- No data available at this section

E

Т

Horse/Jockey Name	Maxie Tap
Final Rank	5
Fastest Section Time (Section)	0:11.19 (800m)
Top Speed [km/h] (Section)	66.7 (800m)
Race State	Finished



Sunshine Coast Poly Track QLD Professional Race 6: HIGGINS COATINGS BENCHMARK 58 Handicap -1000m 15 March 2024 - 20:30



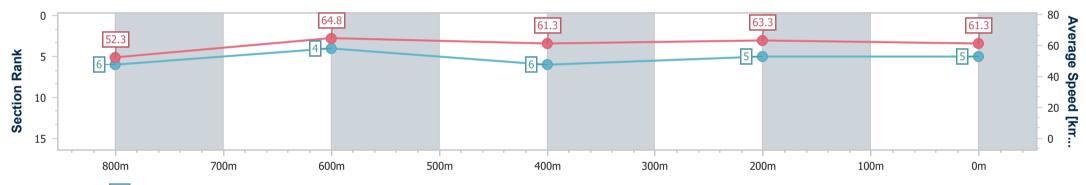
Page 6/9

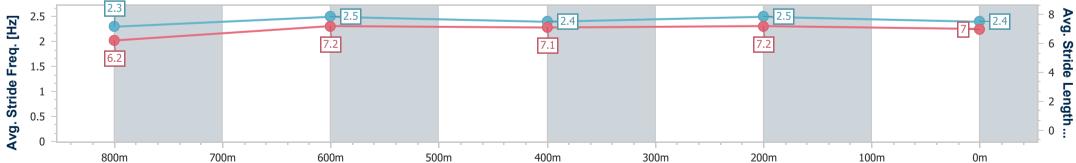
TRIPLESDATA

Track Rating: Synthetic, Weather: Fine, Rail Position: True

data processed by

Section	Overall	800m	600m	400m	200m				
Section Times	1:00.01 [5] (0:13.83)	0:46.18 [6] (0:11.19)	0:34.99 [4] (0:11.88)	0:23.11 [6] (0:11.36)	0:11.75 [5] (0:11.75)				
Average Speed [km/h]	52.3	64.8	61.3	63.3	61.3				
Top Speed [km/h]	66.4	66.7	62.2	64.7	64.1				
Avg. Dist. to Rail [m]	5.3	1.4	1.3	2.3	3.9				
Avg. Stride Freq. [Hz]	2.3	2.5	2.4	2.5	2.4				
Avg. Stride Length [m]	6.2	7.2	7.1	7.2	7.0				





Report Created: Fri 15 March 2024 21:44 GMT+10

[] Ranking at each section and finish

-:--- No data available at this section

1	

Horse/Jockey Name	Torque Bossanova
Final Rank	6
Fastest Section Time (Section)	0:11.34 (800m)
Top Speed [km/h] (Section)	65.9 (Overall)
Race State	Finished



Sunshine Coast Poly Track QLD Professional Race 6: HIGGINS COATINGS BENCHMARK 58 Handicap -1000m 15 March 2024 - 20:30



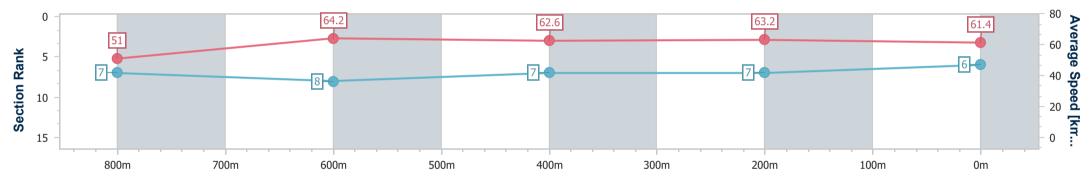
Page 7/9

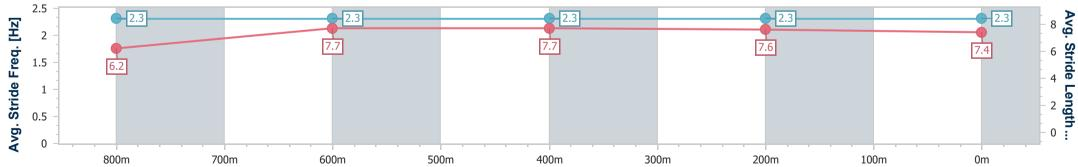
TRIPLESDATA

Track Rating: Synthetic, Weather: Fine, Rail Position: True

data processed by

Section	Overall	800m	600m	400m	200m				
Section Times	1:00.16 [6] (0:14.16)	0:46.00 [7] (0:11.34)	0:34.66 [8] (0:11.53)	0:23.13 [7] (0:11.40)	0:11.73 [7] (0:11.73)				
Average Speed [km/h]	51.0	64.2	62.6	63.2	61.4				
Top Speed [km/h]	65.9	65.3	63.5	63.8	62.5				
Avg. Dist. to Rail [m]	2.7	1.6	0.9	3.9	5.7				
Avg. Stride Freq. [Hz]	2.3	2.3	2.3	2.3	2.3				
Avg. Stride Length [m]	6.2	7.7	7.7	7.6	7.4				





Report Created: Fri 15 March 2024 21:44 GMT+10

[] Ranking at each section and finish

No data available at this section -0----

No data available NA

1	

Horse/Jockey Name Glengarry	
Final Rank 7	
Fastest Section Time (Section) 0:11.25 (800m)	
Top Speed [km/h] (Section) 67.7 (800m)	
Race State Finished	



Sunshine Coast Poly Track QLD Professional Race 6: HIGGINS COATINGS BENCHMARK 58 Handicap -1000m 15 March 2024 - 20:30



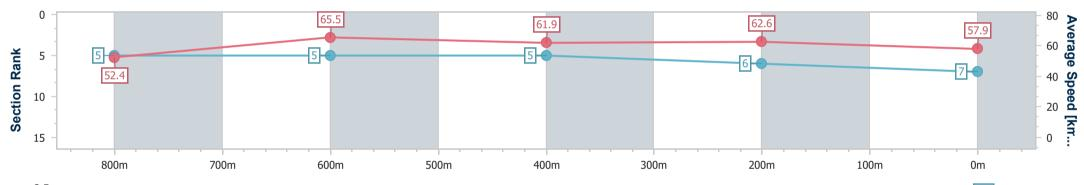
Page 8/9

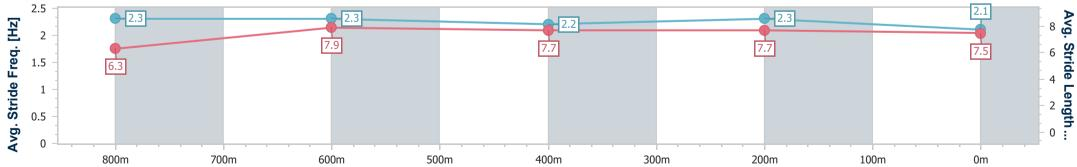
TRIPLESDATA

Track Rating: Synthetic, Weather: Fine, Rail Position: True

data processed by

Section	Overall	800m	600m	400m	200m				
Section Times	1:00.71 [7] (0:13.81)	0:46.90 [5] (0:11.25)	0:35.65 [5] (0:11.79)	0:23.86 [5] (0:11.52)	0:12.34 [6] (0:12.34)				
Average Speed [km/h]	52.4	65.5	61.9	62.6	57.9				
Top Speed [km/h]	67.6	67.7	63.6	63.1	61.2				
Avg. Dist. to Rail [m]	7.1	3.5	1.9	3.9	4.8				
Avg. Stride Freq. [Hz]	2.3	2.3	2.2	2.3	2.1				
Avg. Stride Length [m]	6.3	7.9	7.7	7.7	7.5				





Report Created: Fri 15 March 2024 21:44 GMT+10

[] Ranking at each section and finish

No data available at this section -0----

No data available NA

Horse/Jockey Name	Cruising Bill
Final Rank	8
Fastest Section Time (Section)	0:11.24 (800m)
Top Speed [km/h] (Section)	66.2 (800m)
Race State	Finished



Sunshine Coast Poly Track QLD Professional Race 6: HIGGINS COATINGS BENCHMARK 58 Handicap -1000m 15 March 2024 - 20:30



Page 9/9

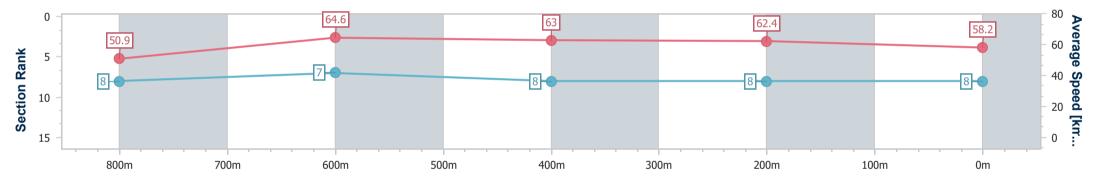
TRIPLESDATA

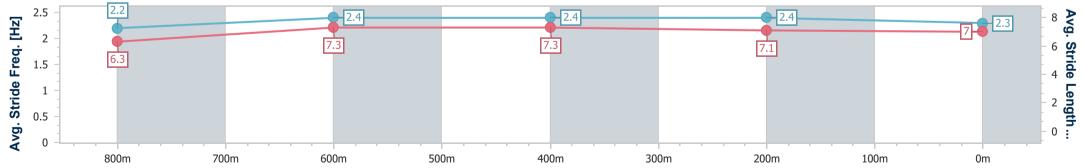
Track Rating: Synthetic, Weather: Fine, Rail Position: True

data processed by

(1)

Section	Overall	800m	600m	400m	200m	
Section Times	1:01.08 [8] (0:14.18)	0:46.90 [8] (0:11.24)	0:35.66 [7] (0:11.76)	0:23.90 [8] (0:11.53)	0:12.37 [8] (0:12.37)	
Average Speed [km/h]	50.9	64.6	63.0	62.4	58.2	
Top Speed [km/h]	64.2	66.2	63.9	63.9	61.3	
Avg. Dist. to Rail [m]	5.8	1.4	3.6	6.9	7.0	
Avg. Stride Freq. [Hz]	2.2	2.4	2.4	2.4	2.3	
Avg. Stride Length [m]	6.3	7.3	7.3	7.1	7.0	





Report Created: Fri 15 March 2024 21:44 GMT+10

[] Ranking at each section and finish

-:--- No data available at this section



Race 7: VALE GERRY HIGGINS Class 3 Handicap - 1000m

15 March 2024 - 21:10



Track Rating: Synthetic, Weather: Fine, Rail Position: True

Sectio Field		5				Overall 0:58.55 (0:13.43)	800m 0:45.12 (0:11.18)	600m 0:33.94 (0:11.26)	400m 0:22.68 (0:11.21)	200m 0:11.47 (0:11.47)		Last 600m 0:33.94	
Rank	TAB	B Horse/Jockey	Barrier	Top Speed [km/h]	Fastest Section						Margin		Distance Travelled [m]
1	3	HEARTONI	3	66.5	0:11.02	0:58.55 [1]	0:44.96 [2]	0:33.94 [1]	0:22.68 [1]	0:11.47 [1]	0:58.55	0:33.94	
		Cody Collis		Overall	800m	(0:13.59)	(0:11.02)	(0:11.26)	(0:11.21)	(0:11.47)			
2	5	ADALIE	5	67.6	0:11.19	0:58.89 [2]	0:45.46 [1]	0:34.21 [2]	0:22.93 [2]	0:11.74 [2]	1.8L	0:34.21	+6
		Ryan Maloney		Overall	400m	(0:13.43)	(0:11.25)	(0:11.28)	(0:11.19)	(0:11.74)			
3	2	WATERWORLD	2	68.5	0:10.96	0:59.14 [3]	0:45.34 [4]	0:34.38 [3]	0:22.94 [4]	0:11.84 [3]	3.1L	0:34.38	+9
		Michael Cahill		Overall	800m	(0:13.80)	(0:10.96)	(0:11.44)	(0:11.10)	(0:11.84)			
4	4	OUR RED PLANET	4	67.0	0:11.05	0:59.15 [4]	0:45.34 [5]	0:34.29 [5]	0:23.04 [3]	0:11.74 [4]	3.2L	0:34.29	+3
		Jim Byrne		800m	800m	(0:13.81)	(0:11.05)	(0:11.25)	(0:11.30)	(0:11.74)			
5	7	BULSARA	7	67.9	0:11.12	1:00.46 [5]	0:46.76 [3]	0:35.64 [4]	0:24.20 [5]	0:12.56 [5]	10.7L	0:35.64	+5
		Shania Willis		800m	800m	(0:13.70)	(0:11.12)	(0:11.44)	(0:11.64)	(0:12.56)			

Scratched: Ready To Torque (#6), Master Showman (#1)

Report Created: Fri 15 March 2024 21:44 GMT+10 (Note: Timing is based on position data)

- [] Ranking at each section and finish
- -:--- No data available at this section

NA No data available

SCN Saddle cloth number DNF Did not finish

DNT Did not track



Page 1/6

5	

Horse/Jockey Name	Heartoni
Final Rank	1
Fastest Section Time (Section)	0:11.02 (800m)
Top Speed [km/h] (Section)	66.5 (Overall)
Race State	Finished

Race 7: VALE GERRY HIGGINS Class 3 Handicap - 1000m 15 March 2024 - 21:10



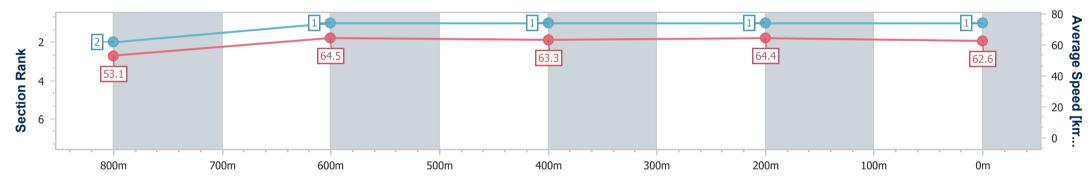
Page 2/6

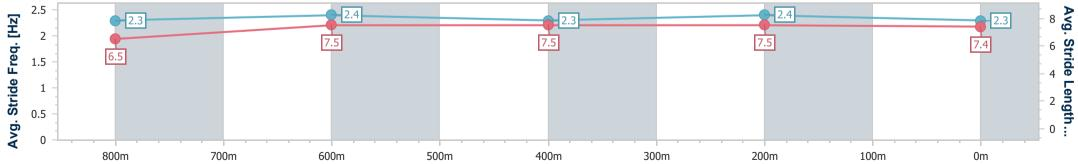
TRIPLESDATA

data processed by

Track Rating: Synthetic, Weather: Fine, Rail Position: True

Section	Overall	800m	600m	400m	200m				
Section Times	0:58.55 [1] (0:13.59)	0:44.96 [2] (0:11.02)	0:33.94 [1] (0:11.26)	0:22.68 [1] (0:11.21)	0:11.47 [1] (0:11.47)				
Average Speed [km/h]	53.1	64.5	63.3	64.4	62.6				
Top Speed [km/h]	66.5	66.2	64.1	65.1	65.1				
Avg. Dist. to Rail [m]	1.1	1.4	1.4	0.2	1.1				
Avg. Stride Freq. [Hz]	2.3	2.4	2.3	2.4	2.3				
Avg. Stride Length [m]	6.5	7.5	7.5	7.5	7.4				





Report Created: Fri 15 March 2024 21:44 GMT+10

[] Ranking at each section and finish

-:--- No data available at this section

Horse/Jockey Name	Adalie
Final Rank	2
Fastest Section Time (Section)	0:11.19 (400m)
Top Speed [km/h] (Section)	67.6 (Overall)
Race State	Finished

Race 7: VALE GERRY HIGGINS Class 3 Handicap - 1000m 15 March 2024 - 21:10



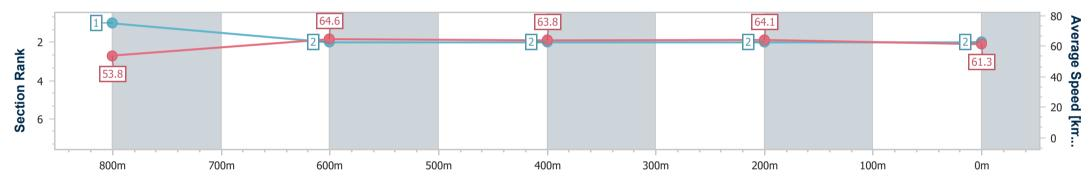
Page 3/6

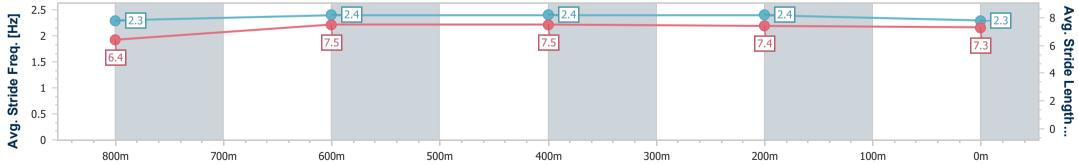
TRIPLESDATA

data processed by

Track Rating: Synthetic, Weather: Fine, Rail Position: True

Section	Overall	800m	600m	400m	200m			
Section Times	0:58.89 [2] (0:13.43)	0:45.46 [1] (0:11.25)	0:34.21 [2] (0:11.28)	0:22.93 [2] (0:11.19)	0:11.74 [2] (0:11.74)			
Average Speed [km/h]	53.8	64.6	63.8	64.1	61.3			
Top Speed [km/h]	67.6	66.8	66.0	66.0	63.5			
Avg. Dist. to Rail [m]	5.2	1.4	0.4	0.7	1.6			
Avg. Stride Freq. [Hz]	2.3	2.4	2.4	2.4	2.3			
Avg. Stride Length [m]	6.4	7.5	7.5	7.4	7.3			





Report Created: Fri 15 March 2024 21:44 GMT+10

[] Ranking at each section and finish

-:--- No data available at this section

Horse/Jockey Name	Waterworld
Final Rank	3
Fastest Section Time (Section)	0:10.96 (800m)
Top Speed [km/h] (Section)	68.5 (Overall)
Race State	Finished

Race 7: VALE GERRY HIGGINS Class 3 Handicap - 1000m 15 March 2024 - 21:10

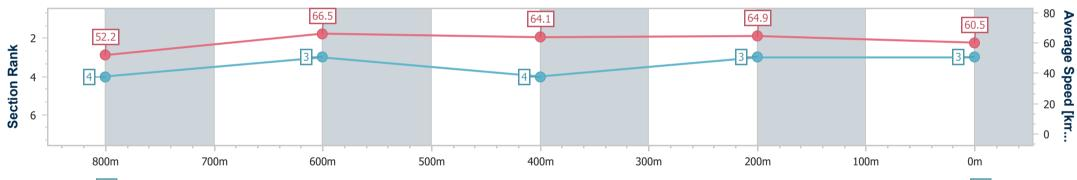


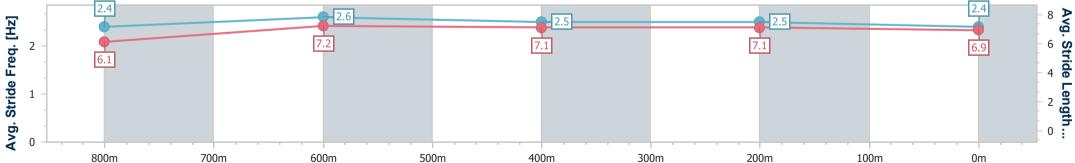
Page 4/6

data processed by

Track Rating: Synthetic, Weather: Fine, Rail Position: True

Section	Overall	800m	600m	400m	200m				
Section Times	0:59.14 [3] (0:13.80)	0:45.34 [4] (0:10.96)	0:34.38 [3] (0:11.44)	0:22.94 [4] (0:11.10)	0:11.84 [3] (0:11.84)				
Average Speed [km/h]	52.2	66.5	64.1	64.9	60.5				
Top Speed [km/h]	68.5	68.4	65.2	65.6	63.9				
Avg. Dist. to Rail [m]	4.3	1.8	2.5	3.3	4.2				
Avg. Stride Freq. [Hz]	2.4	2.6	2.5	2.5	2.4				
Avg. Stride Length [m]	6.1	7.2	7.1	7.1	6.9				





Report Created: Fri 15 March 2024 21:44 GMT+10

[] Ranking at each section and finish

-:--- No data available at this section

Horse/Jockey Name	Our Red Planet
Final Rank	4
Fastest Section Time (Section)	0:11.05 (800m)
Top Speed [km/h] (Section)	67.0 (800m)
Race State	Finished

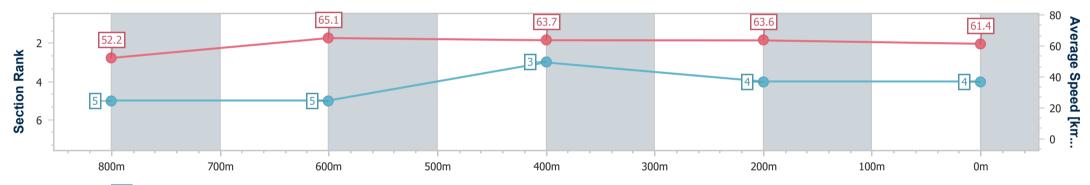
Race 7: VALE GERRY HIGGINS Class 3 Handicap - 1000m 15 March 2024 - 21:10

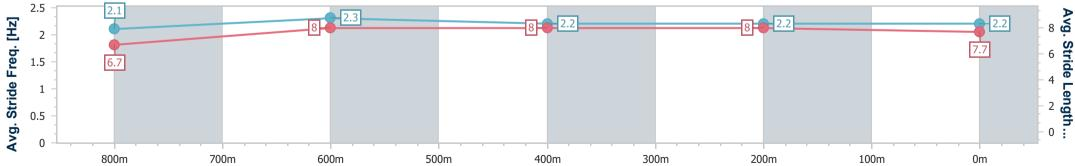


Track Rating: Synthetic, Weather: Fine, Rail Position: True

Section	Overall	800m	600m	400m	200m
Section Times	0:59.15 [4] (0:13.81)	0:45.34 [5] (0:11.05)	0:34.29 [5] (0:11.25)	0:23.04 [3] (0:11.30)	0:11.74 [4] (0:11.74)
Average Speed [km/h]	52.2	65.1	63.7	63.6	61.4
Top Speed [km/h]	65.7	67.0	64.4	64.7	63.1
Avg. Dist. to Rail [m]	3.1	0.8	0.9	1.3	3.4
Avg. Stride Freq. [Hz]	2.1	2.3	2.2	2.2	2.2
Avg. Stride Length [m]	6.7	8.0	8.0	8.0	7.7

Ĵ





Report Created: Fri 15 March 2024 21:44 GMT+10

[] Ranking at each section and finish

-:--- No data available at this section

NA No data available



Page 5/6

5	

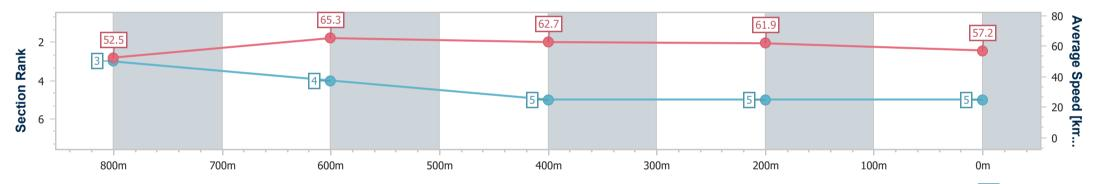
Horse/Jockey Name	Bulsara
Final Rank	5
Fastest Section Time (Section)	0:11.12 (800m)
Top Speed [km/h] (Section)	67.9 (800m)
Race State	Finished

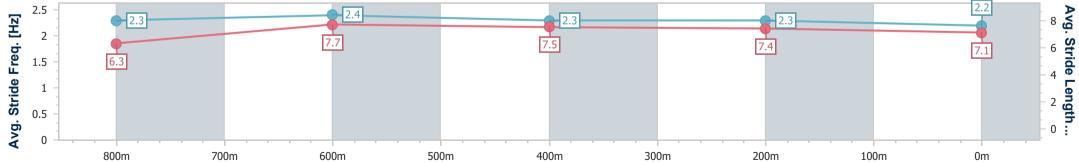
Race 7: VALE GERRY HIGGINS Class 3 Handicap - 1000m 15 March 2024 - 21:10



Track Rating: Synthetic, Weather: Fine, Rail Position: True

Section	Overall	800m	600m	400m	200m
Section Times	1:00.46 [5] (0:13.70)	0:46.76 [3] (0:11.12)	0:35.64 [4] (0:11.44)	0:24.20 [5] (0:11.64)	0:12.56 [5] (0:12.56)
Average Speed [km/h]	52.5	65.3	62.7	61.9	57.2
Top Speed [km/h]	67.8	67.9	64.7	63.2	59.4
Avg. Dist. to Rail [m]	4.4	1.1	0.3	2.2	4.3
Avg. Stride Freq. [Hz]	2.3	2.4	2.3	2.3	2.2
Avg. Stride Length [m]	6.3	7.7	7.5	7.4	7.1





Report Created: Fri 15 March 2024 21:44 GMT+10

[] Ranking at each section and finish

-:--- No data available at this section

NA No data available



Page 6/6