

Race 3: HAYMES BENCHMARK 65 Handicap - 1100m

15 March 2024 - 18:55



Track Rating: Synthetic, Weather: Fine, Rail Position: True

Section Field		5				Overall 1:05.01 (0:08.25)	1000m 0:56.76 (0:10.53)	800m 0:46.23 (0:11.42)	600m 0:34.81 (0:11.46)	400m 0:23.35 (0:11.44)	200m 0:11.91 (0:11.91)		Last 600m 0:34.81	
Rank	TAE	B Horse/Jockey	Barrier	Top Speed [km/h]	Fastest Section							Margin		Distance Travelled [m]
1	6	RUSTIC BOOM	6	67.1	0:08.25	1:05.01 [1]	0:56.76 [1]	0:45.85 [4]	0:34.49 [4]	0:23.03 [4]	0:11.91 [1]	1:05.01	0:34.49	
		Michael Rodd		1000m	Overall	(0:08.25)	(0:10.91)	(0:11.36)	(0:11.46)	(0:11.12)	(0:11.91)			
2	7	TOW THE LINE	7	67.2	0:08.39	1:05.42 [2]	0:57.03 [6]	0:46.15 [6]	0:34.66 [6]	0:23.31 [5]	0:12.03 [3]	2.3L	0:34.66	-6
		Cody Collis		1000m	Overall	(0:08.39)	(0:10.88)	(0:11.49)	(0:11.35)	(0:11.28)	(0:12.03)			
3	2	GALAXY GENERAL	2	68.4	0:08.29	1:05.66 [3]	0:57.37 [3]	0:46.63 [3]	0:35.22 [3]	0:23.74 [3]	0:12.26 [4]	3.6L	0:35.22	-5
		Jai Williams		1000m	Overall	(0:08.29)	(0:10.74)	(0:11.41)	(0:11.48)	(0:11.48)	(0:12.26)			
4	9	JUST LOOKING	9	70.9	0:08.28	1:05.83 [4]	0:57.55 [2]	0:47.05 [1]	0:35.63 [1]	0:24.17 [1]	0:12.61 [2]	4.4L	0:35.63	-6
		Emily Lang		1000m	Overall	(0:08.28)	(0:10.50)	(0:11.42)	(0:11.46)	(0:11.56)	(0:12.61)			
5	3	PERSEVERE	3	66.9	0:08.45	1:05.91 [5]	0:57.46 [7]	0:46.51 [8]	0:35.12 [8]	0:23.67 [7]	0:12.15 [6]	4.8L	0:35.12	-1
		Nikita Beriman		1000m	Overall	(0:08.45)	(0:10.95)	(0:11.39)	(0:11.45)	(0:11.52)	(0:12.15)			
6	8	FIFTY CARATS	8	66.9	0:08.51	1:06.18 [6]	0:57.67 [8]	0:46.79 [7]	0:35.40 [7]	0:23.77 [8]	0:12.24 [8]	6.3L	0:35.40	+1
		Damien Thornton		1000m	Overall	(0:08.51)	(0:10.88)	(0:11.39)	(0:11.63)	(0:11.53)	(0:12.24)			
7	10	LUCKY JESS	10	68.0	0:08.38	1:06.26 [7]	0:57.88 [5]	0:47.00 [5]	0:35.62 [5]	0:24.09 [6]	0:12.44 [7]	6.6L	0:35.62	+0
		Samantha Collett		1000m	Overall	(0:08.38)	(0:10.88)	(0:11.38)	(0:11.53)	(0:11.65)	(0:12.44)			
8	5	HOOKS	5	69.0	0:08.29	1:06.58 [8]	0:58.29 [4]	0:47.67 [2]	0:36.29 [2]	0:24.86 [2]	0:12.89 [5]	8.4L	0:36.29	-4
		Trudy Thornton		1000m	Overall	(0:08.29)	(0:10.62)	(0:11.38)	(0:11.43)	(0:11.97)	(0:12.89)			

Scratched: Marleedoone (#11), Mr Vista (#1), Mr Brose (#4)

Report Created: Fri 15 March 2024 21:41 GMT+10 (Note: Timing is based on position data)

- [] Ranking at each section and finish
- -:--- No data available at this section

NA No data available

SCN Saddle cloth number DNF Did not finish

NE DIUTIOUTIN

DNT Did not track



Page 1/9

	Horse/Jockey Name	Rustic Boom				
	Final Rank	1				
	Fastest Section Time (Section)	0:08.25 (Overall)				
	Top Speed [km/h] (Section)	67.1 (1000m)				
	Race State	Finished				

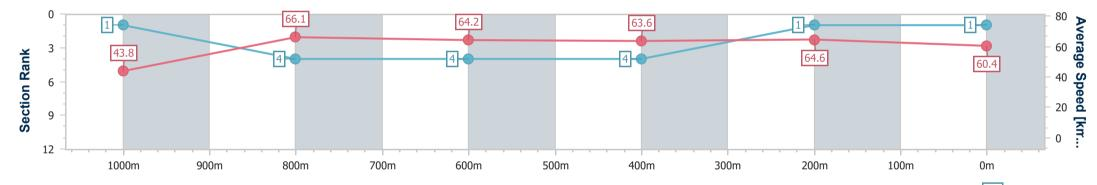
Race 3: HAYMES BENCHMARK 65 Handicap - 1100m

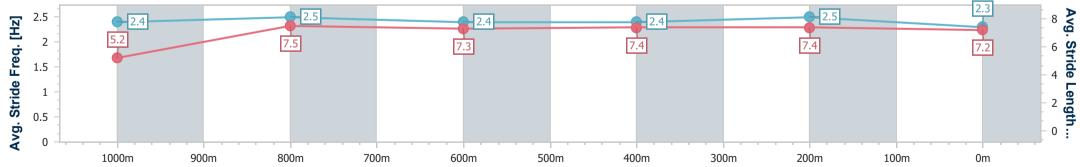


15 March 2024 - 18:55 Track Rating: Synthetic, Weather: Fine, Rail Position: True

Section	Overall	1000m	800m	600m	400m	200m				
Section Times	1:05.01 [1] (0:08.25)	0:56.76 [1] (0:10.91)	0:45.85 [4] (0:11.36)	0:34.49 [4] (0:11.46)	0:23.03 [4] (0:11.12)	0:11.91 [1] (0:11.91)				
Average Speed [km/h]	43.8	66.1	64.2	63.6	64.6	60.4				
Top Speed [km/h]	64.2	67.1	66.5	64.7	65.6	63.5				
Avg. Dist. to Rail [m]	6.5	3.8	2.1	1.4	1.8	2.7				
Avg. Stride Freq. [Hz]	2.4	2.5	2.4	2.4	2.5	2.3				
Avg. Stride Length [m]	5.2	7.5	7.3	7.4	7.4	7.2				

RACING QUEENSLAND





Report Created: Fri 15 March 2024 21:41 GMT+10

[] Ranking at each section and finish

-:--- No data available at this section

NA No data available



Page 2/9

Horse/Jockey Name	Tow The Line
Final Rank	2
Fastest Section Time (Section)	0:08.39 (Overall)
Top Speed [km/h] (Section)	67.2 (1000m)
Race State	Finished

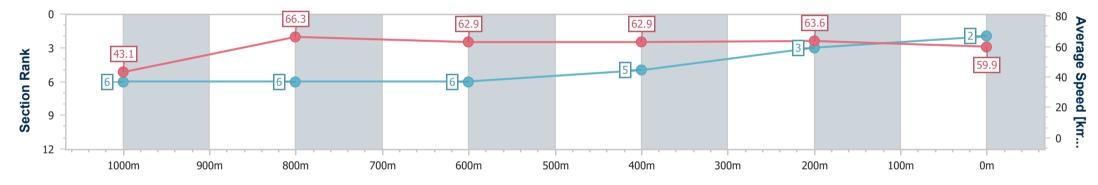
Race 3: HAYMES BENCHMARK 65 Handicap - 1100m

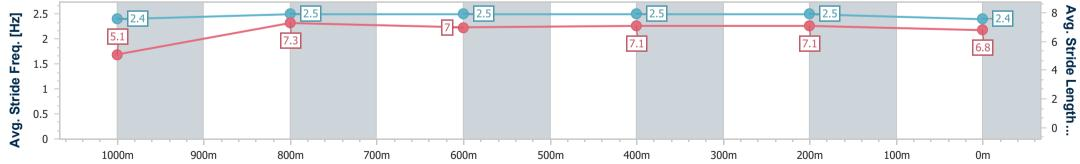


15 March 2024 - 18:55 Track Rating: Synthetic, Weather: Fine, Rail Position: True

Section	Overall	1000m	800m	600m	400m	200m				
Section Times	1:05.42 [2] (0:08.39)	0:57.03 [6] (0:10.88)	0:46.15 [6] (0:11.49)	0:34.66 [6] (0:11.35)	0:23.31 [5] (0:11.28)	0:12.03 [3] (0:12.03)				
Average Speed [km/h]	43.1	66.3	62.9	62.9	63.6	59.9				
Top Speed [km/h]	63.6	67.2	66.0	63.5	64.7	62.3				
Avg. Dist. to Rail [m]	3.1	1.7	0.7	1.6	1.9	3.6				
Avg. Stride Freq. [Hz]	2.4	2.5	2.5	2.5	2.5	2.4				
Avg. Stride Length [m]	5.1	7.3	7.0	7.1	7.1	6.8				

Ĵ





Report Created: Fri 15 March 2024 21:41 GMT+10

[] Ranking at each section and finish

-:--- No data available at this section

NA No data available



Page 3/9

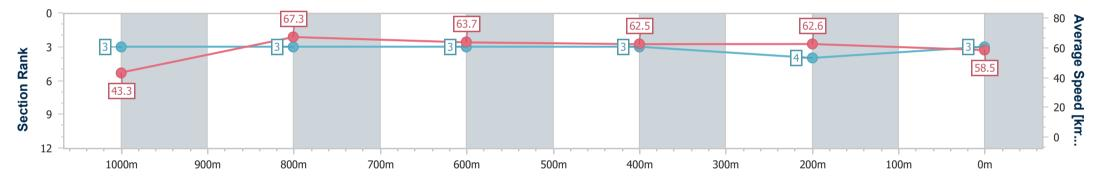
Horse/Jockey Name	Galaxy General	
Final Rank	3	0
Fastest Section Time (Section)	0:08.29 (Overall)	U
Top Speed [km/h] (Section)	68.4 (1000m)	QUEENSLAND
Race State	Finished	

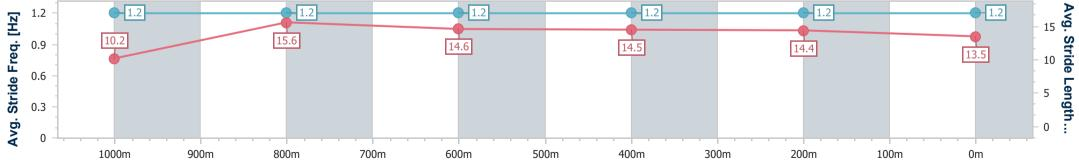
Race 3: HAYMES BENCHMARK 65 Handicap - 1100m



15 March 2024 - 18:55 Track Rating: Synthetic, Weather: Fine, Rail Position: True

Section	Overall	1000m	800m	600m	400m	200m				
Section Times	1:05.66 [3] (0:08.29)	0:57.37 [3] (0:10.74)	0:46.63 [3] (0:11.41)	0:35.22 [3] (0:11.48)	0:23.74 [3] (0:11.48)	0:12.26 [4] (0:12.26)				
Average Speed [km/h]	43.3	67.3	63.7	62.5	62.6	58.5				
Top Speed [km/h]	63.3	68.4	66.3	63.1	63.4	61.8				
Avg. Dist. to Rail [m]	4.3	1.8	1.2	0.5	0.4	2.3				
Avg. Stride Freq. [Hz]	1.2	1.2	1.2	1.2	1.2	1.2				
Avg. Stride Length [m]	10.2	15.6	14.6	14.5	14.4	13.5				





Report Created: Fri 15 March 2024 21:41 GMT+10

[] Ranking at each section and finish

-:--- No data available at this section

NA No data available



Page 4/9

Horse/Jockey Name	Just Looking		
Final Rank	4		Sunshine Co
Fastest Section Time (Section)	0:08.28 (Overall)	U	Race 3: HAYM
Top Speed [km/h] (Section)	70.9 (1000m)		
Race State	Finished		Track Rating: Sy

Race 3: HAYMES BENCHMARK 65 Handicap - 1100m

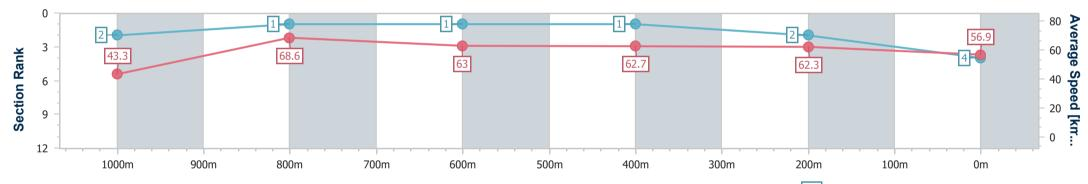


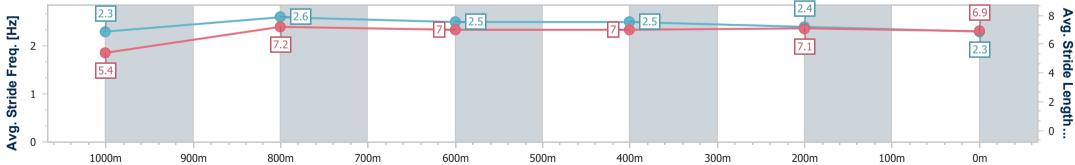
Page 5/9

data processed by

15 March 2024 - 18:55 Track Rating: Synthetic, Weather: Fine, Rail Position: True

	Section	Overall	1000m	800m	600m	400m	200m
	Section Times	1:05.83 [4] (0:08.28)	0:57.55 [2] (0:10.50)	0:47.05 [1] (0:11.42)	0:35.63 [1] (0:11.46)	0:24.17 [1] (0:11.56)	0:12.61 [2] (0:12.61)
A	verage Speed [km/h]	43.3	68.6	63.0	62.7	62.3	56.9
	Top Speed [km/h]	66.5	70.9	66.5	63.2	63.4	60.0
1	Avg. Dist. to Rail [m]	8.5	4.4	0.8	0.2	0.6	0.2
A	vg. Stride Freq. [Hz]	2.3	2.6	2.5	2.5	2.4	2.3
Α	vg. Stride Length [m]	5.4	7.2	7.0	7.0	7.1	6.9





Report Created: Fri 15 March 2024 21:41 GMT+10

[] Ranking at each section and finish

-:--- No data available at this section

NA No data available

Horse/Jockey Name	Persevere
Final Rank	5
Fastest Section Time (Section)	0:08.45 (Overall)
Гор Speed [km/h] (Section)	66.9 (1000m)
Race State	Finished

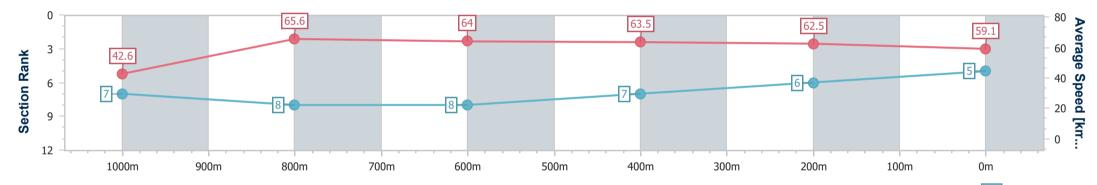
Race 3: HAYMES BENCHMARK 65 Handicap - 1100m

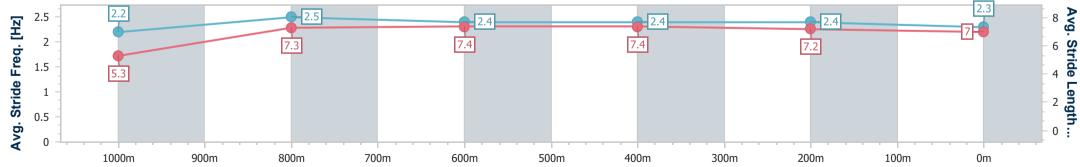


15 March 2024 - 18:55 Track Rating: Synthetic, Weather: Fine, Rail Position: True

Section	Overall	1000m	800m	600m	400m	200m				
Section Times	1:05.91 [5] (0:08.45)	0:57.46 [7] (0:10.95)	0:46.51 [8] (0:11.39)	0:35.12 [8] (0:11.45)	0:23.67 [7] (0:11.52)	0:12.15 [6] (0:12.15)				
Average Speed [km/h]	42.6	65.6	64.0	63.5	62.5	59.1				
Top Speed [km/h]	61.4	66.9	65.8	64.4	63.7	61.9				
Avg. Dist. to Rail [m]	5.5	3.1	1.5	1.3	3.5	4.6				
Avg. Stride Freq. [Hz]	2.2	2.5	2.4	2.4	2.4	2.3				
Avg. Stride Length [m]	5.3	7.3	7.4	7.4	7.2	7.0				

Ĵ





Report Created: Fri 15 March 2024 21:41 GMT+10

[] Ranking at each section and finish

-:--- No data available at this section

NA No data available



Page 6/9

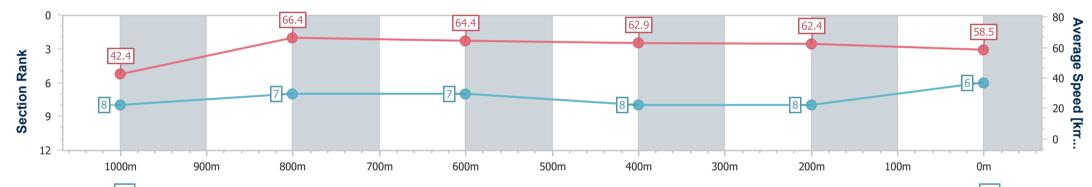
Horse/Jockey Name	Fifty Carats
Final Rank	6
Fastest Section Time (Section)	0:08.51 (Overall)
Top Speed [km/h] (Section)	66.9 (1000m)
Race State	Finished

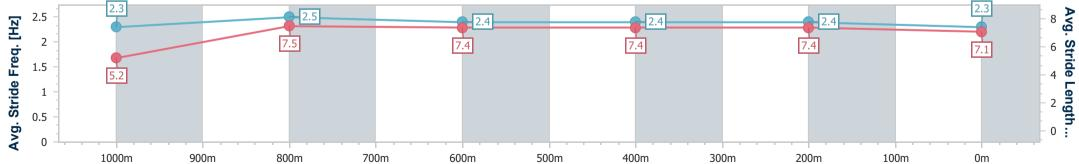
Race 3: HAYMES BENCHMARK 65 Handicap - 1100m



15 March 2024 - 18:55 Track Rating: Synthetic, Weather: Fine, Rail Position: True

Section	Overall	1000m	800m	600m	400m	200m				
Section Times	1:06.18 [6] (0:08.51)	0:57.67 [8] (0:10.88)	0:46.79 [7] (0:11.39)	0:35.40 [7] (0:11.63)	0:23.77 [8] (0:11.53)	0:12.24 [8] (0:12.24)				
Average Speed [km/h]	42.4	66.4	64.4	62.9	62.4	58.5				
Top Speed [km/h]	63.3	66.9	66.9	63.5	64.0	60.9				
Avg. Dist. to Rail [m]	6.6	4.2	2.7	2.2	5.8	8.4				
Avg. Stride Freq. [Hz]	2.3	2.5	2.4	2.4	2.4	2.3				
Avg. Stride Length [m]	5.2	7.5	7.4	7.4	7.4	7.1				





Report Created: Fri 15 March 2024 21:41 GMT+10

[] Ranking at each section and finish

-:--- No data available at this section

NA No data available



Page 7/9

Horse/Jockey Name	Lucky Jess
Final Rank	7
Fastest Section Time (Section)	0:08.38 (Overall)
Top Speed [km/h] (Section)	68.0 (1000m)
Race State	Finished

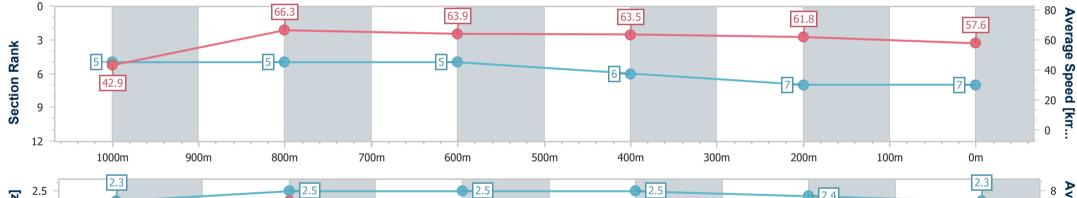
Race 3: HAYMES BENCHMARK 65 Handicap - 1100m

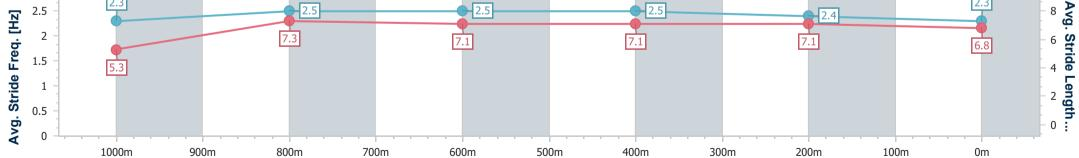


15 March 2024 - 18:55 Track Rating: Synthetic, Weather: Fine, Rail Position: True

Section	Overall	1000m	800m	600m	400m	200m			
Section Times	1:06.26 [7] (0:08.38)	0:57.88 [5] (0:10.88)	0:47.00 [5] (0:11.38)	0:35.62 [5] (0:11.53)	0:24.09 [6] (0:11.65)	0:12.44 [7] (0:12.44)			
Average Speed [km/h]	42.9	66.3	63.9	63.5	61.8	57.6			
Top Speed [km/h]	62.4	68.0	65.9	64.1	63.5	61.0			
Avg. Dist. to Rail [m]	9.9	5.5	1.4	2.5	4.7	6.6			
Avg. Stride Freq. [Hz]	2.3	2.5	2.5	2.5	2.4	2.3			
Avg. Stride Length [m]	5.3	7.3	7.1	7.1	7.1	6.8			

Ĵ





Report Created: Fri 15 March 2024 21:41 GMT+10

[] Ranking at each section and finish

-:--- No data available at this section

NA No data available



Page 8/9

Horse/Jockey Name	Hooks
Final Rank	8
Fastest Section Time (Section)	0:08.29 (Overall)
Top Speed [km/h] (Section)	69.0 (1000m)
Race State	Finished

Race 3: HAYMES BENCHMARK 65 Handicap - 1100m



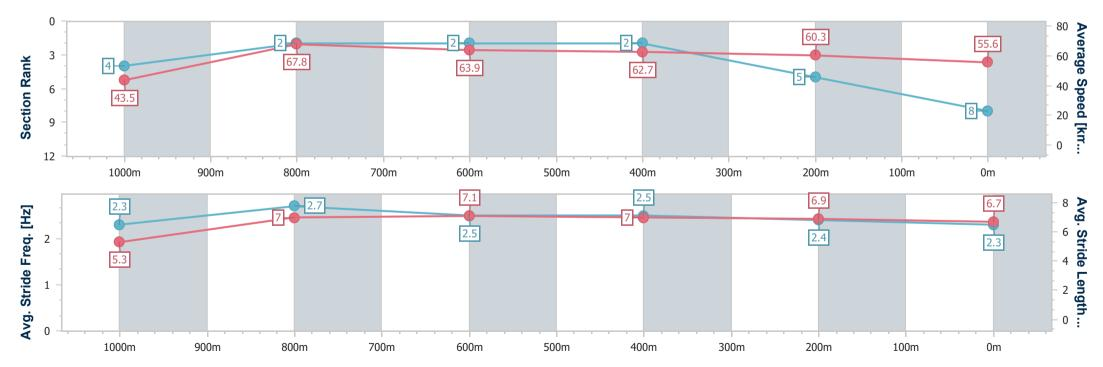
Page 9/9

data processed by

15 March 2024 - 18:55 Track Rating: Synthetic, Weather: Fine, Rail Position: True

	Section	Overall	1000m	800m	600m	400m	200m		
	Section Times	1:06.58 [8] (0:08.29)	0:58.29 [4] (0:10.62)	0:47.67 [2] (0:11.38)	0:36.29 [2] (0:11.43)	0:24.86 [2] (0:11.97)	0:12.89 [5] (0:12.89)		
A	verage Speed [km/h]	43.5	67.8	63.9	62.7	60.3	55.6		
	Top Speed [km/h]	64.1	69.0	66.4	63.4	61.4	58.6		
	Avg. Dist. to Rail [m]	8.0	4.2	1.2	0.4	1.7	1.7		
	Avg. Stride Freq. [Hz]	2.3	2.7	2.5	2.5	2.4	2.3		
A	vg. Stride Length [m]	5.3	7.0	7.1	7.0	6.9	6.7		

Ĵ



Report Created: Fri 15 March 2024 21:41 GMT+10

[] Ranking at each section and finish

-:--- No data available at this section

NA No data available