

### **Townsville QLD Professional**

### Race 3: LADBROKES MATES MODE QTIS Three-Year-Old Maiden Handicap - 1200m

15 March 2024 - 14:10



Track Rating: Soft 5, Weather: Fine, Rail Position: +2m 1000m-W/Post; +0.5m Remainder

Section Field		s				Overall 1:11.07 (0:13.97)	1000m 0:57.10 (0:10.86)	800m 0:46.24 (0:10.97)	600m 0:35.27 (0:11.17)	400m 0:24.10 (0:11.44)	200m 0:12.66 (0:12.66)		Last 600m 0:35.27	
Rank	TAE	3 Horse/Jockey	Barrier	Top Speed [km/h]	Fastest Section							Margin		Distance Travelled [m]
1	1	WIN AND TONIC	1	68.7	0:10.86	1:11.07 [1]	0:57.10 [1]	0:46.24 [1]	0:35.27 [1]	0:24.10 [1]	0:12.66 [1]	1:11.07	0:35.27	
		Ashley Butler		1000m	1000m	(0:13.97)	(0:10.86)	(0:10.97)	(0:11.17)	(0:11.44)	(0:12.66)			
2	9	MOON MISSILE	9	66.9	0:10.80	1:11.53 [2]	0:57.12 [3]	0:46.00 [4]	0:35.20 [5]	0:24.10 [4]	0:12.36 [3]	0.46L	0:35.20	-3
		Lacey Morrison		800m	800m	(0:14.41)	(0:11.12)	(0:10.80)	(0:11.10)	(0:11.74)	(0:12.36)			
3	7	RIVALON	7	67.8	0:10.79	1:11.53 [3]	0:56.84 [6]	0:45.82 [6]	0:35.03 [6]	0:23.98 [6]	0:12.34 [4]	0L	0:35.03	+0
		Adrian Layt		1000m	800m	(0:14.69)	(0:11.02)	(0:10.79)	(0:11.05)	(0:11.64)	(0:12.34)			
4	2	KOBIE'S LUCK	2	68.1	0:10.85	1:11.80 [4]	0:57.65 [2]	0:46.74 [2]	0:35.89 [2]	0:24.73 [2]	0:13.21 [2]	0.27L	0:35.89	-3
		Carl Spry		Overall	800m	(0:14.15)	(0:10.91)	(0:10.85)	(0:11.16)	(0:11.52)	(0:13.21)			
5	3	KAI COME	3	68.9	0:10.75	1:12.25 [5]	0:57.82 [4]	0:46.92 [3]	0:36.17 [3]	0:24.97 [3]	0:13.03 [5]	0.45L	0:36.17	+4
		Adam Sewell		1000m	800m	(0:14.43)	(0:10.90)	(0:10.75)	(0:11.20)	(0:11.94)	(0:13.03)			
6	6	JAAKUNA	6	68.3	0:10.71	1:12.28 [6]	0:57.72 [5]	0:46.72 [5]	0:36.01 [4]	0:24.79 [5]	0:12.86 [6]	0.03L	0:36.01	+5
		Nathan Thomas		800m	800m	(0:14.56)	(0:11.00)	(0:10.71)	(0:11.22)	(0:11.93)	(0:12.86)			
7	5	ICE BOUND	5	69.1	0:10.84	1:12.40 [7]	0:57.58 [8]	0:46.68 [7]	0:35.84 [7]	0:24.67 [7]	0:12.90 [7]	0.12L	0:35.84	+7
		Jason Taylor		1000m	800m	(0:14.82)	(0:10.90)	(0:10.84)	(0:11.17)	(0:11.77)	(0:12.90)			
8	4	READY TO REASON	4	68.9	0:10.87	1:12.43 [8]	0:57.67 [7]	0:46.66 [8]	0:35.79 [8]	0:24.43 [8]	0:12.49 [8]	0.03L	0:35.79	+8
		Denicious Smith		1000m	800m	(0:14.76)	(0:11.01)	(0:10.87)	(0:11.36)	(0:11.94)	(0:12.49)			
9	8	MR DOLLAR	8	64.5	0:11.42	1:17.26 [9]	1:01.55 [9]	0:49.24 [9]	0:37.82 [9]	0:26.18 [9]	0:13.66 [9]	4.83L	0:37.82	+0
		Amanda Thomson		800m	800m	(0:15.71)	(0:12.31)	(0:11.42)	(0:11.64)	(0:12.52)	(0:13.66)			

Report Created: Fri 15 March 2024 14:56 GMT+10 (Note: Timing is based on position data)

[] Ranking at each section and finish .:-..- No data available at this section

NA

No data available at this section No data available

SCN Saddle cloth number
DNF Did not finish
DNT Did not track





# Horse/Jockey Name Win And Tonic Final Rank 1 Fastest Section Time (Section) Top Speed [km/h] (Section) Race State Win And Tonic 68.7 (1000m) Finished



### **Townsville QLD Professional**

Race 3: LADBROKES MATES MODE QTIS Three-Year-Old Maiden Handicap - 1200m



15 March 2024 - 14:10

Track Rating: Soft 5, Weather: Fine, Rail Position: +2m 1000m-W/Post; +0.5m Remainder

Section	Overall	1000m	800m	600m	400m	200m						
Section Times	1:11.07 [1] (0:13.97)	0:57.10 [1] (0:10.86)	0:46.24 [1] (0:10.97)	0:35.27 [1] (0:11.17)	0:24.10 [1] (0:11.44)	0:12.66 [1] (0:12.66)						
Average Speed [km/h]	52.0	67.1	65.8	63.6	62.6	57.0						
Top Speed [km/h]	68.5	68.7	67.6	64.7	63.5	60.7						
Avg. Dist. to Rail [m]	8.7	3.2	1.0	2.3	1.7	0.8						
Avg. Stride Freq. [Hz]	2.5	2.5	2.4	2.4	2.4	2.3						
vg. Stride Length [m]	6.7	7.5	7.7	7.5	7.4	7.0						
4 - 6 - 8 - 1000m	900m	67.: 800r		700m	65.8 600m	500m	63.6 400m	300m	62.6 200m	100m	57 0m	- 8 - 6 - 4 - 2
2.5 - 2.5 2 - 1.5 - 1 - 0.5 - 0.5			2.5		7.7		7.5		7.4		2.3	- 8 - 6 - 4 - 2

500m

400m

300m

200m

Report Created: Fri 15 March 2024 14:56 GMT+10

900m

800m

700m

600m

[] Ranking at each section and finish

-:--- No data available at this section

1000m

NA No data available



0m

Page 2/10

100m



Horse/Jockey Name	Moon Missile
Final Rank	2
Fastest Section Time (Section)	0:10.80 (800m)
Top Speed [km/h] (Section)	66.9 (800m)
Race State	Finished



### Townsville QLD Professional

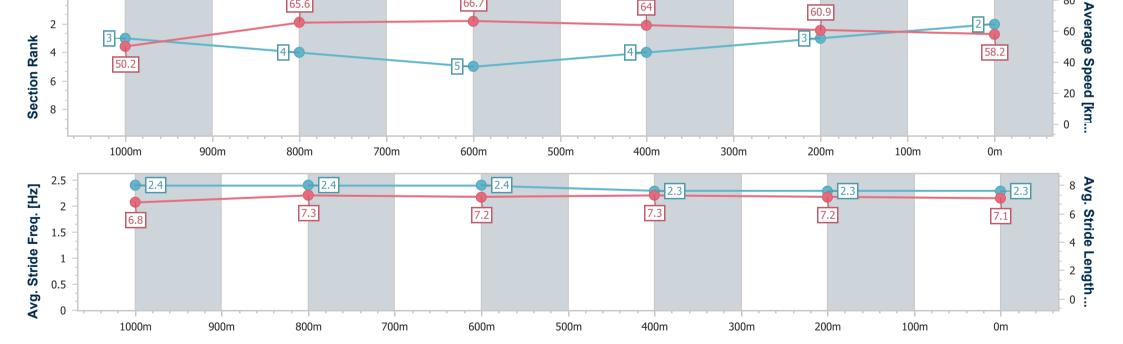
Race 3: LADBROKES MATES MODE QTIS Three-Year-Old Maiden Handicap - 1200m



15 March 2024 - 14:10

Track Rating: Soft 5, Weather: Fine, Rail Position: +2m 1000m-W/Post; +0.5m Remainder

Section	Overall	1000m	800m	600m	400m	200m				
Section Times	1:11.53 [2] (0:14.41)	0:57.12 [3] (0:11.12)	0:46.00 [4] (0:10.80)	0:35.20 [5] (0:11.10)	0:24.10 [4] (0:11.74)	0:12.36 [3] (0:12.36)				
Average Speed [km/h]	50.2	65.6	66.7	64.0	60.9	58.2				
Top Speed [km/h]	66.0	66.6	66.9	66.1	62.9	61.1		'		
Avg. Dist. to Rail [m]	8.3	3.1	1.2	2.5	1.6	0.4				
Avg. Stride Freq. [Hz]	2.4	2.4	2.4	2.3	2.3	2.3				
Avg. Stride Length [m]	6.8	7.3	7.2	7.3	7.2	7.1				



Report Created: Fri 15 March 2024 14:56 GMT+10

No data available at this section

[] Ranking at each section and finish

NA No data available

-0----





# Horse/Jockey Name Rivalon Final Rank 3 Fastest Section Time (Section) 0:10.79 (800m) Top Speed [km/h] (Section) 67.8 (1000m) Race State Finished



### Townsville QLD Professional

Race 3: LADBROKES MATES MODE QTIS Three-Year-Old Maiden Handicap - 1200m



15 March 2024 - 14:10

Track Rating: Soft 5, Weather: Fine, Rail Position: +2m 1000m-W/Post; +0.5m Remainder

Section	Overall	1000m	800m	600m	400m	200m						
Section Times	1:11.53 [3] (0:14.69)	0:56.84 [6] (0:11.02)	0:45.82 [6] (0:10.79)	0:35.03 [6] (0:11.05)	0:23.98 [6] (0:11.64)	0:12.34 [4] (0:12.34)						
Average Speed [km/h]	49.4	66.5	66.4	64.7	61.5	58.5						
Top Speed [km/h]	65.5	67.8	67.1	66.5	63.8	63.9						
Avg. Dist. to Rail [m]	6.8	3.9	1.1	1.9	1.8	4.7						
Avg. Stride Freq. [Hz]	2.4	2.5	2.4	2.4	2.4	2.4						
Avg. Stride Length [m]	6.7	7.4	7.7	7.5	7.2	6.9						
Section Rank 4 - 49.4 8 - 6 - 6		66.	5		66.4		64.7		61.5		3	80 Average Speed [km
1000m	900m	1008	m 7	'00m	600m	500m	400m	300m	200m	100m	0m	
2.5 - 2.5 -	4	7	2.5		7.7		7.5		7.2		6.9	8 6 4 2 2 0 0

500m

400m

300m

200m

Report Created: Fri 15 March 2024 14:56 GMT+10

900m

800m

700m

600m

[] Ranking at each section and finish

-:--- No data available at this section

1000m

NA No data available



0m

100m

Page 4/10




### Horse/Jockey Name Kobie's Luck **Final Rank Fastest Section Time (Section)** 0:10.85 (800m) Top Speed [km/h] (Section) 68.1 (Overall) Race State Finished



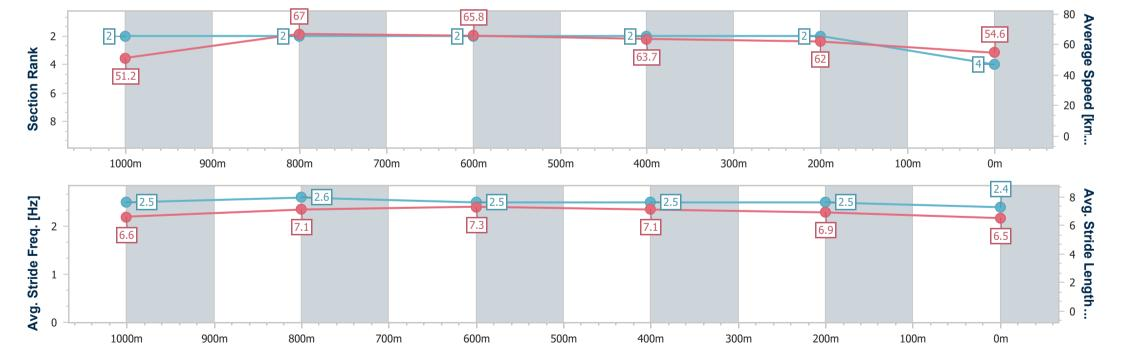
### Townsville QLD Professional

Race 3: LADBROKES MATES MODE QTIS Three-Year-Old Maiden Handicap - 1200m



Track Rating: Soft 5, Weather: Fine, Rail Position: +2m 1000m-W/Post; +0.5m Remainder

Section	Overall	1000m	800m	600m	400m	200m		
Section Times	1:11.80 [4] (0:14.15)	0:57.65 [2] (0:10.91)	0:46.74 [2] (0:10.85)	0:35.89 [2] (0:11.16)	0:24.73 [2] (0:11.52)	0:13.21 [2] (0:13.21)		
Average Speed [km/h]	51.2	67.0	65.8	63.7	62.0	54.6		
Top Speed [km/h]	68.1	68.0	66.8	64.7	63.4	59.9		
Avg. Dist. to Rail [m]	6.5	3.1	1.3	2.9	1.3	1.6		
Avg. Stride Freq. [Hz]	2.5	2.6	2.5	2.5	2.5	2.4		
Avg. Stride Length [m]	6.6	7.1	7.3	7.1	6.9	6.5		



Report Created: Fri 15 March 2024 14:56 GMT+10

[] Ranking at each section and finish

No data available at this section -0----

NA No data available



Page 5/10



# Horse/Jockey Name Final Rank Fastest Section Time (Section) Top Speed [km/h] (Section) Race State Kai Come 5 0:10.75 (800m) Finished



### **Townsville QLD Professional**

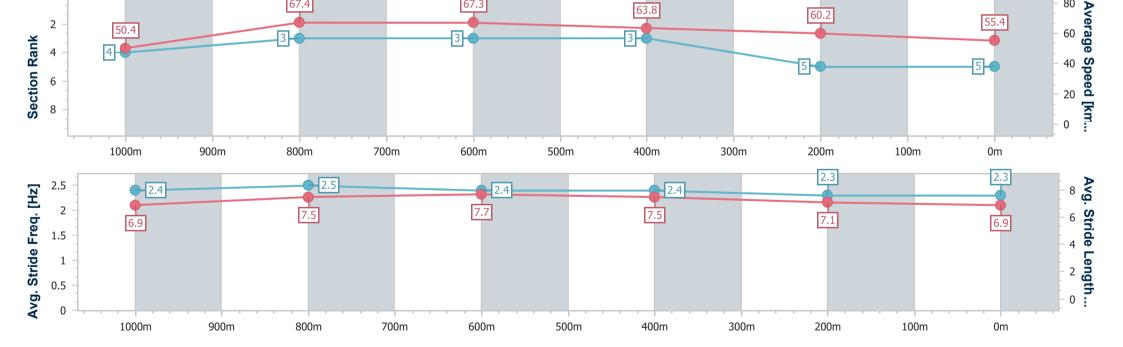
Race 3: LADBROKES MATES MODE QTIS Three-Year-Old Maiden Handicap - 1200m



15 March 2024 - 14:10

Track Rating: Soft 5, Weather: Fine, Rail Position: +2m 1000m-W/Post; +0.5m Remainder

Section	Overall	1000m	800m	600m	400m	200m
Section Times	1:12.25 [5] (0:14.43)	0:57.82 [4] (0:10.90)	0:46.92 [3] (0:10.75)	0:36.17 [3] (0:11.20)	0:24.97 [3] (0:11.94)	0:13.03 [5] (0:13.03)
Average Speed [km/h]	50.4	67.4	67.3	63.8	60.2	55.4
Top Speed [km/h]	68.7	68.9	68.3	66.4	61.6	59.0
Avg. Dist. to Rail [m]	9.8	4.7	0.9	0.9	0.7	0.5
Avg. Stride Freq. [Hz]	2.4	2.5	2.4	2.4	2.3	2.3
Avg. Stride Length [m]	6.9	7.5	7.7	7.5	7.1	6.9



Report Created: Fri 15 March 2024 14:56 GMT+10

[] Ranking at each section and finish

-:--- No data available at this section

NA No data available



Page 6/10



# Horse/Jockey Name Final Rank Fastest Section Time (Section) Top Speed [km/h] (Section) Race State Jaakuna 6 0:10.71 (800m) Finished



### **Townsville QLD Professional**

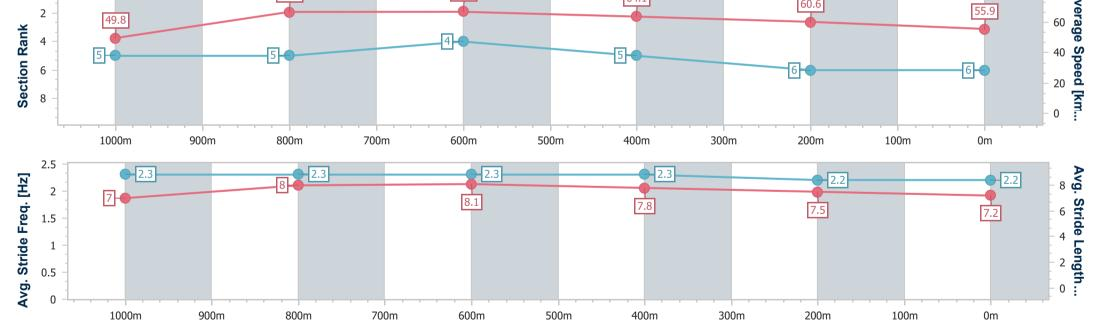
Race 3: LADBROKES MATES MODE QTIS Three-Year-Old Maiden Handicap - 1200m



15 March 2024 - 14:10

Track Rating: Soft 5, Weather: Fine, Rail Position: +2m 1000m-W/Post; +0.5m Remainder

Section	Overall	1000m	800m	600m	400m	200m				
Section Times	1:12.28 [6] (0:14.56)	0:57.72 [5] (0:11.00)	0:46.72 [5] (0:10.71)	0:36.01 [4] (0:11.22)	0:24.79 [5] (0:11.93)	0:12.86 [6] (0:12.86)				
Average Speed [km/h]	49.8	67.2	67.3	64.1	60.6	55.9				
Top Speed [km/h]	67.3	67.6	68.3	67.8	61.9	58.2		·		
Avg. Dist. to Rail [m]	8.2	5.2	1.3	0.5	1.7	2.8				
Avg. Stride Freq. [Hz]	2.3	2.3	2.3	2.3	2.2	2.2				
Avg. Stride Length [m]	7.0	8.0	8.1	7.8	7.5	7.2				



Report Created: Fri 15 March 2024 14:56 GMT+10

[] Ranking at each section and finish

-:--- No data available at this section

NA No data available



Page 7/10

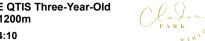


### Horse/Jockey Name Ice Bound Final Rank 7 Fastest Section Time (Section) 0:10.84 (800m) Top Speed [km/h] (Section) 69.1 (1000m) Race State Finished



### **Townsville QLD Professional**

Race 3: LADBROKES MATES MODE QTIS Three-Year-Old Maiden Handicap - 1200m



15 March 2024 - 14:10

Track Rating: Soft 5, Weather: Fine, Rail Position: +2m 1000m-W/Post; +0.5m Remainder

Section	Overall	1000m	800m	600m	400m	200m						
Section Times	1:12.40 [7] (0:14.82)	0:57.58 [8] (0:10.90)	0:46.68 [7] (0:10.84)	0:35.84 [7] (0:11.17)	0:24.67 [7] (0:11.77)	0:12.90 [7] (0:12.90)						
Average Speed [km/h]	48.8	68.1	66.8	64.5	61.5	55.9						
Top Speed [km/h]	67.5	69.1	67.9	67.4	63.3	59.7						
Avg. Dist. to Rail [m]	8.5	6.0	1.3	0.3	2.8	5.6						
Avg. Stride Freq. [Hz]	2.5	2.5	2.5	2.4	2.4	2.3						
Avg. Stride Length [m]	6.3	7.4	7.5	7.4	7.2	6.7						
Section Rank 4 4 8 8 8 8 8 8 8 8 8 8 8 8 8 8 8 8 8	900m	7 800r		700m	66.8 600m	500m	64.5 7 400m	300m	7 200m	100m	7 0m	80 Average Speed [km
2.5 - 2.5 -			2.5	OUT	2.5 7.5	300111	7.4 7.4	300111	2.4	100111	2.3	Avg. Stride Length

500m

400m

300m

200m

Report Created: Fri 15 March 2024 14:56 GMT+10

900m

800m

700m

600m

[] Ranking at each section and finish

-:--- No data available at this section

1000m

NA No data available



0m

100m

Page 8/10



### Horse/Jockey Name Ready To Reason Final Rank 8 Fastest Section Time (Section) 0:10.87 (800m) Top Speed [km/h] (Section) 68.9 (1000m) Race State Finished



### **Townsville QLD Professional**

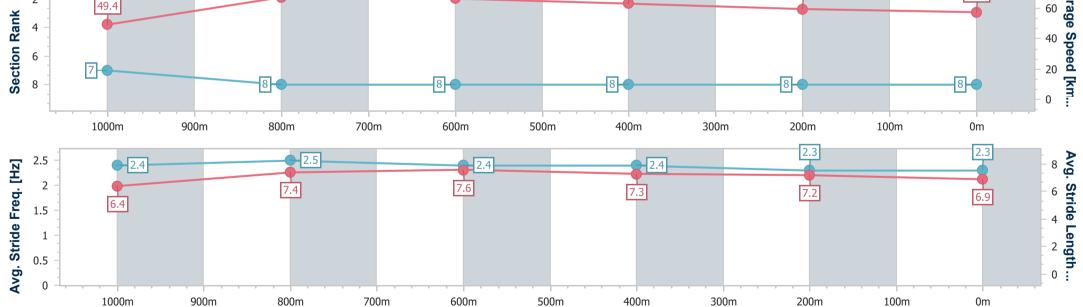
Race 3: LADBROKES MATES MODE QTIS Three-Year-Old Maiden Handicap - 1200m



15 March 2024 - 14:10

Track Rating: Soft 5, Weather: Fine, Rail Position: +2m 1000m-W/Post; +0.5m Remainder

									ot, Tollin Rollia		
Section	Overall	1000m	800m	600m	400m	200m					
Section Times	1:12.43 [8] (0:14.76)	0:57.67 [7] (0:11.01)	0:46.66 [8] (0:10.87)	0:35.79 [8] (0:11.36)	0:24.43 [8] (0:11.94)	0:12.49 [8] (0:12.49)					
Average Speed [km/h]	49.4	67.6	66.8	63.4	59.8	57.7					
Top Speed [km/h]	67.1	68.9	67.9	66.6	60.8	59.6					
Avg. Dist. to Rail [m]	11.5	6.8	2.0	0.5	1.8	0.6					
Avg. Stride Freq. [Hz]	2.4	2.5	2.4	2.4	2.3	2.3					
Avg. Stride Length [m]	6.4	7.4	7.6	7.3	7.2	6.9					
		67.6	5		66.8		63.4		59.8	57.7	- 80
2 49.4										37.7	60



Report Created: Fri 15 March 2024 14:56 GMT+10

[] Ranking at each section and finish

-:--- No data available at this section

NA No data available



Page 9/10



Horse/Jockey Name	Mr Dollar
Final Rank	9
Fastest Section Time (Section)	0:11.42 (800m)
Top Speed [km/h] (Section)	64.5 (800m)
Race State	Finished



### Townsville QLD Professional

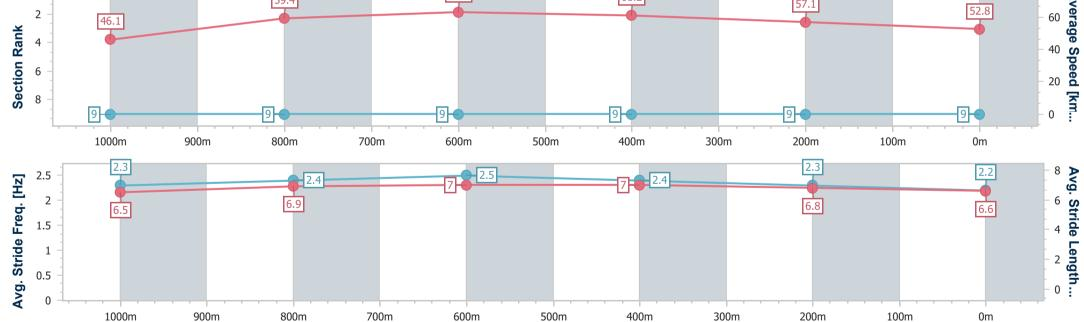
Race 3: LADBROKES MATES MODE QTIS Three-Year-Old Maiden Handicap - 1200m



15 March 2024 - 14:10

Track Rating: Soft 5, Weather: Fine, Rail Position: +2m 1000m-W/Post: +0.5m Remainder

								<b>W</b> /FO	st, +0.5III Kelliai	ilidei		
Section	Overall	1000m	800m	600m	400m	200m						
Section Times	1:17.26 [9] (0:15.71)	1:01.55 [9] (0:12.31)	0:49.24 [9] (0:11.42)	0:37.82 [9] (0:11.64)	0:26.18 [9] (0:12.52)	0:13.66 [9] (0:13.66)						
Average Speed [km/h]	46.1	59.4	63.3	61.2	57.1	52.8						
Top Speed [km/h]	58.8	61.5	64.5	64.0	59.6	55.9						
Avg. Dist. to Rail [m]	5.6	3.8	0.9	2.1	2.6	0.9						
Avg. Stride Freq. [Hz]	2.3	2.4	2.5	2.4	2.3	2.2						
Avg. Stride Length [m]	6.5	6.9	7.0	7.0	6.8	6.6						
2 - 46.1		59.	4		63.3		61.2		57.1		52.8	Average 60



Report Created: Fri 15 March 2024 14:56 GMT+10

[] Ranking at each section and finish

No data available at this section -0----

No data available NA



0m

Page 10/10