

Race 9: SWYSH OPEN Handicap - 1200m

16 March 2024 - 16:28



Track Rating: Good 4, Weather: Fine, Rail Position: +0.5m Entire

| Section Field | | | | | | Overall 1:11.40 (0:13.26) | 1000m 0:58.14 (0:10.91) | 800m 0:47.23 (0:11.35) | 600m 0:35.88 (0:11.95) | 400m 0:23.93 (0:11.54) | 200m 0:12.39 (0:12.39) | | Last 600m 0:35.88 | |
|---------------|-----|------------------|---------|---------------------|--------------------|---------------------------------|-------------------------------|------------------------------|------------------------------|------------------------------|------------------------------|---------|----------------------|---------------------------|
| Rank | TAB | Horse/Jockey | Barrier | Top Speed [km/h] | Fastest Section | | | | | | | Margin | | Distance Travelled [m] |
| 1 | 11 | NED'S GULLY | 11 | 66.1 | 0:11.20 | 1:11.40 [1] | 0:58.14 [1] | 0:46.94 [4] | 0:35.42 [4] | 0:23.69 [3] | 0:12.39 [1] | 1:11.40 | 0:35.42 | |
| | | Mark Du Plessis | | Overall | 1000m | (0:13.26) | (0:11.20) | (0:11.52) | (0:11.73) | (0:11.30) | (0:12.39) | | | |
| 2 | 4 | RANCH HAND | 4 | 66.7 | 0:11.17 | 1:11.47 [2] | 0:57.79 [9] | 0:46.35 [10] | 0:34.99 [8] | 0:23.41 [9] | 0:12.24 [4] | 0.37L | 0:34.99 | +3 |
| | | Ryan Maloney | | 400m | 400m | (0:13.68) | (0:11.44) | (0:11.36) | (0:11.58) | (0:11.17) | (0:12.24) | | | |
| 3 | 7 | NORTHERN EXPRESS | 7 | 68.1 | 0:11.22 | 1:11.50 [3] | 0:58.09 [5] | 0:46.87 [5] | 0:35.33 [5] | 0:23.73 [4] | 0:12.39 [3] | 0.57L | 0:35.33 | +0 |
| | | Taylor Marshall | | 1000m | 1000m | (0:13.41) | (0:11.22) | (0:11.54) | (0:11.60) | (0:11.34) | (0:12.39) | | | |
| 4 | 2 | MISHANI SNIPER | 2 | 66.8 | 0:11.21 | 1:11.56 [4] | 0:57.76 [11] | 0:46.22 [11] | 0:34.74 [12] | 0:23.53 [8] | 0:12.30 [6] | 0.95L | 0:34.74 | -4 |
| | | Jake Molloy | | 600m | 600m | (0:13.80) | (0:11.54) | (0:11.48) | (0:11.21) | (0:11.23) | (0:12.30) | | | |
| 5 | 6 | MAGIC CHARLEE | 6 | 66.2 | 0:11.26 | 1:11.59 [5] | 0:57.47 [13] | 0:46.09 [13] | 0:34.83 [11] | 0:23.32 [11] | 0:12.06 [9] | 1.09L | 0:34.83 | -4 |
| | | James Orman | | 400m | 800m | (0:14.12) | (0:11.38) | (0:11.26) | (0:11.51) | (0:11.26) | (0:12.06) | | | |
| 6 | 1 | CONTEMPTUOUS | 1 | 65.8 | 0:11.28 | 1:11.71 [6] | 0:58.26 [7] | 0:46.98 [6] | 0:35.46 [6] | 0:23.90 [6] | 0:12.60 [2] | 1.82L | 0:35.46 | -1 |
| | | Justin Huxtable | | 1000m | 1000m | (0:13.45) | (0:11.28) | (0:11.52) | (0:11.56) | (0:11.30) | (0:12.60) | | | |
| 7 | 3 | ARENTEE | 3 | 66.6 | 0:11.41 | 1:11.76 [7] | 0:58.15 [8] | 0:46.74 [8] | 0:35.26 [9] | 0:23.78 [7] | 0:12.37 [8] | 2.09L | 0:35.26 | +2 |
| | | Melea Castle | | 600m | 1000m | (0:13.61) | (0:11.41) | (0:11.48) | (0:11.48) | (0:11.41) | (0:12.37) | | | |
| 8 | 13 | TARA JASMINE | 13 | 66.8 | 0:11.19 | 1:11.88 [8] | 0:57.88 [12] | 0:46.49 [12] | 0:34.99 [13] | 0:23.45 [13] | 0:12.26 [10] | 2.79L | 0:34.99 | -1 |
| | | Jim Byrne | | 400m | 400m | (0:14.00) | (0:11.39) | (0:11.50) | (0:11.54) | (0:11.19) | (0:12.26) | | | |
| 9 | 5 | ROMAN AUREUS | 5 | 65.2 | 0:11.32 | 1:12.14 [9] | 0:58.40 [10] | 0:47.08 [9] | 0:35.55 [10] | 0:23.86 [12] | 0:12.49 [11] | 4.33L | 0:35.55 | -5 |
| | | Samantha Collett | | 400m | 1000m | (0:13.74) | (0:11.32) | (0:11.53) | (0:11.69) | (0:11.37) | (0:12.49) | | | |
| 10 | 14 | STAR OF CHAOS | 14 | 68.4 | 0:10.90 | 1:12.32 [10] | 0:59.05 [3] | 0:48.15 [1] | 0:36.80 [1] | 0:24.85 [1] | 0:13.01 [7] | 5.39L | 0:36.80 | -1 |
| | | Angela Jones | | 800m | 1000m | (0:13.27) | (0:10.90) | (0:11.35) | (0:11.95) | (0:11.84) | (0:13.01) | | | |

Scratched: Ovidius (#12)

NA

Report Created: Sat 16 March 2024 16:52 GMT+10 (Note: Timing is based on position data)

[] Ranking at each section and finish .:--.- No data available at this section

No data available

SCN Saddle cloth number
DNF Did not finish

DNF Did not finish
DNT Did not track



Page 1/15



Race 9: SWYSH OPEN Handicap - 1200m

16 March 2024 - 16:28



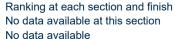
Track Rating: Good 4, Weather: Fine, Rail Position: +0.5m Entire

| Section Field | | S | | | | Overall 1:11.40 (0:13.26) | 1000m 0:58.14 (0:10.91) | 800m 0:47.23 (0:11.35) | 600m 0:35.88 (0:11.95) | 400m 0:23.93 (0:11.54) | 200m 0:12.39 (0:12.39) | | Last 600m 0:35.88 | |
|------------------|-----|-------------------|---------|---------------------|--------------------|---------------------------------|-------------------------------|------------------------------|------------------------------|------------------------------|------------------------------|--------|----------------------|---------------------------|
| Rank | TAB | 3 Horse/Jockey | Barrier | Top Speed [km/h] | Fastest Section | | | | | | | Margin | | Distance Travelled [m] |
| 11 | 9 | LA AMIGO | 9 | 68.1 | 0:11.06 | 1:12.37 [11] | 0:59.10 [4] | 0:48.04 [2] | 0:36.56 [2] | 0:24.84 [2] | 0:13.14 [5] | 5.69L | 0:36.56 | +2 |
| | | Anthony Allen | | 1000m | 1000m | (0:13.27) | (0:11.06) | (0:11.48) | (0:11.72) | (0:11.70) | (0:13.14) | | | |
| 12 | 10 | STARVIRGO | 10 | 66.1 | 0:11.35 | 1:12.54 [12] | 0:59.13 [6] | 0:47.78 [7] | 0:36.16 [7] | 0:24.43 [10] | 0:12.69 [13] | 6.71L | 0:36.16 | -8 |
| | | Jake Bayliss | | Overall | 1000m | (0:13.41) | (0:11.35) | (0:11.62) | (0:11.73) | (0:11.74) | (0:12.69) | | | |
| 13 | 8 | GREYWORM | 8 | 67.7 | 0:11.18 | 1:12.81 [13] | 0:59.55 [2] | 0:48.37 [3] | 0:36.91 [3] | 0:25.02 [5] | 0:13.08 [12] | 8.28L | 0:36.91 | -8 |
| | | Minonette Kennedy | | Overall | 1000m | (0:13.26) | (0:11.18) | (0:11.46) | (0:11.89) | (0:11.94) | (0:13.08) | | | |

Scratched: Ovidius (#12)

Report Created: Sat 16 March 2024 16:52 GMT+10 (Note: Timing is based on position data)









| Horse/Jockey Name | Ned's Gully |
|--------------------------------|-----------------|
| Final Rank | 1 |
| Fastest Section Time (Section) | 0:11.20 (1000m) |
| Top Speed [km/h] (Section) | 66.1 (Overall) |
| Race State | Finished |



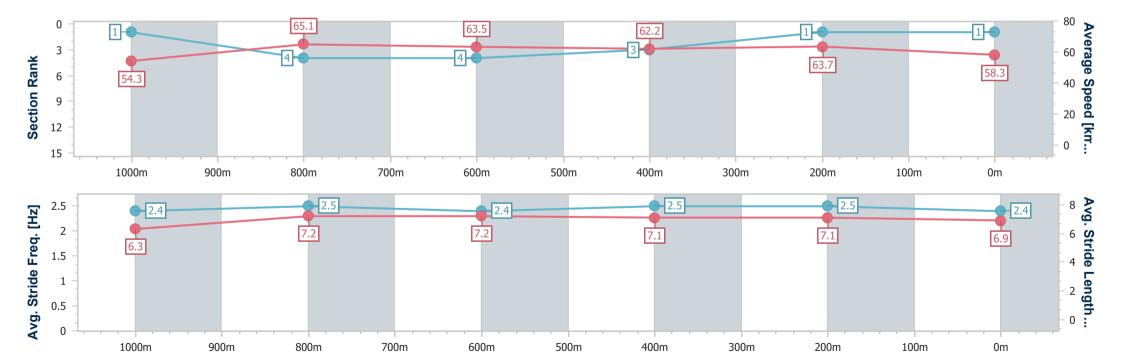
Race 9: SWYSH OPEN Handicap - 1200m



16 March 2024 - 16:28

Track Rating: Good 4, Weather: Fine, Rail Position: +0.5m Entire

| Section | Overall | 1000m | 800m | 600m | 400m | 200m | | | |
|------------------------|--------------------------|--------------------------|--------------------------|--------------------------|--------------------------|--------------------------|--|--|--|
| Section Times | 1:11.40 [1] (0:13.26) | 0:58.14 [1] (0:11.20) | 0:46.94 [4] (0:11.52) | 0:35.42 [4] (0:11.73) | 0:23.69 [3] (0:11.30) | 0:12.39 [1] (0:12.39) | | | |
| Average Speed [km/h] | 54.3 | 65.1 | 63.5 | 62.2 | 63.7 | 58.3 | | | |
| Top Speed [km/h] | 66.1 | 65.9 | 64.2 | 64.1 | 64.4 | 62.2 | | | |
| Avg. Dist. to Rail [m] | 5.8 | 2.5 | 2.7 | 3.3 | 9.2 | 7.5 | | | |
| Avg. Stride Freq. [Hz] | 2.4 | 2.5 | 2.4 | 2.5 | 2.5 | 2.4 | | | |
| Avg. Stride Length [m] | 6.3 | 7.2 | 7.2 | 7.1 | 7.1 | 6.9 | | | |



Report Created: Sat 16 March 2024 16:52 GMT+10

[] Ranking at each section and finish

-:--- No data available at this section





| Horse/Jockey Name | Ranch Hand |
|--------------------------------|----------------|
| Final Rank | 2 |
| Fastest Section Time (Section) | 0:11.17 (400m) |
| Top Speed [km/h] (Section) | 66.7 (400m) |
| Race State | Finished |



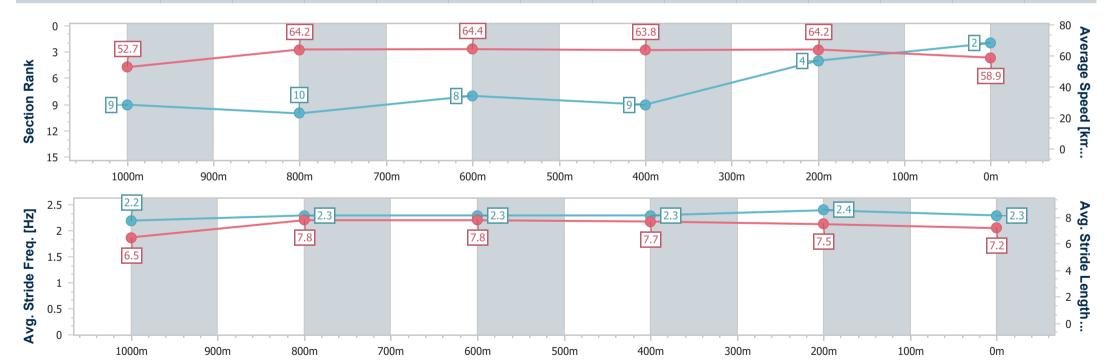
Race 9: SWYSH OPEN Handicap - 1200m



16 March 2024 - 16:28

Track Rating: Good 4, Weather: Fine, Rail Position: +0.5m Entire

| Section | Overall | 1000m | 800m | 600m | 400m | 200m | | | |
|------------------------|--------------------------|--------------------------|---------------------------|--------------------------|--------------------------|--------------------------|--|--|--|
| Section Times | 1:11.47 [2] (0:13.68) | 0:57.79 [9] (0:11.44) | 0:46.35 [10] (0:11.36) | 0:34.99 [8] (0:11.58) | 0:23.41 [9] (0:11.17) | 0:12.24 [4] (0:12.24) | | | |
| Average Speed [km/h] | 52.7 | 64.2 | 64.4 | 63.8 | 64.2 | 58.9 | | | |
| Top Speed [km/h] | 65.7 | 65.9 | 66.2 | 66.1 | 66.7 | 61.7 | | | |
| Avg. Dist. to Rail [m] | 8.2 | 3.8 | 3.2 | 4.7 | 11.5 | 11.1 | | | |
| Avg. Stride Freq. [Hz] | 2.2 | 2.3 | 2.3 | 2.3 | 2.4 | 2.3 | | | |
| Avg. Stride Length [m] | 6.5 | 7.8 | 7.8 | 7.7 | 7.5 | 7.2 | | | |



Report Created: Sat 16 March 2024 16:52 GMT+10

[] Ranking at each section and finish

-:--- No data available at this section

NA No data available



Page 4/15



| Horse/Jockey Name | Northern Express |
|--------------------------------|------------------|
| Final Rank | 3 |
| Fastest Section Time (Section) | 0:11.22 (1000m) |
| Top Speed [km/h] (Section) | 68.1 (1000m) |
| Race State | Finished |



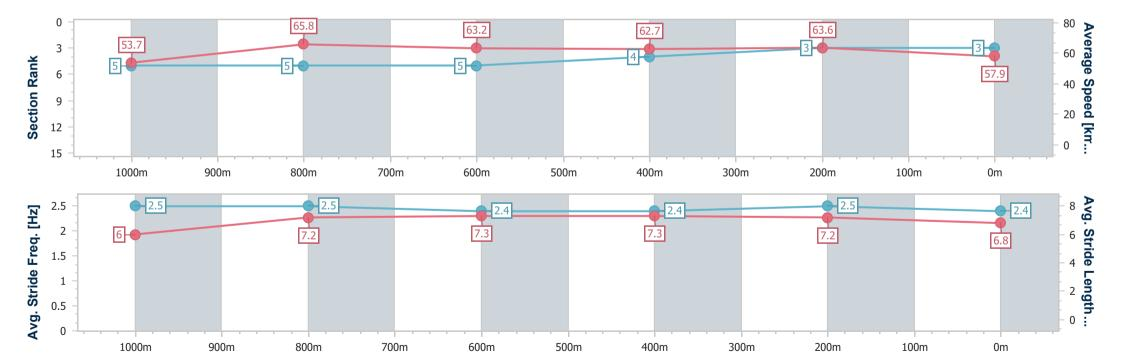
Race 9: SWYSH OPEN Handicap - 1200m



16 March 2024 - 16:28

Track Rating: Good 4, Weather: Fine, Rail Position: +0.5m Entire

| Section | Overall | 1000m | 800m | 600m | 400m | 200m | | | |
|------------------------|--------------------------|--------------------------|--------------------------|--------------------------|--------------------------|--------------------------|--|--|--|
| Section Times | 1:11.50 [3] (0:13.41) | 0:58.09 [5] (0:11.22) | 0:46.87 [5] (0:11.54) | 0:35.33 [5] (0:11.60) | 0:23.73 [4] (0:11.34) | 0:12.39 [3] (0:12.39) | | | |
| Average Speed [km/h] | 53.7 | 65.8 | 63.2 | 62.7 | 63.6 | 57.9 | | | |
| Top Speed [km/h] | 66.0 | 68.1 | 65.6 | 64.9 | 65.2 | 61.8 | | | |
| Avg. Dist. to Rail [m] | 9.4 | 4.9 | 2.4 | 2.2 | 9.3 | 10.0 | | | |
| Avg. Stride Freq. [Hz] | 2.5 | 2.5 | 2.4 | 2.4 | 2.5 | 2.4 | | | |
| Avg. Stride Length [m] | 6.0 | 7.2 | 7.3 | 7.3 | 7.2 | 6.8 | | | |



Report Created: Sat 16 March 2024 16:52 GMT+10

[] Ranking at each section and finish

-:--- No data available at this section

NA No data available



Page 5/15



| Horse/Jockey Name | Mishani Sniper |
|--------------------------------|----------------|
| Final Rank | 4 |
| Fastest Section Time (Section) | 0:11.21 (600m) |
| Top Speed [km/h] (Section) | 66.8 (600m) |
| Race State | Finished |



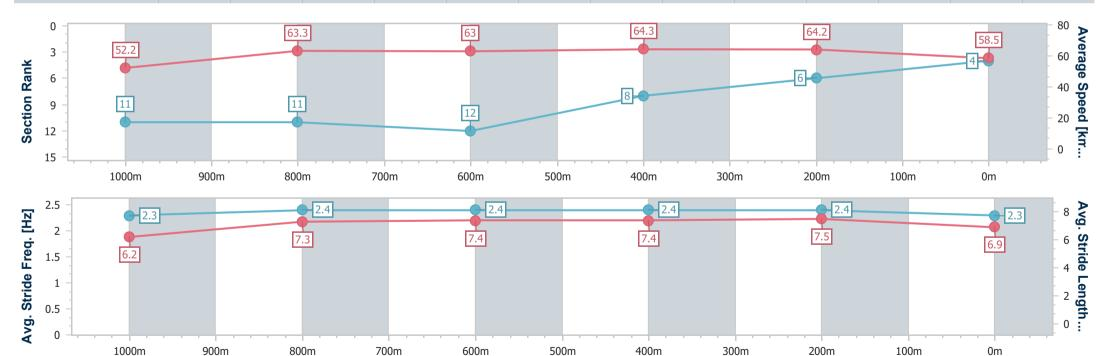
Race 9: SWYSH OPEN Handicap - 1200m



16 March 2024 - 16:28

Track Rating: Good 4, Weather: Fine, Rail Position: +0.5m Entire

| Section | Overall | 1000m | 800m | 600m | 400m | 200m | | | |
|------------------------|--------------------------|---------------------------|---------------------------|---------------------------|--------------------------|--------------------------|--|--|--|
| Section Times | 1:11.56 [4] (0:13.80) | 0:57.76 [11] (0:11.54) | 0:46.22 [11] (0:11.48) | 0:34.74 [12] (0:11.21) | 0:23.53 [8] (0:11.23) | 0:12.30 [6] (0:12.30) | | | |
| Average Speed [km/h] | 52.2 | 63.3 | 63.0 | 64.3 | 64.2 | 58.5 | | | |
| Top Speed [km/h] | 63.2 | 64.7 | 64.4 | 66.8 | 65.6 | 61.6 | | | |
| Avg. Dist. to Rail [m] | 3.4 | 2.4 | 1.7 | 0.5 | 7.1 | 7.7 | | | |
| Avg. Stride Freq. [Hz] | 2.3 | 2.4 | 2.4 | 2.4 | 2.4 | 2.3 | | | |
| Avg. Stride Length [m] | 6.2 | 7.3 | 7.4 | 7.4 | 7.5 | 6.9 | | | |



Report Created: Sat 16 March 2024 16:52 GMT+10

[] Ranking at each section and finish

-:--- No data available at this section

NA No data available



Page 6/15



| Horse/Jockey Name | Magic Charlee |
|--------------------------------|----------------|
| Final Rank | 5 |
| Fastest Section Time (Section) | 0:11.26 (800m) |
| Top Speed [km/h] (Section) | 66.2 (400m) |
| Race State | Finished |



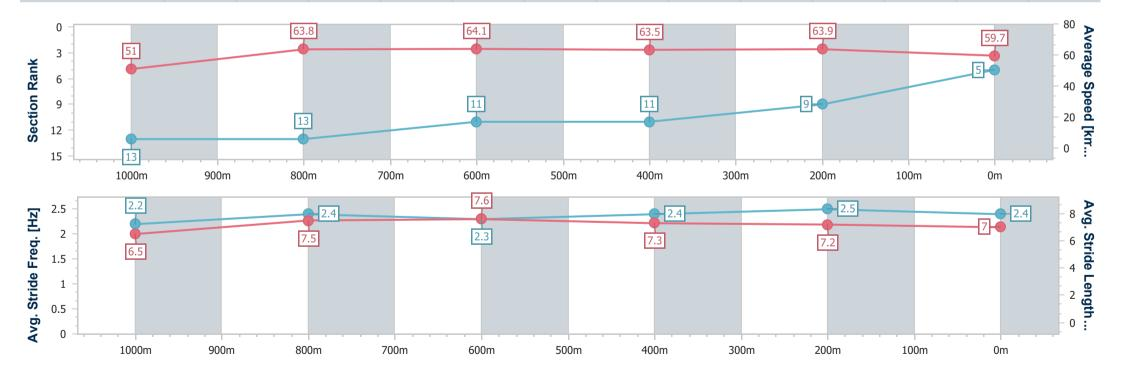
Race 9: SWYSH OPEN Handicap - 1200m



16 March 2024 - 16:28

Track Rating: Good 4, Weather: Fine, Rail Position: +0.5m Entire

| Section | Overall | 1000m | 800m | 600m | 400m | 200m |
|------------------------|--------------------------|---------------------------|---------------------------|---------------------------|---------------------------|--------------------------|
| Section Times | 1:11.59 [5] (0:14.12) | 0:57.47 [13] (0:11.38) | 0:46.09 [13] (0:11.26) | 0:34.83 [11] (0:11.51) | 0:23.32 [11] (0:11.26) | 0:12.06 [9] (0:12.06) |
| Average Speed [km/h] | 51.0 | 63.8 | 64.1 | 63.5 | 63.9 | 59.7 |
| Top Speed [km/h] | 62.9 | 65.2 | 65.0 | 65.9 | 66.2 | 62.7 |
| Avg. Dist. to Rail [m] | 3.8 | 1.6 | 0.4 | 3.6 | 11.5 | 12.5 |
| Avg. Stride Freq. [Hz] | 2.2 | 2.4 | 2.3 | 2.4 | 2.5 | 2.4 |
| Avg. Stride Length [m] | 6.5 | 7.5 | 7.6 | 7.3 | 7.2 | 7.0 |



Report Created: Sat 16 March 2024 16:52 GMT+10

[] Ranking at each section and finish

-:--- No data available at this section





| Horse/Jockey Name | Contemptuous |
|--------------------------------|-----------------|
| Final Rank | 6 |
| Fastest Section Time (Section) | 0:11.28 (1000m) |
| Top Speed [km/h] (Section) | 65.8 (1000m) |
| Race State | Finished |



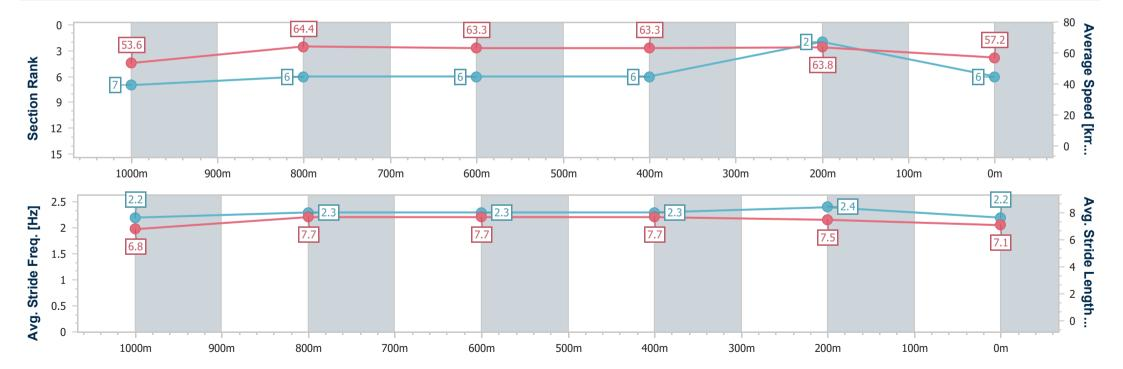
Race 9: SWYSH OPEN Handicap - 1200m



16 March 2024 - 16:28

Track Rating: Good 4, Weather: Fine, Rail Position: +0.5m Entire

| Section | Overall | 1000m | 800m | 600m | 400m | 200m | | | |
|------------------------|--------------------------|--------------------------|--------------------------|--------------------------|--------------------------|--------------------------|--|--|--|
| Section Times | 1:11.71 [6] (0:13.45) | 0:58.26 [7] (0:11.28) | 0:46.98 [6] (0:11.52) | 0:35.46 [6] (0:11.56) | 0:23.90 [6] (0:11.30) | 0:12.60 [2] (0:12.60) | | | |
| Average Speed [km/h] | 53.6 | 64.4 | 63.3 | 63.3 | 63.8 | 57.2 | | | |
| Top Speed [km/h] | 65.1 | 65.8 | 65.7 | 65.5 | 65.5 | 61.8 | | | |
| Avg. Dist. to Rail [m] | 7.0 | 1.8 | 2.9 | 3.2 | 9.0 | 9.3 | | | |
| Avg. Stride Freq. [Hz] | 2.2 | 2.3 | 2.3 | 2.3 | 2.4 | 2.2 | | | |
| Avg. Stride Length [m] | 6.8 | 7.7 | 7.7 | 7.7 | 7.5 | 7.1 | | | |



Report Created: Sat 16 March 2024 16:52 GMT+10

[] Ranking at each section and finish

-:--- No data available at this section

NA No data available



Page 8/15



| Horse/Jockey Name | Arentee |
|--------------------------------|-----------------|
| Final Rank | 7 |
| Fastest Section Time (Section) | 0:11.41 (1000m) |
| Top Speed [km/h] (Section) | 66.6 (600m) |
| Race State | Finished |



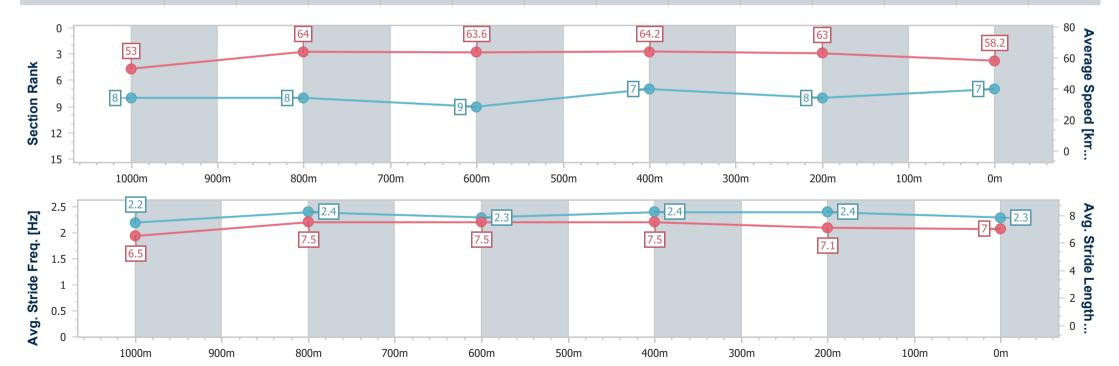
Race 9: SWYSH OPEN Handicap - 1200m



16 March 2024 - 16:28

Track Rating: Good 4, Weather: Fine, Rail Position: +0.5m Entire

| Section | Overall | 1000m | 800m | 600m | 400m | 200m |
|------------------------|--------------------------|--------------------------|--------------------------|--------------------------|--------------------------|--------------------------|
| Section Times | 1:11.76 [7] (0:13.61) | 0:58.15 [8] (0:11.41) | 0:46.74 [8] (0:11.48) | 0:35.26 [9] (0:11.48) | 0:23.78 [7] (0:11.41) | 0:12.37 [8] (0:12.37) |
| Average Speed [km/h] | 53.0 | 64.0 | 63.6 | 64.2 | 63.0 | 58.2 |
| Top Speed [km/h] | 65.2 | 65.2 | 65.2 | 66.6 | 64.9 | 61.5 |
| Avg. Dist. to Rail [m] | 3.4 | 3.1 | 3.2 | 4.2 | 10.6 | 10.4 |
| Avg. Stride Freq. [Hz] | 2.2 | 2.4 | 2.3 | 2.4 | 2.4 | 2.3 |
| Avg. Stride Length [m] | 6.5 | 7.5 | 7.5 | 7.5 | 7.1 | 7.0 |



Report Created: Sat 16 March 2024 16:52 GMT+10

[] Ranking at each section and finish

-:--- No data available at this section

NA No data available



Page 9/15



| Horse/Jockey Name | Tara Jasmine |
|--------------------------------|----------------|
| Final Rank | 8 |
| Fastest Section Time (Section) | 0:11.19 (400m) |
| Top Speed [km/h] (Section) | 66.8 (400m) |
| Race State | Finished |



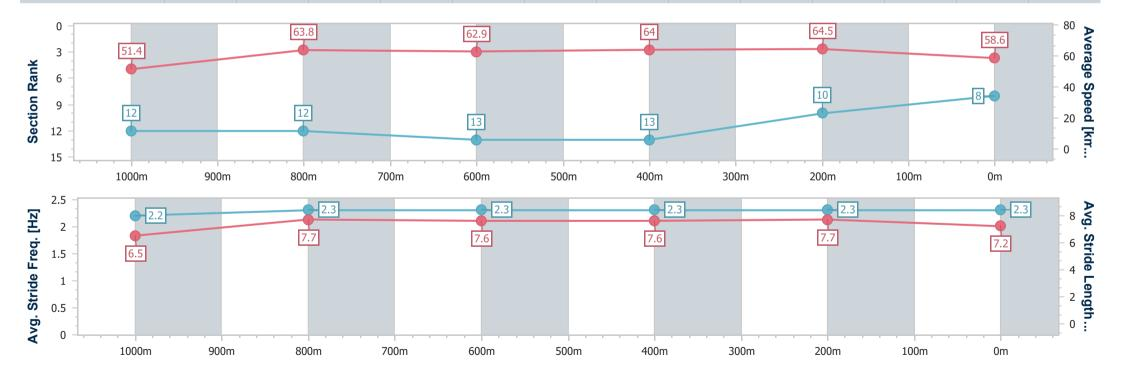
Race 9: SWYSH OPEN Handicap - 1200m



16 March 2024 - 16:28

Track Rating: Good 4, Weather: Fine, Rail Position: +0.5m Entire

| Section | Overall | 1000m | 800m | 600m | 400m | 200m | | | |
|------------------------|--------------------------|---------------------------|---------------------------|---------------------------|---------------------------|---------------------------|--|--|--|
| Section Times | 1:11.88 [8] (0:14.00) | 0:57.88 [12] (0:11.39) | 0:46.49 [12] (0:11.50) | 0:34.99 [13] (0:11.54) | 0:23.45 [13] (0:11.19) | 0:12.26 [10] (0:12.26) | | | |
| Average Speed [km/h] | 51.4 | 63.8 | 62.9 | 64.0 | 64.5 | 58.6 | | | |
| Top Speed [km/h] | 65.0 | 65.0 | 64.1 | 66.3 | 66.8 | 61.5 | | | |
| Avg. Dist. to Rail [m] | 0.7 | 1.1 | 1.7 | 4.8 | 11.8 | 12.7 | | | |
| Avg. Stride Freq. [Hz] | 2.2 | 2.3 | 2.3 | 2.3 | 2.3 | 2.3 | | | |
| Avg. Stride Length [m] | 6.5 | 7.7 | 7.6 | 7.6 | 7.7 | 7.2 | | | |



Report Created: Sat 16 March 2024 16:52 GMT+10

[] Ranking at each section and finish

-:--- No data available at this section





| Horse/Jockey Name | Roman Aureus |
|--------------------------------|-----------------|
| Final Rank | 9 |
| Fastest Section Time (Section) | 0:11.32 (1000m) |
| Top Speed [km/h] (Section) | 65.2 (400m) |
| Race State | Finished |



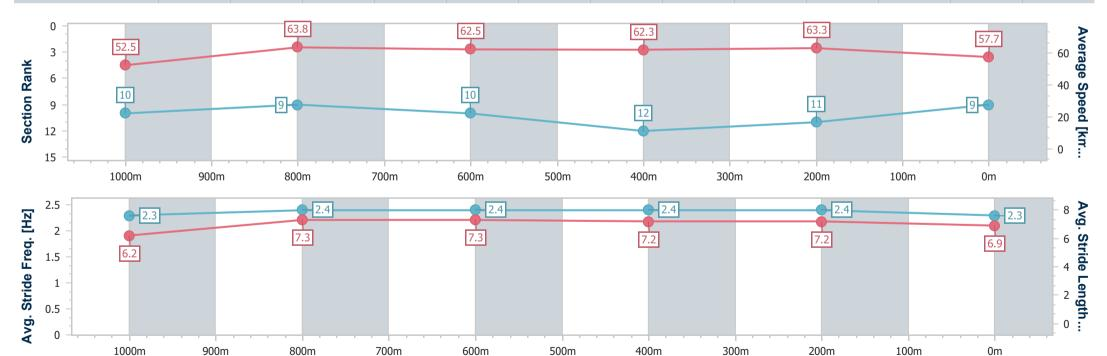
Race 9: SWYSH OPEN Handicap - 1200m



16 March 2024 - 16:28

Track Rating: Good 4, Weather: Fine, Rail Position: +0.5m Entire

| Section | Overall | 1000m | 800m | 600m | 400m | 200m | | |
|------------------------|--------------------------|---------------------------|--------------------------|---------------------------|---------------------------|---------------------------|--|--|
| Section Times | 1:12.14 [9] (0:13.74) | 0:58.40 [10] (0:11.32) | 0:47.08 [9] (0:11.53) | 0:35.55 [10] (0:11.69) | 0:23.86 [12] (0:11.37) | 0:12.49 [11] (0:12.49) | | |
| Average Speed [km/h] | 52.5 | 63.8 | 62.5 | 62.3 | 63.3 | 57.7 | | |
| Top Speed [km/h] | 63.9 | 64.9 | 64.3 | 64.6 | 65.2 | 60.5 | | |
| Avg. Dist. to Rail [m] | 1.6 | 0.7 | 0.7 | 2.1 | 8.1 | 8.6 | | |
| Avg. Stride Freq. [Hz] | 2.3 | 2.4 | 2.4 | 2.4 | 2.4 | 2.3 | | |
| Avg. Stride Length [m] | 6.2 | 7.3 | 7.3 | 7.2 | 7.2 | 6.9 | | |



Report Created: Sat 16 March 2024 16:52 GMT+10

[] Ranking at each section and finish

-:--- No data available at this section

NA No data available



Page 11/15



| Horse/Jockey Name | Star Of Chaos |
|--------------------------------|-----------------|
| Final Rank | 10 |
| Fastest Section Time (Section) | 0:10.90 (1000m) |
| Top Speed [km/h] (Section) | 68.4 (800m) |
| Race State | Finished |



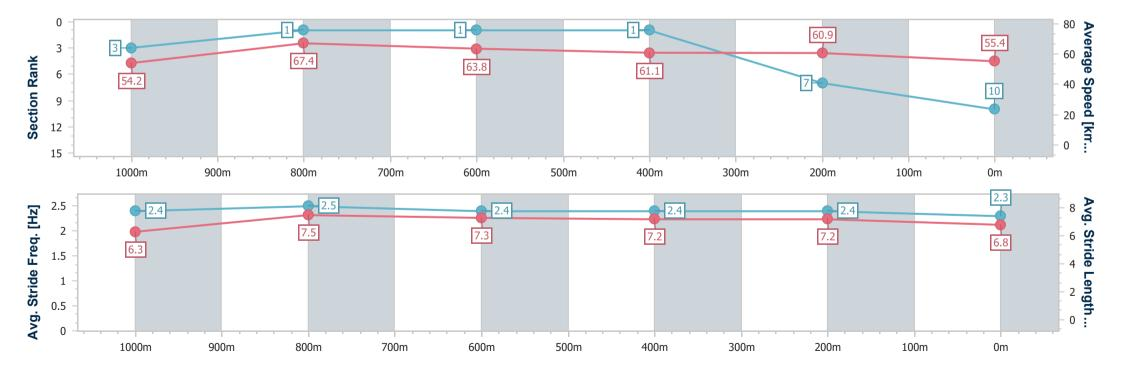
Race 9: SWYSH OPEN Handicap - 1200m



16 March 2024 - 16:28

Track Rating: Good 4, Weather: Fine, Rail Position: +0.5m Entire

| Section | Overall | 1000m | 800m | 600m | 400m | 200m |
|------------------------|---------------------------|--------------------------|--------------------------|--------------------------|--------------------------|--------------------------|
| Section Times | 1:12.32 [10] (0:13.27) | 0:59.05 [3] (0:10.90) | 0:48.15 [1] (0:11.35) | 0:36.80 [1] (0:11.95) | 0:24.85 [1] (0:11.84) | 0:13.01 [7] (0:13.01) |
| Average Speed [km/h] | 54.2 | 67.4 | 63.8 | 61.1 | 60.9 | 55.4 |
| Top Speed [km/h] | 67.8 | 68.3 | 68.4 | 62.4 | 62.8 | 58.0 |
| Avg. Dist. to Rail [m] | 10.4 | 3.4 | 1.3 | 2.8 | 4.9 | 4.9 |
| Avg. Stride Freq. [Hz] | 2.4 | 2.5 | 2.4 | 2.4 | 2.4 | 2.3 |
| Avg. Stride Length [m] | 6.3 | 7.5 | 7.3 | 7.2 | 7.2 | 6.8 |



Report Created: Sat 16 March 2024 16:52 GMT+10

[] Ranking at each section and finish

-:--- No data available at this section





| Horse/Jockey Name | La Amigo |
|--------------------------------|-----------------|
| Final Rank | 11 |
| Fastest Section Time (Section) | 0:11.06 (1000m) |
| Top Speed [km/h] (Section) | 68.1 (1000m) |
| Race State | Finished |



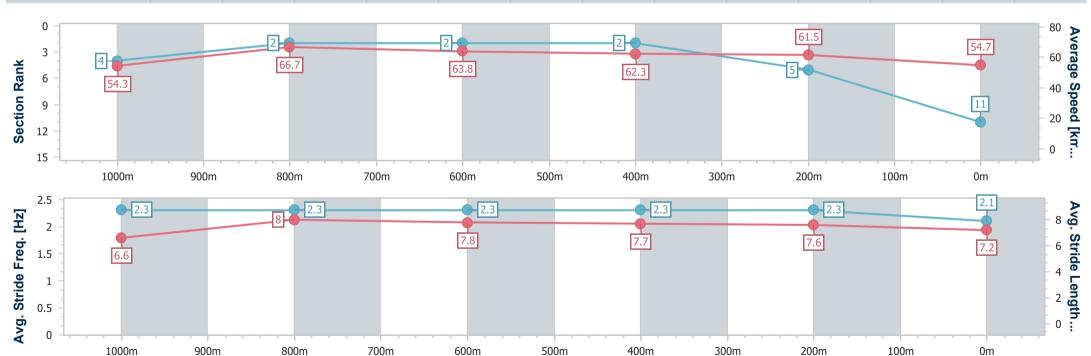
Race 9: SWYSH OPEN Handicap - 1200m



16 March 2024 - 16:28

Track Rating: Good 4, Weather: Fine, Rail Position: +0.5m Entire

| Section | Overall | 1000m | 800m | 600m | 400m | 200m |
|------------------------|---------------------------|--------------------------|--------------------------|--------------------------|--------------------------|--------------------------|
| Section Times | 1:12.37 [11] (0:13.27) | 0:59.10 [4] (0:11.06) | 0:48.04 [2] (0:11.48) | 0:36.56 [2] (0:11.72) | 0:24.84 [2] (0:11.70) | 0:13.14 [5] (0:13.14) |
| Average Speed [km/h] | 54.3 | 66.7 | 63.8 | 62.3 | 61.5 | 54.7 |
| Top Speed [km/h] | 67.6 | 68.1 | 65.5 | 63.5 | 63.4 | 58.7 |
| Avg. Dist. to Rail [m] | 7.0 | 4.2 | 3.8 | 2.9 | 6.9 | 7.1 |
| Avg. Stride Freq. [Hz] | 2.3 | 2.3 | 2.3 | 2.3 | 2.3 | 2.1 |
| Avg. Stride Length [m] | 6.6 | 8.0 | 7.8 | 7.7 | 7.6 | 7.2 |



Report Created: Sat 16 March 2024 16:52 GMT+10

[] Ranking at each section and finish

-:--- No data available at this section





| Horse/Jockey Name | Starvirgo |
|--------------------------------|-----------------|
| Final Rank | 12 |
| Fastest Section Time (Section) | 0:11.35 (1000m) |
| Top Speed [km/h] (Section) | 66.1 (Overall) |
| Race State | Finished |



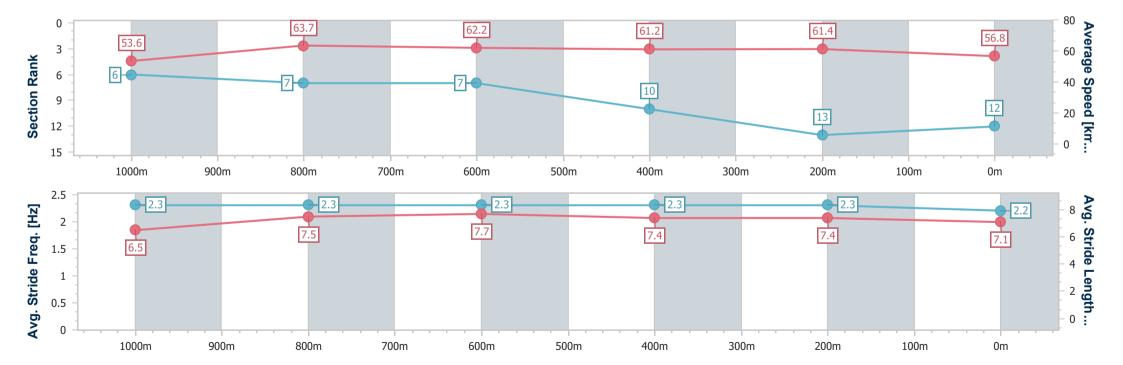
Race 9: SWYSH OPEN Handicap - 1200m



16 March 2024 - 16:28

Track Rating: Good 4, Weather: Fine, Rail Position: +0.5m Entire

| Section | Overall | 1000m | 800m | 600m | 400m | 200m | | | |
|------------------------|---------------------------|--------------------------|--------------------------|--------------------------|---------------------------|---------------------------|--|--|--|
| Section Times | 1:12.54 [12] (0:13.41) | 0:59.13 [6] (0:11.35) | 0:47.78 [7] (0:11.62) | 0:36.16 [7] (0:11.73) | 0:24.43 [10] (0:11.74) | 0:12.69 [13] (0:12.69) | | | |
| Average Speed [km/h] | 53.6 | 63.7 | 62.2 | 61.2 | 61.4 | 56.8 | | | |
| Top Speed [km/h] | 66.1 | 64.9 | 64.5 | 62.5 | 63.4 | 60.2 | | | |
| Avg. Dist. to Rail [m] | 2.5 | 0.7 | 0.6 | 0.4 | 3.6 | 6.6 | | | |
| Avg. Stride Freq. [Hz] | 2.3 | 2.3 | 2.3 | 2.3 | 2.3 | 2.2 | | | |
| Avg. Stride Length [m] | 6.5 | 7.5 | 7.7 | 7.4 | 7.4 | 7.1 | | | |



Report Created: Sat 16 March 2024 16:52 GMT+10

[] Ranking at each section and finish

-:--- No data available at this section





| Horse/Jockey Name | Greyworm |
|--------------------------------|-----------------|
| Final Rank | 13 |
| Fastest Section Time (Section) | 0:11.18 (1000m) |
| Top Speed [km/h] (Section) | 67.7 (Overall) |
| Race State | Finished |



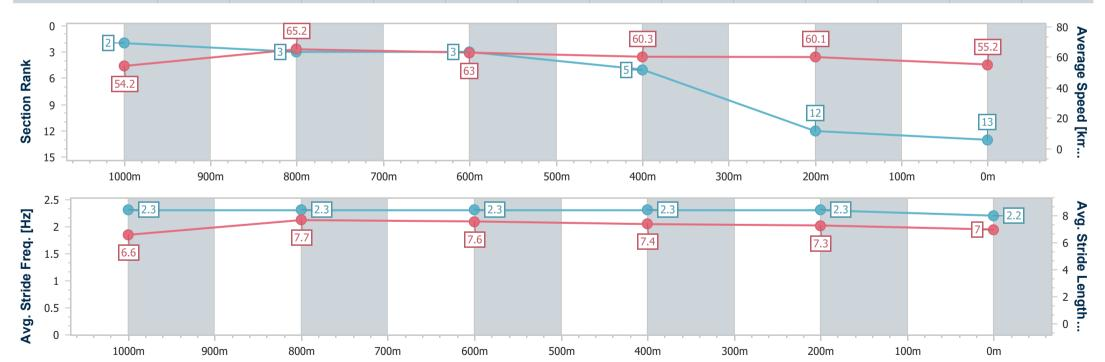
Race 9: SWYSH OPEN Handicap - 1200m



16 March 2024 - 16:28

Track Rating: Good 4, Weather: Fine, Rail Position: +0.5m Entire

| Section | Overall | 1000m | 800m | 600m | 400m | 200m |
|------------------------|---------------------------|--------------------------|--------------------------|--------------------------|--------------------------|---------------------------|
| Section Times | 1:12.81 [13] (0:13.26) | 0:59.55 [2] (0:11.18) | 0:48.37 [3] (0:11.46) | 0:36.91 [3] (0:11.89) | 0:25.02 [5] (0:11.94) | 0:13.08 [12] (0:13.08) |
| Average Speed [km/h] | 54.2 | 65.2 | 63.0 | 60.3 | 60.1 | 55.2 |
| Top Speed [km/h] | 67.7 | 66.5 | 65.4 | 61.3 | 62.6 | 58.0 |
| Avg. Dist. to Rail [m] | 5.2 | 1.8 | 0.7 | 1.0 | 2.5 | 2.5 |
| Avg. Stride Freq. [Hz] | 2.3 | 2.3 | 2.3 | 2.3 | 2.3 | 2.2 |
| Avg. Stride Length [m] | 6.6 | 7.7 | 7.6 | 7.4 | 7.3 | 7.0 |



Report Created: Sat 16 March 2024 16:52 GMT+10

[] Ranking at each section and finish

-:--- No data available at this section

