

Race 4: COCOBREW ST PATRICK'S DAY FASHIONS Maiden Handicap - 1400m



16 March 2024 - 14:56

Track Rating: Soft 5, Weather: Showers, Rail Position: +6m

Section Field		5				Overall 1:23.71 (0:13.15)	1200m 1:10.56 (0:11.13)	1000m 0:59.43 (0:12.02)	800m 0:47.41 (0:12.32)	600m 0:35.09 (0:11.67)	400m 0:23.42 (0:11.43)	Last 600m 0:35.09	
Rank	TAB	Horse/Jockey	Barrier	Top Speed [km/h]	Fastest Section								Distance Travelled [m]
1	2	SIR GRACE	2	66.1	0:11.10	1:23.71 [1]	1:10.53 [2]	0:59.43 [1]	0:47.39 [2]	0:35.09 [1]	0:23.42 [1]	0:35.09	
		Warwick Satherley		1200m	1200m	(0:13.18)	(0:11.10)	(0:12.04)	(0:12.30)	(0:11.67)	(0:11.43)		
2	4	ISLE EIGHT	4	65.3	0:11.31	1:23.86 [2]	1:10.46 [6]	0:59.15 [6]	0:47.25 [5]	0:34.80 [5]	0:23.48 [2]	0:34.80	+4
		Nicole Seymour		400m	1200m	(0:13.40)	(0:11.31)	(0:11.90)	(0:12.45)	(0:11.32)	(0:11.40)		
3	10	YOUNG HENRY	10	66.1	0:11.24	1:23.88 [3]	1:10.70 [3]	0:59.46 [3]	0:47.41 [4]	0:34.91 [4]	0:23.47 [3]	0:34.91	+0
		Adam Sewell		1200m	1200m	(0:13.18)	(0:11.24)	(0:12.05)	(0:12.50)	(0:11.44)	(0:11.45)		
4	7	BANKONAJET	7	64.4	0:11.42	1:24.52 [4]	1:10.84 [9]	0:59.42 [9]	0:47.59 [8]	0:35.23 [8]	0:23.80 [8]	0:35.23	-5
		Colin Lennon		1200m	1200m	(0:13.68)	(0:11.42)	(0:11.83)	(0:12.36)	(0:11.43)	(0:11.64)		
5	3	MASTER RICH	3	64.2	0:11.36	1:24.53 [5]	1:11.25 [4]	0:59.89 [5]	0:47.79 [6]	0:35.37 [6]	0:23.89 [7]	0:35.37	+0
		Ashley Butler		400m	1200m	(0:13.28)	(0:11.36)	(0:12.10)	(0:12.42)	(0:11.48)	(0:11.53)		
6	12	READY TO GROOVE	12	64.7	0:11.26	1:24.58 [6]	1:11.00 [8]	0:59.74 [7]	0:47.78 [7]	0:35.39 [7]	0:24.00 [6]	0:35.39	-2
		Chris McIver		1200m	1200m	(0:13.58)	(0:11.26)	(0:11.96)	(0:12.39)	(0:11.39)	(0:11.51)		
7	1	JUST BINGO	1	64.6	0:11.42	1:24.79 [7]	1:11.22 [7]	0:59.78 [8]	0:47.70 [9]	0:35.30 [9]	0:23.88 [9]	0:35.30	-4
		Justin Stanley		600m	600m	(0:13.57)	(0:11.44)	(0:12.08)	(0:12.40)	(0:11.42)	(0:11.56)		
8	11	CROAGH PATRICK	11	64.8	0:11.29	1:24.82 [8]	1:11.52 [5]	1:00.23 [4]	0:48.42 [3]	0:36.08 [3]	0:24.41 [3]	0:36.08	-4
		Nathan Thomas		1200m	1200m	(0:13.30)	(0:11.29)	(0:11.81)	(0:12.34)	(0:11.67)	(0:11.81)		
9	8	MANSOURI	8	65.4	0:11.25	1:25.59 [9]	1:12.44 [1]	1:01.19 [2]	0:49.29 [1]	0:36.89 [2]	0:25.05 [5]	0:36.89	-3
		Tasha Chambers		Overall	1200m	(0:13.15)	(0:11.25)	(0:11.90)	(0:12.40)	(0:11.84)	(0:12.01)		
10	5	GREAT ARRANGEMENT	5	63.2	0:11.52	1:27.23 [10]	1:13.35 [10]	1:01.83 [10]	0:49.99 [10]	0:37.52 [10]	0:25.80 [10]	0:37.52	-3
		Ryan Wiggins		Overall	1200m	(0:13.88)	(0:11.52)	(0:11.84)	(0:12.47)	(0:11.72)	(0:12.03)		

Scratched: Super Rooster (#13), Time To Get Ready (#9), Fresh Powder (#6)

Report Created: Wed 27 March 2024 16:36 GMT+1 (Note: Timing is based on position data)

[] Ranking at each section and finish .:-..- No data available at this section

NA

No data available at this section No data available

SCN Saddle cloth number
DNF Did not finish
DNT Did not track





Race 4: COCOBREW ST PATRICK'S DAY FASHIONS Maiden Handicap - 1400m



16 March 2024 - 14:56

Track Rating: Soft 5, Weather: Showers, Rail Position: +6m

 Section
 200m
 Last 600m

 Field Times
 0:11.99 (0:11.99)
 0:35.09

Rank	TAB	Horse/Jockey	Barrier	Top Speed [km/h]	Fastest Section	. ,	Margin		Distance Travelled [m]
1	2	SIR GRACE	2	66.1	0:11.10	0:11.99 [1]	1:23.71	0:35.09	
		Warwick Satherley		1200m	1200m	(0:11.99)			
2	4	ISLE EIGHT	4	65.3	0:11.31	0:12.08 [2]	0.15L	0:34.80	+4
		Nicole Seymour		400m	1200m	(0:12.08)			
3	10	YOUNG HENRY	10	66.1	0:11.24	0:12.02 [3]	0.02L	0:34.91	+0
		Adam Sewell		1200m	1200m	(0:12.02)			
4	7	BANKONAJET	7	64.4	0:11.42	0:12.16 [7]	0.64L	0:35.23	-5
		Colin Lennon		1200m	1200m	(0:12.16)			
5	3	MASTER RICH	3	64.2	0:11.36	0:12.36 [5]	0.01L	0:35.37	+0
		Ashley Butler		400m	1200m	(0:12.36)			
6	12	READY TO GROOVE	12	64.7	0:11.26	0:12.49 [4]	0.05L	0:35.39	-2
		Chris McIver		1200m	1200m	(0:12.49)			
7	1	JUST BINGO	1	64.6	0:11.42	0:12.32 [8]	0.21L	0:35.30	-4
		Justin Stanley		600m	600m	(0:12.32)			
8	11	CROAGH PATRICK	11	64.8	0:11.29	0:12.60 [6]	0.03L	0:36.08	-4
		Nathan Thomas		1200m	1200m	(0:12.60)			
9	8	MANSOURI	8	65.4	0:11.25	0:13.04 [9]	0.77L	0:36.89	-3
		Tasha Chambers		Overall	1200m	(0:13.04)			
10	5	GREAT ARRANGEMENT	5	63.2	0:11.52	0:13.77 [10]	1.64L	0:37.52	-3
		Ryan Wiggins		Overall	1200m	(0:13.77)			

Scratched: Super Rooster (#13), Time To Get Ready (#9), Fresh Powder (#6)

Report Created: Wed 27 March 2024 16:36 GMT+1 (Note: Timing is based on position data)

[] Ranking at each section and finish .:-..- No data available at this section

NA

No data available at this section No data available SCN Saddle cloth number
DNF Did not finish
DNT Did not track





Horse/Jockey Name	Sir Grace
Final Rank	1
Fastest Section Time (Section)	0:11.10 (1200m)
Top Speed [km/h] (Section)	66.1 (1200m)
Race State	Finished



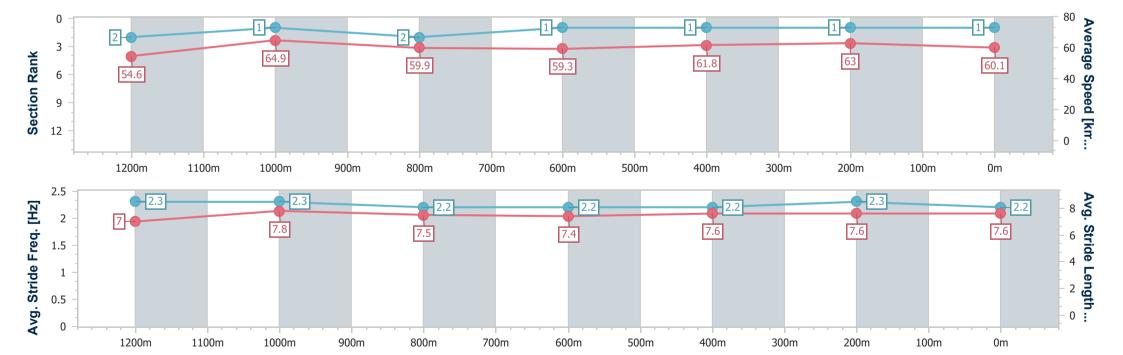
Race 4: COCOBREW ST PATRICK'S DAY FASHIONS Maiden Handicap - 1400m



16 March 2024 - 14:56

Track Rating: Soft 5, Weather: Showers, Rail Position: +6m

Section	Overall	1200m	1000m	800m	600m	400m	200m
Section Times	1:23.71 [1] (0:13.18)	1:10.53 [2] (0:11.10)	0:59.43 [1] (0:12.04)	0:47.39 [2] (0:12.30)	0:35.09 [1] (0:11.67)	0:23.42 [1] (0:11.43)	0:11.99 [1] (0:11.99)
Average Speed [km/h]	54.6	64.9	59.9	59.3	61.8	63.0	60.1
Top Speed [km/h]	65.3	66.1	63.5	60.7	63.7	63.9	62.4
Avg. Dist. to Rail [m]	6.2	1.6	0.5	1.6	3.3	3.7	3.5
Avg. Stride Freq. [Hz]	2.3	2.3	2.2	2.2	2.2	2.3	2.2
Avg. Stride Length [m]	7.0	7.8	7.5	7.4	7.6	7.6	7.6



Report Created: Wed 27 March 2024 16:36 GMT+10

[] Ranking at each section and finish

-:--- No data available at this section

NA No data available



Page 3/12

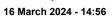


Horse/Jockey Name Isle Eight Final Rank 2 Fastest Section Time (Section) 0:11.31 (1200m) Top Speed [km/h] (Section) 65.3 (400m) Race State Finished



Rockhampton QLD Professional

Race 4: COCOBREW ST PATRICK'S DAY FASHIONS Maiden Handicap - 1400m







Section	Overall	1200m	1000m	800m	600m	400m	200m						
Section Times	1:23.86 [2] (0:13.40)	1:10.46 [6] (0:11.31)	0:59.15 [6] (0:11.90)	0:47.25 [5] (0:12.45)	0:34.80 [5] (0:11.32)	0:23.48 [2] (0:11.40)	0:12.08 [2] (0:12.08)						
Average Speed [km/h]	53.9	63.7	60.9	59.4	63.8	63.2	59.7						
Top Speed [km/h]	64.2	64.0	63.4	60.8	65.1	65.3	61.3						
Avg. Dist. to Rail [m]	4.8	0.8	1.2	3.4	5.8	6.6	5.8						
Avg. Stride Freq. [Hz]	2.3	2.3	2.2	2.2	2.3	2.3	2.2						
Avg. Stride Length [m]	6.9	7.7	7.6	7.4	7.5	7.6	7.4						
3 6 9 12		63.7		5		59.4		63.8		63.2		59.7	40 oped i
1200m 2.5 2 - 2.3 1.5 - 6.9 0.5 - 0	1100m	1000m	900m	800m 2.2 7.6	700m	600m	500m	400m 2.3 7.5	300m	200m 2.3 7.6	100m	0m 2.2 7.4	Avg. Stride Length

600m

500m

400m

300m

200m

Report Created: Wed 27 March 2024 16:36 GMT+10

1100m

1000m

900m

800m

700m

[] Ranking at each section and finish

-:--- No data available at this section

1200m

NA No data available



0m

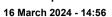
100m



Horse/Jockey Name	Young Henry
Final Rank	3
Fastest Section Time (Section)	0:11.24 (1200m)
Top Speed [km/h] (Section)	66.1 (1200m)
Pace State	Finished



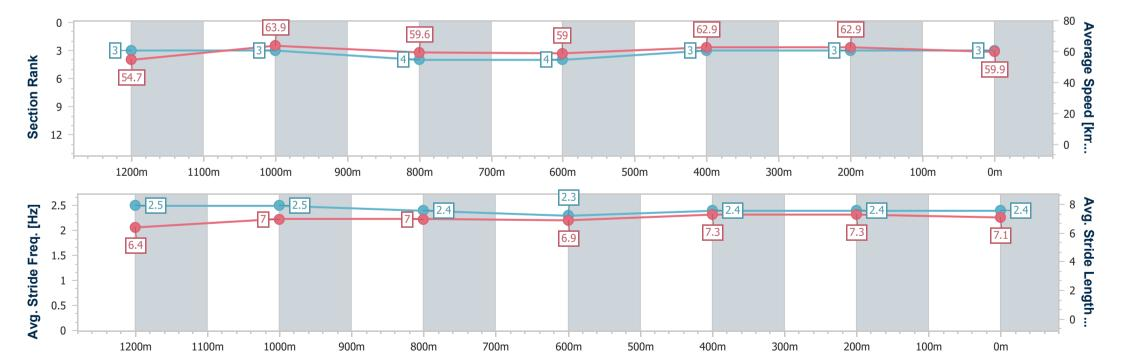
Race 4: COCOBREW ST PATRICK'S DAY FASHIONS Maiden Handicap - 1400m





Track Rating: Soft 5, Weather: Showers, Rail Position: +6m

Section	Overall	1200m	1000m	800m	600m	400m	200m			
Section Times	1:23.88 [3] (0:13.18)	1:10.70 [3] (0:11.24)	0:59.46 [3] (0:12.05)	0:47.41 [4] (0:12.50)	0:34.91 [4] (0:11.44)	0:23.47 [3] (0:11.45)	0:12.02 [3] (0:12.02)			
Average Speed [km/h]	54.7	63.9	59.6	59.0	62.9	62.9	59.9			
Top Speed [km/h]	64.7	66.1	62.3	61.6	64.4	64.5	62.1			
Avg. Dist. to Rail [m]	2.8	1.2	1.1	2.8	4.1	4.5	3.1			
Avg. Stride Freq. [Hz]	2.5	2.5	2.4	2.3	2.4	2.4	2.4			
Avg. Stride Length [m]	6.4	7.0	7.0	6.9	7.3	7.3	7.1			ı



Report Created: Wed 27 March 2024 16:36 GMT+10

[] Ranking at each section and finish

-:--- No data available at this section

NA No data available




Page 5/12



Horse/Jockey Name	Bankonajet
Final Rank	4
Fastest Section Time (Section)	0:11.42 (1200m)
Top Speed [km/h] (Section)	64.4 (1200m)
Paca State	Finished

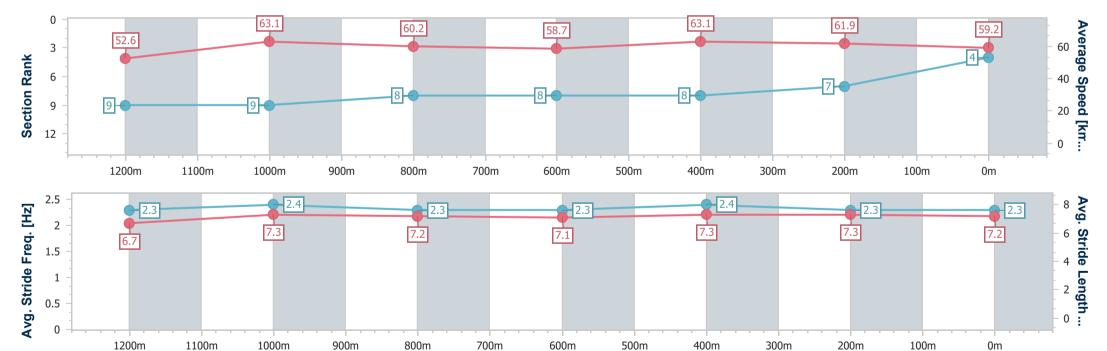


Race 4: COCOBREW ST PATRICK'S DAY FASHIONS Maiden Handicap - 1400m



Track Rating: Soft 5, Weather: Showers, Rail Position: +6m

Section	Overall	1200m	1000m	800m	600m	400m	200m	
Section Times	1:24.52 [4] (0:13.68)	1:10.84 [9] (0:11.42)	0:59.42 [9] (0:11.83)	0:47.59 [8] (0:12.36)	0:35.23 [8] (0:11.43)	0:23.80 [8] (0:11.64)	0:12.16 [7] (0:12.16)	
Average Speed [km/h]	52.6	63.1	60.2	58.7	63.1	61.9	59.2	
Top Speed [km/h]	64.0	64.4	63.1	61.9	64.4	64.1	61.2	
Avg. Dist. to Rail [m]	2.6	0.7	1.6	1.0	2.8	5.1	5.3	
Avg. Stride Freq. [Hz]	2.3	2.4	2.3	2.3	2.4	2.3	2.3	
Avg. Stride Length [m]	6.7	7.3	7.2	7.1	7.3	7.3	7.2	



Report Created: Wed 27 March 2024 16:36 GMT+10

[] Ranking at each section and finish

No data available at this section -0----

No data available NA



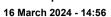
Page 6/12

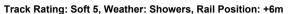


Horse/Jockey Name	Master Rich
Final Rank	5
Fastest Section Time (Section)	0:11.36 (1200m)
Top Speed [km/h] (Section)	64.2 (400m)
Paca Stata	Finished



Race 4: COCOBREW ST PATRICK'S DAY FASHIONS Maiden Handicap - 1400m







Section	Overall	1200m	1000m	800m	600m	400m	200m						
Section Times	1:24.53 [5] (0:13.28)	1:11.25 [4] (0:11.36)	0:59.89 [5] (0:12.10)	0:47.79 [6] (0:12.42)	0:35.37 [6] (0:11.48)	0:23.89 [7] (0:11.53)	0:12.36 [5] (0:12.36)						
Average Speed [km/h]	54.3	63.3	59.6	58.9	62.8	62.5	58.3						
Top Speed [km/h]	64.2	64.2	62.8	61.7	63.8	64.2	60.6						
Avg. Dist. to Rail [m]	1.8	0.4	0.4	2.0	3.9	6.3	6.2						
Avg. Stride Freq. [Hz]	2.3	2.2	2.1	2.1	2.2	2.2	2.1						
Avg. Stride Length [m]	6.9	8.0	7.7	7.8	7.9	7.9	7.6						
0 3 54.3 3 9 12 9 12 9 12 9 12 9 12 9 12 9 12 9		63.3		59.6		6		7		5		58.3	Average Speed [km
2.5 HZ 2 - 2.3 1.5 - 6.9 0.5 - 0.5	1100m	1000m	900m	800m 2.1 7.7	700m	600m 2.1 7.8	500m	400m	300m	200m 2.2 7.9	100m	0m 2.1 7.6	Avg. Stride Length

600m

500m

400m

300m

200m

Report Created: Wed 27 March 2024 16:36 GMT+10

1100m

1000m

800m

900m

700m

[] Ranking at each section and finish

-:--- No data available at this section

1200m

NA No data available



0m

Page 7/12

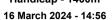
100m



Horse/Jockey Name	Ready To Groove
Final Rank	6
Fastest Section Time (Section)	0:11.26 (1200m)
Top Speed [km/h] (Section)	64.7 (1200m)
Race State	Finished



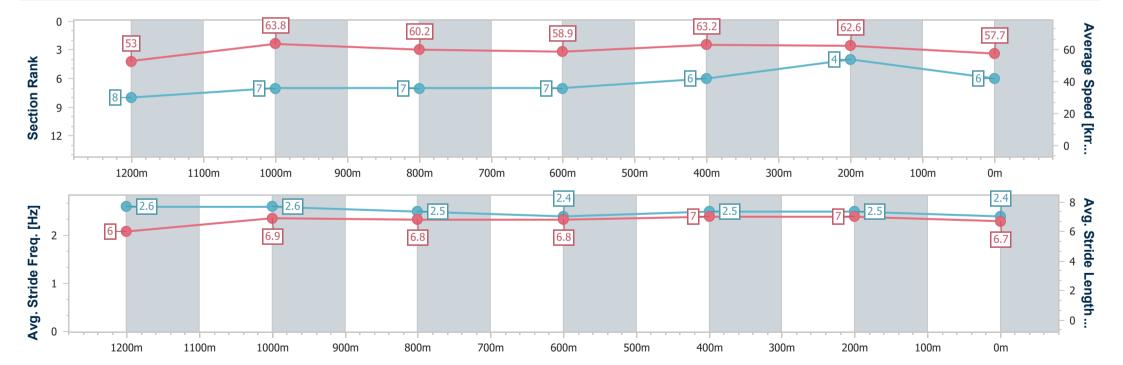
Race 4: COCOBREW ST PATRICK'S DAY FASHIONS Maiden Handicap - 1400m





Track Rating: Soft 5, Weather: Showers, Rail Position: +6m

Section	Overall	1200m	1000m	800m	600m	400m	200m			
Section Times	1:24.58 [6] (0:13.58)	1:11.00 [8] (0:11.26)	0:59.74 [7] (0:11.96)	0:47.78 [7] (0:12.39)	0:35.39 [7] (0:11.39)	0:24.00 [6] (0:11.51)	0:12.49 [4] (0:12.49)			
Average Speed [km/h]	53.0	63.8	60.2	58.9	63.2	62.6	57.7			
Top Speed [km/h]	63.4	64.7	64.5	62.1	64.0	64.3	60.6			
Avg. Dist. to Rail [m]	1.0	1.9	0.4	1.6	4.3	4.5	4.0			
Avg. Stride Freq. [Hz]	2.6	2.6	2.5	2.4	2.5	2.5	2.4			
Avg. Stride Length [m]	6.0	6.9	6.8	6.8	7.0	7.0	6.7			



Report Created: Wed 27 March 2024 16:36 GMT+10

[] Ranking at each section and finish

-:--- No data available at this section

NA No data available



Page 8/12



Horse/Jockey Name	Just Bingo
Final Rank	7
Fastest Section Time (Section)	0:11.42 (600m)
Top Speed [km/h] (Section)	64.6 (600m)
Race State	Finished



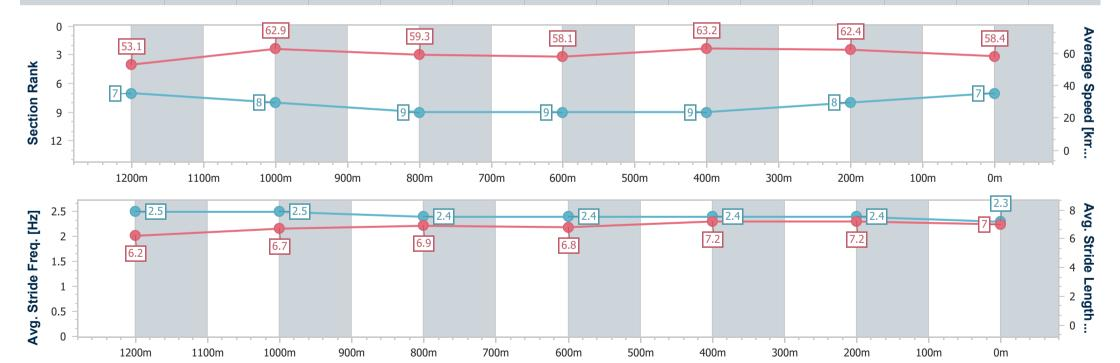
Race 4: COCOBREW ST PATRICK'S DAY FASHIONS Maiden Handicap - 1400m



16 March 2024 - 14:56

Track Rating: Soft 5, Weather: Showers, Rail Position: +6m

Section	Overall	1200m	1000m	800m	600m	400m	200m	
Section Times	1:24.79 [7] (0:13.57)	1:11.22 [7] (0:11.44)	0:59.78 [8] (0:12.08)	0:47.70 [9] (0:12.40)	0:35.30 [9] (0:11.42)	0:23.88 [9] (0:11.56)	0:12.32 [8] (0:12.32)	
Average Speed [km/h]	53.1	62.9	59.3	58.1	63.2	62.4	58.4	
Top Speed [km/h]	63.8	63.5	63.3	61.3	64.6	63.6	61.4	
Avg. Dist. to Rail [m]	1.5	0.6	0.6	0.5	3.8	7.0	8.9	
Avg. Stride Freq. [Hz]	2.5	2.5	2.4	2.4	2.4	2.4	2.3	
Avg. Stride Length [m]	6.2	6.7	6.9	6.8	7.2	7.2	7.0	



Report Created: Wed 27 March 2024 16:36 GMT+10

[] Ranking at each section and finish

-:--- No data available at this section

NA No data available




Page 9/12



Horse/Jockey Name	Croagh Patrick
Final Rank	8
Fastest Section Time (Section)	0:11.29 (1200m)
Top Speed [km/h] (Section)	64.8 (1200m)
Race State	Finished



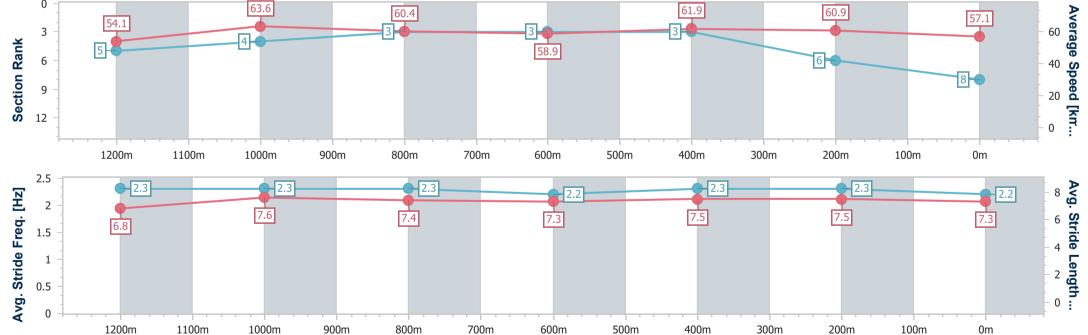
Race 4: COCOBREW ST PATRICK'S DAY FASHIONS Maiden Handicap - 1400m







								Hackin	ating: Soit 5, W	reather: Showe	is, Raii Positioi	1. TO III	
Section	Overall	1200m	1000m	800m	600m	400m	200m						
Section Times	1:24.82 [8] (0:13.30)	1:11.52 [5] (0:11.29)	1:00.23 [4] (0:11.81)	0:48.42 [3] (0:12.34)	0:36.08 [3] (0:11.67)	0:24.41 [3] (0:11.81)	0:12.60 [6] (0:12.60)						
Average Speed [km/h]	54.1	63.6	60.4	58.9	61.9	60.9	57.1						
Top Speed [km/h]	64.3	64.8	63.8	60.8	62.6	61.8	59.5						
Avg. Dist. to Rail [m]	1.5	1.9	1.5	1.4	3.9	4.8	4.4						
Avg. Stride Freq. [Hz]	2.3	2.3	2.3	2.2	2.3	2.3	2.2						
Avg. Stride Length [m]	6.8	7.6	7.4	7.3	7.5	7.5	7.3						
0		63.6		60.4				61.9		60.9		57.1	Ą
3 54.1		4		3		58.9		3				57.1	60 rage



Report Created: Wed 27 March 2024 16:36 GMT+10

[] Ranking at each section and finish

-:--- No data available at this section

NA No data available



Page 10/12



Horse/Jockey Name	Mansouri
Final Rank	9
Fastest Section Time (Section)	0:11.25 (1200m)
Top Speed [km/h] (Section)	65.4 (Overall)
Race State	Finished



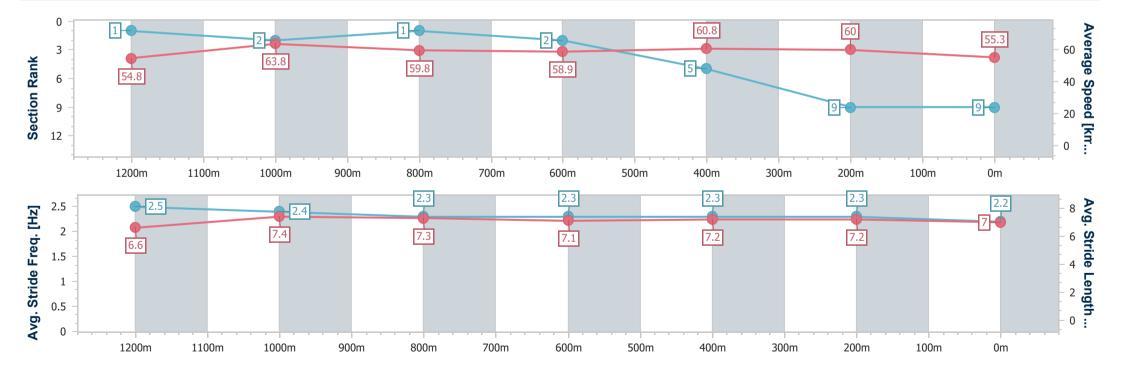
Race 4: COCOBREW ST PATRICK'S DAY FASHIONS Maiden Handicap - 1400m



16 March 2024 - 14:56

Track Rating: Soft 5, Weather: Showers, Rail Position: +6m

Section	Overall	1200m	1000m	800m	600m	400m	200m	
Section Times	1:25.59 [9] (0:13.15)	1:12.44 [1] (0:11.25)	1:01.19 [2] (0:11.90)	0:49.29 [1] (0:12.40)	0:36.89 [2] (0:11.84)	0:25.05 [5] (0:12.01)	0:13.04 [9] (0:13.04)	
Average Speed [km/h]	54.8	63.8	59.8	58.9	60.8	60.0	55.3	
Top Speed [km/h]	65.4	64.7	62.8	60.1	61.9	62.0	58.0	
Avg. Dist. to Rail [m]	2.0	2.0	1.6	1.6	2.6	2.4	2.9	
Avg. Stride Freq. [Hz]	2.5	2.4	2.3	2.3	2.3	2.3	2.2	
Avg. Stride Length [m]	6.6	7.4	7.3	7.1	7.2	7.2	7.0	



Report Created: Wed 27 March 2024 16:36 GMT+10

[] Ranking at each section and finish

-:--- No data available at this section

NA No data available



Page 11/12



Horse/Jockey Name	Great Arrangement
Final Rank	10
Fastest Section Time (Section)	0:11.52 (1200m)
Top Speed [km/h] (Section)	63.2 (Overall)
Race State	Finished

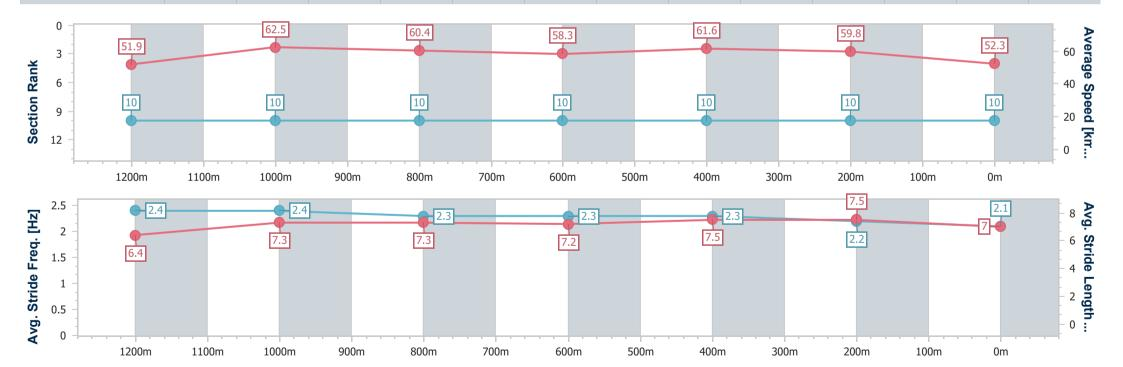


Race 4: COCOBREW ST PATRICK'S DAY FASHIONS Maiden Handicap - 1400m 16 March 2024 - 14:56



Track Rating: Soft 5, Weather: Showers, Rail Position: +6m

Section	Overall	1200m	1000m	800m	600m	400m	200m		
Section Times	1:27.23 [10] (0:13.88)	1:13.35 [10] (0:11.52)	1:01.83 [10] (0:11.84)	0:49.99 [10] (0:12.47)	0:37.52 [10] (0:11.72)	0:25.80 [10] (0:12.03)	0:13.77 [10] (0:13.77)		
Average Speed [km/h]	51.9	62.5	60.4	58.3	61.6	59.8	52.3		
Top Speed [km/h]	63.2	63.0	62.0	59.2	62.2	61.5	57.8		
Avg. Dist. to Rail [m]	0.6	1.1	0.8	1.3	3.4	5.0	2.8		
Avg. Stride Freq. [Hz]	2.4	2.4	2.3	2.3	2.3	2.2	2.1		
Ava. Stride Length [m]	6.4	7.3	7.3	7.2	7.5	7.5	7.0		



Report Created: Wed 27 March 2024 16:36 GMT+10

[] Ranking at each section and finish

-:--- No data available at this section

NA No data available



Page 12/12