

## Race 7: Total Tools Burleigh Waters BENCHMARK 55 Handicap - 1540m



23 March 2024 - 16:46

Track Rating: Synthetic, Weather: Overcast, Rail Position: True

Section Field		5				Overall 1:33.55 (0:10.13)	1400m 1:23.42 (0:11.56)	1200m 1:11.86 (0:11.90)	1000m 0:59.96 (0:11.89)	800m 0:48.07 (0:12.15)	600m 0:35.92 (0:11.96)	400m 0:23.96 (0:11.96)	Last 600m 0:35.92	
Rank	TAE	3 Horse/Jockey	Barrier	Top Speed [km/h]	Fastest Section									Distance Travelled [m]
1	4	SARSEN	4	63.1	0:10.33	1:33.55 [1]	1:23.22 [3]	1:11.56 [3]	0:59.59 [3]	0:47.77 [3]	0:35.69 [3]	0:23.87 [2]	0:35.69	
		Danny Peisley		Overall	Overall	(0:10.33)	(0:11.66)	(0:11.97)	(0:11.82)	(0:12.08)	(0:11.82)	(0:11.87)		
2	7	YOUNG PIP	7	62.8	0:10.50	1:33.69 [2]	1:23.19 [5]	1:11.37 [5]	0:59.37 [5]	0:47.53 [5]	0:35.51 [6]	0:23.63 [5]	0:35.51	+3
		Paul Hammersley		400m	Overall	(0:10.50)	(0:11.82)	(0:12.00)	(0:11.84)	(0:12.02)	(0:11.88)	(0:11.69)		
3	3	THE KHAN	3	64.9	0:10.13	1:34.17 [3]	1:24.04 [1]	1:12.48 [1]	1:00.58 [1]	0:48.69 [1]	0:36.54 [1]	0:24.58 [1]	0:36.54	+5
		Michael Cahill		Overall	Overall	(0:10.13)	(0:11.56)	(0:11.90)	(0:11.89)	(0:12.15)	(0:11.96)	(0:12.12)		
4	9	FIVE STAR DECANTER	9	64.5	0:10.48	1:34.27 [4]	1:23.79 [4]	1:12.02 [4]	1:00.22 [4]	0:48.36 [4]	0:36.31 [4]	0:24.22 [4]	0:36.31	+13
		Rikki Jamieson		1400m	Overall	(0:10.48)	(0:11.77)	(0:11.80)	(0:11.86)	(0:12.05)	(0:12.09)	(0:12.10)		
5	5	LIVINGSTONES	5	63.9	0:10.30	1:34.39 [5]	1:24.09 [2]	1:12.48 [2]	1:00.60 [2]	0:48.74 [2]	0:36.63 [2]	0:24.47 [3]	0:36.63	+7
		Elione Chaves		1400m	Overall	(0:10.30)	(0:11.61)	(0:11.88)	(0:11.86)	(0:12.11)	(0:12.16)	(0:12.16)		
6	10	HAYATE	10	61.9	0:10.53	1:34.57 [6]	1:24.04 [6]	1:12.05 [6]	1:00.18 [6]	0:48.31 [7]	0:36.26 [7]	0:24.25 [7]	0:36.26	+9
		Casey Waddell		600m	Overall	(0:10.53)	(0:11.99)	(0:11.87)	(0:11.87)	(0:12.05)	(0:12.01)	(0:12.06)		
7	6	CRAZY ABOUT YOU	6	63.3	0:10.93	1:34.61 [7]	1:23.68 [8]	1:11.99 [7]	1:00.06 [8]	0:48.22 [8]	0:36.14 [8]	0:24.24 [8]	0:36.14	+5
		Girish Goomany		1400m	Overall	(0:10.93)	(0:11.69)	(0:11.93)	(0:11.84)	(0:12.08)	(0:11.90)	(0:11.96)		
8	2	MAGIC MIKEY	2	63.0	0:10.78	1:34.91 [8]	1:24.13 [7]	1:12.29 [7]	1:00.47 [7]	0:48.72 [6]	0:36.83 [5]	0:24.75 [6]	0:36.83	+14
		Emily Lang		1400m	Overall	(0:10.78)	(0:11.84)	(0:11.82)	(0:11.75)	(0:11.89)	(0:12.08)	(0:12.21)		

Scratched: Tropic Sands (#1), Torque Espagna (#8)

Report Created: Sat 23 March 2024 17:22 GMT+10 (Note: Timing is based on position data)

[] Ranking at each section and finish .:-..- No data available at this section

No data available

NA

SCN Saddle cloth number
DNF Did not finish
DNT Did not track





## Race 7: Total Tools Burleigh Waters BENCHMARK 55 Handicap - 1540m



23 March 2024 - 16:46

Track Rating: Synthetic, Weather: Overcast, Rail Position: True

Section	200m	Last 600m
Field Times	0:12.00	0:35.92
	(0:12.00)	

Rank	TAB	B Horse/Jockey	Barrier	Top Speed [km/h]	Fastest Section		Margin		Distance Travelled [m]
1	4	SARSEN	4	63.1	0:10.33	0:12.00 [1]	1:33.55	0:35.6	•
		Danny Peisley		Overall	Overall	(0:12.00)			
2	7	YOUNG PIP	7	62.8	0:10.50	0:11.94 [3]	0.8L	0:35.5	1 +3
		Paul Hammersley		400m	Overall	(0:11.94)			
3	3	THE KHAN	3	64.9	0:10.13	0:12.46 [2]	3.6L	0:36.5	4 +5
		Michael Cahill		Overall	Overall	(0:12.46)			
4	9	FIVE STAR DECANTER	9	64.5	0:10.48	0:12.12 [5]	4.1L	0:36.3	1 +13
		Rikki Jamieson		1400m	Overall	(0:12.12)			
5	5	LIVINGSTONES	5	63.9	0:10.30	0:12.31 [4]	4.6L	0:36.6	3 +7
		Elione Chaves		1400m	Overall	(0:12.31)			
6	10	HAYATE	10	61.9	0:10.53	0:12.19 [8]	5.6L	0:36.2	6 +9
		Casey Waddell		600m	Overall	(0:12.19)			
7	6	CRAZY ABOUT YOU	6	63.3	0:10.93	0:12.28 [6]	5.8L	0:36.1	4 +5
		Girish Goomany		1400m	Overall	(0:12.28)			
8	2	MAGIC MIKEY	2	63.0	0:10.78	0:12.54 [7]	7.3L	0:36.8	3 +14
		Emily Lang		1400m	Overall	(0:12.54)			

Scratched: Tropic Sands (#1), Torque Espagna (#8)

Report Created: Sat 23 March 2024 17:22 GMT+10 (Note: Timing is based on position data)

[] Ranking at each section and finish .:-..- No data available at this section

No data available at the

NA

SCN Saddle cloth number
DNF Did not finish
DNT Did not track





Horse/Jockey Name	Sarsen
Final Rank	1
Fastest Section Time (Section)	0:10.33 (Overall)
Top Speed [km/h] (Section)	63.1 (Overall)
Race State	Finished



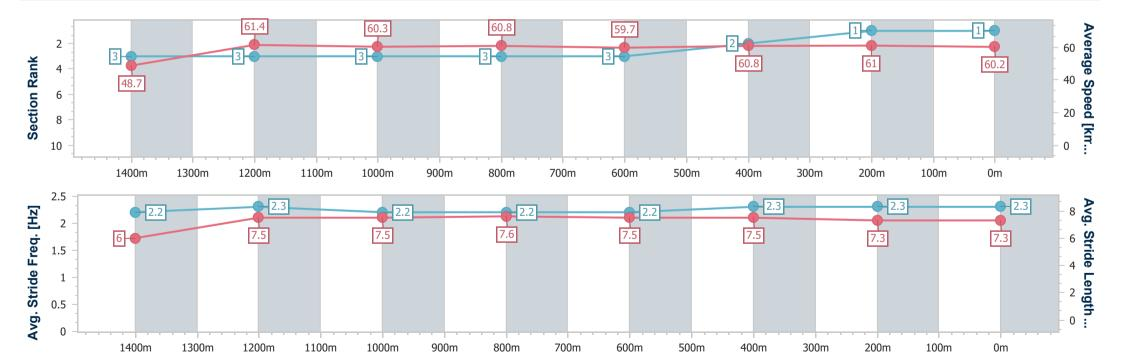
Race 7: Total Tools Burleigh Waters BENCHMARK 55 Handicap AQUIS PARK - 1540m



23 March 2024 - 16:46

Track Rating: Synthetic, Weather: Overcast, Rail Position: True

Section	Overall	1400m	1200m	1000m	800m	600m	400m	200m	
Section Times	1:33.55 [1] (0:10.33)	1:23.22 [3] (0:11.66)	1:11.56 [3] (0:11.97)	0:59.59 [3] (0:11.82)	0:47.77 [3] (0:12.08)	0:35.69 [3] (0:11.82)	0:23.87 [2] (0:11.87)	0:12.00 [1] (0:12.00)	
Average Speed [km/h]	48.7	61.4	60.3	60.8	59.7	60.8	61.0	60.2	
Top Speed [km/h]	63.1	63.1	61.4	61.7	61.2	61.4	62.0	61.6	
Avg. Dist. to Rail [m]	1.6	0.8	0.3	0.1	0.1	0.3	2.4	5.5	
Avg. Stride Freq. [Hz]	2.2	2.3	2.2	2.2	2.2	2.3	2.3	2.3	
Avg. Stride Length [m]	6.0	7.5	7.5	7.6	7.5	7.5	7.3	7.3	



Report Created: Sat 23 March 2024 17:22 GMT+10

[] Ranking at each section and finish

No data available at this section -0----

NA No data available



Page 3/10



Horse/Jockey Name	Young Pip
Final Rank	2
Fastest Section Time (Section)	0:10.50 (Overall)
Top Speed [km/h] (Section)	62.8 (400m)
Race State	Finished



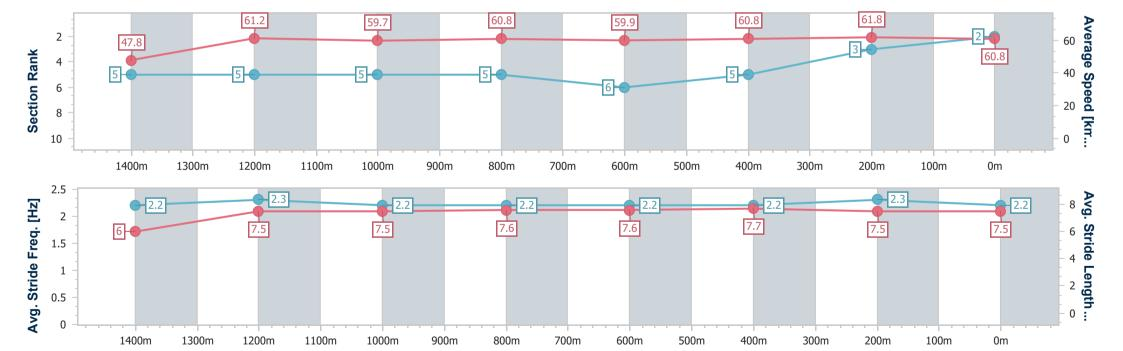
Race 7: Total Tools Burleigh Waters BENCHMARK 55 Handicap AQUIS PARK - 1540m



23 March 2024 - 16:46

Track Rating: Synthetic, Weather: Overcast, Rail Position: True

Section	Overall	1400m	1200m	1000m	800m	600m	400m	200m	
Section Times	1:33.69 [2] (0:10.50)	1:23.19 [5] (0:11.82)	1:11.37 [5] (0:12.00)	0:59.37 [5] (0:11.84)	0:47.53 [5] (0:12.02)	0:35.51 [6] (0:11.88)	0:23.63 [5] (0:11.69)	0:11.94 [3] (0:11.94)	
Average Speed [km/h]	47.8	61.2	59.7	60.8	59.9	60.8	61.8	60.8	
Top Speed [km/h]	62.0	62.4	61.1	61.6	61.2	62.0	62.8	62.3	
Avg. Dist. to Rail [m]	3.4	0.5	0.2	0.3	0.3	0.8	3.6	7.8	
Avg. Stride Freq. [Hz]	2.2	2.3	2.2	2.2	2.2	2.2	2.3	2.2	
Avg. Stride Length [m]	6.0	7.5	7.5	7.6	7.6	7.7	7.5	7.5	



Report Created: Sat 23 March 2024 17:22 GMT+10

[] Ranking at each section and finish

No data available at this section -0----

NA No data available



Page 4/10



Horse/Jockey Name	The Khan
Final Rank	3
Fastest Section Time (Section)	0:10.13 (Overall)
Top Speed [km/h] (Section)	64.9 (Overall)
Race State	Finished



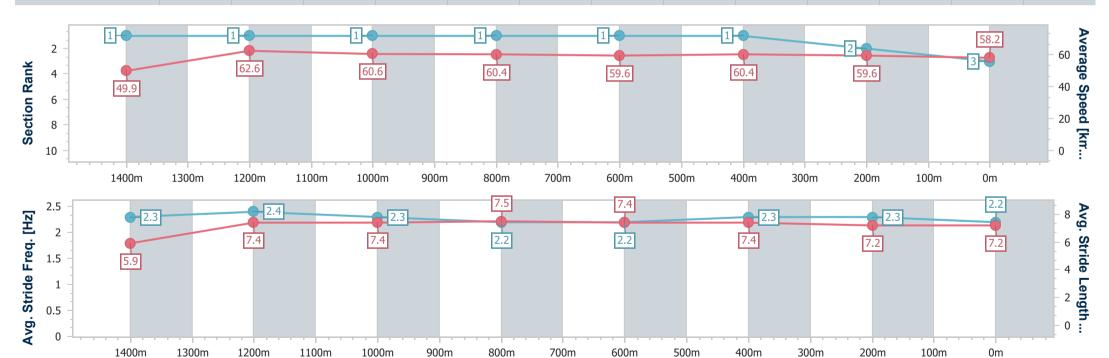
Race 7: Total Tools Burleigh Waters BENCHMARK 55 Handicap AQUIS PARK - 1540m



23 March 2024 - 16:46

Track Rating: Synthetic, Weather: Overcast, Rail Position: True

Section	Overall	1400m	1200m	1000m	800m	600m	400m	200m	
Section Times	1:34.17 [3] (0:10.13)	1:24.04 [1] (0:11.56)	1:12.48 [1] (0:11.90)	1:00.58 [1] (0:11.89)	0:48.69 [1] (0:12.15)	0:36.54 [1] (0:11.96)	0:24.58 [1] (0:12.12)	0:12.46 [2] (0:12.46)	
Average Speed [km/h]	49.9	62.6	60.6	60.4	59.6	60.4	59.6	58.2	
Top Speed [km/h]	64.9	64.8	61.0	61.0	60.8	61.2	60.2	59.4	
Avg. Dist. to Rail [m]	5.1	0.4	0.3	0.4	0.8	0.9	1.6	3.5	
Avg. Stride Freq. [Hz]	2.3	2.4	2.3	2.2	2.2	2.3	2.3	2.2	
Avg. Stride Length [m]	5.9	7.4	7.4	7.5	7.4	7.4	7.2	7.2	



Report Created: Sat 23 March 2024 17:22 GMT+10

[] Ranking at each section and finish

No data available at this section -0----

NA No data available



Page 5/10



#### Horse/Jockey Name **Five Star Decanter Final Rank** 0:10.48 (Overall) **Fastest Section Time (Section)** Top Speed [km/h] (Section) 64.5 (1400m) Race State Finished



### Aguis Park Gold Coast Poly QLD Professional

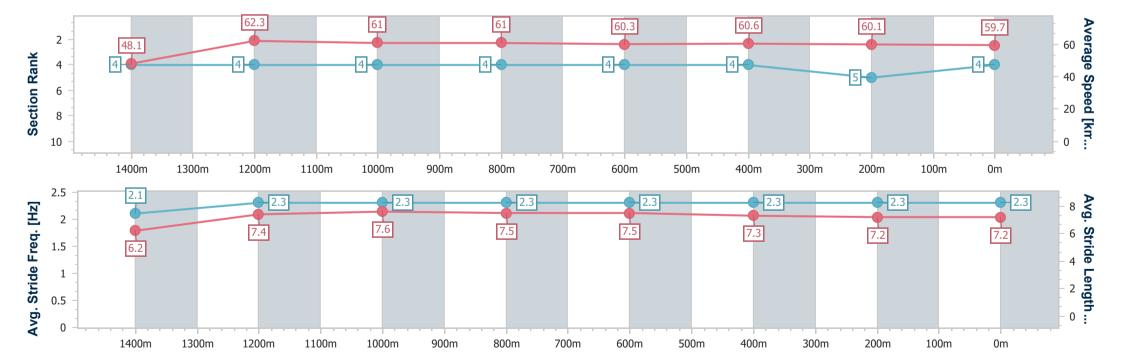
Race 7: Total Tools Burleigh Waters BENCHMARK 55 Handicap AQUIS PARK - 1540m



23 March 2024 - 16:46

Track Rating: Synthetic, Weather: Overcast, Rail Position: True

Section	Overall	1400m	1200m	1000m	800m	600m	400m	200m			
Section Times	1:34.27 [4] (0:10.48)	1:23.79 [4] (0:11.77)	1:12.02 [4] (0:11.80)	1:00.22 [4] (0:11.86)	0:48.36 [4] (0:12.05)	0:36.31 [4] (0:12.09)	0:24.22 [4] (0:12.10)	0:12.12 [5] (0:12.12)			
Average Speed [km/h]	48.1	62.3	61.0	61.0	60.3	60.6	60.1	59.7			
Top Speed [km/h]	63.0	64.5	62.0	61.4	62.5	62.6	60.9	61.0			
Avg. Dist. to Rail [m]	8.0	2.0	1.7	2.0	1.9	3.3	6.0	7.9			
Avg. Stride Freq. [Hz]	2.1	2.3	2.3	2.3	2.3	2.3	2.3	2.3			
Avg. Stride Length [m]	6.2	7.4	7.6	7.5	7.5	7.3	7.2	7.2			



Report Created: Sat 23 March 2024 17:22 GMT+10

[] Ranking at each section and finish

No data available at this section -:----

NA No data available



Page 6/10



Horse/Jockey Name	Livingstones
Final Rank	5
Fastest Section Time (Section)	0:10.30 (Overall)
Top Speed [km/h] (Section)	63.9 (1400m)
Race State	Finished



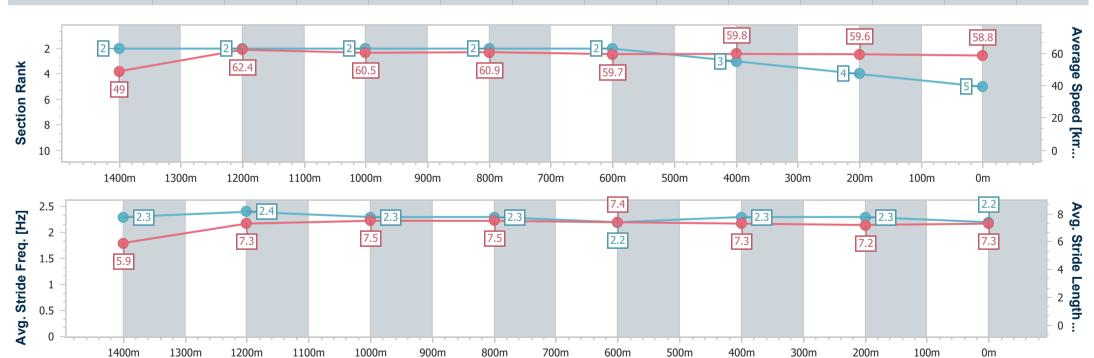
Race 7: Total Tools Burleigh Waters BENCHMARK 55 Handicap AQUIS PARK - 1540m



23 March 2024 - 16:46

Track Rating: Synthetic, Weather: Overcast, Rail Position: True

Section	Overall	1400m	1200m	1000m	800m	600m	400m	200m			
Section Times	1:34.39 [5] (0:10.30)	1:24.09 [2] (0:11.61)	1:12.48 [2] (0:11.88)	1:00.60 [2] (0:11.86)	0:48.74 [2] (0:12.11)	0:36.63 [2] (0:12.16)	0:24.47 [3] (0:12.16)	0:12.31 [4] (0:12.31)			
Average Speed [km/h]	49.0	62.4	60.5	60.9	59.7	59.8	59.6	58.8			
Top Speed [km/h]	63.8	63.9	61.4	61.9	61.2	61.2	60.6	59.5			
Avg. Dist. to Rail [m]	5.5	0.6	1.0	1.2	0.7	1.6	4.6	6.8			
Avg. Stride Freq. [Hz]	2.3	2.4	2.3	2.3	2.2	2.3	2.3	2.2			
Avg. Stride Length [m]	5.9	7.3	7.5	7.5	7.4	7.3	7.2	7.3			



Report Created: Sat 23 March 2024 17:22 GMT+10

[] Ranking at each section and finish

No data available at this section -0----

NA No data available



Page 7/10



Horse/Jockey Name	Hayate
Final Rank	6
Fastest Section Time (Section)	0:10.53 (Overall)
Top Speed [km/h] (Section)	61.9 (600m)
Race State	Finished



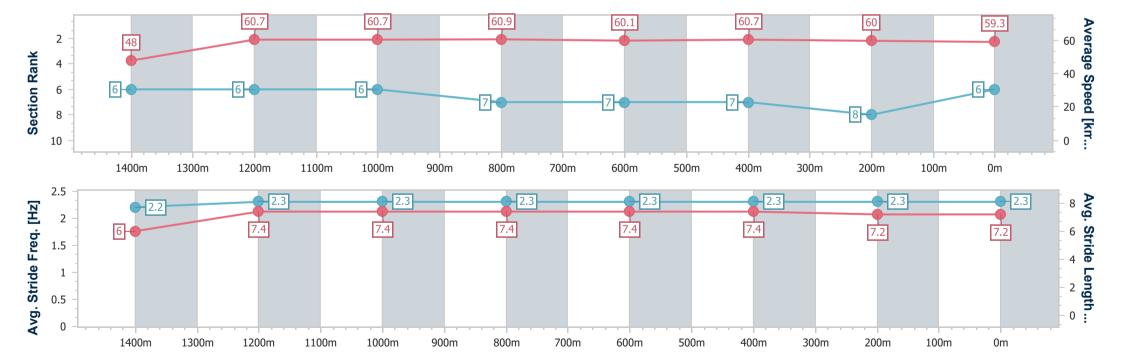
Race 7: Total Tools Burleigh Waters BENCHMARK 55 Handicap AQUIS PARK - 1540m



23 March 2024 - 16:46

Track Rating: Synthetic, Weather: Overcast, Rail Position: True

Section	Overall	1400m	1200m	1000m	800m	600m	400m	200m	
Section Times	1:34.57 [6] (0:10.53)	1:24.04 [6] (0:11.99)	1:12.05 [6] (0:11.87)	1:00.18 [6] (0:11.87)	0:48.31 [7] (0:12.05)	0:36.26 [7] (0:12.01)	0:24.25 [7] (0:12.06)	0:12.19 [8] (0:12.19)	
Average Speed [km/h]	48.0	60.7	60.7	60.9	60.1	60.7	60.0	59.3	
Top Speed [km/h]	60.3	61.7	61.7	61.5	61.3	61.9	60.4	60.4	
Avg. Dist. to Rail [m]	4.3	1.6	2.1	1.8	1.6	2.2	3.4	4.1	
Avg. Stride Freq. [Hz]	2.2	2.3	2.3	2.3	2.3	2.3	2.3	2.3	
Avg. Stride Length [m]	6.0	7.4	7.4	7.4	7.4	7.4	7.2	7.2	



Report Created: Sat 23 March 2024 17:22 GMT+10

[] Ranking at each section and finish

No data available at this section -0----

NA No data available



Page 8/10



Horse/Jockey Name	Crazy About You
Final Rank	7
Fastest Section Time (Section)	0:10.93 (Overall)
Top Speed [km/h] (Section)	63.3 (1400m)
Race State	Finished



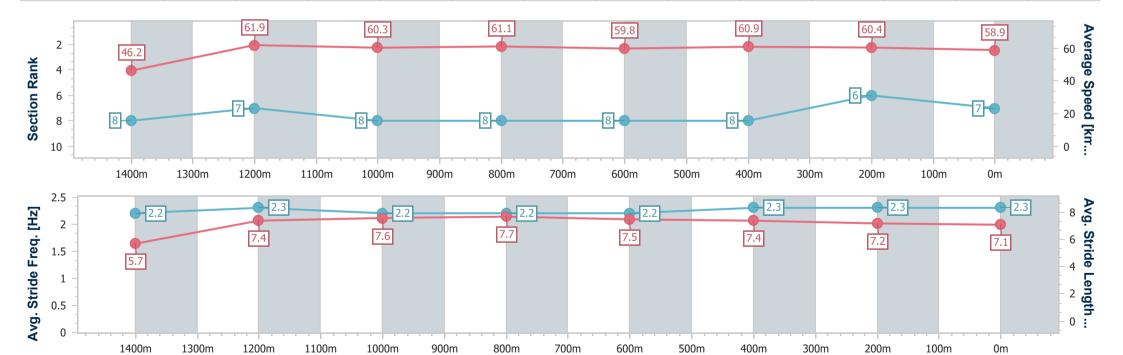
Race 7: Total Tools Burleigh Waters BENCHMARK 55 Handicap AQUIS PARK - 1540m



23 March 2024 - 16:46

Track Rating: Synthetic, Weather: Overcast, Rail Position: True

Section	Overall	1400m	1200m	1000m	800m	600m	400m	200m	
Section Times	1:34.61 [7]	1:23.68 [8]	1:11.99 [7]	1:00.06 [8]	0:48.22 [8]	0:36.14 [8]	0:24.24 [8]	0:12.28 [6]	
	(0:10.93)	(0:11.69)	(0:11.93)	(0:11.84)	(0:12.08)	(0:11.90)	(0:11.96)	(0:12.28)	
Average Speed [km/h]	46.2	61.9	60.3	61.1	59.8	60.9	60.4	58.9	
Top Speed [km/h]	61.1	63.3	61.3	62.0	61.5	61.5	61.1	59.9	
Avg. Dist. to Rail [m]	2.5	0.7	1.1	1.0	0.7	1.0	2.2	2.9	
Avg. Stride Freq. [Hz]	2.2	2.3	2.2	2.2	2.2	2.3	2.3	2.3	
Avg. Stride Length [m]	5.7	7.4	7.6	7.7	7.5	7.4	7.2	7.1	



Report Created: Sat 23 March 2024 17:22 GMT+10

[] Ranking at each section and finish

No data available at this section -0----

NA No data available



Page 9/10



#### Horse/Jockey Name Magic Mikey **Final Rank** 0:10.78 (Overall) **Fastest Section Time (Section)** Top Speed [km/h] (Section) 63.0 (1400m) Race State Finished



### Aguis Park Gold Coast Poly QLD Professional

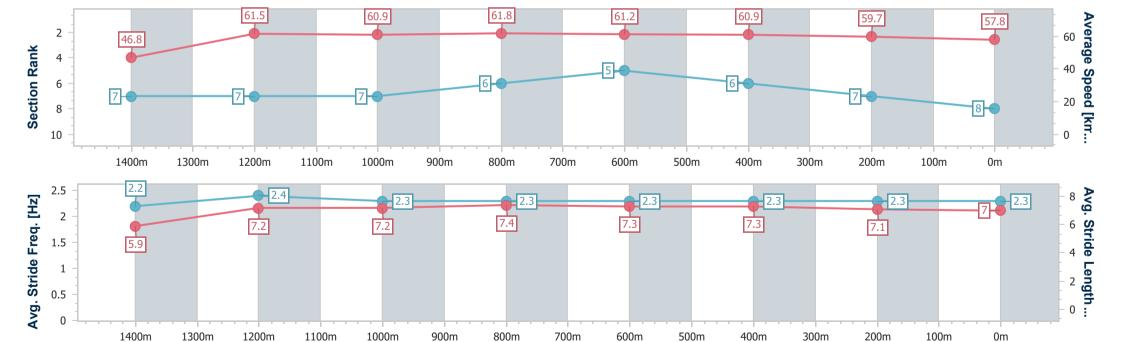
Race 7: Total Tools Burleigh Waters BENCHMARK 55 Handicap AQUIS PARK - 1540m



23 March 2024 - 16:46

Track Rating: Synthetic, Weather: Overcast, Rail Position: True

Section	Overall	1400m	1200m	1000m	800m	600m	400m	200m	
Section Times	1:34.91 [8] (0:10.78)	1:24.13 [7] (0:11.84)	1:12.29 [7] (0:11.82)	1:00.47 [7] (0:11.75)	0:48.72 [6] (0:11.89)	0:36.83 [5] (0:12.08)	0:24.75 [6] (0:12.21)	0:12.54 [7] (0:12.54)	
Average Speed [km/h]	46.8	61.5	60.9	61.8	61.2	60.9	59.7	57.8	
Top Speed [km/h]	59.6	63.0	61.9	62.4	62.6	61.8	60.6	58.9	
Avg. Dist. to Rail [m]	6.6	1.7	2.3	2.1	2.5	4.1	6.9	8.6	
Avg. Stride Freq. [Hz]	2.2	2.4	2.3	2.3	2.3	2.3	2.3	2.3	
Avg. Stride Length [m]	5.9	7.2	7.2	7.4	7.3	7.3	7.1	7.0	



Report Created: Sat 23 March 2024 17:22 GMT+10

[] Ranking at each section and finish

No data available at this section -:----

NA No data available



Page 10/10