

Eagle Farm QLD Professional Race 4: VECCHIO PROPERTY GROUP QTIS Two-Year-Old Handicap -1000m 23 March 2024 - 13:47



Track Rating: Good 4, Weather: Fine, Rail Position: +2.5m Entire

Section Field		S				Overall 0:57.05 (0:12.93)	800m 0:44.12 (0:10.60)	600m 0:33.52 (0:10.78)	400m 0:22.74 (0:10.64)	200m 0:12.10 (0:12.10)		Last 600m 0:33.52	
Rank	TAE	3 Horse/Jockey	Barrier	Top Speed [km/h]	Fastest Section						Margin		Distance Travelled [m]
1	4	ZOUNA	4	69.3	0:10.61	0:57.05 [1]	0:43.73 [6]	0:33.12 [4]	0:22.32 [4]	0:11.59 [4]	0:57.05	0:33.12	
		Adin Thompson		800m	800m	(0:13.32)	(0:10.61)	(0:10.80)	(0:10.73)	(0:11.59)			
2	3	MISHANI LILY	3	70.1	0:10.60	0:57.11 [2]	0:44.18 [1]	0:33.58 [1]	0:22.80 [1]	0:12.16 [1]	0.34L	0:33.58	-1
		James Orman		800m	800m	(0:12.93)	(0:10.60)	(0:10.78)	(0:10.64)	(0:12.16)			
3	2	EL MORZILLO	2	73.0	0:10.45	0:57.21 [3]	0:43.97 [3]	0:33.52 [3]	0:22.58 [3]	0:11.87 [2]	0.98L	0:33.52	+8
		Cejay Graham		800m	800m	(0:13.24)	(0:10.45)	(0:10.94)	(0:10.71)	(0:11.87)			
4	1	DEVINE FORCE	1	70.3	0:10.71	0:57.63 [4]	0:44.36 [5]	0:33.65 [6]	0:22.67 [8]	0:11.93 [5]	3.41L	0:33.65	+7
		Robbie Dolan		800m	800m	(0:13.27)	(0:10.71)	(0:10.98)	(0:10.74)	(0:11.93)			
5	9	PETTICOAT	9	70.7	0:10.60	0:57.69 [5]	0:44.71 [2]	0:34.11 [2]	0:23.23 [2]	0:12.31 [3]	3.8L	0:34.11	+7
		Matthew Bennett		800m	800m	(0:12.98)	(0:10.60)	(0:10.88)	(0:10.92)	(0:12.31)			
6	6	I'M ZAC	6	69.9	0:10.71	0:57.85 [6]	0:44.47 [7]	0:33.76 [8]	0:22.92 [6]	0:11.97 [7]	4.69L	0:33.76	+9
		Kirk Matheson		Overall	800m	(0:13.38)	(0:10.71)	(0:10.84)	(0:10.95)	(0:11.97)			
7	5	BUTWEDID	5	70.0	0:10.60	0:57.88 [7]	0:44.43 [8]	0:33.83 [7]	0:22.94 [7]	0:12.12 [6]	4.91L	0:33.83	+1
		Damien Thornton		800m	800m	(0:13.45)	(0:10.60)	(0:10.89)	(0:10.82)	(0:12.12)			
8	7	MISHANI SUSPECT	7	69.5	0:10.70	0:57.90 [8]	0:44.66 [4]	0:33.96 [5]	0:23.02 [5]	0:12.02 [7]	5.01L	0:33.96	+3
		Samantha Collett		800m	800m	(0:13.24)	(0:10.70)	(0:10.94)	(0:11.00)	(0:12.02)			
9	14	UNDER THE SHADOW	14	69.0	0:10.76	0:59.26 [9]	0:45.58 [9]	0:34.82 [9]	0:23.55 [9]	0:12.44 [9]	13.03L	0:34.82	+2
		Angela Jones		800m	800m	(0:13.68)	(0:10.76)	(0:11.27)	(0:11.11)	(0:12.44)			

Scratched: Invading Jilly (#15), Cosmo Centaurus (#11), Ava's Gypsy (#10), Toro Strike (#8), Pumicestone Road (#13), Rocky Blonde (#12)

Report Created: Sat 23 March 2024 14:07 GMT+10 (Note: Timing is based on position data)

- [] Ranking at each section and finish
- -:--- No data available at this section

NA No data available

SCN Saddle cloth number

DNF Did not finish

DNT Did not track



Page 1/10

Horse/Jockey Name	Zouna
Final Rank	1
Fastest Section Time (Section)	0:10.61 (800m)
Top Speed [km/h] (Section)	69.3 (800m)
Race State	Finished

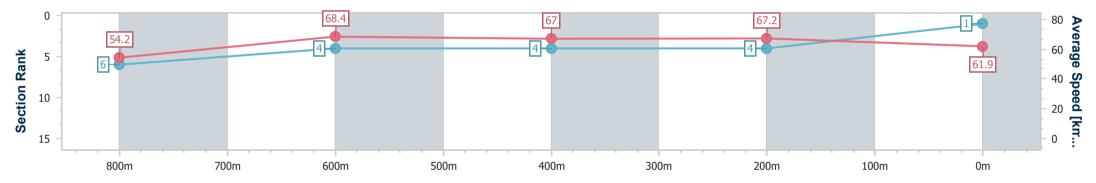


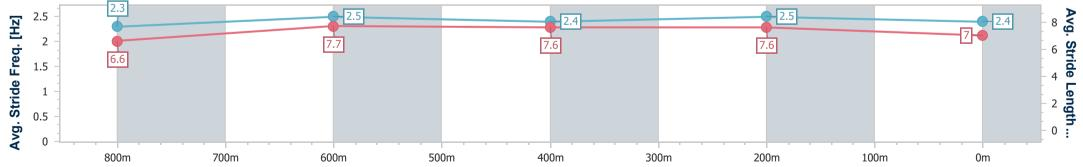


Track Rating: Good 4, Weather: Fine, Rail Position: +2.5m Entire

Section	Overall	800m	600m	400m	200m	
Section Times	0:57.05 [1] (0:13.32)	0:43.73 [6] (0:10.61)	0:33.12 [4] (0:10.80)	0:22.32 [4] (0:10.73)	0:11.59 [4] (0:11.59)	
Average Speed [km/h]	54.2	68.4	67.0	67.2	61.9	
Top Speed [km/h]	67.8	69.3	67.8	67.8	65.5	
Avg. Dist. to Rail [m]	1.6	1.7	0.9	1.8	3.5	
Avg. Stride Freq. [Hz]	2.3	2.5	2.4	2.5	2.4	
Avg. Stride Length [m]	6.6	7.7	7.6	7.6	7.0	

TAB





Report Created: Sat 23 March 2024 14:07 GMT+10

[] Ranking at each section and finish

-:--- No data available at this section

NA No data available



Page 2/10

Т

Mishani Lily
2
0:10.60 (800m)
70.1 (800m)
Finished

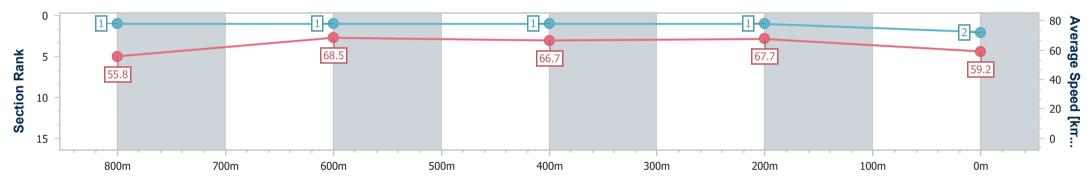


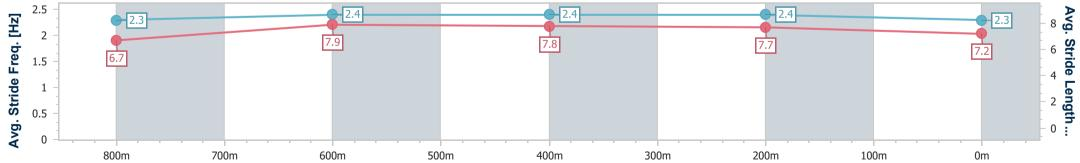
Eagle Farm QLD Professional Race 4: VECCHIO PROPERTY GROUP QTIS Two-Year-Old Handicap - 1000m



23 March 2024 - 13:47 Track Rating: Good 4, Weather: Fine, Rail Position: +2.5m Entire

	Section	Overall	800m	600m	400m	200m
S	ection Times	0:57.11 [2] (0:12.93)	0:44.18 [1] (0:10.60)	0:33.58 [1] (0:10.78)	0:22.80 [1] (0:10.64)	0:12.16 [1] (0:12.16)
Avera	age Speed [km/h]	55.8	68.5	66.7	67.7	59.2
Тор	o Speed [km/h]	69.9	70.1	68.9	69.0	66.3
Avg.	Dist. to Rail [m]	4.1	1.5	0.8	0.6	0.5
Avg.	Stride Freq. [Hz]	2.3	2.4	2.4	2.4	2.3
Avg. S	Stride Length [m]	6.7	7.9	7.8	7.7	7.2





Report Created: Sat 23 March 2024 14:07 GMT+10

[] Ranking at each section and finish

-:--- No data available at this section

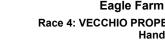
NA No data available



Page 3/10

Т

Horse/Jockey Name	El Morzillo
Final Rank	3
Fastest Section Time (Section)	0:10.45 (800m)
Гор Speed [km/h] (Section)	73.0 (800m)
Race State	Finished



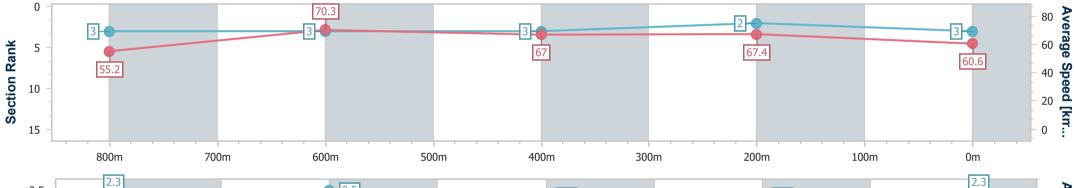
Eagle Farm QLD Professional Race 4: VECCHIO PROPERTY GROUP QTIS Two-Year-Old Handicap - 1000m

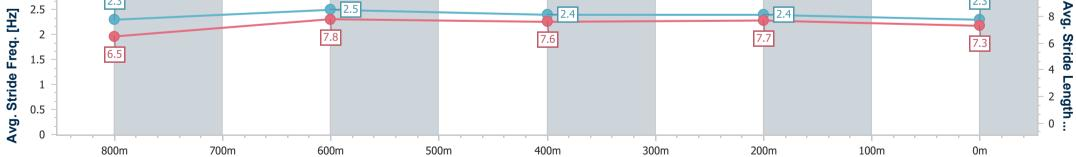


23 March 2024 - 13:47 Track Rating: Good 4, Weather: Fine, Rail Position: +2.5m Entire

Section	Overall	800m	600m	400m	200m				
Section Times	0:57.21 [3] (0:13.24)	0:43.97 [3] (0:10.45)	0:33.52 [3] (0:10.94)	0:22.58 [3] (0:10.71)	0:11.87 [2] (0:11.87)				
Average Speed [km/h]	55.2	70.3	67.0	67.4	60.6				
Top Speed [km/h]	72.1	73.0	68.6	68.7	63.4				
Avg. Dist. to Rail [m]	8.3	4.2	4.3	5.2	3.6				
Avg. Stride Freq. [Hz]	2.3	2.5	2.4	2.4	2.3				
Avg. Stride Length [m]	6.5	7.8	7.6	7.7	7.3				

TAB





Report Created: Sat 23 March 2024 14:07 GMT+10

[] Ranking at each section and finish

No data available at this section -0----

No data available NA



Page 4/10

Т

lorse/Jockey Name	Devine Force
Final Rank	4
Fastest Section Time (Section)	0:10.71 (800m)
[op Speed [km/h] (Section)	70.3 (800m)
Race State	Finished

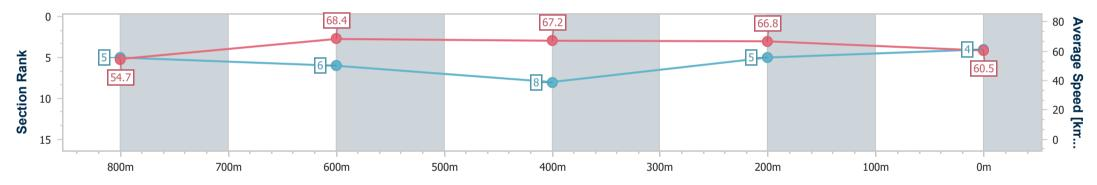


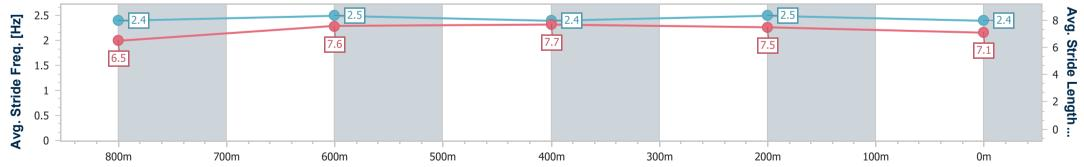
Eagle Farm QLD Professional Race 4: VECCHIO PROPERTY GROUP QTIS Two-Year-Old Handicap - 1000m



23 March 2024 - 13:47 Track Rating: Good 4, Weather: Fine, Rail Position: +2.5m Entire

Section	Overall	800m	600m	400m	200m				
Section Times	0:57.63 [4] (0:13.27)	0:44.36 [5] (0:10.71)	0:33.65 [6] (0:10.98)	0:22.67 [8] (0:10.74)	0:11.93 [5] (0:11.93)				
Average Speed [km/h]	54.7	68.4	67.2	66.8	60.5				
Top Speed [km/h]	69.6	70.3	69.3	69.9	64.1				
Avg. Dist. to Rail [m]	5.5	4.0	4.6	6.8	5.8				
Avg. Stride Freq. [Hz]	2.4	2.5	2.4	2.5	2.4				
Avg. Stride Length [m]	6.5	7.6	7.7	7.5	7.1				





Report Created: Sat 23 March 2024 14:07 GMT+10

[] Ranking at each section and finish

-:--- No data available at this section

NA No data available



Page 5/10

Т

Petticoat
5
0:10.60 (800m)
70.7 (800m)
Finished



Eagle Farm QLD Professional Race 4: VECCHIO PROPERTY GROUP QTIS Two-Year-Old Handicap - 1000m



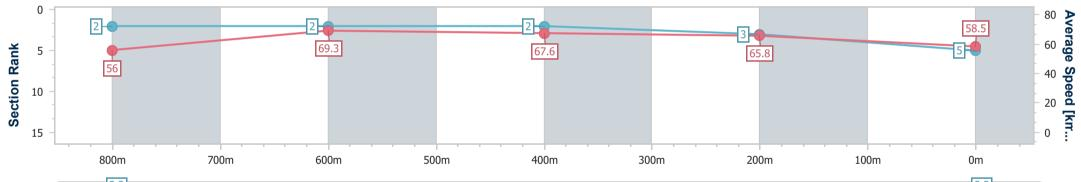
Page 6/10

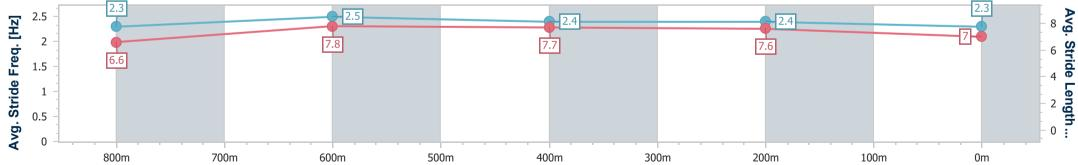
TRIPLESDATA

23 March 2024 - 13:47 Track Rating: Good 4, Weather: Fine, Rail Position: +2.5m Entire

data processed by

Section	Overall	800m	600m	400m	200m				
Section Times	0:57.69 [5] (0:12.98)	0:44.71 [2] (0:10.60)	0:34.11 [2] (0:10.88)	0:23.23 [2] (0:10.92)	0:12.31 [3] (0:12.31)				
Average Speed [km/h]	56.0	69.3	67.6	65.8	58.5				
Top Speed [km/h]	69.8	70.7	69.1	69.2	63.5				
Avg. Dist. to Rail [m]	4.8	4.3	4.0	4.4	3.1				
Avg. Stride Freq. [Hz]	2.3	2.5	2.4	2.4	2.3				
Avg. Stride Length [m]	6.6	7.8	7.7	7.6	7.0				





Report Created: Sat 23 March 2024 14:07 GMT+10

[] Ranking at each section and finish

-:--- No data available at this section

NA No data available

'	

Horse/Jockey Name	l'm Zac
Final Rank	6
Fastest Section Time (Section)	0:10.71 (800m)
Top Speed [km/h] (Section)	69.9 (Overall)
Race State	Finished

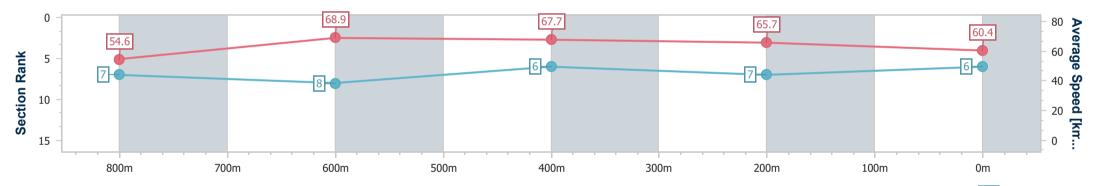


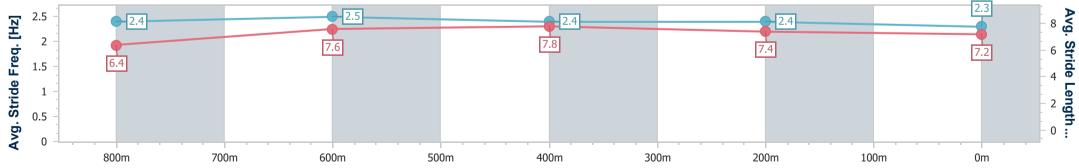


23 March 2024 - 13:47 Track Rating: Good 4, Weather: Fine, Rail Position: +2.5m Entire

Section	Overall	800m	600m	400m	200m				
Section Times	0:57.85 [6] (0:13.38)	0:44.47 [7] (0:10.71)	0:33.76 [8] (0:10.84)	0:22.92 [6] (0:10.95)	0:11.97 [7] (0:11.97)				
Average Speed [km/h]	54.6	68.9	67.7	65.7	60.4				
Top Speed [km/h]	69.9	69.7	68.9	68.7	63.8				
Avg. Dist. to Rail [m]	8.0	5.3	4.0	5.6	4.9				
Avg. Stride Freq. [Hz]	2.4	2.5	2.4	2.4	2.3				
Avg. Stride Length [m]	6.4	7.6	7.8	7.4	7.2				

TAB





Report Created: Sat 23 March 2024 14:07 GMT+10

[] Ranking at each section and finish

-:--- No data available at this section

NA No data available



Page 7/10

Horse/Jockey Name	Butwedid
Final Rank	7
Fastest Section Time (Section)	0:10.60 (800m)
Top Speed [km/h] (Section)	70.0 (800m)
Race State	Finished



Eagle Farm QLD Professional Race 4: VECCHIO PROPERTY GROUP QTIS Two-Year-Old Handicap - 1000m



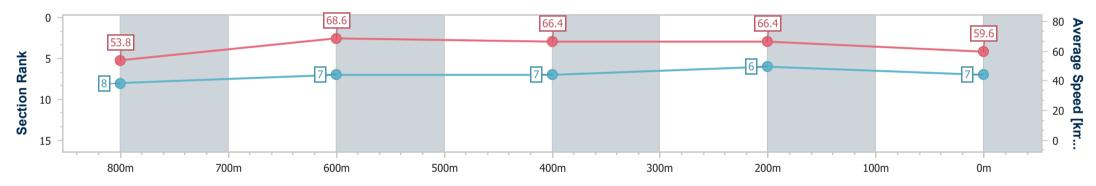
Page 8/10

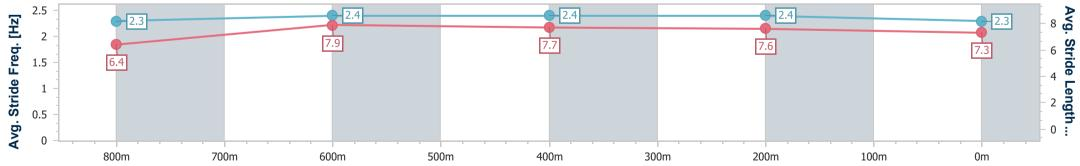
TRIPLESDATA

23 March 2024 - 13:47 Track Rating: Good 4, Weather: Fine, Rail Position: +2.5m Entire

data processed by

Section	Overall	800m	600m	400m	200m				
Section Times	0:57.88 [7] (0:13.45)	0:44.43 [8] (0:10.60)	0:33.83 [7] (0:10.89)	0:22.94 [7] (0:10.82)	0:12.12 [6] (0:12.12)				
Average Speed [km/h]	53.8	68.6	66.4	66.4	59.6				
Top Speed [km/h]	67.6	70.0	67.5	68.3	64.5				
Avg. Dist. to Rail [m]	2.6	1.8	1.1	0.4	1.2				
Avg. Stride Freq. [Hz]	2.3	2.4	2.4	2.4	2.3				
Avg. Stride Length [m]	6.4	7.9	7.7	7.6	7.3				





Report Created: Sat 23 March 2024 14:07 GMT+10

[] Ranking at each section and finish

No data available at this section -0----

No data available NA

Horse/Jockey Name	Mishani Suspect
Final Rank	8
Fastest Section Time (Section)	0:10.70 (800m)
Top Speed [km/h] (Section)	69.5 (800m)
Race State	Finished



Eagle Farm QLD Professional Race 4: VECCHIO PROPERTY GROUP QTIS Two-Year-Old Handicap - 1000m



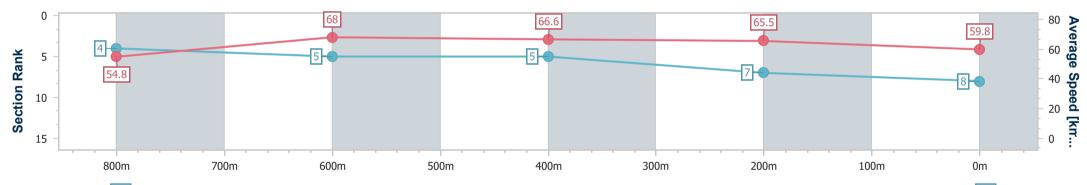
Page 9/10

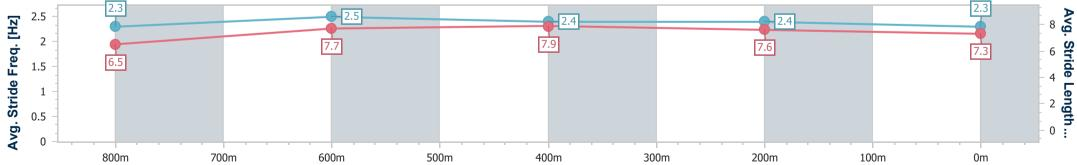
TRIPLESDATA

23 March 2024 - 13:47 Track Rating: Good 4, Weather: Fine, Rail Position: +2.5m Entire

data processed by

Section	Overall	800m	600m	400m	200m
Section Times	0:57.90 [8] (0:13.24)	0:44.66 [4] (0:10.70)	0:33.96 [5] (0:10.94)	0:23.02 [5] (0:11.00)	0:12.02 [7] (0:12.02)
Average Speed [km/h]	54.8	68.0	66.6	65.5	59.8
Top Speed [km/h]	68.1	69.5	67.7	67.0	63.1
Avg. Dist. to Rail [m]	2.8	2.6	2.2	2.1	0.9
Avg. Stride Freq. [Hz]	2.3	2.5	2.4	2.4	2.3
Avg. Stride Length [m]	6.5	7.7	7.9	7.6	7.3





Report Created: Sat 23 March 2024 14:07 GMT+10

[] Ranking at each section and finish

No data available at this section -0----

No data available NA

Horse/Jockey Name	Under The Shadow
Final Rank	9
Fastest Section Time (Section)	0:10.76 (800m)
Top Speed [km/h] (Section)	69.0 (800m)
Race State	Finished



Eagle Farm QLD Professional Race 4: VECCHIO PROPERTY GROUP QTIS Two-Year-Old Handicap - 1000m



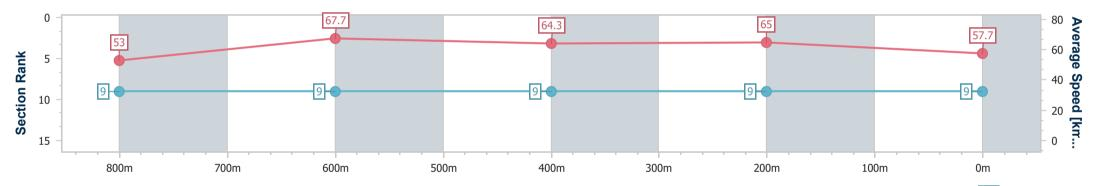
Page 10/10

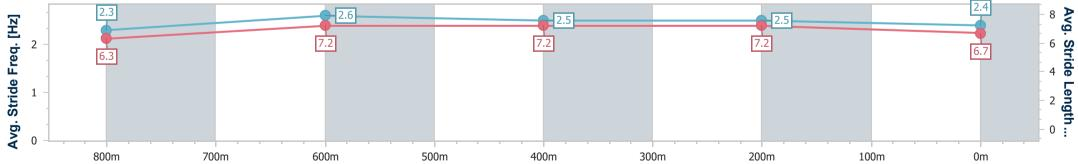
TRIPLESDATA

23 March 2024 - 13:47 Track Rating: Good 4, Weather: Fine, Rail Position: +2.5m Entire

data processed by

Section	Overall	800m	600m	400m	200m
Section Times	0:59.26 [9] (0:13.68)	0:45.58 [9] (0:10.76)	0:34.82 [9] (0:11.27)	0:23.55 [9] (0:11.11)	0:12.44 [9] (0:12.44)
Average Speed [km/h]	53.0	67.7	64.3	65.0	57.7
Top Speed [km/h]	68.9	69.0	66.1	65.6	63.2
Avg. Dist. to Rail [m]	5.1	2.5	2.0	4.0	1.4
Avg. Stride Freq. [Hz]	2.3	2.6	2.5	2.5	2.4
Avg. Stride Length [m]	6.3	7.2	7.2	7.2	6.7





Report Created: Sat 23 March 2024 14:07 GMT+10

[] Ranking at each section and finish

No data available at this section -0----

No data available NA