

Eagle Farm QLD Professional

Race 5: CHEMIST WAREHOUSE QTIS Three-Year-Old Handicap - 1000m

23 March 2024 - 14:27



Track Rating: Good 4, Weather: Fine, Rail Position: +2.5m Entire

Section Field		3				Overall 0:57.38 (0:13.16)	800m 0:44.22 (0:10.22)	600m 0:34.00 (0:10.74)	400m 0:23.26 (0:11.13)	200m 0:12.13 (0:12.13)		Last 600m 0:34.00	
Rank	TAE	Horse/Jockey	Barrier	Top Speed [km/h]	Fastest Section						Margin		Distance Travelled [m]
1	3	HEARTONI	3	70.9	0:10.32	0:57.38 [1]	0:43.99 [5]	0:33.67 [4]	0:22.99 [4]	0:11.99 [2]	0:57.38	0:33.67	
		Cejay Graham		800m	800m	(0:13.39)	(0:10.32)	(0:10.68)	(0:11.00)	(0:11.99)			
2	4	MALABOOM	4	71.3	0:10.32	0:57.39 [2]	0:44.22 [2]	0:33.90 [2]	0:23.06 [2]	0:12.14 [1]	0.07L	0:33.90	-3
		James Orman		800m	800m	(0:13.17)	(0:10.32)	(0:10.84)	(0:10.92)	(0:12.14)			
3	1	OUTWEIGHED	1	70.6	0:10.60	0:57.46 [3]	0:44.05 [6]	0:33.45 [6]	0:22.77 [6]	0:11.87 [5]	0.51L	0:33.45	+3
		Bailey Wheeler		800m	800m	(0:13.41)	(0:10.60)	(0:10.68)	(0:10.90)	(0:11.87)			
4	6	CONNEWARRE	6	68.4	0:10.66	0:57.51 [4]	0:44.03 [7]	0:33.37 [8]	0:22.66 [8]	0:11.78 [8]	0.76L	0:33.37	-4
		Jason Taylor		800m	800m	(0:13.48)	(0:10.66)	(0:10.71)	(0:10.88)	(0:11.78)			
5	7	NORTH OF ELI	7	69.6	0:10.50	0:57.57 [5]	0:44.00 [8]	0:33.50 [7]	0:22.86 [7]	0:12.00 [4]	1.16L	0:33.50	+2
		Jake Bayliss		800m	800m	(0:13.57)	(0:10.50)	(0:10.64)	(0:10.86)	(0:12.00)			
6	12	DON'T CHA WISH	12	70.2	0:10.55	0:57.79 [6]	0:44.44 [4]	0:33.89 [5]	0:23.11 [5]	0:12.18 [6]	2.41L	0:33.89	-4
		Robbie Dolan		Overall	800m	(0:13.35)	(0:10.55)	(0:10.78)	(0:10.93)	(0:12.18)			
7	5	SUNNYCOAST	5	72.5	0:10.22	0:58.08 [7]	0:44.92 [1]	0:34.70 [1]	0:23.96 [1]	0:12.69 [3]	4.15L	0:34.70	+0
		Mark Du Plessis		Overall	800m	(0:13.16)	(0:10.22)	(0:10.74)	(0:11.27)	(0:12.69)			
8	11	SZABO	11	70.3	0:10.42	0:58.24 [8]	0:44.97 [3]	0:34.55 [3]	0:23.88 [3]	0:12.61 [7]	5.09L	0:34.55	-5
		Luke Tarrant		800m	800m	(0:13.27)	(0:10.42)	(0:10.67)	(0:11.27)	(0:12.61)			

Scratched: Flag Hall (#2), Booming Lad (#8), Beachside Babe (#10), La Petite Maison (#9)

Report Created: Sat 23 March 2024 15:10 GMT+10 (Note: Timing is based on position data)

- [] Ranking at each section and finish
- No data available at this section -0-----

No data available NA

SCN Saddle cloth number DNF

Did not finish

DNT Did not track



Page 1/9

Horse/Jockey Name	Heartoni
Final Rank	1
Fastest Section Time (Section)	0:10.32 (800m)
Top Speed [km/h] (Section)	70.9 (800m)
Race State	Finished



TAB

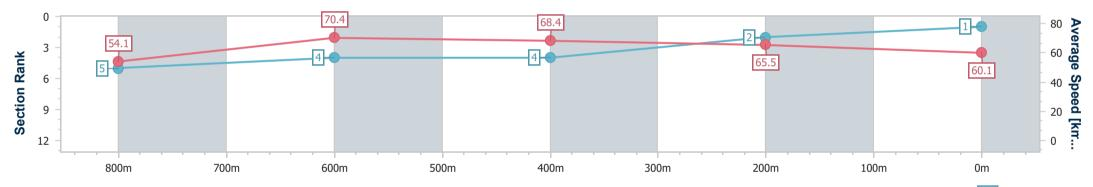
Race 5: CHEMIST WAREHOUSE QTIS Three-Year-Old Handicap - 1000m

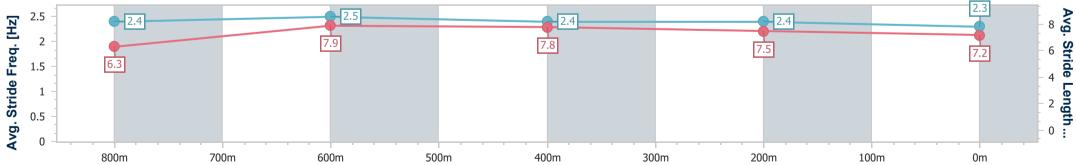


RACING CLUB

23 March 2024 - 14:27 Track Rating: Good 4, Weather: Fine, Rail Position: +2.5m Entire

Section	Overall	800m	600m	400m	200m
Section Times	0:57.38 [1] (0:13.39)	0:43.99 [5] (0:10.32)	0:33.67 [4] (0:10.68)	0:22.99 [4] (0:11.00)	0:11.99 [2] (0:11.99)
Average Speed [km/h]	54.1	70.4	68.4	65.5	60.1
Top Speed [km/h]	70.5	70.9	70.2	68.9	62.6
Avg. Dist. to Rail [m]	4.4	2.3	3.0	6.5	4.7
Avg. Stride Freq. [Hz]	2.4	2.5	2.4	2.4	2.3
Avg. Stride Length [m]	6.3	7.9	7.8	7.5	7.2





Report Created: Sat 23 March 2024 15:10 GMT+10

[] Ranking at each section and finish

-:--- No data available at this section

NA No data available



Page 2/9

Malaboom
2
0:10.32 (800m)
71.3 (800m)
Finished



Eagle Farm QLD Professional Race 5: CHEMIST WAREHOUSE QTIS Three-Year-Old Handicap

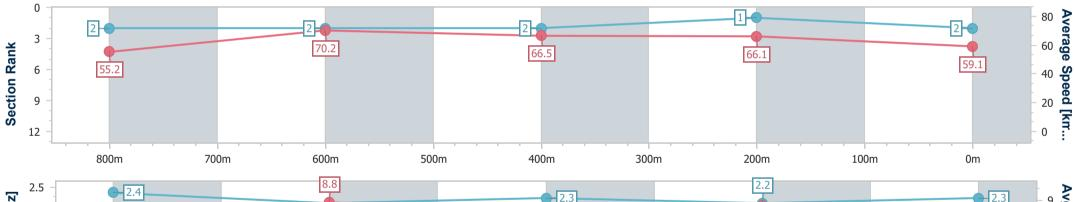
5: CHEMIST WAREHOUSE QTIS Three-Year-Old Handicap - 1000m

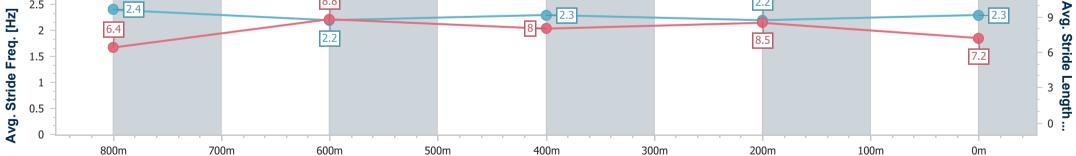


RACING CLUB

23 March 2024 - 14:27 Track Rating: Good 4, Weather: Fine, Rail Position: +2.5m Entire

Section	Overall	800m	600m	400m	200m
Section Times	0:57.39 [2] (0:13.17)	0:44.22 [2] (0:10.32)	0:33.90 [2] (0:10.84)	0:23.06 [2] (0:10.92)	0:12.14 [1] (0:12.14)
Average Speed [km/h]	55.2	70.2	66.5	66.1	59.1
Top Speed [km/h]	71.1	71.3	69.1	67.6	63.7
Avg. Dist. to Rail [m]	3.8	2.0	0.5	1.5	1.8
Avg. Stride Freq. [Hz]	2.4	2.2	2.3	2.2	2.3
Avg. Stride Length [m]	6.4	8.8	8.0	8.5	7.2





Report Created: Sat 23 March 2024 15:10 GMT+10

[] Ranking at each section and finish

-:--- No data available at this section

NA No data available



Page 3/9

E

Т

Outweighed
3
0:10.60 (800m)
70.6 (800m)
Finished



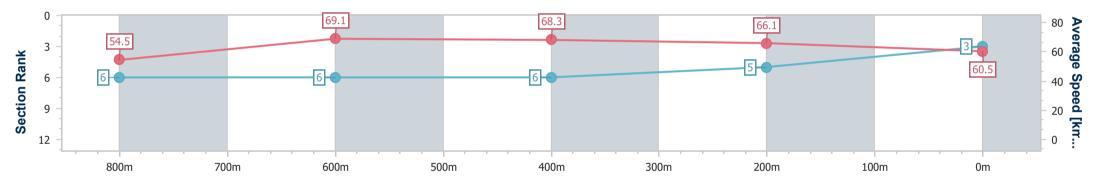
Eagle Farm QLD Professional Race 5: CHEMIST WAREHOUSE QTIS Three-Year-Old Handicap - 1000m

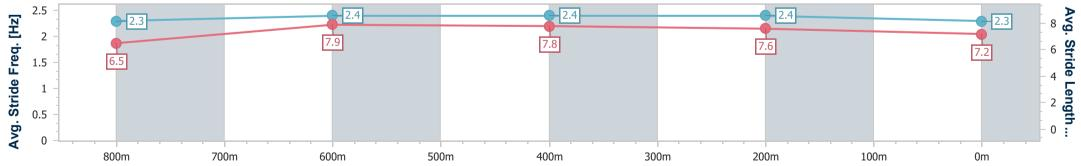
23 March 2024 - 14:27



RACING CLUB Track Rating: Good 4, Weather: Fine, Rail Position: +2.5m Entire

Section	Overall	800m	600m	400m	200m				
Section Times	0:57.46 [3] (0:13.41)	0:44.05 [6] (0:10.60)	0:33.45 [6] (0:10.68)	0:22.77 [6] (0:10.90)	0:11.87 [5] (0:11.87)				
Average Speed [km/h]	54.5	69.1	68.3	66.1	60.5				
Top Speed [km/h]	69.5	70.6	70.3	68.8	64.1				
Avg. Dist. to Rail [m]	6.3	3.4	2.9	7.8	7.8				
Avg. Stride Freq. [Hz]	2.3	2.4	2.4	2.4	2.3				
Avg. Stride Length [m]	6.5	7.9	7.8	7.6	7.2				





Report Created: Sat 23 March 2024 15:10 GMT+10

[] Ranking at each section and finish

No data available at this section -0----

No data available NA



Page 4/9

Horse/Jockey Name	Connewarre
Final Rank	4
Fastest Section Time (Section)	0:10.66 (800m)
Top Speed [km/h] (Section)	68.4 (800m)
Race State	Finished



Eagle Farm QLD Professional Race 5: CHEMIST WAREHOUSE QTIS Three-Year-Old Handicap

CHEMIST WAREHOUSE QTIS Three-Year-Old Handicap - 1000m



RACING CLUB

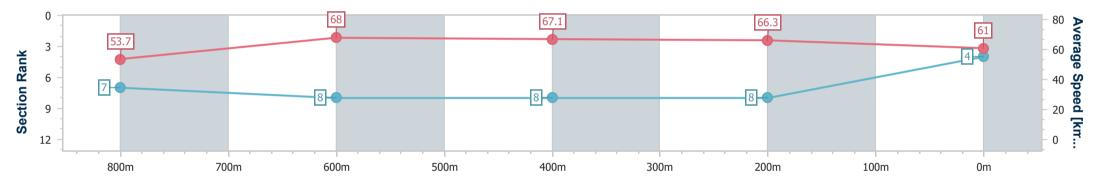
Page 5/9

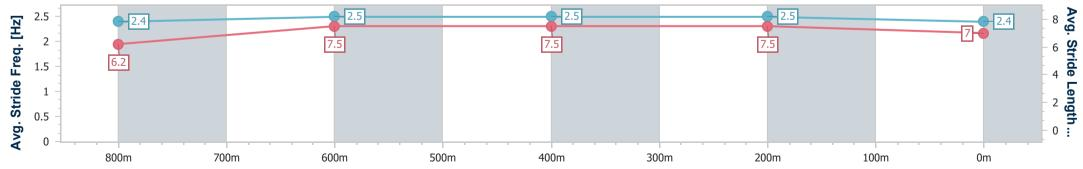
TRIPLESDATA

23 March 2024 - 14:27 Track Rating: Good 4, Weather: Fine, Rail Position: +2.5m Entire

data processed by

Section	Overall	800m	600m	400m	200m				
Section Times	0:57.51 [4] (0:13.48)	0:44.03 [7] (0:10.66)	0:33.37 [8] (0:10.71)	0:22.66 [8] (0:10.88)	0:11.78 [8] (0:11.78)				
Average Speed [km/h]	53.7	68.0	67.1	66.3	61.0				
Top Speed [km/h]	68.0	68.4	68.2	67.2	62.9				
Avg. Dist. to Rail [m]	4.0	1.1	0.7	4.5	5.1				
Avg. Stride Freq. [Hz]	2.4	2.5	2.5	2.5	2.4				
Avg. Stride Length [m]	6.2	7.5	7.5	7.5	7.0				





Report Created: Sat 23 March 2024 15:10 GMT+10

[] Ranking at each section and finish

-:--- No data available at this section

NA No data available

Т

North Of Eli
5
0:10.50 (800m)
69.6 (800m)
Finished



Eagle Farm QLD Professional

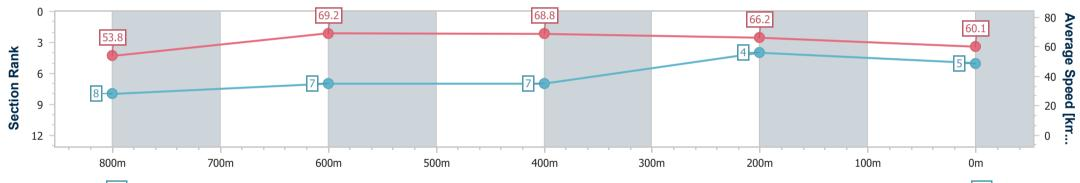
Race 5: CHEMIST WAREHOUSE QTIS Three-Year-Old Handicap - 1000m

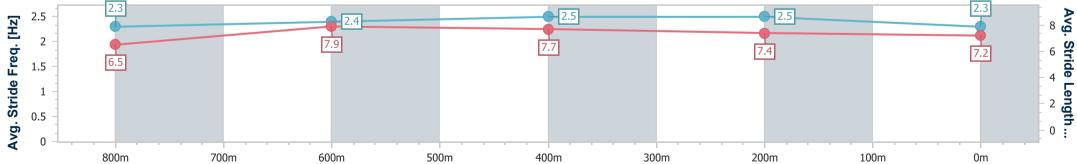


RACING CLUB

23 March 2024 - 14:27 Track Rating: Good 4, Weather: Fine, Rail Position: +2.5m Entire

Section	Overall	800m	600m	400m	200m
Section Times	0:57.57 [5] (0:13.57)	0:44.00 [8] (0:10.50)	0:33.50 [7] (0:10.64)	0:22.86 [7] (0:10.86)	0:12.00 [4] (0:12.00)
Average Speed [km/h]	53.8	69.2	68.8	66.2	60.1
Top Speed [km/h]	68.5	69.6	69.0	68.1	63.3
Avg. Dist. to Rail [m]	8.0	2.0	3.1	9.4	7.7
Avg. Stride Freq. [Hz]	2.3	2.4	2.5	2.5	2.3
Avg. Stride Length [m]	6.5	7.9	7.7	7.4	7.2





Report Created: Sat 23 March 2024 15:10 GMT+10

[] Ranking at each section and finish

-:--- No data available at this section

NA No data available



Page 6/9

E

Т

lorse/Jockey Name	Don't Cha Wish
Final Rank	6
Fastest Section Time (Section)	0:10.55 (800m)
[op Speed [km/h] (Section)	70.2 (Overall)
Race State	Finished



Eagle Farm QLD Professional

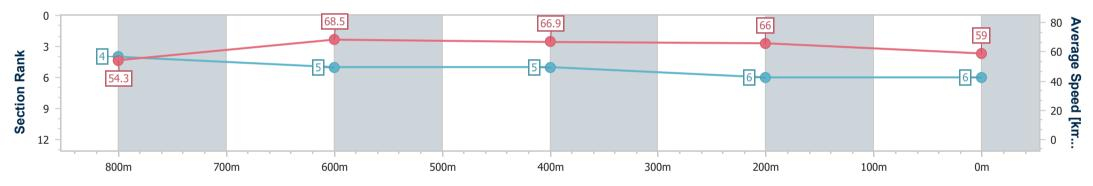
Race 5: CHEMIST WAREHOUSE QTIS Three-Year-Old Handicap - 1000m

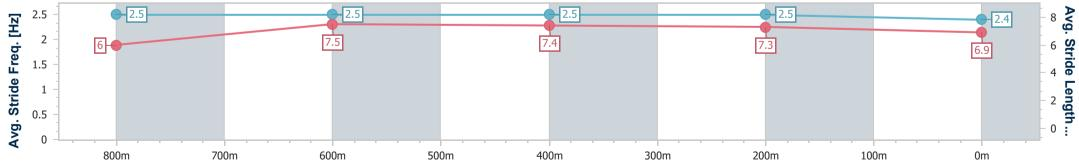


RACING CLUB

23 March 2024 - 14:27 Track Rating: Good 4, Weather: Fine, Rail Position: +2.5m Entire

Section	Overall	800m	600m	400m	200m				
Section Times	0:57.79 [6] (0:13.35)	0:44.44 [4] (0:10.55)	0:33.89 [5] (0:10.78)	0:23.11 [5] (0:10.93)	0:12.18 [6] (0:12.18)				
Average Speed [km/h]	54.3	68.5	66.9	66.0	59.0				
Top Speed [km/h]	70.2	70.1	68.1	67.7	63.0				
Avg. Dist. to Rail [m]	2.1	1.1	0.6	1.2	0.9				
Avg. Stride Freq. [Hz]	2.5	2.5	2.5	2.5	2.4				
Avg. Stride Length [m]	6.0	7.5	7.4	7.3	6.9				





Report Created: Sat 23 March 2024 15:10 GMT+10

[] Ranking at each section and finish

-:--- No data available at this section

NA No data available



Page 7/9

Sunnycoast
7
0:10.22 (800m)
72.5 (Overall)
Finished



Race 5: CHEMIST WAREHOUSE QTIS Three-Year-Old Handicap - 1000m



RACING CLUB

Page 8/9

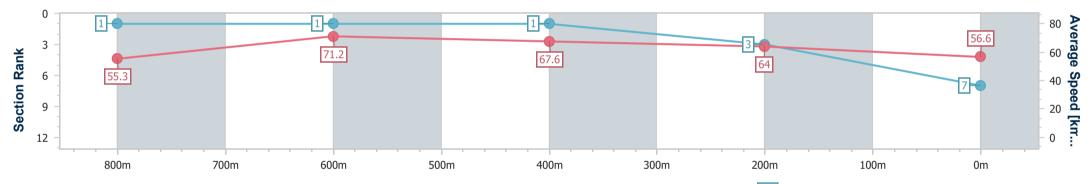
TRIPLESDATA

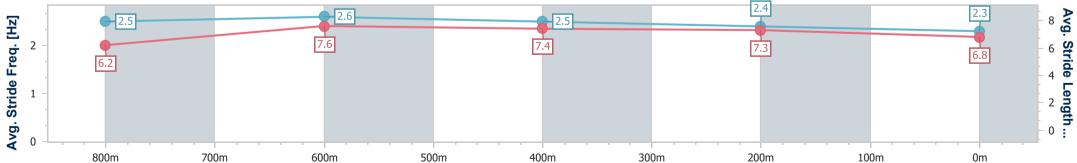
23 March 2024 - 14:27 Track Rating: Good 4, Weather: Fine, Rail Position: +2.5m Entire

data processed by

Section	Overall	800m	600m	400m	200m
Section Times	0:58.08 [7] (0:13.16)	0:44.92 [1] (0:10.22)	0:34.70 [1] (0:10.74)	0:23.96 [1] (0:11.27)	0:12.69 [3] (0:12.69)
Average Speed [km/h]	55.3	71.2	67.6	64.0	56.6
Top Speed [km/h]	72.5	72.3	70.5	65.8	61.0
Avg. Dist. to Rail [m]	6.7	1.8	1.8	3.8	3.6
Avg. Stride Freq. [Hz]	2.5	2.6	2.5	2.4	2.3
Avg. Stride Length [m]	6.2	7.6	7.4	7.3	6.8

TAB





Report Created: Sat 23 March 2024 15:10 GMT+10

[] Ranking at each section and finish

-:--- No data available at this section

NA No data available

Horse/Jockey Name	Szabo
Final Rank	8
Fastest Section Time (Section)	0:10.42 (800m)
Top Speed [km/h] (Section)	70.3 (800m)
Race State	Finished



TAB

Race 5: CHEMIST WAREHOUSE QTIS Three-Year-Old Handicap - 1000m



RACING CLUB

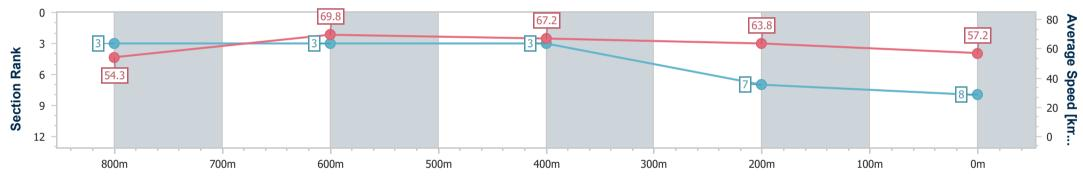
Page 9/9

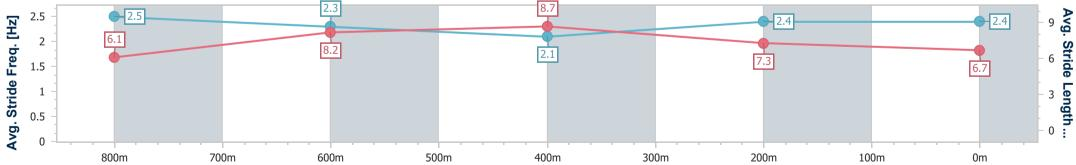
TRIPLESDATA

23 March 2024 - 14:27 Track Rating: Good 4, Weather: Fine, Rail Position: +2.5m Entire

data processed by

Section	Overall	800m	600m	400m	200m
Section Times	0:58.24 [8] (0:13.27)	0:44.97 [3] (0:10.42)	0:34.55 [3] (0:10.67)	0:23.88 [3] (0:11.27)	0:12.61 [7] (0:12.61)
Average Speed [km/h]	54.3	69.8	67.2	63.8	57.2
Top Speed [km/h]	70.1	70.3	69.0	65.8	61.5
Avg. Dist. to Rail [m]	1.0	1.3	0.6	0.5	1.6
Avg. Stride Freq. [Hz]	2.5	2.3	2.1	2.4	2.4
Avg. Stride Length [m]	6.1	8.2	8.7	7.3	6.7





Report Created: Sat 23 March 2024 15:10 GMT+10

[] Ranking at each section and finish

-:--- No data available at this section

NA No data available