

#### Race 9: LADBROKES RACING CLUB OPEN Handicap - 1600m





Track Rating: Good 4, Weather: Fine, Rail Position: +2.5m Entire

Section Field						Overall 1:35.29 (0:13.61)	1400m 1:21.68 (0:11.27)	1200m 1:10.41 (0:11.59)	1000m 0:58.82 (0:11.90)	800m 0:46.92 (0:12.10)	600m 0:34.82 (0:11.70)	400m 0:23.12 (0:11.31)	Last 600m 0:34.82	
Rank	TAB	Horse/Jockey	Barrier	Top Speed [km/h]	Fastest Section									Distance Travelled [m]
1	2	DAYTONA BAY	2	67.7	0:10.90	1:35.29 [1]	1:21.39 [4]	1:09.94 [5]	0:58.25 [5]	0:46.18 [5]	0:34.32 [6]	0:22.66 [6]	0:34.32	
		James Orman		400m	400m	(0:13.90)	(0:11.45)	(0:11.69)	(0:12.07)	(0:11.86)	(0:11.66)	(0:10.90)		
2	11	WAIRERE FALLS	11	65.2	0:11.23	1:35.40 [2]	1:21.27 [7]	1:09.83 [7]	0:58.15 [7]	0:46.18 [6]	0:34.49 [5]	0:22.90 [5]	0:34.49	-5
		Mark Du Plessis		400m	400m	(0:14.13)	(0:11.44)	(0:11.68)	(0:11.97)	(0:11.69)	(0:11.59)	(0:11.23)		
3	3	DARK DREAM	3	65.3	0:11.20	1:35.47 [3]	1:21.44 [6]	1:10.20 [4]	0:59.00 [1]	0:47.10 [1]	0:35.00 [1]	0:23.30 [1]	0:35.00	-3
		Bailey Wheeler		1200m	1200m	(0:14.03)	(0:11.24)	(0:11.20)	(0:11.90)	(0:12.10)	(0:11.70)	(0:11.31)		
4	8	RED WAVE	8	65.7	0:11.19	1:35.55 [4]	1:21.61 [5]	1:10.16 [6]	0:58.33 [6]	0:46.23 [7]	0:34.43 [7]	0:22.85 [7]	0:34.43	+2
		Robbie Dolan		400m	400m	(0:13.94)	(0:11.45)	(0:11.83)	(0:12.10)	(0:11.80)	(0:11.58)	(0:11.19)		
5	9	WAPITI	9	65.6	0:11.08	1:35.61 [5]	1:21.42 [8]	1:09.91 [8]	0:58.15 [8]	0:46.12 [8]	0:34.24 [9]	0:22.80 [8]	0:34.24	+4
		Nikita Beriman		400m	400m	(0:14.19)	(0:11.51)	(0:11.76)	(0:12.03)	(0:11.88)	(0:11.44)	(0:11.08)		
6	7	PERFECT THOUGHT	7	66.8	0:11.21	1:35.93 [6]	1:22.14 [3]	1:10.78 [3]	0:59.15 [3]	0:47.04 [4]	0:35.10 [4]	0:23.48 [4]	0:35.10	+2
		Damien Thornton		Overall	400m	(0:13.79)	(0:11.36)	(0:11.63)	(0:12.11)	(0:11.94)	(0:11.62)	(0:11.21)		
7	4	BONNY EZRA	4	65.9	0:11.20	1:35.98 [7]	1:21.61 [10]	1:10.07 [10]	0:58.30 [9]	0:46.48 [9]	0:34.70 [8]	0:23.13 [9]	0:34.70	-5
		Jake Bayliss		400m	400m	(0:14.37)	(0:11.54)	(0:11.77)	(0:11.82)	(0:11.78)	(0:11.57)	(0:11.20)		
8	12	OSTERMEIER	12	66.1	0:11.08	1:36.02 [8]	1:21.81 [9]	1:10.13 [9]	0:58.33 [10]	0:46.34 [10]	0:34.31 [11]	0:22.88 [11]	0:34.31	+4
		Cejay Graham		400m	400m	(0:14.21)	(0:11.68)	(0:11.80)	(0:11.99)	(0:12.03)	(0:11.43)	(0:11.08)		
9	6	STAR OF MICHELIN	6	68.2	0:11.13	1:36.07 [9]	1:22.32 [2]	1:11.19 [1]	0:59.59 [2]	0:47.51 [2]	0:35.55 [2]	0:23.82 [2]	0:35.55	-2
		Samantha Collett		1400m	1400m	(0:13.75)	(0:11.13)	(0:11.60)	(0:12.08)	(0:11.96)	(0:11.73)	(0:11.52)		
10	13	SO DAPPER	13	64.7	0:11.47	1:36.19 [10]	1:22.58 [1]	1:11.11 [2]	0:59.41 [4]	0:47.36 [3]	0:35.55 [3]	0:23.80 [3]	0:35.55	-2
		Luke Tarrant		1400m	1400m	(0:13.61)	(0:11.47)	(0:11.70)	(0:12.05)	(0:11.81)	(0:11.75)	(0:11.50)		

Scratched: Oscar Zulu (#1), Chateaux Park (#5)

Report Created: Sat 23 March 2024 17:23 GMT+10 (Note: Timing is based on position data)

[] Ranking at each section and finish .:-..- No data available at this section

NA No data available

SCN Saddle cloth number
DNF Did not finish

DNT Did not track



Page 1/15



#### Race 9: LADBROKES RACING CLUB OPEN Handicap - 1600m



23 March 2024 - 17:08

Track Rating: Good 4, Weather: Fine, Rail Position: +2.5m Entire

Section Field		5				Overall 1:35.29 (0:13.61)	1400m 1:21.68 (0:11.27)	1200m 1:10.41 (0:11.59)	1000m 0:58.82 (0:11.90)	800m 0:46.92 (0:12.10)	600m 0:34.82 (0:11.70)	400m 0:23.12 (0:11.31)	Last 600m 0:34.82	
Rank	TAE	B Horse/Jockey	Barrier	Top Speed [km/h]	Fastest Section									Distance Travelled [m]
11	10	FIFTH POSITION	10	64.8	0:11.34	1:36.39 [11]	1:21.91 [11]	1:10.37 [11]	0:58.51 [11]	0:46.61 [11]	0:34.87 [10]	0:23.44 [10]	0:34.87	-6
		Angela Jones		600m	400m	(0:14.48)	(0:11.54)	(0:11.86)	(0:11.90)	(0:11.74)	(0:11.43)	(0:11.34)		

Scratched: Oscar Zulu (#1), Chateaux Park (#5)





SCN Saddle cloth number
DNF Did not finish
DNT Did not track





#### Race 9: LADBROKES RACING CLUB OPEN Handicap - 1600m



23 March 2024 - 17:08

Track Rating: Good 4, Weather: Fine, Rail Position: +2.5m Entire

Section	200m	Last 600m
Field Times	0:11.81	0:34.82
	(0:11.81)	

						( - ,			
Rank	TAB	Horse/Jockey	Barrier	Top Speed [km/h]	Fastest Section		Margin		Distance Travelled [m]
1	2	DAYTONA BAY	2	67.7	0:10.90	0:11.76 [2]	1:35.29	0:34.32	
		James Orman		400m	400m	(0:11.76)			
2	11	WAIRERE FALLS	11	65.2	0:11.23	0:11.67 [4]	0.63L	0:34.49	-5
		Mark Du Plessis		400m	400m	(0:11.67)			
3	3	DARK DREAM	3	65.3	0:11.20	0:11.99 [1]	1.03L	0:35.00	-3
		Bailey Wheeler		1200m	1200m	(0:11.99)			
4	8	RED WAVE	8	65.7	0:11.19	0:11.66 [6]	1.5L	0:34.43	+2
		Robbie Dolan		400m	400m	(0:11.66)			
5	9	WAPITI	9	65.6	0:11.08	0:11.72 [8]	1.87L	0:34.24	+4
		Nikita Beriman		400m	400m	(0:11.72)			
6	7	PERFECT THOUGHT	7	66.8	0:11.21	0:12.27 [3]	3.74L	0:35.10	+2
		Damien Thornton		Overall	400m	(0:12.27)			
7	4	BONNY EZRA	4	65.9	0:11.20	0:11.93 [9]	4.06L	0:34.70	-5
		Jake Bayliss		400m	400m	(0:11.93)			
8	12	OSTERMEIER	12	66.1	0:11.08	0:11.80 [10]	4.29L	0:34.31	+4
		Cejay Graham		400m	400m	(0:11.80)			
9	6	STAR OF MICHELIN	6	68.2	0:11.13	0:12.30 [5]	4.58L	0:35.55	-2
		Samantha Collett		1400m	1400m	(0:12.30)			
10	13	SO DAPPER	13	64.7	0:11.47	0:12.30 [7]	5.25L	0:35.55	-2
		Luke Tarrant		1400m	1400m	(0:12.30)			

Scratched: Oscar Zulu (#1), Chateaux Park (#5)

Report Created: Sat 23 March 2024 17:23 GMT+10 (Note: Timing is based on position data)

[] Ranking at each section and finish
:---- No data available at this section

NA

No data available at this section No data available SCN Saddle cloth number
DNF Did not finish
DNT Did not track



Page 3/15



#### Race 9: LADBROKES RACING CLUB OPEN Handicap - 1600m



23 March 2024 - 17:08

Track Rating: Good 4, Weather: Fine, Rail Position: +2.5m Entire

 
 Section
 200m
 Last 600m

 Field Times
 0:11.81 (0:11.81)
 0:34.82

Rank	TAB Horse/Jockey	Barrier	Top Speed [km/h]	Fastest Section		Margin		Distance Travelled [m]
11	10 FIFTH POSITION	10	64.8	0:11.34	0:12.10 [11]	6.47L	0:34.87	-6

Scratched: Oscar Zulu (#1), Chateaux Park (#5)

Angela Jones

Report Created: Sat 23 March 2024 17:23 GMT+10 (Note: Timing is based on position data)

600m

400m

(0:12.10)

[] Ranking at each section and finish:---- No data available at this sectionNA No data available

SCN Saddle cloth number
DNF Did not finish
DNT Did not track





Horse/Jockey Name	Daytona Bay
Final Rank	1
Fastest Section Time (Section)	0:10.90 (400m)
Top Speed [km/h] (Section)	67.7 (400m)
Race State	Finished



Race 9: LADBROKES RACING CLUB OPEN Handicap - 1600m

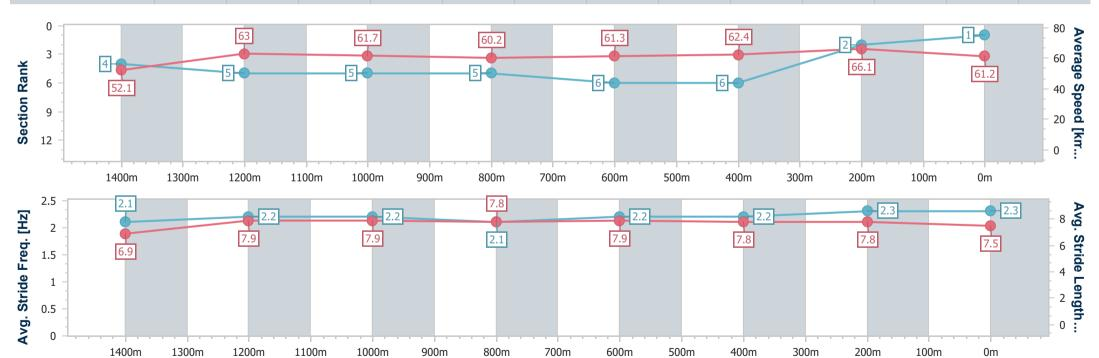


23 March 2024 - 17:08

BRISBANE RACING CLUB

Track Rating: Good 4, Weather: Fine, Rail Position: +2.5m Entire

Section	Overall	1400m	1200m	1000m	800m	600m	400m	200m			
Section Times	1:35.29 [1] (0:13.90)	1:21.39 [4] (0:11.45)	1:09.94 [5] (0:11.69)	0:58.25 [5] (0:12.07)	0:46.18 [5] (0:11.86)	0:34.32 [6] (0:11.66)	0:22.66 [6] (0:10.90)	0:11.76 [2] (0:11.76)			
Average Speed [km/h]	52.1	63.0	61.7	60.2	61.3	62.4	66.1	61.2			
Top Speed [km/h]	64.5	64.3	63.8	61.3	62.0	64.9	67.7	64.8			
Avg. Dist. to Rail [m]	6.5	0.9	2.6	2.0	2.1	2.4	6.4	5.0			
Avg. Stride Freq. [Hz]	2.1	2.2	2.2	2.1	2.2	2.2	2.3	2.3			
Avg. Stride Length [m]	6.9	7.9	7.9	7.8	7.9	7.8	7.8	7.5			



Report Created: Sat 23 March 2024 17:23 GMT+10

[] Ranking at each section and finish

-:--- No data available at this section

NA No data available



Page 5/15



Horse/Jockey Name	Wairere Falls
Final Rank	2
Fastest Section Time (Section)	0:11.23 (400m)
Top Speed [km/h] (Section)	65.2 (400m)
Race State	Finished



Race 9: LADBROKES RACING CLUB OPEN Handicap - 1600m

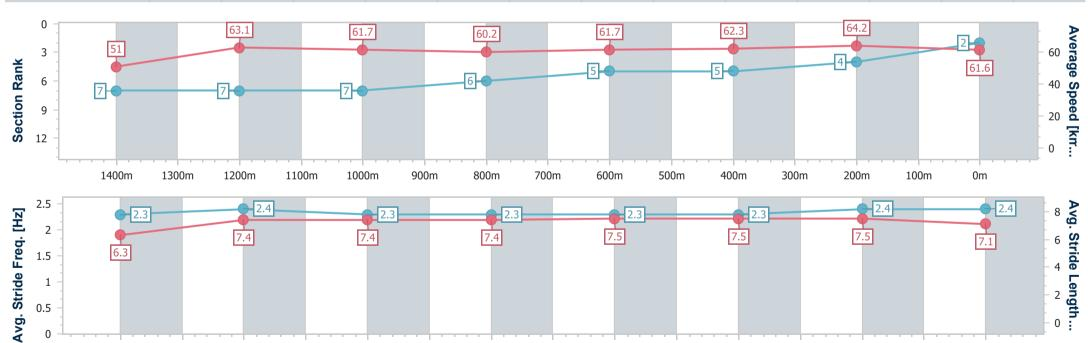


23 March 2024 - 17:08

Track Rating: Good 4, Weather: Fine, Rail Position: +2.5m Entire RACING CLU

	BRISBANE
_	RACING CLUB

Section	Overall	1400m	1200m	1000m	800m	600m	400m	200m			
Section Times	1:35.40 [2] (0:14.13)	1:21.27 [7] (0:11.44)	1:09.83 [7] (0:11.68)	0:58.15 [7] (0:11.97)	0:46.18 [6] (0:11.69)	0:34.49 [5] (0:11.59)	0:22.90 [5] (0:11.23)	0:11.67 [4] (0:11.67)			
Average Speed [km/h]	51.0	63.1	61.7	60.2	61.7	62.3	64.2	61.6			
Top Speed [km/h]	63.2	64.9	62.6	62.0	63.2	64.2	65.2	63.2			
Avg. Dist. to Rail [m]	5.4	1.2	1.9	0.7	0.2	0.5	5.1	6.6			
Avg. Stride Freq. [Hz]	2.3	2.4	2.3	2.3	2.3	2.3	2.4	2.4			
Avg. Stride Length [m]	6.3	7.4	7.4	7.4	7.5	7.5	7.5	7.1			



700m

600m

500m

400m

300m

200m

Report Created: Sat 23 March 2024 17:23 GMT+10

1300m

1200m

1100m

1000m

900m

800m

[] Ranking at each section and finish

-:--- No data available at this section

1400m

NA No data available



100m

0m

Page 6/15



**Race State** 

Horse/Jockey Name	Dark Dream
Final Rank	3
Fastest Section Time (Section)	0:11.20 (1200m)
Гор Speed [km/h] (Section)	65.3 (1200m)
Race State	Finished



#### **Eagle Farm QLD Professional**

Race 9: LADBROKES RACING CLUB OPEN Handicap - 1600m

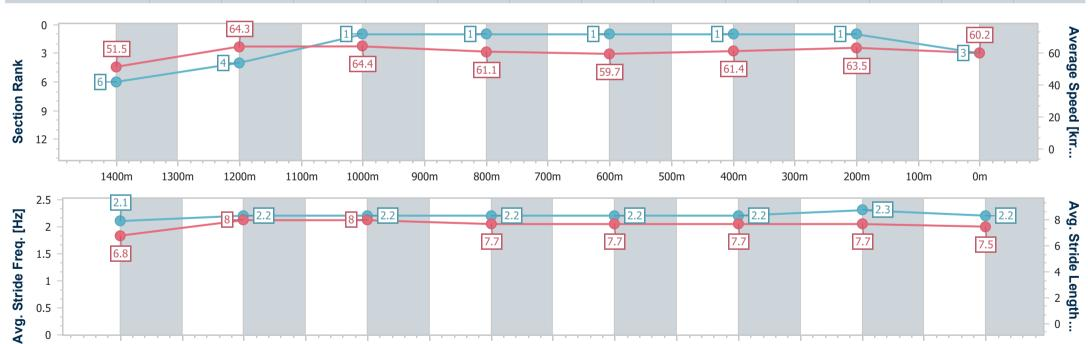


23 March 2024 - 17:08

Track Rating: Good 4, Weather: Fine, Rail Position: +2.5m Entire

В	R I	S	В	A	Ν	E
R	A C	ΙNΙ	G	С	1 11	B

Section	Overall	1400m	1200m	1000m	800m	600m	400m	200m			
Section Times	1:35.47 [3] (0:14.03)	1:21.44 [6] (0:11.24)	1:10.20 [4] (0:11.20)	0:59.00 [1] (0:11.90)	0:47.10 [1] (0:12.10)	0:35.00 [1] (0:11.70)	0:23.30 [1] (0:11.31)	0:11.99 [1] (0:11.99)			
Average Speed [km/h]	51.5	64.3	64.4	61.1	59.7	61.4	63.5	60.2			
Top Speed [km/h]	65.1	65.3	65.3	62.5	61.0	62.6	64.2	62.3			
Avg. Dist. to Rail [m]	11.0	3.4	3.9	1.9	0.7	0.8	1.3	2.0			
Avg. Stride Freq. [Hz]	2.1	2.2	2.2	2.2	2.2	2.2	2.3	2.2			
Avg. Stride Length [m]	6.8	8.0	8.0	7.7	7.7	7.7	7.7	7.5			



700m

600m

500m

400m

300m

200m

Report Created: Sat 23 March 2024 17:23 GMT+10

1300m

1200m

1100m

1000m

900m

800m

[] Ranking at each section and finish

No data available at this section -0----

1400m

No data available NA



100m

0m

Page 7/15



Horse/Jockey Name	Red Wave
Final Rank	4
Fastest Section Time (Section)	0:11.19 (400m)
Top Speed [km/h] (Section)	65.7 (400m)
Race State	Finished



Race 9: LADBROKES RACING CLUB OPEN Handicap - 1600m

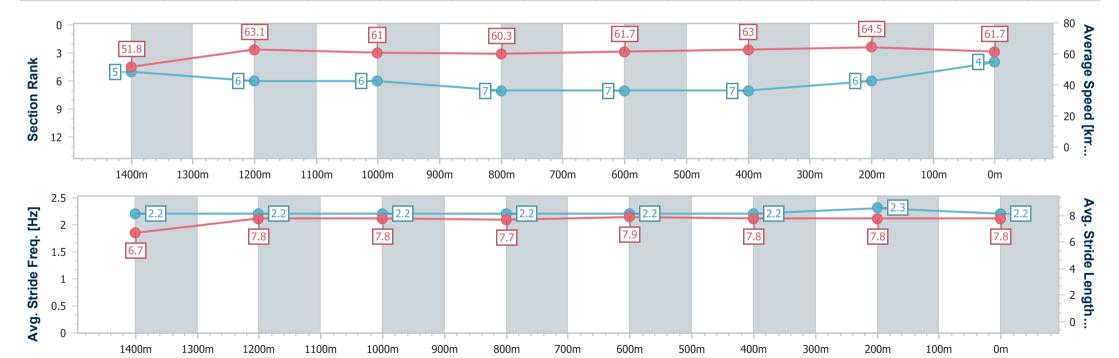


23 March 2024 - 17:08

Track Rating: Good 4, Weather: Fine, Rail Position: +2.5m Entire

	BRISBANE	
_	RACING CLUB	

Section	Overall	1400m	1200m	1000m	800m	600m	400m	200m	
Section Times	1:35.55 [4] (0:13.94)	1:21.61 [5] (0:11.45)	1:10.16 [6] (0:11.83)	0:58.33 [6] (0:12.10)	0:46.23 [7] (0:11.80)	0:34.43 [7] (0:11.58)	0:22.85 [7] (0:11.19)	0:11.66 [6] (0:11.66)	
Average Speed [km/h]	51.8	63.1	61.0	60.3	61.7	63.0	64.5	61.7	
Top Speed [km/h]	63.1	64.2	61.9	61.3	63.0	64.1	65.7	63.9	
Avg. Dist. to Rail [m]	7.2	2.2	3.3	2.5	2.6	3.2	8.0	9.7	
Avg. Stride Freq. [Hz]	2.2	2.2	2.2	2.2	2.2	2.2	2.3	2.2	
Avg. Stride Length [m]	6.7	7.8	7.8	7.7	7.9	7.8	7.8	7.8	



Report Created: Sat 23 March 2024 17:23 GMT+10

[] Ranking at each section and finish

-:--- No data available at this section

NA No data available



Page 8/15



Horse/Jockey Name	Wapiti
Final Rank	5
Fastest Section Time (Section)	0:11.08 (400m)
Top Speed [km/h] (Section)	65.6 (400m)
Race State	Finished



Race 9: LADBROKES RACING CLUB OPEN Handicap - 1600m

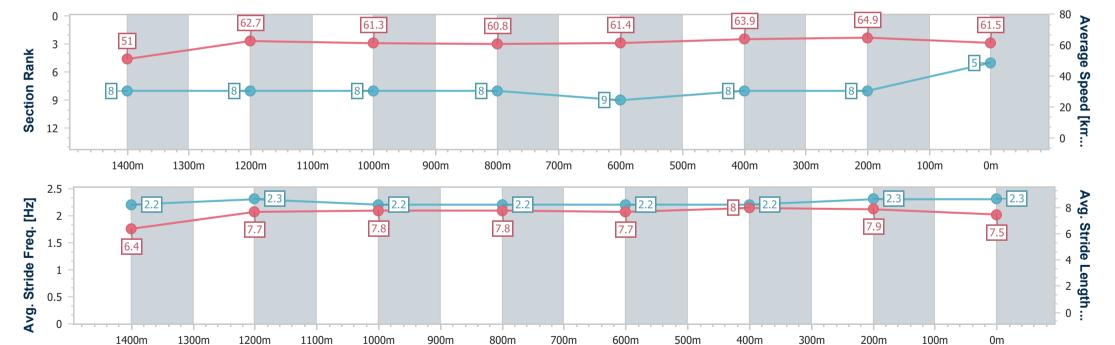


23 March 2024 - 17:08

Track Rating: Good 4, Weather: Fine, Rail Position: +2.5m Entire

BRISBANE RACING CLUB

Section	Overall	1400m	1200m	1000m	800m	600m	400m	200m	
Section Times	1:35.61 [5] (0:14.19)	1:21.42 [8] (0:11.51)	1:09.91 [8] (0:11.76)	0:58.15 [8] (0:12.03)	0:46.12 [8] (0:11.88)	0:34.24 [9] (0:11.44)	0:22.80 [8] (0:11.08)	0:11.72 [8] (0:11.72)	
Average Speed [km/h]	51.0	62.7	61.3	60.8	61.4	63.9	64.9	61.5	
Top Speed [km/h]	62.6	64.3	62.2	61.2	64.2	65.2	65.6	63.7	
Avg. Dist. to Rail [m]	9.2	2.9	3.3	2.9	3.3	2.8	7.4	8.4	
Avg. Stride Freq. [Hz]	2.2	2.3	2.2	2.2	2.2	2.2	2.3	2.3	
Avg. Stride Length [m]	6.4	7.7	7.8	7.8	7.7	8.0	7.9	7.5	



Report Created: Sat 23 March 2024 17:23 GMT+10

[] Ranking at each section and finish

-:--- No data available at this section

NA No data available



Page 9/15



Horse/Jockey Name	Perfect Thought
Final Rank	6
Fastest Section Time (Section)	0:11.21 (400m)
Top Speed [km/h] (Section)	66.8 (Overall)
Race State	Finished



Race 9: LADBROKES RACING CLUB OPEN Handicap - 1600m

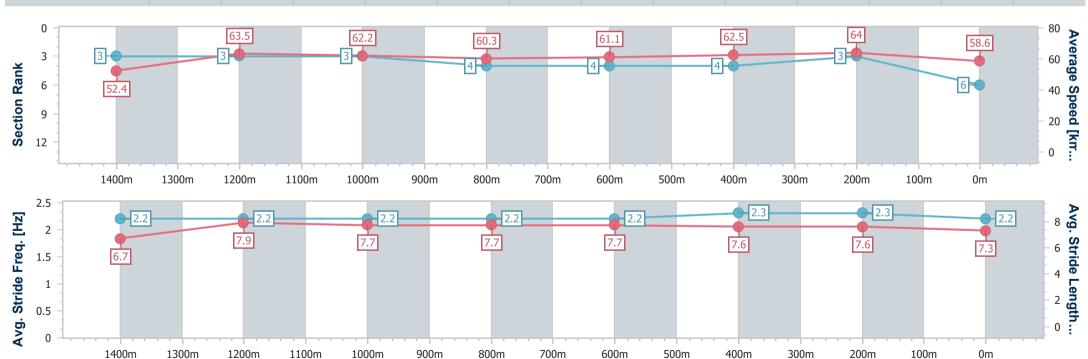


23 March 2024 - 17:08

Track Rating: Good 4, Weather: Fine, Rail Position: +2.5m Entire

В	R	I	S	В	A	Ν	E
R	A (	ı,	NI	G	С	1 11	R

Section	Overall	1400m	1200m	1000m	800m	600m	400m	200m		
Section Times	1:35.93 [6] (0:13.79)	1:22.14 [3] (0:11.36)	1:10.78 [3] (0:11.63)	0:59.15 [3] (0:12.11)	0:47.04 [4] (0:11.94)	0:35.10 [4] (0:11.62)	0:23.48 [4] (0:11.21)	0:12.27 [3] (0:12.27)		
Average Speed [km/h]	52.4	63.5	62.2	60.3	61.1	62.5	64.0	58.6		
Top Speed [km/h]	66.8	65.8	63.5	61.2	61.8	64.7	65.0	62.3		
Avg. Dist. to Rail [m]	10.0	3.6	3.9	3.2	2.2	1.8	4.9	5.0		
Avg. Stride Freq. [Hz]	2.2	2.2	2.2	2.2	2.2	2.3	2.3	2.2		
Avg. Stride Length [m]	6.7	7.9	7.7	7.7	7.7	7.6	7.6	7.3		



Report Created: Sat 23 March 2024 17:23 GMT+10

[] Ranking at each section and finish

-:--- No data available at this section

NA No data available



Page 10/15



# Horse/Jockey Name Final Rank 7 Fastest Section Time (Section) Top Speed [km/h] (Section) Race State Bonny Ezra 7 65.9 (400m) Finished



#### Eagle Farm QLD Professional

Race 9: LADBROKES RACING CLUB OPEN Handicap - 1600m

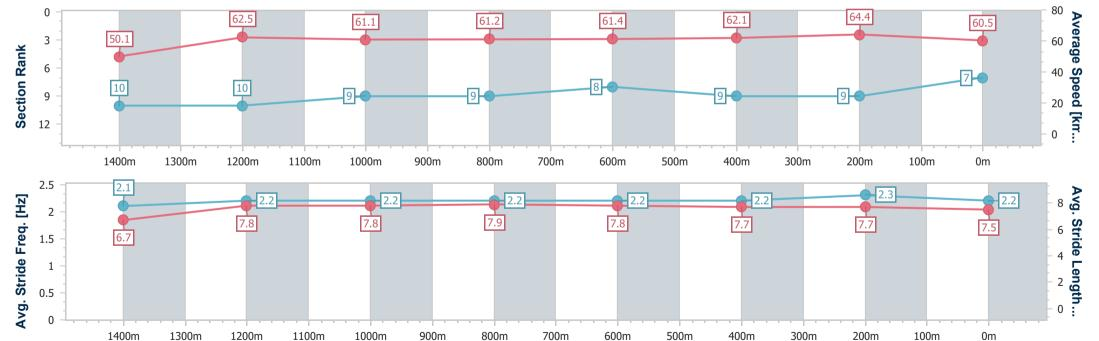


23 March 2024 - 17:08

Track Rating: Good 4, Weather: Fine, Rail Position: +2.5m Entire

BRISBA	NE
RACINGO	LUB

Section	Overall	1400m	1200m	1000m	800m	600m	400m	200m	
Section Times	1:35.98 [7] (0:14.37)	1:21.61 [10] (0:11.54)	1:10.07 [10] (0:11.77)	0:58.30 [9] (0:11.82)	0:46.48 [9] (0:11.78)	0:34.70 [8] (0:11.57)	0:23.13 [9] (0:11.20)	0:11.93 [9] (0:11.93)	
Average Speed [km/h]	50.1	62.5	61.1	61.2	61.4	62.1	64.4	60.5	
Top Speed [km/h]	63.3	63.7	61.8	62.2	63.0	64.5	65.9	62.8	
Avg. Dist. to Rail [m]	5.2	1.7	1.9	0.6	0.5	0.4	2.6	5.3	
Avg. Stride Freq. [Hz]	2.1	2.2	2.2	2.2	2.2	2.2	2.3	2.2	
Avg. Stride Length [m]	6.7	7.8	7.8	7.9	7.8	7.7	7.7	7.5	



Report Created: Sat 23 March 2024 17:23 GMT+10

[] Ranking at each section and finish

-:--- No data available at this section

NA No data available



Page 11/15



Horse/Jockey Name	Ostermeier
Final Rank	8
Fastest Section Time (Section)	0:11.08 (400m)
Top Speed [km/h] (Section)	66.1 (400m)
Race State	Finished



Race 9: LADBROKES RACING CLUB OPEN Handicap - 1600m

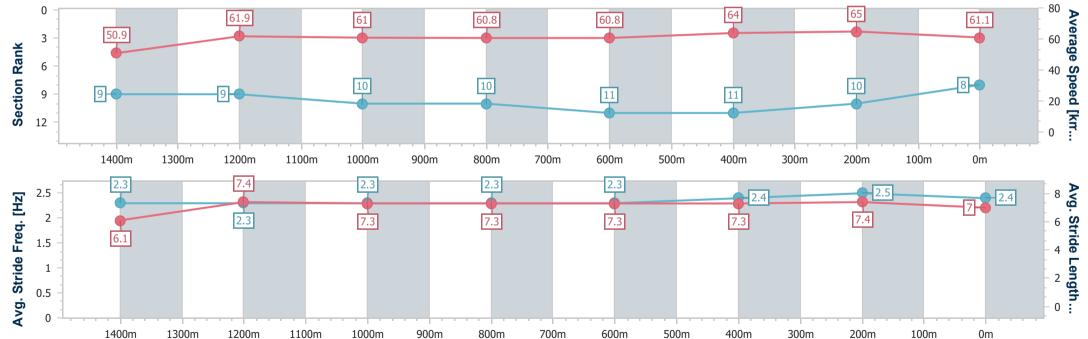


23 March 2024 - 17:08

Track Rating: Good 4, Weather: Fine, Rail Position: +2.5m Entire

В	R	I	S	В	A	Ν	E
R	A (	٦,	NI	G	С	1 11	R

Section	Overall	1400m	1200m	1000m	800m	600m	400m	200m				
Section Times	1:36.02 [8] (0:14.21)	1:21.81 [9] (0:11.68)	1:10.13 [9] (0:11.80)	0:58.33 [10] (0:11.99)	0:46.34 [10] (0:12.03)	0:34.31 [11] (0:11.43)	0:22.88 [11] (0:11.08)	0:11.80 [10] (0:11.80)				
Average Speed [km/h]	50.9	61.9	61.0	60.8	60.8	64.0	65.0	61.1				
Top Speed [km/h]	62.7	63.8	62.1	61.7	62.9	64.9	66.1	63.4				
Avg. Dist. to Rail [m]	12.6	4.0	4.1	2.6	3.0	3.1	7.6	8.5				
Avg. Stride Freq. [Hz]	2.3	2.3	2.3	2.3	2.3	2.4	2.5	2.4				
Avg. Stride Length [m]	6.1	7.4	7.3	7.3	7.3	7.3	7.4	7.0				
0												- 80
0		61.9	6	7	60.0		60.0		64	65	61.1	80



Report Created: Sat 23 March 2024 17:23 GMT+10

[] Ranking at each section and finish No data available at this section

No data available NA

-0----



Page 12/15



Race State

#### Horse/Jockey Name Star Of Michelin **Final Rank** 9 0:11.13 (1400m) **Fastest Section Time (Section)** Top Speed [km/h] (Section) 68.2 (1400m)

Finished



#### **Eagle Farm QLD Professional**

Race 9: LADBROKES RACING CLUB OPEN Handicap - 1600m

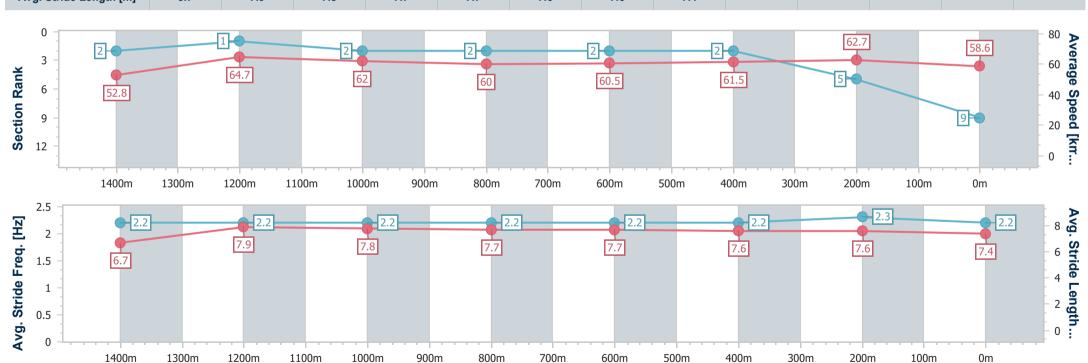


23 March 2024 - 17:08

Track Rating: Good 4, Weather: Fine, Rail Position: +2.5m Entire

BRISBANE	
RACING CLUB	

Section	Overall	1400m	1200m	1000m	800m	600m	400m	200m			
Section Times	1:36.07 [9] (0:13.75)	1:22.32 [2] (0:11.13)	1:11.19 [1] (0:11.60)	0:59.59 [2] (0:12.08)	0:47.51 [2] (0:11.96)	0:35.55 [2] (0:11.73)	0:23.82 [2] (0:11.52)	0:12.30 [5] (0:12.30)			
Average Speed [km/h]	52.8	64.7	62.0	60.0	60.5	61.5	62.7	58.6			
Top Speed [km/h]	67.5	68.2	62.7	61.9	61.0	62.8	63.4	60.5			
Avg. Dist. to Rail [m]	13.7	3.9	1.8	0.7	1.0	1.3	4.5	4.2			
Avg. Stride Freq. [Hz]	2.2	2.2	2.2	2.2	2.2	2.2	2.3	2.2			
Avg. Stride Length [m]	6.7	7.9	7.8	7.7	7.7	7.6	7.6	7.4			



Report Created: Sat 23 March 2024 17:23 GMT+10

[] Ranking at each section and finish No data available at this section

NA No data available

-0----



Page 13/15



# Horse/Jockey Name Final Rank fastest Section Time (Section) Top Speed [km/h] (Section) Race State So Dapper 0:11.47 (1400m) 64.7 (1400m) Finished



#### Eagle Farm QLD Professional

Race 9: LADBROKES RACING CLUB OPEN Handicap - 1600m

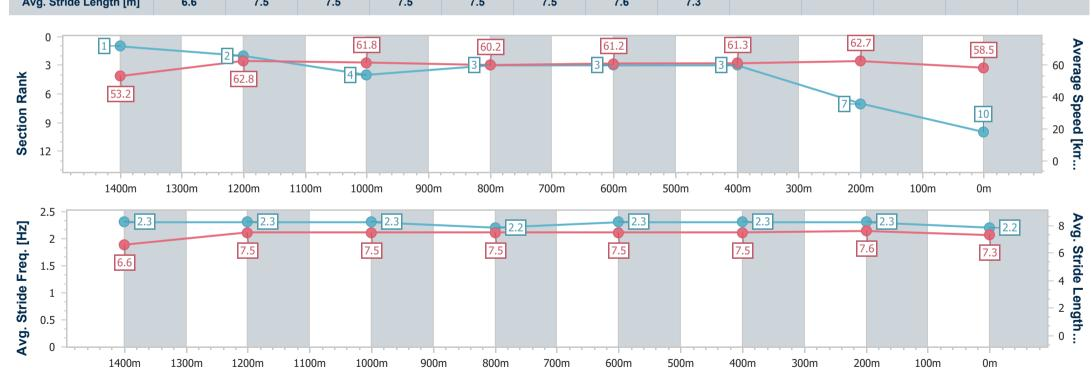


23 March 2024 - 17:08

Track Rating: Good 4, Weather: Fine, Rail Position: +2.5m Entire

BRISBA	NE
RACINGO	LIIB

Section	Overall	1400m	1200m	1000m	800m	600m	400m	200m	
Section Times	1:36.19 [10] (0:13.61)	1:22.58 [1] (0:11.47)	1:11.11 [2] (0:11.70)	0:59.41 [4] (0:12.05)	0:47.36 [3] (0:11.81)	0:35.55 [3] (0:11.75)	0:23.80 [3] (0:11.50)	0:12.30 [7] (0:12.30)	
Average Speed [km/h]	53.2	62.8	61.8	60.2	61.2	61.3	62.7	58.5	
Top Speed [km/h]	64.6	64.7	62.3	62.0	61.7	63.0	63.8	60.9	
Avg. Dist. to Rail [m]	11.5	1.9	2.2	1.7	0.9	0.2	2.7	2.8	
Avg. Stride Freq. [Hz]	2.3	2.3	2.3	2.2	2.3	2.3	2.3	2.2	
Avg. Stride Length [m]	6.6	7.5	7.5	7.5	7.5	7.5	7.6	7.3	



Report Created: Sat 23 March 2024 17:23 GMT+10

[] Ranking at each section and finish

-:--- No data available at this section

NA No data available



Page 14/15



Race State

# Horse/Jockey Name Fifth Position Final Rank 11 Fastest Section Time (Section) 0:11.34 (400m) Top Speed [km/h] (Section) 64.8 (600m)

Finished

1000m

900m

800m

700m

600m



#### Eagle Farm QLD Professional

Race 9: LADBROKES RACING CLUB OPEN Handicap - 1600m



23 March 2024 - 17:08

400m

500m

300m

200m

Track Rating: Good 4, Weather: Fine, Rail Position: +2.5m Entire

В	R	I	S	В	A	N	E
R	A (	1	N	G	С	ΙIJ	B

Section Section Times	Overall 1:36.39 [11] (0:14.48)	1400m 1:21.91 [11] (0:11.54)	1200m 1:10.37 [11] (0:11.86)	1000m 0:58.51 [11] (0:11.90)	800m 0:46.61 [11] (0:11.74)	600m 0:34.87 [10] (0:11.43)	400m 0:23.44 [10] (0:11.34)	200m 0:12.10 [11] (0:12.10)					
Average Speed [km/h]	49.8	62.7	60.8	60.6	61.1	62.7	63.6	59.6					
Top Speed [km/h]	64.8	64.4	61.7	62.4	63.8	64.8	64.8	61.7					
Avg. Dist. to Rail [m]	7.3	2.3	2.5	0.7	0.5	1.2	1.1	1.3					
Avg. Stride Freq. [Hz]	2.1	2.2	2.2	2.2	2.2	2.2	2.3	2.2					
Avg. Stride Length [m]	6.5	7.9	7.8	7.7	7.7	7.8	7.7	7.5					
0		62.7	11		60.6		61.1		10	63.6		59.6	Average Speed [km
1400m	1300m	1200m 1	100m 1000	0m 900m	800m	700m	600m	500m	400m 300m	200m	100m	0m	
2.5 2.1 2.1 2.1 2.1 2.1 2.1 2.1 2.1 2.1 2.1		7.9	7	2.2	7.7	2.2	7.7		7.8	7.7	2.3	7.5	8 8 6 4 2 0 0

Report Created: Sat 23 March 2024 17:23 GMT+10

1300m

1200m

1100m

[] Ranking at each section and finish

-:--- No data available at this section

1400m

NA No data available



100m

0m

Page 15/15