

Race 2: Double R Thoroughbreds BM65 Handicap - 1400m

24 March 2024 - 13:20



Track Rating: Synthetic, Weather: Overcast, Rail Position: True

Sect Field	tion d Tim	nes					Overall 1:24.26 (0:13.49)	1200m 1:10.77 (0:11.32)	1000m 0:59.45 (0:11.75)	800m 0:47.70 (0:12.28)	600m 0:35.42 (0:11.90)	400m 0:23.52 (0:11.64)	Last 600m 0:35.42	
Ran	k T	AB	Horse/Jockey	Barrier	Top Speed [km/h]	Fastest Section								Distance Travelled [m]
1		6	CONSTANT CAFE	6	64.5	0:11.37	1:24.26 [1]	1:10.49 [3]	0:59.12 [3]	0:47.38 [3]	0:35.13 [4]	0:23.29 [4]	0:35.13	
			Robbie Dolan		1200m	1200m	(0:13.77)	(0:11.37)	(0:11.74)	(0:12.25)	(0:11.84)	(0:11.46)		
2		3	CHANGE THE DEEL	3	65.0	0:11.31	1:24.30 [2]	1:10.39 [5]	0:58.95 [5]	0:47.18 [5]	0:35.05 [5]	0:23.15 [5]	0:35.05	+7
			Cody Collis		Overall	400m	(0:13.91)	(0:11.44)	(0:11.77)	(0:12.13)	(0:11.90)	(0:11.31)		
3		2	HE'S ESSENTIAL	2	66.3	0:11.32	1:24.39 [3]	1:10.90 [1]	0:59.58 [1]	0:47.83 [1]	0:35.55 [1]	0:23.65 [1]	0:35.55	-1
			Nikita Beriman		Overall	1200m	(0:13.49)	(0:11.32)	(0:11.75)	(0:12.28)	(0:11.90)	(0:11.64)		
4		5	BAMBALAM	5	67.4	0:11.44	1:25.11 [4]	1:11.32 [4]	0:59.88 [4]	0:48.16 [4]	0:36.06 [3]	0:24.23 [3]	0:36.06	+8
			Justin Stanley		Overall	1200m	(0:13.79)	(0:11.44)	(0:11.72)	(0:12.10)	(0:11.83)	(0:11.66)		
5		1	HIT 'EM UP	1	66.9	0:11.46	1:25.33 [5]	1:11.81 [2]	1:00.35 [2]	0:48.52 [2]	0:36.30 [2]	0:24.52 [2]	0:36.30	+0
			James Orman		Overall	1200m	(0:13.52)	(0:11.46)	(0:11.83)	(0:12.22)	(0:11.78)	(0:11.95)		

Scratched: Palatial Prince (#4), Jubilant (#7)

Report Created: Sun 24 March 2024 13:45 GMT+10 (Note: Timing is based on position data)

- [] Ranking at each section and finish
- No data available at this section -0-----

NA No data available SCN Saddle cloth number DNF Did not finish

DNT

Did not track



Page 1/7



Race 2: Double R Thoroughbreds BM65 Handicap - 1400m

24 March 2024 - 13:20



Track Rating: Synthetic, Weather: Overcast, Rail Position: True

Section Field		;				200m 0:11.88 (0:11.88)			I	Last 600m 0:35.42	
Rank	TAB	Horse/Jockey	Barrier	Top Speed [km/h]	Fastest Section		Margin				Distance Travelled [m]
1	6	CONSTANT CAFE	6	64.5	0:11.37	0:11.83 [2]	1:24.26			0:35.13	
		Robbie Dolan		1200m	1200m	(0:11.83)					
2	3	CHANGE THE DEEL	3	65.0	0:11.31	0:11.84 [3]	0.2L			0:35.05	+7
		Cody Collis		Overall	400m	(0:11.84)					
3	2	HE'S ESSENTIAL	2	66.3	0:11.32	0:12.01 [1]	0.6L			0:35.55	-1
		Nikita Beriman		Overall	1200m	(0:12.01)					
4	5	BAMBALAM	5	67.4	0:11.44	0:12.57 [4]	4.6L			0:36.06	+8
		Justin Stanley		Overall	1200m	(0:12.57)					
5	1	HIT 'EM UP	1	66.9	0:11.46	0:12.57 [5]	5.9L			0:36.30	+0
		James Orman		Overall	1200m	(0:12.57)					

Scratched: Palatial Prince (#4), Jubilant (#7)

Report Created: Sun 24 March 2024 13:45 GMT+10 (Note: Timing is based on position data)

- [] Ranking at each section and finish
- -:--- No data available at this section

NA No data available

SCN Saddle cloth number DNF Did not finish

DNT Did not track



Page 2/7

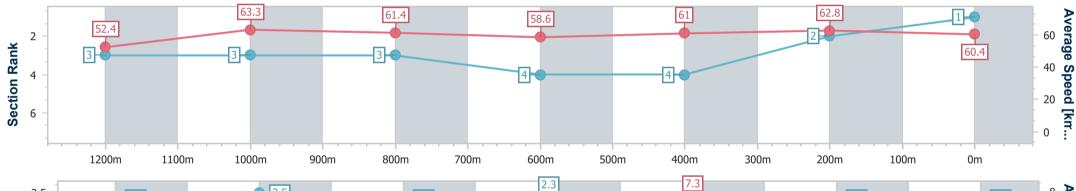
Horse/Jockey Name	Constant Cafe
Final Rank	1
Fastest Section Time (Section)	0:11.37 (1200m)
Гор Speed [km/h] (Section)	64.5 (1200m)
Race State	Finished

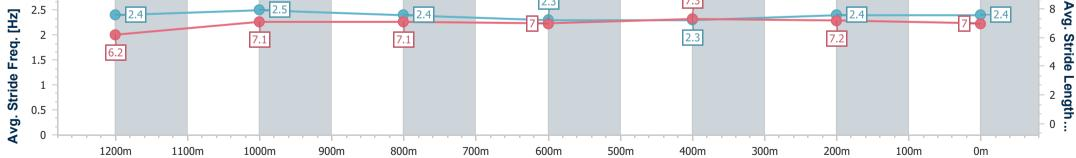
Race 2: Double R Thoroughbreds BM65 Handicap - 1400m 24 March 2024 - 13:20



Track Rating: Synthetic, Weather: Overcast, Rail Position: True

Section	Overall	1200m	1000m	800m	600m	400m	200m			
Section Times	1:24.26 [1] (0:13.77)	1:10.49 [3] (0:11.37)	0:59.12 [3] (0:11.74)	0:47.38 [3] (0:12.25)	0:35.13 [4] (0:11.84)	0:23.29 [4] (0:11.46)	0:11.83 [2] (0:11.83)			
Average Speed [km/h]	52.4	63.3	61.4	58.6	61.0	62.8	60.4			
Top Speed [km/h]	63.7	64.5	62.9	59.9	62.4	63.7	62.7			
Avg. Dist. to Rail [m]	2.8	0.7	0.8	0.5	0.5	0.5	0.7			
Avg. Stride Freq. [Hz]	2.4	2.5	2.4	2.3	2.3	2.4	2.4			
Avg. Stride Length [m]	6.2	7.1	7.1	7.0	7.3	7.2	7.0			





Report Created: Sun 24 March 2024 13:45 GMT+10

[] Ranking at each section and finish

-:--- No data available at this section

NA No data available



Page 3/7

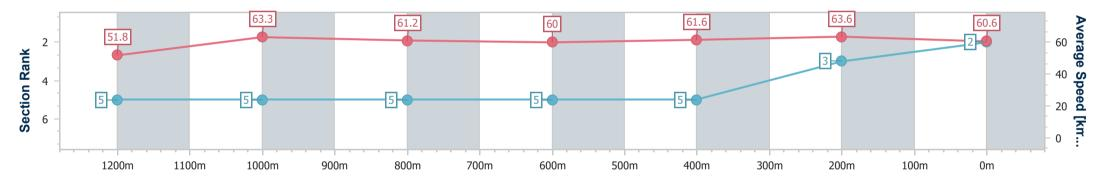
Horse/Jockey Name	Change The Deel
Final Rank	2
Fastest Section Time (Section)	0:11.31 (400m)
Top Speed [km/h] (Section)	65.0 (Overall)
Race State	Finished

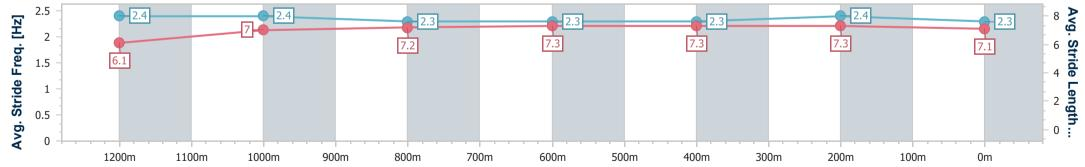
Race 2: Double R Thoroughbreds BM65 Handicap - 1400m 24 March 2024 - 13:20



Track Rating: Synthetic, Weather: Overcast, Rail Position: True

Section	Overall	1200m	1000m	800m	600m	400m	200m			
Section Times	1:24.30 [2] (0:13.91)	1:10.39 [5] (0:11.44)	0:58.95 [5] (0:11.77)	0:47.18 [5] (0:12.13)	0:35.05 [5] (0:11.90)	0:23.15 [5] (0:11.31)	0:11.84 [3] (0:11.84)			
Average Speed [km/	'h] 51.8	63.3	61.2	60.0	61.6	63.6	60.6			
Top Speed [km/h]	65.0	64.1	62.8	61.5	63.0	64.6	62.6			
Avg. Dist. to Rail [n	n] 2.7	1.8	1.8	2.1	2.1	4.0	4.2			
Avg. Stride Freq. [H	z] 2.4	2.4	2.3	2.3	2.3	2.4	2.3			
Avg. Stride Length [m] 6.1	7.0	7.2	7.3	7.3	7.3	7.1			





Report Created: Sun 24 March 2024 13:45 GMT+10

[] Ranking at each section and finish

-:--- No data available at this section

NA No data available



Page 4/7

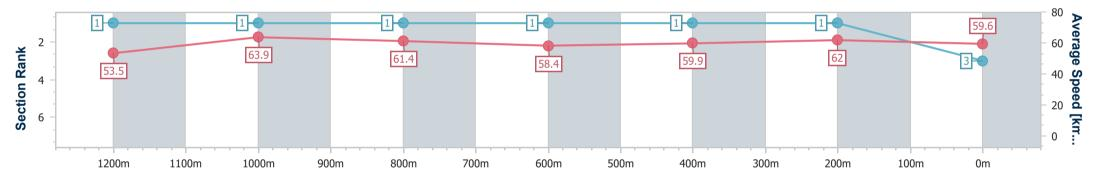
Horse/Jockey Name	He's Essential
Final Rank	3
Fastest Section Time (Section)	0:11.32 (1200m)
Top Speed [km/h] (Section)	66.3 (Overall)
Race State	Finished

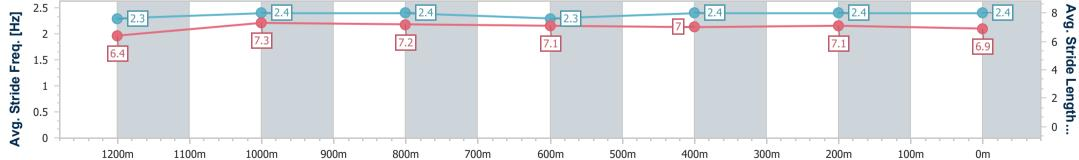
Race 2: Double R Thoroughbreds BM65 Handicap - 1400m 24 March 2024 - 13:20



Track Rating: Synthetic, Weather: Overcast, Rail Position: True

Section	Overall	1200m	1000m	800m	600m	400m	200m
Section Times	1:24.39 [3] (0:13.49)	1:10.90 [1] (0:11.32)	0:59.58 [1] (0:11.75)	0:47.83 [1] (0:12.28)	0:35.55 [1] (0:11.90)	0:23.65 [1] (0:11.64)	0:12.01 [1] (0:12.01)
Average Speed [km/h]	53.5	63.9	61.4	58.4	59.9	62.0	59.6
Top Speed [km/h]	66.3	65.3	62.6	59.1	61.7	63.4	61.6
Avg. Dist. to Rail [m]	5.1	1.2	1.0	0.8	1.2	0.6	1.8
Avg. Stride Freq. [Hz]	2.3	2.4	2.4	2.3	2.4	2.4	2.4
Avg. Stride Length [m]	6.4	7.3	7.2	7.1	7.0	7.1	6.9





Report Created: Sun 24 March 2024 13:45 GMT+10

[] Ranking at each section and finish

-:--- No data available at this section

NA No data available



Page 5/7

Horse/Jockey Name	Bambalam
Final Rank	4
Fastest Section Time (Section)	0:11.44 (1200m)
Top Speed [km/h] (Section)	67.4 (Overall)
Race State	Finished

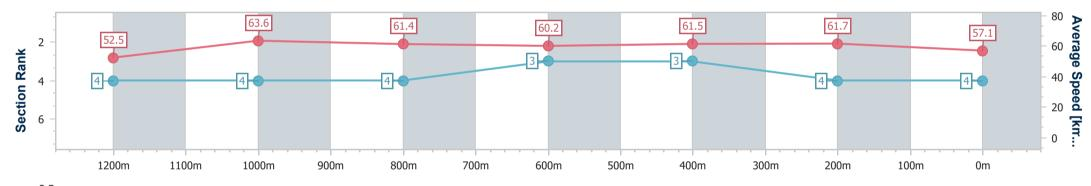
Sunshine Coast Poly Track QLD Professional

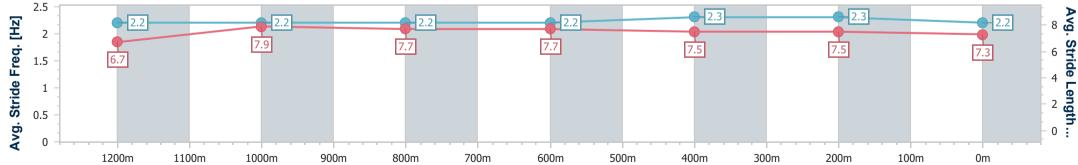
Race 2: Double R Thoroughbreds BM65 Handicap - 1400m 24 March 2024 - 13:20



Track Rating: Synthetic, Weather: Overcast, Rail Position: True

Section	Overall	1200m	1000m	800m	600m	400m	200m			
Section Times	1:25.11 [4] (0:13.79)	1:11.32 [4] (0:11.44)	0:59.88 [4] (0:11.72)	0:48.16 [4] (0:12.10)	0:36.06 [3] (0:11.83)	0:24.23 [3] (0:11.66)	0:12.57 [4] (0:12.57)			
Average Speed [km/h]	52.5	63.6	61.4	60.2	61.5	61.7	57.1			
Top Speed [km/h]	67.4	64.8	62.8	61.1	62.0	62.3	60.7			
Avg. Dist. to Rail [m]	4.4	3.3	3.2	1.9	1.5	2.8	4.8			
Avg. Stride Freq. [Hz]	2.2	2.2	2.2	2.2	2.3	2.3	2.2			
Avg. Stride Length [m]	6.7	7.9	7.7	7.7	7.5	7.5	7.3			





Report Created: Sun 24 March 2024 13:45 GMT+10

[] Ranking at each section and finish

No data available at this section -0----

NA No data available



Page 6/7

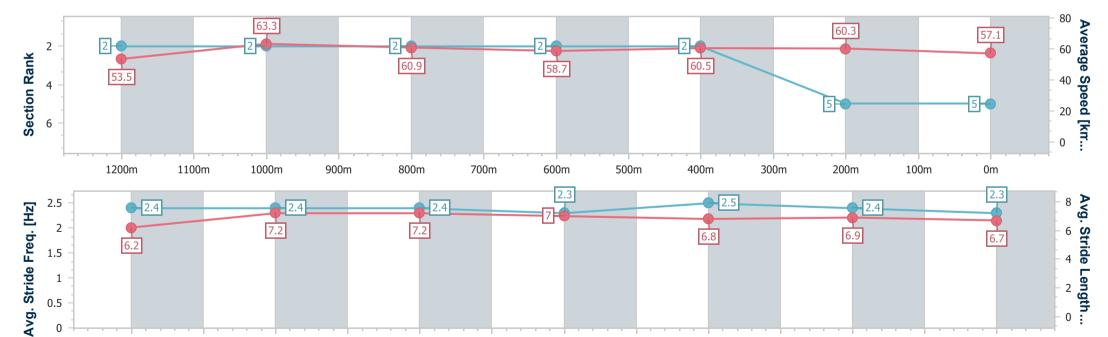
Horse/Jockey Name	Hit 'Em Up
Final Rank	5
Fastest Section Time (Section)	0:11.46 (1200m)
Top Speed [km/h] (Section)	66.9 (Overall)
Race State	Finished

Race 2: Double R Thoroughbreds BM65 Handicap - 1400m 24 March 2024 - 13:20



Track Rating: Synthetic, Weather: Overcast, Rail Position: True

Section	Overall	1200m	1000m	800m	600m	400m	200m		
Section Times	1:25.33 [5] (0:13.52)	1:11.81 [2] (0:11.46)	1:00.35 [2] (0:11.83)	0:48.52 [2] (0:12.22)	0:36.30 [2] (0:11.78)	0:24.52 [2] (0:11.95)	0:12.57 [5] (0:12.57)		
Average Speed [km/h]	53.5	63.3	60.9	58.7	60.5	60.3	57.1		
Top Speed [km/h]	66.9	64.4	62.5	60.0	61.9	61.8	58.9		
Avg. Dist. to Rail [m]	6.2	2.1	1.6	0.7	1.4	0.4	2.5		
Avg. Stride Freq. [Hz]	2.4	2.4	2.4	2.3	2.5	2.4	2.3		
Avg. Stride Length [m]	6.2	7.2	7.2	7.0	6.8	6.9	6.7		



600m

500m

400m

300m

200m

100m

data processed by

0m

Page 7/7

Report Created: Sun 24 March 2024 13:45 GMT+10

1100m

1000m

900m

800m

700m

[] Ranking at each section and finish

1200m

No data available at this section -0----

NA No data available

0.5 0