

Toowoomba QLD Professional Race 1: TTC MEMBER GARY GARLAND BENCHMARK 70 Handicap -1200m

06 April 2024 - 17:17

Track Rating: Heavy 9, Weather: Overcast, Rail Position: +5m Entire

Sectio Field 1		5				Overall 1:15.46 (0:14.60)	1000m 1:00.86 (0:11.18)	800m 0:49.68 (0:12.05)	600m 0:37.63 (0:12.69)	400m 0:24.94 (0:12.33)	200m 0:12.61 (0:12.61)		Last 600m 0:37.63	
Rank	TAB	B Horse/Jockey	Barrier	Top Speed [km/h]	Fastest Section							Margin		Distance Travelled [m]
1	8	SPOOKY SPIRIT	8	64.9	0:11.34	1:15.46 [1]	1:00.78 [3]	0:49.44 [3]	0:37.48 [4]	0:24.94 [1]	0:12.61 [1]	1:15.46	0:37.48	
		Nozi Tomizawa		1000m	1000m	(0:14.68)	(0:11.34)	(0:11.96)	(0:12.54)	(0:12.33)	(0:12.61)			
2	11	SHEPPEY	11	65.6	0:11.48	1:16.22 [2]	1:01.48 [4]	0:50.00 [6]	0:38.06 [6]	0:25.53 [4]	0:12.93 [2]	4.3L	0:38.06	+6
		Montanna Savva		Overall	1000m	(0:14.74)	(0:11.48)	(0:11.94)	(0:12.53)	(0:12.60)	(0:12.93)			
3	1	BONCASSIE	1	67.3	0:10.94	1:16.27 [3]	1:01.43 [6]	0:50.49 [1]	0:38.44 [1]	0:25.75 [1]	0:12.90 [3]	4.5L	0:38.44	-13
		Courtney Bellamy		1000m	1000m	(0:14.84)	(0:10.94)	(0:12.05)	(0:12.69)	(0:12.85)	(0:12.90)			
4	5	LATENIGHTTOUGHGUY	5	64.9	0:11.35	1:16.62 [4]	1:01.73 [7]	0:50.38 [7]	0:38.56 [5]	0:25.92 [5]	0:13.15 [4]	6.5L	0:38.56	-1
		Kenji Yoshida		Overall	1000m	(0:14.89)	(0:11.35)	(0:11.82)	(0:12.64)	(0:12.77)	(0:13.15)			
5	2	DOCTOR TEEKAY	2	64.6	0:11.34	1:16.67 [5]	1:00.96 [10]	0:49.62 [10]	0:37.95 [10]	0:25.65 [8]	0:12.69 [6]	6.7L	0:37.95	-5
		Kirk Matheson		Overall	1000m	(0:15.71)	(0:11.34)	(0:11.67)	(0:12.30)	(0:12.96)	(0:12.69)			
6	6	OVERSEAS	6	65.5	0:11.52	1:16.99 [6]	1:01.73 [9]	0:50.21 [9]	0:38.31 [9]	0:25.79 [9]	0:12.94 [8]	8.5L	0:38.31	+5
		Karl Zechner		1000m	1000m	(0:15.26)	(0:11.52)	(0:11.90)	(0:12.52)	(0:12.85)	(0:12.94)			
7	9	ALFA LILY	9	65.9	0:11.42	1:17.28 [7]	1:02.68 [2]	0:51.26 [4]	0:39.32 [3]	0:26.59 [3]	0:13.51 [5]	10L	0:39.32	+6
		Alisha Donald		Overall	1000m	(0:14.60)	(0:11.42)	(0:11.94)	(0:12.73)	(0:13.08)	(0:13.51)			
8	10	LONDON POINT	10	63.9	0:11.46	1:17.88 [8]	1:02.80 [8]	0:51.34 [8]	0:39.33 [8]	0:26.94 [7]	0:13.87 [7]	13.5L	0:39.33	+4
		Emily Lang		1000m	1000m	(0:15.08)	(0:11.46)	(0:12.01)	(0:12.39)	(0:13.07)	(0:13.87)			
9	7	SUBSTITUTION	7	70.6	0:11.20	1:19.12 [9]	1:04.52 [1]	0:53.32 [2]	0:41.28 [2]	0:28.41 [6]	0:14.65 [9]	20.8L	0:41.28	+1
		Georgina Cartwright		Overall	1000m	(0:14.60)	(0:11.20)	(0:12.04)	(0:12.87)	(0:13.76)	(0:14.65)			
10	3	FIVE OXFORD	3	66.4	0:11.40	1:20.58 [10]	1:05.79 [5]	0:54.39 [5]	0:42.23 [7]	0:29.25 [10]	0:15.46 [10]	29.3L	0:42.23	+10
		Stacey Callow		1000m	1000m	(0:14.79)	(0:11.40)	(0:12.16)	(0:12.98)	(0:13.79)	(0:15.46)			

Scratched: Incomparable (#4)

Report Created: Sat 6 April 2024 17:42 GMT+10 (Note: Timing is based on position data)

[] Ranking at each section and finish No data available at this section

No data available NA

SCN Saddle cloth number DNF Did not finish Did not track

DNT

Page 1/11



Horse/Jockey Name Spooky Spirit Final Rank 1 Fastest Section Time (Section) 0:11.34 (1000m) Top Speed [km/h] (Section) 64.9 (1000m) Race State Finished



Toowoomba QLD Professional

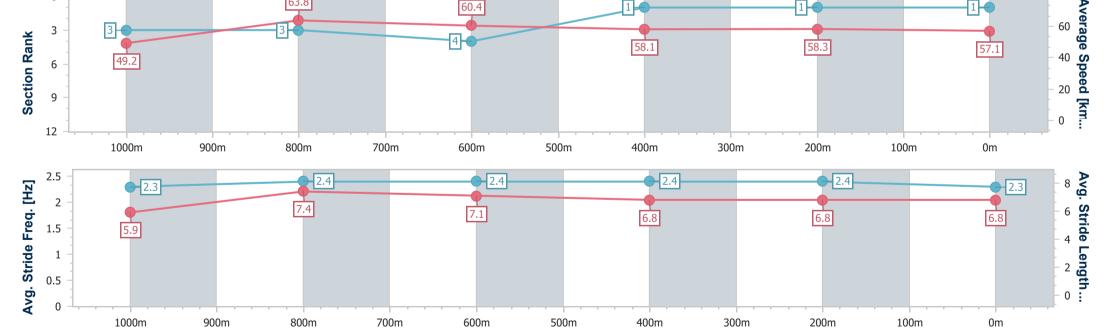
Race 1: TTC MEMBER GARY GARLAND BENCHMARK 70 Handicap - 1200m



06 April 2024 - 17:17

Track Rating: Heavy 9, Weather: Overcast, Rail Position: +5m Entire

Section	Overall	1000m	800m	600m	400m	200m				
Section Times	1:15.46 [1] (0:14.68)	1:00.78 [3] (0:11.34)	0:49.44 [3] (0:11.96)	0:37.48 [4] (0:12.54)	0:24.94 [1] (0:12.33)	0:12.61 [1] (0:12.61)				
Average Speed [km/h]	49.2	63.8	60.4	58.1	58.3	57.1				
Top Speed [km/h]	64.5	64.9	62.0	59.7	59.3	58.3				
Avg. Dist. to Rail [m]	5.1	1.3	1.9	2.3	0.5	0.6				
Avg. Stride Freq. [Hz]	2.3	2.4	2.4	2.4	2.4	2.3				
Avg. Stride Length [m]	5.9	7.4	7.1	6.8	6.8	6.8				



Report Created: Sat 6 April 2024 17:42 GMT+10

[] Ranking at each section and finish

-:--- No data available at this section

NA No data available



Page 2/11



Horse/Jockey Name Sheppey 2 **Final Rank** 0:11.48 (1000m) **Fastest Section Time (Section)** Top Speed [km/h] (Section) 65.6 (Overall) **Race State** Finished



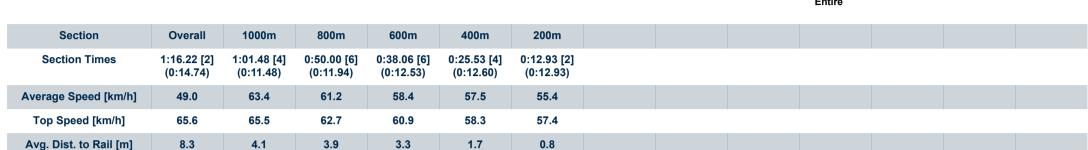
Toowoomba QLD Professional

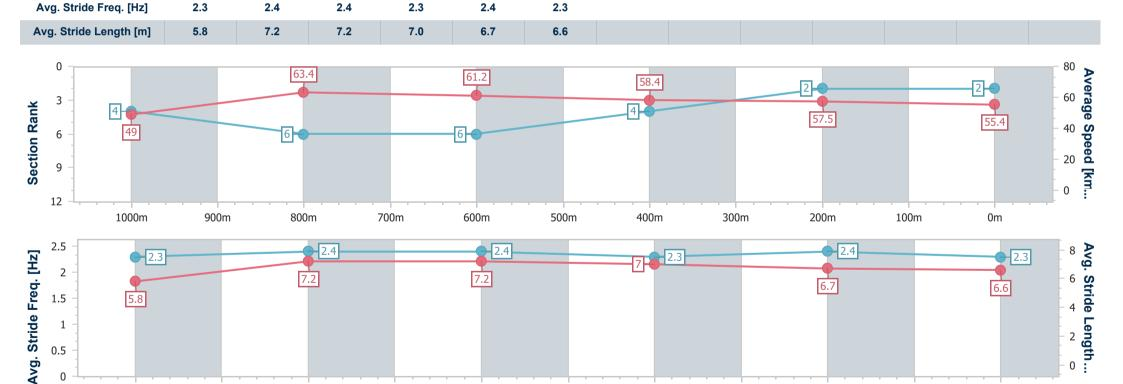
Race 1: TTC MEMBER GARY GARLAND BENCHMARK 70 Handicap - 1200m





Track Rating: Heavy 9, Weather: Overcast, Rail Position: +5m **Entire**





500m

400m

300m

200m

Report Created: Sat 6 April 2024 17:42 GMT+10

900m

800m

700m

600m

1000m

[] Ranking at each section and finish

No data available at this section -:----

No data available NA

0



0m

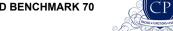
Page 3/11



Horse/Jockey Name	Boncassie
Final Rank	3
Fastest Section Time (Section)	0:10.94 (1000m)
Top Speed [km/h] (Section)	67.3 (1000m)
Race State	Finished



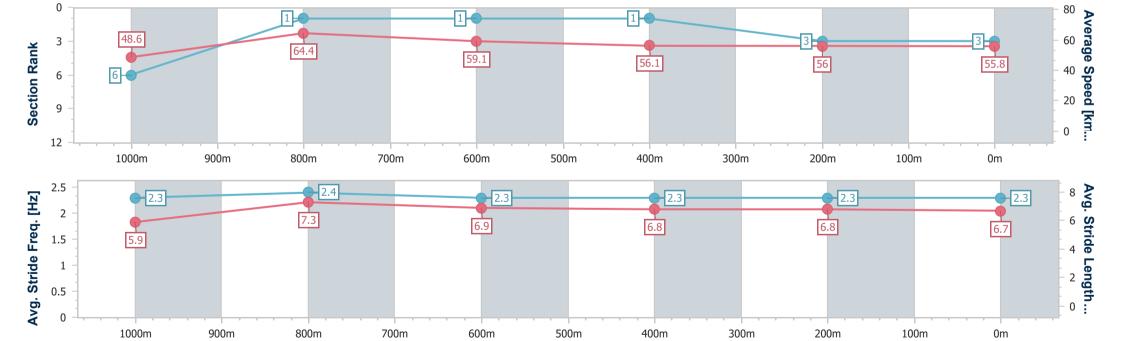
Race 1: TTC MEMBER GARY GARLAND BENCHMARK 70 Handicap - 1200m



06 April 2024 - 17:17

Track Rating: Heavy 9, Weather: Overcast, Rail Position: +5m Entire

Section	Overall	1000m	800m	600m	400m	200m			
Section Times	1:16.27 [3] (0:14.84)	1:01.43 [6] (0:10.94)	0:50.49 [1] (0:12.05)	0:38.44 [1] (0:12.69)	0:25.75 [1] (0:12.85)	0:12.90 [3] (0:12.90)			
Average Speed [km/h]	48.6	64.4	59.1	56.1	56.0	55.8			
Top Speed [km/h]	67.2	67.3	60.8	59.0	56.9	57.4			
Avg. Dist. to Rail [m]	6.4	4.6	3.3	1.8	0.3	1.3			
Avg. Stride Freq. [Hz]	2.3	2.4	2.3	2.3	2.3	2.3			
Avg. Stride Length [m]	5.9	7.3	6.9	6.8	6.8	6.7			



Report Created: Sat 6 April 2024 17:42 GMT+10

[] Ranking at each section and finish

-:--- No data available at this section

NA No data available



Page 4/11

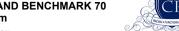


Horse/Jockey Name Latenighttoughguy Final Rank 4 Fastest Section Time (Section) Top Speed [km/h] (Section) Race State Latenighttoughguy 64 64 County County



Toowoomba QLD Professional

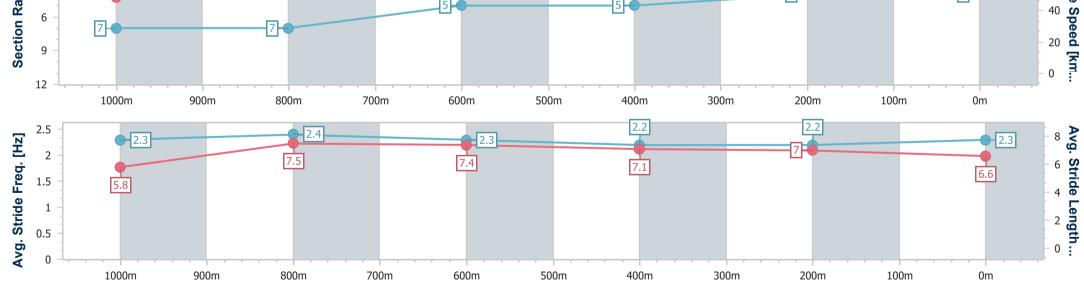
Race 1: TTC MEMBER GARY GARLAND BENCHMARK 70 Handicap - 1200m



06 April 2024 - 17:17

Track Rating: Heavy 9, Weather: Overcast, Rail Position: +5m Entire

									Entire		
Section	Overall	1000m	800m	600m	400m	200m					
Section Times	1:16.62 [4] (0:14.89)	1:01.73 [7] (0:11.35)	0:50.38 [7] (0:11.82)	0:38.56 [5] (0:12.64)	0:25.92 [5] (0:12.77)	0:13.15 [4] (0:13.15)					
Average Speed [km/h]	48.4	63.3	61.0	57.2	56.8	54.8					
Top Speed [km/h]	64.9	64.8	62.7	61.0	58.6	58.1					
Avg. Dist. to Rail [m]	5.9	0.3	1.2	0.6	2.0	2.7					
Avg. Stride Freq. [Hz]	2.3	2.4	2.3	2.2	2.2	2.3					
Avg. Stride Length [m]	5.8	7.5	7.4	7.1	7.0	6.6					
0 3 48.4 6 6 6 6 6 6 6 6 6 6 6 6 6 6 6 6 6 6 6		63	.3		5		57.2	4	56.8	54.8	Average Spe



Report Created: Sat 6 April 2024 17:42 GMT+10

[] Ranking at each section and finish

-:--- No data available at this section

NA No data available



Page 5/11



Horse/Jockey Name	Doctor Teekay
Final Rank	5
Fastest Section Time (Section)	0:11.34 (1000m)
Top Speed [km/h] (Section)	64.6 (Overall)
Race State	Finished



Race 1: TTC MEMBER GARY GARLAND BENCHMARK 70 Handicap - 1200m



06 April 2024 - 17:17

Track Rating: Heavy 9, Weather: Overcast, Rail Position: +5m Entire

Section	Overall	1000m	800m	600m	400m	200m						
Section Times	1:16.67 [5] (0:15.71)	1:00.96 [10] (0:11.34)	0:49.62 [10] (0:11.67)	0:37.95 [10] (0:12.30)	0:25.65 [8] (0:12.96)	0:12.69 [6] (0:12.69)						
Average Speed [km/h]	45.9	63.0	61.5	58.5	55.7	56.8						
Top Speed [km/h]	64.6	64.0	64.1	62.0	57.8	58.2						
Avg. Dist. to Rail [m]	5.6	3.0	0.9	0.3	1.5	1.6						
Avg. Stride Freq. [Hz]	2.2	2.4	2.4	2.4	2.3	2.3						
Avg. Stride Length [m]	5.8	7.3	7.1	6.9	6.8	6.8						
0	900m	10		700m	61.5 10 600m	500m	58.5 8	300m	55.7 6	100m	56.8 5 Om	60 40 peed Km
2.5 2.2 2.2 2.2 2.2 2.2 2.2 2.2 2.2 2.2			.3		7.1		6.9		6.8		6.8	8 9 6 4 Lengtn

500m

400m

300m

200m

Report Created: Sat 6 April 2024 17:42 GMT+10

900m

800m

700m

600m

[] Ranking at each section and finish

-:--- No data available at this section

1000m

NA No data available



0m



Horse/Jockey Name	Overseas
Final Rank	6
Fastest Section Time (Section)	0:11.52 (1000m)
Top Speed [km/h] (Section)	65.5 (1000m)
Race State	Finished



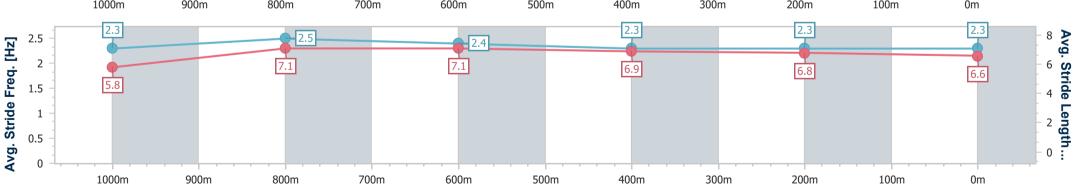
Race 1: TTC MEMBER GARY GARLAND BENCHMARK 70 Handicap - 1200m



06 April 2024 - 17:17

Track Rating: Heavy 9, Weather: Overcast, Rail Position: +5m

Section Overall 1000m 800m 600m 400m 200m Section Times 1:16.99 [6] 1:01.73 [9] (0:11.52) (0:11.52) (0:11.90) (0:12.52) (0:12.52) (0:12.52) (0:12.94) 0:25.79 [9] (0:12.94) 0:12.94 [8] (0:12.94) Average Speed [km/h] 47.2 63.0 61.3 58.2 56.4 55.7 Top Speed [km/h] 64.7 65.5 63.0 61.1 57.4 56.5 Avg. Dist. to Rail [m] 8.3 2.4 3.5 2.8 2.5 3.8 Avg. Stride Freq. [Hz] 2.3 2.5 2.4 2.3 2.3 2.3 Avg. Stride Length [m] 5.8 7.1 7.1 6.9 6.8 6.6									Entire	
(0:15.26) (0:11.52) (0:11.90) (0:12.52) (0:12.94) Average Speed [km/h] 47.2 63.0 61.3 58.2 56.4 55.7 Top Speed [km/h] 64.7 65.5 63.0 61.1 57.4 56.5 Avg. Dist. to Rail [m] 8.3 2.4 3.5 2.8 2.5 3.8 Avg. Stride Freq. [Hz] 2.3 2.5 2.4 2.3 2.3 2.3 Avg. Stride Length [m] 5.8 7.1 7.1 6.9 6.8 6.6	Section	Overall	1000m	800m	600m	400m	200m			
Top Speed [km/h] 64.7 65.5 63.0 61.1 57.4 56.5 Avg. Dist. to Rail [m] 8.3 2.4 3.5 2.8 2.5 3.8 Avg. Stride Freq. [Hz] 2.3 2.5 2.4 2.3 2.3 2.3 Avg. Stride Length [m] 5.8 7.1 7.1 6.9 6.8 6.6	Section Times									
Avg. Dist. to Rail [m] 8.3 2.4 3.5 2.8 2.5 3.8 vg. Stride Freq. [Hz] 2.3 2.5 2.4 2.3 2.3 2.3 vg. Stride Length [m] 5.8 7.1 7.1 6.9 6.8 6.6	verage Speed [km/h]	47.2	63.0	61.3	58.2	56.4	55.7			
Avg. Stride Freq. [Hz] 2.3 2.5 2.4 2.3 2.3 2.3 2.3 2.3 2.3 2.3 2.3 2.3 2.3	Top Speed [km/h]	64.7	65.5	63.0	61.1	57.4	56.5			
vg. Stride Length [m] 5.8 7.1 7.1 6.9 6.8 6.6	Avg. Dist. to Rail [m]	8.3	2.4	3.5	2.8	2.5	3.8			
0 3 47.2 6 9 9	vg. Stride Freq. [Hz]	2.3	2.5	2.4	2.3	2.3	2.3			
3 - 47.2 6 - 9 - 9 - 9 - 9 - 9 - 9	vg. Stride Length [m]	5.8	7.1	7.1	6.9	6.8	6.6			
	2 47.2		63	3		61.3		58.2		
	9 9		9			9		9	8	



Report Created: Sat 6 April 2024 17:42 GMT+10

[] Ranking at each section and finish

-:--- No data available at this section

NA No data available



Page 7/11



Horse/Jockey Name Alfa Lily Final Rank 7 Fastest Section Time (Section) Top Speed [km/h] (Section) Race State Alfa Lily 6 Continuous Cont



Toowoomba QLD Professional

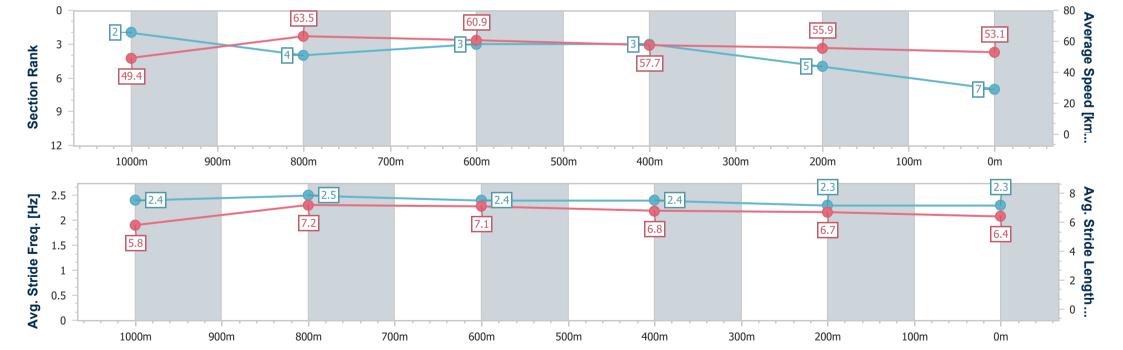
Race 1: TTC MEMBER GARY GARLAND BENCHMARK 70 Handicap - 1200m



06 April 2024 - 17:17

Track Rating: Heavy 9, Weather: Overcast, Rail Position: +5m Entire

Section	Overall	1000m	800m	600m	400m	200m
Section Times	1:17.28 [7] (0:14.60)	1:02.68 [2] (0:11.42)	0:51.26 [4] (0:11.94)	0:39.32 [3] (0:12.73)	0:26.59 [3] (0:13.08)	0:13.51 [5] (0:13.51)
Average Speed [km/h]	49.4	63.5	60.9	57.7	55.9	53.1
Top Speed [km/h]	65.9	65.0	63.3	58.9	57.0	54.4
Avg. Dist. to Rail [m]	5.2	1.8	3.6	3.9	4.0	1.8
Avg. Stride Freq. [Hz]	2.4	2.5	2.4	2.4	2.3	2.3
Avg. Stride Length [m]	5.8	7.2	7.1	6.8	6.7	6.4



Report Created: Sat 6 April 2024 17:42 GMT+10

[] Ranking at each section and finish

-:--- No data available at this section

NA No data available



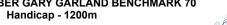
Page 8/11



Horse/Jockey Name	London Point
Final Rank	8
Fastest Section Time (Section)	0:11.46 (1000m)
Top Speed [km/h] (Section)	63.9 (1000m)
Race State	Finished



Race 1: TTC MEMBER GARY GARLAND BENCHMARK 70





06 April 2024 - 17:17

Track Rating: Heavy 9, Weather: Overcast, Rail Position: +5m Entire

Section	Overall	1000m	800m	600m	400m	200m						
Section Times	1:17.88 [8] (0:15.08)	1:02.80 [8] (0:11.46)	0:51.34 [8] (0:12.01)	0:39.33 [8] (0:12.39)	0:26.94 [7] (0:13.07)	0:13.87 [7] (0:13.87)						
verage Speed [km/h]	47.8	63.4	60.5	58.9	55.5	51.8						
Top Speed [km/h]	63.2	63.9	62.5	59.8	59.0	54.4	·					
Avg. Dist. to Rail [m]	8.2	2.1	3.0	2.5	3.2	3.5						
vg. Stride Freq. [Hz]	2.2	2.4	2.3	2.3	2.3	2.2						
vg. Stride Length [m]	6.1	7.4	7.3	7.0	6.8	6.6						
3 - 47.8 6 - 8 9 - 12		8			60.5		7		7		51.8	- 2
1000m	900m	800)m	700m	600m	500m	400m	300m	200m	100m	0m	
2.5 - 2.2 2 - 1.5 - 6.1 1 - 0.5 - 0		7	.4		7.3		7 2.3		6.8		2.2	-

500m

400m

300m

200m

Report Created: Sat 6 April 2024 17:42 GMT+10

900m

800m

700m

600m

1000m

Ranking at each section and finish []

No data available at this section

No data available NA



0m

Page 9/11



Horse/Jockey Name	Substitution
Final Rank	9
Fastest Section Time (Section)	0:11.20 (1000m)
Top Speed [km/h] (Section)	70.6 (Overall)
Race State	Finished



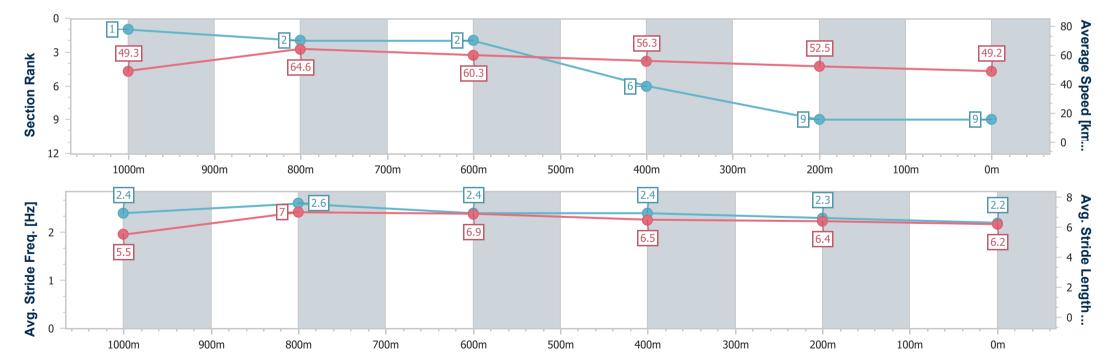
Race 1: TTC MEMBER GARY GARLAND BENCHMARK 70 Handicap - 1200m



06 April 2024 - 17:17

Track Rating: Heavy 9, Weather: Overcast, Rail Position: +5m Entire

	Section	Overall	1000m	800m	600m	400m	200m
	Section Times	1:19.12 [9] (0:14.60)	1:04.52 [1] (0:11.20)	0:53.32 [2] (0:12.04)	0:41.28 [2] (0:12.87)	0:28.41 [6] (0:13.76)	0:14.65 [9] (0:14.65)
Α	verage Speed [km/h]	49.3	64.6	60.3	56.3	52.5	49.2
	Top Speed [km/h]	70.6	67.9	61.5	59.3	55.0	51.9
A	Avg. Dist. to Rail [m]	8.8	2.6	1.9	1.3	1.2	0.5
Δ	vg. Stride Freq. [Hz]	2.4	2.6	2.4	2.4	2.3	2.2
A	vg. Stride Length [m]	5.5	7.0	6.9	6.5	6.4	6.2



Report Created: Sat 6 April 2024 17:42 GMT+10

[] Ranking at each section and finish

-:--- No data available at this section

NA No data available





Horse/Jockey Name	Five Oxford
Final Rank	10
Fastest Section Time (Section)	0:11.40 (1000m)
Top Speed [km/h] (Section)	66.4 (1000m)
Race State	Finished



Race 1: TTC MEMBER GARY GARLAND BENCHMARK 70 Handicap - 1200m



06 April 2024 - 17:17

Track Rating: Heavy 9, Weather: Overcast, Rail Position: +5m Entire

									Entire			
Section	Overall	1000m	800m	600m	400m	200m						
Section Times	1:20.58 [10] (0:14.79)	1:05.79 [5] (0:11.40)	0:54.39 [5] (0:12.16)	0:42.23 [7] (0:12.98)	0:29.25 [10] (0:13.79)	0:15.46 [10] (0:15.46)						
Average Speed [km/h]	48.8	64.0	60.2	56.8	52.9	46.5						
Top Speed [km/h]	65.6	66.4	61.7	59.0	54.6	51.7						
Avg. Dist. to Rail [m]	10.4	4.9	4.3	4.7	2.7	2.0						
Avg. Stride Freq. [Hz]	2.3	2.4	2.4	2.4	2.3	2.1						
vg. Stride Length [m]	5.9	7.4	7.0	6.8	6.5	6.2						
3 - 48.8 5 9 - 12		5			7		56.8		52.9		10	80 Average Speed [km
1000m	900m	800)m	700m	600m	500m	400m	300m	200m	100m	0m	
2.5 2 1.5 0.5 0		7	.4		7 2.4		6.8		6.5		6.2	8 Stride Length
1000m	900m	90	0m	700m	600m	500m	400m	300m	200m	100m	0m	

500m

400m

300m

200m

Report Created: Sat 6 April 2024 17:42 GMT+10

900m

800m

700m

600m

[] Ranking at each section and finish

-:--- No data available at this section

1000m

NA No data available



0m



Race 2: HARVEY NORMAN COMMERCIAL QTIS Three-Year-Old BENCHMARK 60 Handicap - 1100m

06 April 2024 - 17:54



Track Rating: Heavy 9, Weather: Overcast, Rail Position: +5m Entire

Section Field						Overall 1:09.50 (0:08.71)	1000m 1:00.79 (0:11.14)	800m 0:49.65 (0:11.71)	600m 0:37.94 (0:12.26)	400m 0:25.68 (0:12.60)	200m 0:13.08 (0:13.08)		Last 600m 0:37.94	
Rank	TAB	Horse/Jockey	Barrier	Top Speed [km/h]	Fastest Section							Margin		Distance Travelled [m]
1	10	BOAMBEE BEACH	10	65.4	0:08.89	1:09.50 [1]	1:00.61 [4]	0:49.48 [4]	0:37.94 [1]	0:25.68 [1]	0:13.08 [1]	1:09.50	0:37.94	
		Courtney Bellamy		1000m	Overall	(0:08.89)	(0:11.13)	(0:11.54)	(0:12.26)	(0:12.60)	(0:13.08)			
2	12	BORN FEARLESS	12	65.3	0:09.14	1:09.64 [2]	1:00.50 [8]	0:49.25 [7]	0:37.68 [6]	0:25.09 [7]	0:12.58 [3]	0.8L	0:37.68	+1
		Nathan Fazackerley		1000m	Overall	(0:09.14)	(0:11.25)	(0:11.57)	(0:12.59)	(0:12.51)	(0:12.58)			
3	2	GALWAY HUSSLER	2	66.5	0:09.05	1:10.28 [3]	1:01.23 [7]	0:49.98 [6]	0:38.35 [5]	0:25.75 [6]	0:13.16 [4]	4.6L	0:38.35	+11
		Paul Hamblin		1000m	Overall	(0:09.05)	(0:11.25)	(0:11.63)	(0:12.60)	(0:12.59)	(0:13.16)			
4	4	NORTHERNONTAP	4	66.6	0:08.71	1:10.30 [4]	1:01.59 [1]	0:50.39 [2]	0:38.55 [4]	0:26.03 [3]	0:13.35 [2]	4.7L	0:38.55	+9
		Kirk Matheson		1000m	Overall	(0:08.71)	(0:11.20)	(0:11.84)	(0:12.52)	(0:12.68)	(0:13.35)			
5	8	DON'T CHA WISH	8	64.8	0:09.01	1:10.38 [5]	1:01.37 [6]	0:49.81 [8]	0:38.10 [8]	0:25.65 [8]	0:12.97 [7]	5.1L	0:38.10	+7
		Karl Zechner		1000m	Overall	(0:09.01)	(0:11.56)	(0:11.71)	(0:12.45)	(0:12.68)	(0:12.97)			
6	7	ASGOODASYOUGETT	7	64.6	0:09.18	1:10.48 [6]	1:01.30 [9]	0:49.65 [9]	0:38.07 [9]	0:25.62 [10]	0:13.04 [8]	5.6L	0:38.07	+4
		Nozi Tomizawa		800m	Overall	(0:09.18)	(0:11.65)	(0:11.58)	(0:12.45)	(0:12.58)	(0:13.04)			
7	5	TRICKETEER	5	64.8	0:08.74	1:10.59 [7]	1:01.85 [2]	0:50.29 [5]	0:38.56 [7]	0:26.11 [5]	0:13.37 [5]	6.1L	0:38.56	+7
		Emily Lang		1000m	Overall	(0:08.74)	(0:11.56)	(0:11.73)	(0:12.45)	(0:12.74)	(0:13.37)			
8	11	BOOM BOOM BELLA	11	65.0	0:09.35	1:10.87 [8]	1:01.52 [10]	0:49.99 [10]	0:38.41 [10]	0:26.05 [9]	0:13.38 [9]	7.6L	0:38.41	+11
		Dale Smith		800m	Overall	(0:09.35)	(0:11.53)	(0:11.58)	(0:12.36)	(0:12.67)	(0:13.38)			
9	3	LETS DANCE JANDY	3	67.3	0:08.78	1:11.34 [9]	1:02.56 [3]	0:51.49 [1]	0:39.67 [2]	0:27.11 [2]	0:14.12 [6]	10.4L	0:39.67	+10
		Alisha Donald		1000m	Overall	(0:08.78)	(0:11.07)	(0:11.82)	(0:12.56)	(0:12.99)	(0:14.12)			
10	6	VONCOSTENUFF	6	67.6	0:08.97	1:12.68 [10]	1:03.71 [5]	0:52.69 [3]	0:40.95 [3]	0:28.40 [4]	0:14.88 [10]	18.2L	0:40.95	+2
		Georgina Cartwright		1000m	Overall	(0:08.97)	(0:11.02)	(0:11.74)	(0:12.55)	(0:13.52)	(0:14.88)			

Scratched: Black Country (#13), Connewarre (#1), Velvet (#9)

Report Created: Sat 6 April 2024 18:17 GMT+10 (Note: Timing is based on position data)

[] Ranking at each section and finish .:-..- No data available at this section

No data available

NA

SCN Saddle cloth number
DNF Did not finish

DNF Did not finish DNT Did not track



Page 1/11



Horse/Jockey Name	Boambee Beach
Final Rank	1
Fastest Section Time (Section)	0:08.89 (Overall)
Top Speed [km/h] (Section)	65.4 (1000m)
Race State	Finished



Race 2: HARVEY NORMAN COMMERCIAL QTIS Three-Year-Old BENCHMARK 60 Handicap - 1100m



06 April 2024 - 17:54

Track Rating: Heavy 9, Weather: Overcast, Rail Position: +5m

								-	Entire			
Section	Overall	1000m	800m	600m	400m	200m						
Section Times	1:09.50 [1] (0:08.89)	1:00.61 [4] (0:11.13)	0:49.48 [4] (0:11.54)	0:37.94 [1] (0:12.26)	0:25.68 [1] (0:12.60)	0:13.08 [1] (0:13.08)						
verage Speed [km/h]	40.4	65.0	62.5	58.9	57.2	55.0						
Top Speed [km/h]	64.0	65.4	64.8	60.2	58.6	56.1			'			
Avg. Dist. to Rail [m]	5.6	1.0	0.5	1.0	0.5	0.5						
vg. Stride Freq. [Hz]	2.3	2.5	2.4	2.4	2.3	2.3						
vg. Stride Length [m]	4.9	7.2	7.2	6.9	6.8	6.7						
6 9 40.4		4			62.5		58.9		57.2		55	- 2
1000m	900m	800)m	700m	600m	500m	400m	300m	200m	100m	0m	
2.5 2 1.5 1 0.5			2.5		7.2		2.4		2.3		2.3	-

500m

400m

300m

200m

Report Created: Sat 6 April 2024 18:17 GMT+10

900m

800m

700m

600m

Ranking at each section and finish []

No data available at this section -:----

1000m

No data available NA



0m



Horse/Jockey Name	Born Fearless
Final Rank	2
Fastest Section Time (Section)	0:09.14 (Overall)
Top Speed [km/h] (Section)	65.3 (1000m)
Race State	Finished



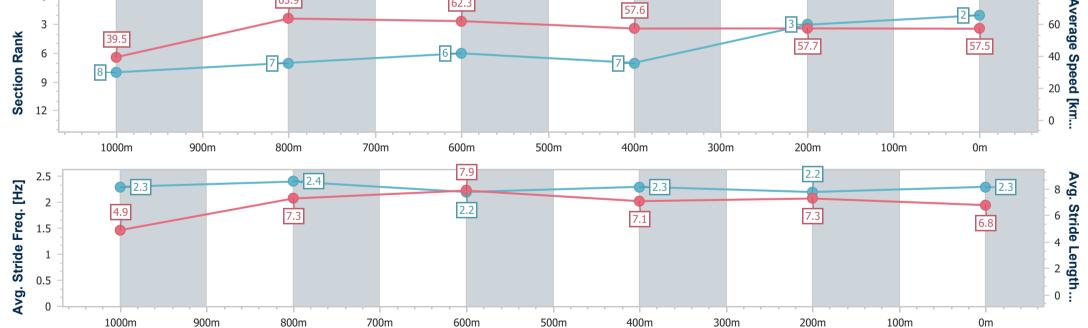
Race 2: HARVEY NORMAN COMMERCIAL QTIS Three-Year-Old BENCHMARK 60 Handicap - 1100m



06 April 2024 - 17:54

Track Rating: Heavy 9, Weather: Overcast, Rail Position: +5m Entire

Section	Overall	1000m	800m	600m	400m	200m				
Section Times	1:09.64 [2] (0:09.14)	1:00.50 [8] (0:11.25)	0:49.25 [7] (0:11.57)	0:37.68 [6] (0:12.59)	0:25.09 [7] (0:12.51)	0:12.58 [3] (0:12.58)				
Average Speed [km/h]	39.5	63.9	62.3	57.6	57.7	57.5				
Top Speed [km/h]	63.3	65.3	63.9	60.5	59.0	59.1				
Avg. Dist. to Rail [m]	2.8	0.4	0.7	1.5	0.9	1.3				
Avg. Stride Freq. [Hz]	2.3	2.4	2.2	2.3	2.2	2.3				
Avg. Stride Length [m]	4.9	7.3	7.9	7.1	7.3	6.8				



Report Created: Sat 6 April 2024 18:17 GMT+10

[] Ranking at each section and finish

-:--- No data available at this section

NA No data available



Page 3/11



Horse/Jockey Name	Galway Hussler
Final Rank	3
Fastest Section Time (Section)	0:09.05 (Overall)
Top Speed [km/h] (Section)	66.5 (1000m)
Race State	Finished



Race 2: HARVEY NORMAN COMMERCIAL QTIS Three-Year-Old BENCHMARK 60 Handicap - 1100m



06 April 2024 - 17:54

Track Rating: Heavy 9, Weather: Overcast, Rail Position: +5m

200m

								rading riodry o, r	Entire	201, 11411 1 0011101		
Section	Overall	1000m	800m	600m	400m	200m						
Section Times	1:10.28 [3] (0:09.05)	1:01.23 [7] (0:11.25)	0:49.98 [6] (0:11.63)	0:38.35 [5] (0:12.60)	0:25.75 [6] (0:12.59)	0:13.16 [4] (0:13.16)						
Average Speed [km/h]	39.8	65.3	62.7	58.4	58.0	54.5						
Top Speed [km/h]	63.7	66.5	65.1	60.8	59.0	57.8						
Avg. Dist. to Rail [m]	10.8	4.7	4.6	4.5	3.8	5.0						
Avg. Stride Freq. [Hz]	2.4	2.2	2.4	2.3	2.4	2.3						
Avg. Stride Length [m]	4.7	8.4	7.2	7.0	6.8	6.6						
0 3 39.8 7 7 9 9 9 9 9 9 9 9 9 9 9 9 9 9 9 9 9		6	3		5		58.4	4	58		54.5	80 Average Speed [km
2.5 2 4.7 2 4.7 2.5 1.5 0.5 0.5 0.5 0.5 0.5 0.5 0.5 0.5 0.5 0	900m		.2	700m	600m	500m	400m 2.3	300m	200m 2.4 6.8	100m	0m	Avg. Stride Length

500m

400m

300m

Report Created: Sat 6 April 2024 18:17 GMT+10

900m

800m

700m

600m

Ranking at each section and finish []

No data available at this section -:----

1000m

No data available NA



0m



Horse/Jockey Name	Northernontap
Final Rank	4
Fastest Section Time (Section)	0:08.71 (Overall)
Top Speed [km/h] (Section)	66.6 (1000m)
Race State	Finished



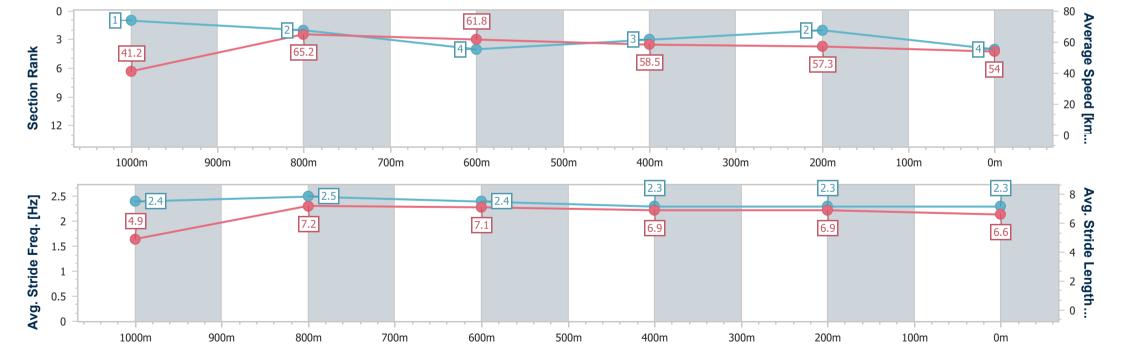
Race 2: HARVEY NORMAN COMMERCIAL QTIS Three-Year-Old BENCHMARK 60 Handicap - 1100m



06 April 2024 - 17:54

Track Rating: Heavy 9, Weather: Overcast, Rail Position: +5m Entire

Section	Overall	1000m	800m	600m	400m	200m			
Section Times	1:10.30 [4] (0:08.71)	1:01.59 [1] (0:11.20)	0:50.39 [2] (0:11.84)	0:38.55 [4] (0:12.52)	0:26.03 [3] (0:12.68)	0:13.35 [2] (0:13.35)			
Average Speed [km/h]	41.2	65.2	61.8	58.5	57.3	54.0			
Top Speed [km/h]	64.1	66.6	64.7	59.6	58.1	56.2			
Avg. Dist. to Rail [m]	9.3	4.6	4.5	3.6	2.1	2.1			
Avg. Stride Freq. [Hz]	2.4	2.5	2.4	2.3	2.3	2.3			
Avg. Stride Length [m]	4.9	7.2	7.1	6.9	6.9	6.6			



Report Created: Sat 6 April 2024 18:17 GMT+10

[] Ranking at each section and finish

-:--- No data available at this section

NA No data available



Page 5/11



Horse/Jockey Name	Don't Cha Wish
Final Rank	5
Fastest Section Time (Section)	0:09.01 (Overall)
Top Speed [km/h] (Section)	64.8 (1000m)
Race State	Finished



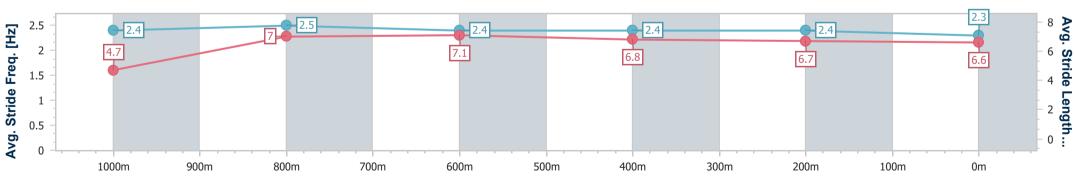
Race 2: HARVEY NORMAN COMMERCIAL QTIS Three-Year-Old BENCHMARK 60 Handicap - 1100m



06 April 2024 - 17:54

Track Rating: Heavy 9, Weather: Overcast, Rail Position: +5m Entire

									,	Entire			
Section	Overall	1000m	800m	600m	400m	200m							
Section Times	1:10.38 [5] (0:09.01)	1:01.37 [6] (0:11.56)	0:49.81 [8] (0:11.71)	0:38.10 [8] (0:12.45)	0:25.65 [8] (0:12.68)	0:12.97 [7] (0:12.97)							
Average Speed [km/h]	40.1	63.5	61.9	58.4	57.3	55.5							
Top Speed [km/h]	64.4	64.8	64.0	60.7	58.5	57.4							
Avg. Dist. to Rail [m]	12.2	5.5	2.7	2.2	2.5	3.5							
Avg. Stride Freq. [Hz]	2.4	2.5	2.4	2.4	2.4	2.3							
Avg. Stride Length [m]	4.7	7.0	7.1	6.8	6.7	6.6							
0 3 - 6 - 6 - 9 - 40.1		8	5		61.9		58.4			57.3		55.5	
1000m	900m	800)m	700m	600m	500m	400m	30	00m	200m	100m	0m	
2.5			2.5		24			2.4		24		2.3	-



Report Created: Sat 6 April 2024 18:17 GMT+10

[] Ranking at each section and finish

-:--- No data available at this section

NA No data available



Page 6/11



Horse/Jockey Name Asgoodasyougett Final Rank 6 Fastest Section Time (Section) 0:09.18 (Overall) Top Speed [km/h] (Section) 64.6 (800m) Race State Finished



Toowoomba QLD Professional

Race 2: HARVEY NORMAN COMMERCIAL QTIS Three-Year-Old BENCHMARK 60 Handicap - 1100m



06 April 2024 - 17:54

Track Rating: Heavy 9, Weather: Overcast, Rail Position: +5m Entire

									Entire			
Section	Overall	1000m	800m	600m	400m	200m						
Section Times	1:10.48 [6] (0:09.18)	1:01.30 [9] (0:11.65)	0:49.65 [9] (0:11.58)	0:38.07 [9] (0:12.45)	0:25.62 [10] (0:12.58)	0:13.04 [8] (0:13.04)						
Average Speed [km/h]	39.0	62.3	62.7	58.4	57.7	55.1						
Top Speed [km/h]	61.8	63.1	64.6	61.6	58.5	56.9						
Avg. Dist. to Rail [m]	5.3	2.4	2.2	2.1	1.7	0.3						
Avg. Stride Freq. [Hz]	2.2	2.3	2.3	2.2	2.2	2.2						
Avg. Stride Length [m]	5.1	7.4	7.6	7.3	7.2	7.0						
0		9			9		10		57.7		55.1	Average Speed [km
2.5	900m		2.3	700m	600m 2.3 7.6	500m	400m 2.2 7.3	300m	200m	100m	0m	Avg. Stride Length

500m

400m

300m

200m

Report Created: Sat 6 April 2024 18:17 GMT+10

900m

800m

700m

600m

[] Ranking at each section and finish

-:--- No data available at this section

1000m

NA No data available



0m

Page 7/11



Horse/Jockey Name	Tricketeer
Final Rank	7
Fastest Section Time (Section)	0:08.74 (Overall)
Top Speed [km/h] (Section)	64.8 (1000m)
Race State	Finished



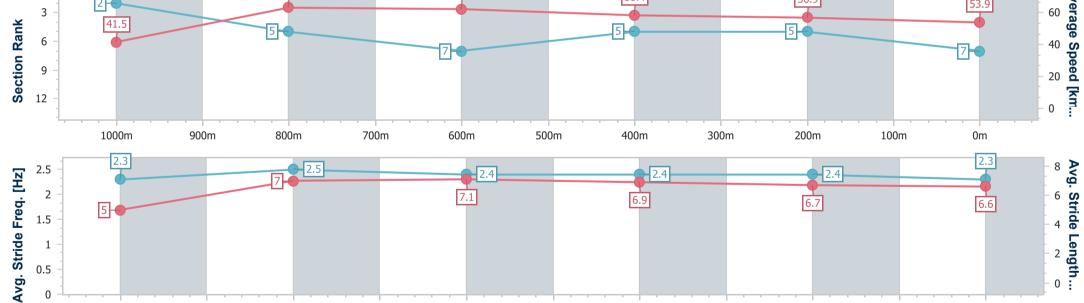
Race 2: HARVEY NORMAN COMMERCIAL QTIS Three-Year-Old BENCHMARK 60 Handicap - 1100m



06 April 2024 - 17:54

Track Rating: Heavy 9, Weather: Overcast, Rail Position: +5m

									Entire		
Section	Overall	1000m	800m	600m	400m	200m					
Section Times	1:10.59 [7] (0:08.74)	1:01.85 [2] (0:11.56)	0:50.29 [5] (0:11.73)	0:38.56 [7] (0:12.45)	0:26.11 [5] (0:12.74)	0:13.37 [5] (0:13.37)					
Average Speed [km/h]	41.5	63.2	62.3	58.4	56.9	53.9					
Top Speed [km/h]	62.4	64.8	64.6	60.5	58.3	56.0					
Avg. Dist. to Rail [m]	7.8	4.2	3.8	2.3	1.5	1.6					
Avg. Stride Freq. [Hz]	2.3	2.5	2.4	2.4	2.4	2.3					
Avg. Stride Length [m]	5.0	7.0	7.1	6.9	6.7	6.6					
3 - 41.5 41.5		63	2		62.3		58.4		56.9	53.9	Average S



500m

400m

300m

200m

Report Created: Sat 6 April 2024 18:17 GMT+10

900m

800m

700m

600m

1000m

[] Ranking at each section and finish

-:--- No data available at this section

NA No data available



0m

100m

Page 8/11



Horse/Jockey Name	Boom Boom Bella
Final Rank	8
Fastest Section Time (Section)	0:09.35 (Overall)
Top Speed [km/h] (Section)	65.0 (800m)
Race State	Finished



Race 2: HARVEY NORMAN COMMERCIAL QTIS Three-Year-Old BENCHMARK 60 Handicap - 1100m



06 April 2024 - 17:54

Track Rating: Heavy 9, Weather: Overcast, Rail Position: +5m Entire

Section	Overall	1000m	800m	600m	400m	200m						
Section Times	1:10.87 [8] (0:09.35)	1:01.52 [10] (0:11.53)	0:49.99 [10] (0:11.58)	0:38.41 [10] (0:12.36)	0:26.05 [9] (0:12.67)	0:13.38 [9] (0:13.38)						
Average Speed [km/h]	38.6	63.5	62.8	59.5	57.6	54.0						
Top Speed [km/h]	61.9	64.9	65.0	61.9	58.8	58.0		'	'			
Avg. Dist. to Rail [m]	8.2	4.8	3.6	3.9	4.3	4.2						
Avg. Stride Freq. [Hz]	2.3	2.5	2.5	2.4	2.4	2.3		'	'			
Avg. Stride Length [m]	4.8	7.1	7.1	6.9	6.6	6.5						
3 - 38.6 9 9 12 - 10		10			10		9		9		8	Average Speed [km
1000m 2.5 2.5 1.5 0.5	900m	800	2.5	700m	600m 2.5 7.1	500m	400m 2.4 6.9	300m	200m	100m	0m 2.3 6.5	8 6 4 2 2 0

500m

400m

300m

200m

Report Created: Sat 6 April 2024 18:17 GMT+10

900m

800m

700m

600m

[] Ranking at each section and finish

-:--- No data available at this section

1000m

NA No data available



0m

Page 9/11



Horse/Jockey Name	Lets Dance Jandy
Final Rank	9
Fastest Section Time (Section)	0:08.78 (Overall)
Top Speed [km/h] (Section)	67.3 (1000m)
Race State	Finished



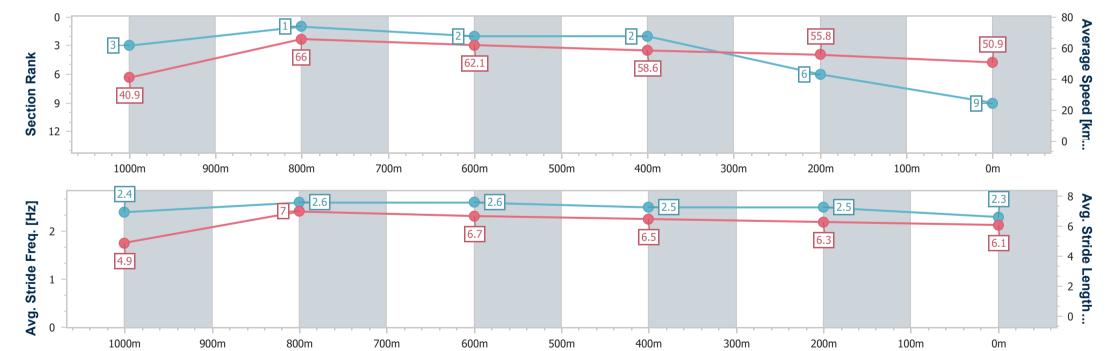
Race 2: HARVEY NORMAN COMMERCIAL QTIS Three-Year-Old BENCHMARK 60 Handicap - 1100m



06 April 2024 - 17:54

Track Rating: Heavy 9, Weather: Overcast, Rail Position: +5m Entire

Section	Overall	1000m	800m	600m	400m	200m
Section Times	1:11.34 [9] (0:08.78)	1:02.56 [3] (0:11.07)	0:51.49 [1] (0:11.82)	0:39.67 [2] (0:12.56)	0:27.11 [2] (0:12.99)	0:14.12 [6] (0:14.12)
Average Speed [km/h]	40.9	66.0	62.1	58.6	55.8	50.9
Top Speed [km/h]	64.8	67.3	64.1	60.0	58.7	54.2
Avg. Dist. to Rail [m]	7.2	3.6	5.5	4.5	2.3	1.3
Avg. Stride Freq. [Hz]	2.4	2.6	2.6	2.5	2.5	2.3
Avg. Stride Length [m]	4.9	7.0	6.7	6.5	6.3	6.1



Report Created: Sat 6 April 2024 18:17 GMT+10

[] Ranking at each section and finish

-:--- No data available at this section

NA No data available



Page 10/11



Horse/Jockey Name	Voncostenuff
Final Rank	10
Fastest Section Time (Section)	0:08.97 (Overall)
Top Speed [km/h] (Section)	67.6 (1000m)
Race State	Finished



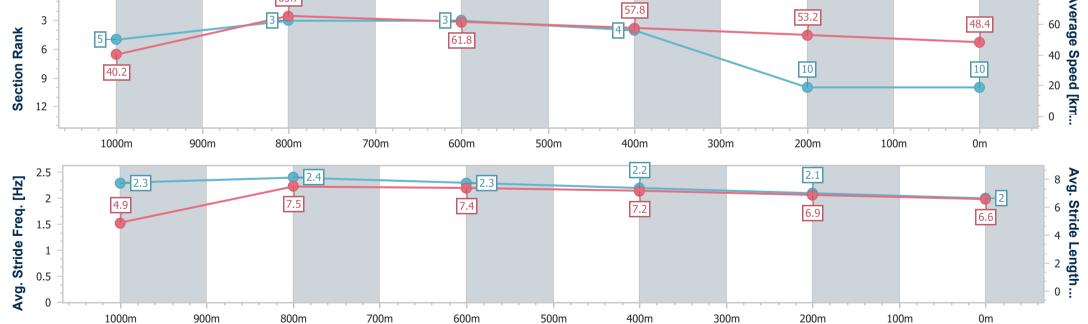
Race 2: HARVEY NORMAN COMMERCIAL QTIS Three-Year-Old BENCHMARK 60 Handicap - 1100m



06 April 2024 - 17:54

Track Rating: Heavy 9, Weather: Overcast, Rail Position: +5m Entire

Section	Overall	1000m	800m	600m	400m	200m				
Section Times	1:12.68 [10] (0:08.97)	1:03.71 [5] (0:11.02)	0:52.69 [3] (0:11.74)	0:40.95 [3] (0:12.55)	0:28.40 [4] (0:13.52)	0:14.88 [10] (0:14.88)				
Average Speed [km/h]	40.2	65.7	61.8	57.8	53.2	48.4				
Top Speed [km/h]	65.4	67.6	64.5	60.1	56.4	51.2		'		
Avg. Dist. to Rail [m]	7.7	1.4	2.7	1.7	0.3	0.2				
Avg. Stride Freq. [Hz]	2.3	2.4	2.3	2.2	2.1	2.0				
Avg. Stride Length [m]	4.9	7.5	7.4	7.2	6.9	6.6				



Report Created: Sat 6 April 2024 18:17 GMT+10

[] Ranking at each section and finish

-:--- No data available at this section

NA No data available



Page 11/11



Race 3: LASER CLINICS AUSTRALIA Colts, Geldings & Entires BENCHMARK 60 Handicap - 1000m

06 April 2024 - 18:31



Track Rating: Heavy 9, Weather: Overcast, Rail Position: +5m Entire

Section Field		5				Overall 1:02.35 (0:14.24)	800m 0:48.11 (0:10.93)	600m 0:37.18 (0:11.88)	400m 0:25.30 (0:12.21)	200m 0:13.09 (0:13.09)		Last 600m 0:37.18	
Rank	TAE	B Horse/Jockey	Barrier	Top Speed [km/h]	Fastest Section						Margin		Distance Travelled [m]
1	9	MACHINE HEAD	9	68.6	0:10.84	1:02.35 [1]	0:48.02 [2]	0:37.18 [1]	0:25.30 [1]	0:13.09 [1]	1:02.35	0:37.18	
		Alisha Donald		800m	800m	(0:14.33)	(0:10.84)	(0:11.88)	(0:12.21)	(0:13.09)			
2	2	FIRST PEOPLES	2	66.7	0:10.89	1:03.62 [2]	0:48.91 [7]	0:38.02 [5]	0:26.06 [5]	0:13.48 [3]	7.5L	0:38.02	-3
		Nathan Fazackerley		800m	800m	(0:14.71)	(0:10.89)	(0:11.96)	(0:12.58)	(0:13.48)			
3	10	NEARA REWARD	10	67.2	0:11.27	1:03.69 [3]	0:49.10 [6]	0:37.83 [7]	0:25.86 [7]	0:13.36 [6]	7.8L	0:37.83	+11
		Emily Lang		Overall	800m	(0:14.59)	(0:11.27)	(0:11.97)	(0:12.50)	(0:13.36)			
4	12	MISHANI PERSUASION	12	65.4	0:11.33	1:03.87 [4]	0:49.01 [9]	0:37.68 [9]	0:25.74 [9]	0:13.04 [8]	8.8L	0:37.68	+6
		Kenji Yoshida		Overall	800m	(0:14.86)	(0:11.33)	(0:11.94)	(0:12.70)	(0:13.04)			
5	1	MASTER GEE	1	67.5	0:11.02	1:03.95 [5]	0:49.71 [1]	0:38.69 [2]	0:26.77 [2]	0:14.01 [2]	9.3L	0:38.69	+6
		Yvette Lewis		Overall	800m	(0:14.24)	(0:11.02)	(0:11.92)	(0:12.76)	(0:14.01)			
6	11	SMILING ZAC	11	67.5	0:11.05	1:04.18 [6]	0:49.70 [4]	0:38.65 [4]	0:26.67 [4]	0:13.90 [5]	10.6L	0:38.65	+10
		Nozi Tomizawa		800m	800m	(0:14.48)	(0:11.05)	(0:11.98)	(0:12.77)	(0:13.90)			
7	3	GULF COUNTRY	3	65.3	0:11.28	1:04.44 [7]	0:49.44 [10]	0:38.16 [10]	0:26.01 [10]	0:13.33 [10]	12.1L	0:38.16	+8
		Paul Hamblin		800m	800m	(0:15.00)	(0:11.28)	(0:12.15)	(0:12.68)	(0:13.33)			
8	6	RECANATI	6	68.8	0:10.92	1:04.76 [8]	0:50.33 [3]	0:39.41 [3]	0:27.45 [3]	0:14.54 [4]	13.9L	0:39.41	+8
		Georgina Cartwright		Overall	800m	(0:14.43)	(0:10.92)	(0:11.96)	(0:12.91)	(0:14.54)			
9	8	RICCARDO	8	63.8	0:11.45	1:04.77 [9]	0:50.06 [8]	0:38.61 [8]	0:26.64 [8]	0:13.82 [9]	14L	0:38.61	-1
		Kirk Matheson		Overall	800m	(0:14.71)	(0:11.45)	(0:11.97)	(0:12.82)	(0:13.82)			
10	5	BUCKALTIUS	5	67.3	0:11.14	1:04.91 [10]	0:50.39 [5]	0:39.25 [6]	0:27.21 [6]	0:14.34 [7]	14.8L	0:39.25	+7
		Karl Zechner		800m	800m	(0:14.52)	(0:11.14)	(0:12.04)	(0:12.87)	(0:14.34)			

Scratched: Lets Dance Jandy (#7), Writtle (#4), Pack Of Wolves (#13), Scruff'n'stuff (#14)

Report Created: Sat 6 April 2024 18:46 GMT+10 (Note: Timing is based on position data)

[] Ranking at each section and finish .:-..- No data available at this section

No data available

NA

SCN Saddle cloth number
DNF Did not finish
DNT Did not track



Page 1/11



Horse/Jockey Name	Machine Head
Final Rank	1
Fastest Section Time (Section)	0:10.84 (800m)
Top Speed [km/h] (Section)	68.6 (800m)
Race State	Finished



Race 3: LASER CLINICS AUSTRALIA Colts, Geldings & Entires BENCHMARK 60 Handicap - 1000m



06 April 2024 - 18:31

Track Rating: Heavy 9, Weather: Overcast, Rail Position: +5m Entire

200m

Section	Overall	800m	600m	400m	200m							
Section Times	1:02.35 [1] (0:14.33)	0:48.02 [2] (0:10.84)	0:37.18 [1] (0:11.88)	0:25.30 [1] (0:12.21)	0:13.09 [1] (0:13.09)							
Average Speed [km/h]	50.5	66.2	60.6	58.9	54.9							
Top Speed [km/h]	66.2	68.6	62.9	60.5	58.0							
Avg. Dist. to Rail [m]	4.8	1.0	0.3	0.4	0.5							
Avg. Stride Freq. [Hz]	2.5	2.5	2.4	2.4	2.3							
Avg. Stride Length [m]	5.7	7.3	6.9	6.8	6.6							
Oection Rank 3 - 200			66.2			60.6			58.9		54.9	80 Average Speed [km
800m 2.5		00m	600m		00m	400m 2.4 6.9	30	Om	200m	100m	0m 2.3 6.6	8 6 4 Length

400m

300m

Report Created: Sat 6 April 2024 18:46 GMT+10

700m

600m

500m

[] Ranking at each section and finish

-:--- No data available at this section

800m

NA No data available



0m

Page 2/11



Horse/Jockey Name First Peoples Final Rank 2 Fastest Section Time (Section) 0:10.89 (800m) Top Speed [km/h] (Section) 66.7 (800m) Race State Finished



Toowoomba QLD Professional

Race 3: LASER CLINICS AUSTRALIA Colts, Geldings & Entires BENCHMARK 60 Handicap - 1000m



06 April 2024 - 18:31

Track Rating: Heavy 9, Weather: Overcast, Rail Position: +5m Entire

Section	Overall	800m	600m	400m	200m						
Section Times	1:03.62 [2] (0:14.71)	0:48.91 [7] (0:10.89)	0:38.02 [5] (0:11.96)	0:26.06 [5] (0:12.58)	0:13.48 [3] (0:13.48)						
Average Speed [km/h]	48.8	65.6	60.2	56.9	53.5						
Top Speed [km/h]	66.5	66.7	64.4	58.6	55.6						
Avg. Dist. to Rail [m]	2.9	1.9	0.4	0.7	0.3						
Avg. Stride Freq. [Hz]	2.3	2.4	2.3	2.3	2.2						
Avg. Stride Length [m]	5.8	7.6	7.1	7.0	6.7						
0 3 48.8 49.8 9 12 15 15 15 15 15 15 15 15 15 15 15 15 15			65.6			5		56.9		53.5	Average Speed [km
800m 2.5 2.5 2.3 2.3 2.3 2.3		00m	600m		00m	400m	300	200m	100m	0m 2.2 6.7	Avg. Stride Length

400m

300m

200m

Report Created: Sat 6 April 2024 18:46 GMT+10

700m

600m

500m

[] Ranking at each section and finish

-:--- No data available at this section

800m

NA No data available



0m

Page 3/11



Horse/Jockey Name	Neara Reward
Final Rank	3
Fastest Section Time (Section)	0:11.27 (800m)
Top Speed [km/h] (Section)	67.2 (Overall)
Race State	Finished



Race 3: LASER CLINICS AUSTRALIA Colts, Geldings & Entires BENCHMARK 60 Handicap - 1000m



06 April 2024 - 18:31

Track Rating: Heavy 9, Weather: Overcast, Rail Position: +5m Entire

o	0 "	000	000	100	222							
Section	Overall	800m	600m	400m	200m							
Section Times	1:03.69 [3] (0:14.59)	0:49.10 [6] (0:11.27)	0:37.83 [7] (0:11.97)	0:25.86 [7] (0:12.50)	0:13.36 [6] (0:13.36)							
Average Speed [km/h]	49.8	64.5	61.6	58.4	53.8							
Top Speed [km/h]	67.2	65.7	63.3	60.3	56.7							
Avg. Dist. to Rail [m]	5.6	3.1	3.9	4.3	4.9							
Avg. Stride Freq. [Hz]	2.4	2.4	2.4	2.4	2.2							
Avg. Stride Length [m]	5.8	7.4	7.3	6.9	6.6							
Oection Rank 3 - 49.8 6 - 6 - 6 - 6 - 6 - 6 - 6 - 6 - 6 - 6			7			7			58.4		53.8	Average Speed [km
800m 2.5 2.4 2.4 2.4 2.5 3.8 3.8 3.8 3.8 3.8 3.8 3.8 3		00m	600m		00m	400m	30	10m	200m 2.4 6.9	100m	0m 2.2 6.6	Avg. Stride Length

400m

300m

200m

Report Created: Sat 6 April 2024 18:46 GMT+10

700m

600m

500m

[] Ranking at each section and finish

-:--- No data available at this section

800m

NA No data available



0m

Page 4/11



Horse/Jockey Name	Mishani Persuasion
Final Rank	4
Fastest Section Time (Section)	0:11.33 (800m)
Top Speed [km/h] (Section)	65.4 (Overall)
Race State	Finished



Race 3: LASER CLINICS AUSTRALIA Colts, Geldings & Entires BENCHMARK 60 Handicap - 1000m



06 April 2024 - 18:31

Track Rating: Heavy 9, Weather: Overcast, Rail Position: +5m Entire

Section	Overall	800m	600m	400m	200m						
Section Times	1:03.87 [4] (0:14.86)	0:49.01 [9] (0:11.33)	0:37.68 [9] (0:11.94)	0:25.74 [9] (0:12.70)	0:13.04 [8] (0:13.04)						
Average Speed [km/h]	48.6	63.6	61.3	57.1	55.4						
Top Speed [km/h]	65.4	65.3	64.3	58.5	58.3						
Avg. Dist. to Rail [m]	3.2	0.9	2.7	3.1	4.1						
Avg. Stride Freq. [Hz]	2.2	2.3	2.3	2.2	2.2						
Avg. Stride Length [m]	6.3	7.6	7.4	7.1	6.9						
8 0 48.6 9 9 9 9 9 9 9 9 9 9 9 9 9 9 9 9 9 9 9			9			9		57.1		55.4	60 Speed [km
800m 2.5 1.5 0.5 0.5 0.5 0.5		00m	600m		00m	400m	300m	200m 2.2 7.1	100m	0m	Avg. Stride Length

400m

300m

200m

Report Created: Sat 6 April 2024 18:46 GMT+10

700m

600m

500m

800m

[] Ranking at each section and finish

:--.-- No data available at this section

NA No data available



0m



Horse/Jockey Name	Master Gee
Final Rank	5
Fastest Section Time (Section)	0:11.02 (800m)
Top Speed [km/h] (Section)	67.5 (Overall)
Race State	Finished



Race 3: LASER CLINICS AUSTRALIA Colts, Geldings & Entires BENCHMARK 60 Handicap - 1000m



06 April 2024 - 18:31

Track Rating: Heavy 9, Weather: Overcast, Rail Position: +5m

200m

									Entire		
Section	Overall	800m	600m	400m	200m						
Section Times	1:03.95 [5] (0:14.24)	0:49.71 [1] (0:11.02)	0:38.69 [2] (0:11.92)	0:26.77 [2] (0:12.76)	0:14.01 [2] (0:14.01)						
Average Speed [km/h]	51.3	65.4	60.9	56.9	51.3						
Top Speed [km/h]	67.5	67.4	63.2	59.5	55.0						
vg. Dist. to Rail [m]	6.7	1.1	1.5	1.5	0.7						
vg. Stride Freq. [Hz]	2.5	2.6	2.5	2.4	2.3						
/g. Stride Length [m]	5.7	7.0	6.7	6.5	6.2						
6 - 9 - 12 - 15 - 15			65.4			60.9		56.9		5	- 8 - 6 - 4 - 2 - 0
800m	7	00m	600m	50	00m	400m	300m	200m	100m	0m	
2 - 2.5			7 2.6			6.7		6.5		6.2	

400m

300m

Report Created: Sat 6 April 2024 18:46 GMT+10

700m

600m

500m

Ranking at each section and finish []

No data available at this section -:----

800m

No data available NA

Avg. Stride Freq.



0m



Horse/Jockey Name	Smiling Zac
Final Rank	6
Fastest Section Time (Section)	0:11.05 (800m)
Top Speed [km/h] (Section)	67.5 (800m)
Race State	Finished



Race 3: LASER CLINICS AUSTRALIA Colts, Geldings & Entires BENCHMARK 60 Handicap - 1000m



06 April 2024 - 18:31

Track Rating: Heavy 9, Weather: Overcast, Rail Position: +5m Entire

Section	Overall	800m	600m	400m	200m								
Section Times	1:04.18 [6] (0:14.48)	0:49.70 [4] (0:11.05)	0:38.65 [4] (0:11.98)	0:26.67 [4] (0:12.77)	0:13.90 [5] (0:13.90)								
Average Speed [km/h]	50.4	65.5	61.2	57.1	51.8								
Top Speed [km/h]	66.6	67.5	64.0	59.3	54.7								
Avg. Dist. to Rail [m]	5.2	2.3	3.2	4.3	4.8								
Avg. Stride Freq. [Hz]	2.5	2.5	2.4	2.4	2.3					'			
Avg. Stride Length [m]	5.7	7.2	7.0	6.6	6.2								
3 - 4 - 50.4 9 - 12 - 15 - 15 - 15 - 15 - 15 - 15 - 15			4			4			5			51.8	80 Average Speed [km
800m	70	00m	600m	50	00m	400m	30	0m	200m	100m	1	0m	
2.5 - 2.5 -			7.2]		7 2.4			6.6			6.2	8 6 4 2 0

400m

300m

200m

Report Created: Sat 6 April 2024 18:46 GMT+10

700m

600m

500m

[] Ranking at each section and finish

-:--- No data available at this section

800m

NA No data available



0m

Page 7/11



Horse/Jockey Name	Gulf Country
Final Rank	7
Fastest Section Time (Section)	0:11.28 (800m)
Top Speed [km/h] (Section)	65.3 (800m)
Race State	Finished



Race 3: LASER CLINICS AUSTRALIA Colts, Geldings & Entires BENCHMARK 60 Handicap - 1000m



06 April 2024 - 18:31

Track Rating: Heavy 9, Weather: Overcast, Rail Position: +5m Entire

									Entité			
Section	Overall	800m	600m	400m	200m							
Section Times	1:04.44 [7] (0:15.00)	0:49.44 [10] (0:11.28)	0:38.16 [10] (0:12.15)	0:26.01 [10] (0:12.68)	0:13.33 [10] (0:13.33)			'				
Average Speed [km/h]	48.3	64.0	60.2	57.4	54.2							
Top Speed [km/h]	65.3	65.3	63.3	59.4	56.1							
Avg. Dist. to Rail [m]	3.4	1.5	2.4	4.0	3.4							
Avg. Stride Freq. [Hz]	2.4	2.5	2.4	2.4	2.3							
vg. Stride Length [m]	5.7	7.2	7.0	6.7	6.5							
0 3 48.3 6 9 12 15 800m	70	00m	10 600m	5(00m	10 400m	300m	57.4 10 200m	100	0m	54.2 0m	- 40 open
2.5 - 2.4 2 - 1.5 - 5.7 1 - 0.5 - 0			7.2			7 2.4		6.7	4		6.5	8 8 6 Stride Length
0	7	700m	600m	5	00m	400m	300m	200m	10	00m	0m	

Report Created: Sat 6 April 2024 18:46 GMT+10

[] Ranking at each section and finish

:--.-- No data available at this section

NA No data available



Page 8/11



Horse/Jockey Name Recanati Final Rank Fastest Section Time (Section) Top Speed [km/h] (Section) Race State Recanati 8 0:10.92 (800m) Finished



Toowoomba QLD Professional

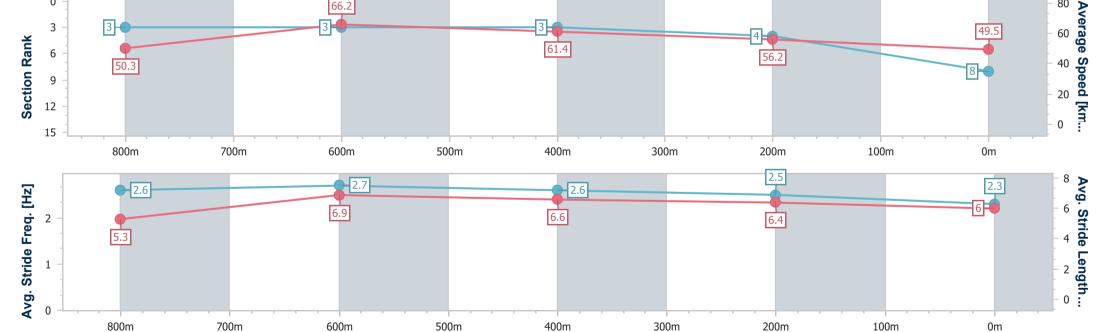
Race 3: LASER CLINICS AUSTRALIA Colts, Geldings & Entires BENCHMARK 60 Handicap - 1000m



06 April 2024 - 18:31

Track Rating: Heavy 9, Weather: Overcast, Rail Position: +5m Entire

Section	Overall	800m	600m	400m	200m
Section Times	1:04.76 [8] (0:14.43)	0:50.33 [3] (0:10.92)	0:39.41 [3] (0:11.96)	0:27.45 [3] (0:12.91)	0:14.54 [4] (0:14.54)
Average Speed [km/h]	50.3	66.2	61.4	56.2	49.5
Top Speed [km/h]	68.8	68.5	65.3	58.4	53.6
Avg. Dist. to Rail [m]	5.8	1.1	3.9	2.7	3.5
Avg. Stride Freq. [Hz]	2.6	2.7	2.6	2.5	2.3
Avg. Stride Length [m]	5.3	6.9	6.6	6.4	6.0



Report Created: Sat 6 April 2024 18:46 GMT+10

[] Ranking at each section and finish

-:--- No data available at this section

NA No data available



Page 9/11



Horse/Jockey Name Riccardo Final Rank 9 Fastest Section Time (Section) 0:11.45 (800m) Top Speed [km/h] (Section) 63.8 (Overall) Race State Finished



Toowoomba QLD Professional

Race 3: LASER CLINICS AUSTRALIA Colts, Geldings & Entires BENCHMARK 60 Handicap - 1000m



06 April 2024 - 18:31

Track Rating: Heavy 9, Weather: Overcast, Rail Position: +5m Entire

Section	Overall	800m	600m	400m	200m							
Section Times	1:04.77 [9] (0:14.71)	0:50.06 [8] (0:11.45)	0:38.61 [8] (0:11.97)	0:26.64 [8] (0:12.82)	0:13.82 [9] (0:13.82)							
Average Speed [km/h]	49.2	62.5	59.9	56.1	52.2							
Top Speed [km/h]	63.8	63.6	62.4	58.1	55.0							
Avg. Dist. to Rail [m]	2.7	1.0	0.8	0.6	2.1							
Avg. Stride Freq. [Hz]	2.4	2.5	2.4	2.3	2.2							
Avg. Stride Length [m]	5.6	7.0	6.9	6.7	6.4							
Oection Rank 9 12 15			62.5			59.9			9		52.2	Average Speed [km
800m 2.5		00m	600m	_	00m	400m 2.4 6.9	30	0m	200m 2.3 6.7	100m	0m 2.2 6.4	Avg. Stride Length

400m

300m

200m

Report Created: Sat 6 April 2024 18:46 GMT+10

700m

600m

500m

[] Ranking at each section and finish

-:--- No data available at this section

800m

NA No data available



0m



Horse/Jockey Name	Buckaltius
Final Rank	10
Fastest Section Time (Section)	0:11.14 (800m)
Top Speed [km/h] (Section)	67.3 (800m)
Race State	Finished



Race 3: LASER CLINICS AUSTRALIA Colts, Geldings & Entires BENCHMARK 60 Handicap - 1000m



06 April 2024 - 18:31

Track Rating: Heavy 9, Weather: Overcast, Rail Position: +5m Entire

Section	Overall	800m	600m	400m	200m							
Section Times	1:04.91 [10] (0:14.52)	0:50.39 [5] (0:11.14)	0:39.25 [6] (0:12.04)	0:27.21 [6] (0:12.87)	0:14.34 [7] (0:14.34)							
Average Speed [km/h]	49.9	65.1	60.7	56.5	50.1							
Top Speed [km/h]	65.8	67.3	64.1	58.5	53.9						·	
Avg. Dist. to Rail [m]	3.1	2.0	3.2	1.8	0.6							
Avg. Stride Freq. [Hz]	2.4	2.5	2.4	2.3	2.1						·	
Avg. Stride Length [m]	5.8	7.4	7.1	7.0	6.4							
3 - Section Rank 6 - 49.9 9 12 - 15 - 15 - 15 - 15 - 15 - 15 - 15 -			6			6			7		50.1	80 Average Speed [km
800m	70	00m	600m	50	00m	400m	300)m	200m	100m	0m	
2.5 - 2.8 -	4		7.4]		7.1			7.		6.4	Avg. Stride Length

400m

300m

200m

Report Created: Sat 6 April 2024 18:46 GMT+10

700m

600m

500m

[] Ranking at each section and finish

-:--- No data available at this section

800m

NA No data available



0m

Page 11/11



Race 4: GERRY BROWN'S TYRE ACCESSORIES Fillies & Mares BENCHMARK 60 Handicap - 1000m

06 April 2024 - 19:08



Track Rating: Heavy 9, Weather: Overcast, Rail Position: +5m Entire

Sectio Field 1		3				Overall 1:03.12 (0:14.69)	800m 0:48.43 (0:11.57)	600m 0:36.86 (0:12.31)	400m 0:24.55 (0:12.27)	200m 0:12.28 (0:12.28)		Last 600m 0:36.86	
Rank	TAB	Horse/Jockey	Barrier	Top Speed [km/h]	Fastest Section						Margin		Distance Travelled [m]
1	7	ARDERN	7	66.1	0:11.48	1:03.12 [1]	0:48.26 [3]	0:36.78 [2]	0:24.45 [2]	0:12.28 [1]	1:03.12	0:36.78	
		Emily Lang		Overall	800m	(0:14.86)	(0:11.48)	(0:12.33)	(0:12.17)	(0:12.28)			
2	10	GRANDEUR ROSE	10	63.8	0:11.73	1:03.18 [2]	0:48.49 [1]	0:36.76 [3]	0:24.35 [3]	0:12.16 [4]	0.3L	0:36.76	-3
		Karl Zechner		Overall	800m	(0:14.69)	(0:11.73)	(0:12.41)	(0:12.19)	(0:12.16)			
3	4	FROZEN MISS	4	68.4	0:11.39	1:03.24 [3]	0:47.99 [5]	0:36.60 [4]	0:24.30 [4]	0:12.32 [3]	0.5L	0:36.60	-10
		Georgina Cartwright		Overall	800m	(0:15.25)	(0:11.39)	(0:12.30)	(0:11.98)	(0:12.32)			
4	2	EMILEE'S EMPIRE	2	65.8	0:11.56	1:03.28 [4]	0:48.58 [2]	0:37.02 [1]	0:24.71 [1]	0:12.42 [2]	0.7L	0:37.02	-3
		Yvette Lewis		Overall	800m	(0:14.70)	(0:11.56)	(0:12.31)	(0:12.29)	(0:12.42)			
5	6	DREAM LANTERN	6	64.5	0:11.71	1:03.54 [5]	0:48.28 [6]	0:36.57 [7]	0:24.15 [8]	0:12.09 [7]	2.2L	0:36.57	-9
		Kirk Matheson		Overall	800m	(0:15.26)	(0:11.71)	(0:12.42)	(0:12.06)	(0:12.09)			
6	5	TOP BABE	5	63.8	0:11.54	1:03.60 [6]	0:48.40 [4]	0:36.86 [5]	0:24.60 [5]	0:12.40 [5]	2.5L	0:36.86	-12
		Stacey Callow		800m	800m	(0:15.20)	(0:11.54)	(0:12.26)	(0:12.20)	(0:12.40)			
7	9	COTTON CAPER	9	64.1	0:11.40	1:03.68 [7]	0:47.97 [8]	0:36.57 [8]	0:24.30 [7]	0:12.04 [8]	2.8L	0:36.57	-9
		Courtney Bellamy		Overall	800m	(0:15.71)	(0:11.40)	(0:12.27)	(0:12.26)	(0:12.04)			
8	3	MONTANA LADY	3	65.9	0:11.45	1:04.02 [8]	0:48.56 [7]	0:37.11 [6]	0:24.79 [6]	0:12.70 [6]	4.8L	0:37.11	-7
		Alisha Donald		Overall	800m	(0:15.46)	(0:11.45)	(0:12.32)	(0:12.09)	(0:12.70)			

Scratched: The Real Saint (#8), Top Bird (#1)

Report Created: Sat 6 April 2024 19:24 GMT+10

[] Ranking at each section and finish .:-..- No data available at this section

NA No data available

SCN Saddle cloth number
DNF Did not finish

DNF Did not finishDNT Did not track

(Note: Timing is based on position data)





Horse/Jockey Name	Ardern
Final Rank	1
Fastest Section Time (Section)	0:11.48 (800m)
Top Speed [km/h] (Section)	66.1 (Overall)
Race State	Finished



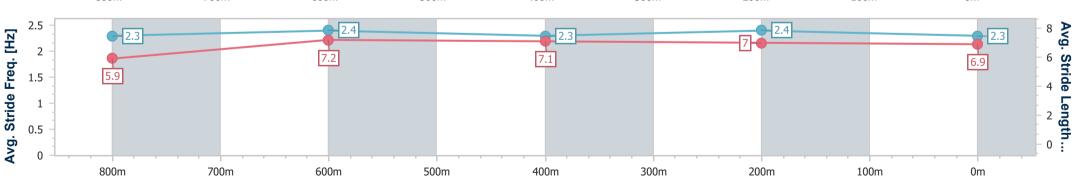
Race 4: GERRY BROWN'S TYRE ACCESSORIES Fillies & Mares BENCHMARK 60 Handicap - 1000m



06 April 2024 - 19:08

Track Rating: Heavy 9, Weather: Overcast, Rail Position: +5m Entire

										Entire		
Section	Overall	800m	600m	400m	200m							
Section Times	1:03.12 [1] (0:14.86)	0:48.26 [3] (0:11.48)	0:36.78 [2] (0:12.33)	0:24.45 [2] (0:12.17)	0:12.28 [1] (0:12.28)							
verage Speed [km/h]	49.2	63.1	59.0	59.5	58.8							
Top Speed [km/h]	66.1	66.1	60.2	60.5	60.9					'		
vg. Dist. to Rail [m]	7.1	2.5	1.8	1.5	2.4							
vg. Stride Freq. [Hz]	2.3	2.4	2.3	2.4	2.3					'		
/g. Stride Length [m]	5.9	7.2	7.1	7.0	6.9							
2 - 4 - 49.2 6 - 8 - 10 -			63.1			59			59.5		58.8	- 60 - 40 - 20 - 0
800m	70	00m	600m	50)0m	400m	30)0m	200m	100m	0m	
25 -				1								



Report Created: Sat 6 April 2024 19:24 GMT+10

[] Ranking at each section and finish

-:--- No data available at this section

NA No data available





Horse/Jockey Name	Grandeur Rose
Final Rank	2
Fastest Section Time (Section)	0:11.73 (800m)
Top Speed [km/h] (Section)	63.8 (Overall)
Race State	Finished



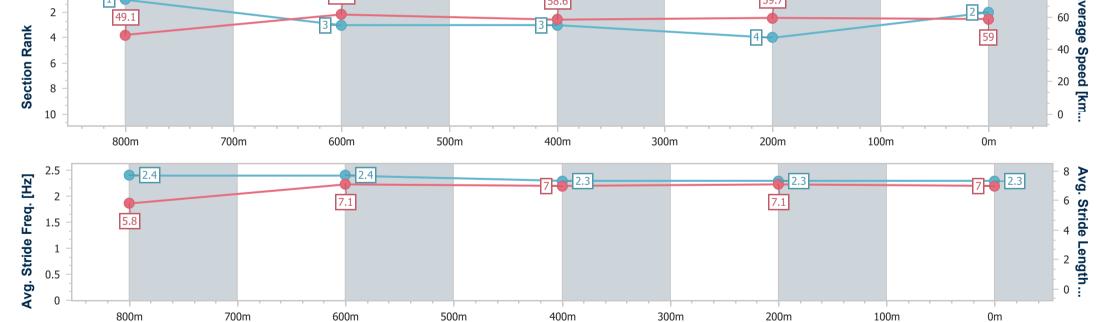
Race 4: GERRY BROWN'S TYRE ACCESSORIES Fillies & Mares BENCHMARK 60 Handicap - 1000m



06 April 2024 - 19:08

Track Rating: Heavy 9, Weather: Overcast, Rail Position: +5m Entire

Section	Overall	800m	600m	400m	200m					
Section Times	1:03.18 [2] (0:14.69)	0:48.49 [1] (0:11.73)	0:36.76 [3] (0:12.41)	0:24.35 [3] (0:12.19)	0:12.16 [4] (0:12.16)					
Average Speed [km/h]	49.1	61.8	58.6	59.7	59.0					
Top Speed [km/h]	63.8	62.4	60.7	60.5	60.2					
Avg. Dist. to Rail [m]	3.5	1.7	2.0	2.3	0.8					
Avg. Stride Freq. [Hz]	2.4	2.4	2.3	2.3	2.3					
Avg. Stride Length [m]	5.8	7.1	7.0	7.1	7.0					
1			61.8			58.6		59.7		



Report Created: Sat 6 April 2024 19:24 GMT+10

[] Ranking at each section and finish

-:--- No data available at this section

NA No data available





Horse/Jockey Name Frozen Miss Final Rank 3 Fastest Section Time (Section) 0:11.39 (800m) Top Speed [km/h] (Section) 68.4 (Overall) Race State Finished



Toowoomba QLD Professional

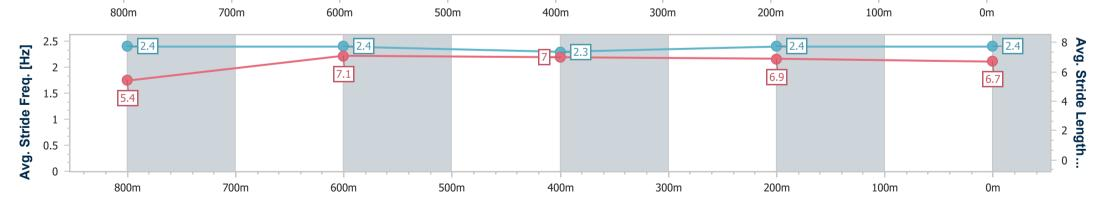
Race 4: GERRY BROWN'S TYRE ACCESSORIES Fillies & Mares BENCHMARK 60 Handicap - 1000m



06 April 2024 - 19:08

Track Rating: Heavy 9, Weather: Overcast, Rail Position: +5m
Entire

						Entire
Section	Overall	800m	600m	400m	200m	
Section Times	1:03.24 [3] (0:15.25)	0:47.99 [5] (0:11.39)	0:36.60 [4] (0:12.30)	0:24.30 [4] (0:11.98)	0:12.32 [3] (0:12.32)	
Average Speed [km/h]	46.6	62.9	58.8	60.2	58.5	
Top Speed [km/h]	68.4	67.2	61.1	61.4	60.8	
Avg. Dist. to Rail [m]	4.8	1.6	0.5	2.3	5.4	
Avg. Stride Freq. [Hz]	2.4	2.4	2.3	2.4	2.4	
Avg. Stride Length [m]	5.4	7.1	7.0	6.9	6.7	
Section Rank 2 - 46.6 8 - 5 - 6 - 7 - 7 - 7 - 7 - 7 - 7 - 7 - 7 - 7			62.9			80 Average Speed km



Report Created: Sat 6 April 2024 19:24 GMT+10

[] Ranking at each section and finish

-:--- No data available at this section

NA No data available





Horse/Jockey Name Emilee's Empire Final Rank 4 Fastest Section Time (Section) 0:11.56 (800m) Top Speed [km/h] (Section) 65.8 (Overall) Race State Finished



Toowoomba QLD Professional

Race 4: GERRY BROWN'S TYRE ACCESSORIES Fillies & Mares BENCHMARK 60 Handicap - 1000m



06 April 2024 - 19:08

Track Rating: Heavy 9, Weather: Overcast, Rail Position: +5m Entire

Section	Overall	800m	600m	400m	200m							
Section Times	1:03.28 [4] (0:14.70)	0:48.58 [2] (0:11.56)	0:37.02 [1] (0:12.31)	0:24.71 [1] (0:12.29)	0:12.42 [2] (0:12.42)							
Average Speed [km/h]	49.7	62.4	58.6	58.9	58.1							
Top Speed [km/h]	65.8	64.6	60.0	59.7	59.7							
Avg. Dist. to Rail [m]	6.7	1.0	0.6	1.5	0.7							
Avg. Stride Freq. [Hz]	2.4	2.5	2.4	2.4	2.4							
Avg. Stride Length [m]	5.8	7.0	6.8	6.8	6.6							
2			62.4			58.6		58	3.9		58.1	80 Average Speed [km
800m	70	00m	600m	50	00m	400m	300m	200	0m	100m	0m	
2.5 - 2.8 -	4		7 2.5]		6.8		[2.4		6.6	8 Avg. Stride Length

400m

300m

200m

Report Created: Sat 6 April 2024 19:24 GMT+10

700m

600m

500m

800m

[] Ranking at each section and finish

-:--- No data available at this section

NA No data available



0m



Horse/Jockey Name	Dream Lantern
Final Rank	5
Fastest Section Time (Section)	0:11.71 (800m)
Top Speed [km/h] (Section)	64.5 (Overall)
Race State	Finished



Race 4: GERRY BROWN'S TYRE ACCESSORIES Fillies & Mares BENCHMARK 60 Handicap - 1000m



06 April 2024 - 19:08

Track Rating: Heavy 9, Weather: Overcast, Rail Position: +5m Entire

0	0	000	000	400	000						
Section	Overall	800m	600m	400m	200m						
Section Times	1:03.54 [5] (0:15.26)	0:48.28 [6] (0:11.71)	0:36.57 [7] (0:12.42)	0:24.15 [8] (0:12.06)	0:12.09 [7] (0:12.09)						
Average Speed [km/h]	46.8	60.9	58.1	60.1	59.7						
Top Speed [km/h]	64.5	63.2	60.8	62.0	62.2						
Avg. Dist. to Rail [m]	3.4	2.2	0.5	2.8	2.8						
Avg. Stride Freq. [Hz]	2.1	2.2	2.1	2.2	2.2						
Avg. Stride Length [m]	6.1	7.7	7.6	7.5	7.5						
2 -			60.9			58.1		60.1		59.7	Ave
Section Rank			7			8		7		5	Average Speed [km
800m	70	00m	600m	50	00m	400m	300m	200m	100m	0m	
2.1 2 - 2.1 4 2 1.5 - 2.1 6.1 6.1 6.1			7.7]		7.6		7.5		7.5	Avg. Stride Length

400m

300m

200m

Report Created: Sat 6 April 2024 19:24 GMT+10

700m

600m

500m

[] Ranking at each section and finish

-:--- No data available at this section

800m

NA No data available



0m

Page 6/9



Horse/Jockey Name Final Rank Fastest Section Time (Section) Top Speed [km/h] (Section) Race State Top Babe 0:11.54 (800m) 63.8 (800m) Finished



Toowoomba QLD Professional

Race 4: GERRY BROWN'S TYRE ACCESSORIES Fillies & Mares BENCHMARK 60 Handicap - 1000m



06 April 2024 - 19:08

Track Rating: Heavy 9, Weather: Overcast, Rail Position: +5m Entire

Section	Overall	800m	600m	400m	200m							
Section Times	1:03.60 [6] (0:15.20)	0:48.40 [4] (0:11.54)	0:36.86 [5] (0:12.26)	0:24.60 [5] (0:12.20)	0:12.40 [5] (0:12.40)							
Average Speed [km/h]	47.3	62.0	58.0	59.2	57.9							
Top Speed [km/h]	62.5	63.8	60.8	59.7	58.7					'		
Avg. Dist. to Rail [m]	3.3	2.0	1.9	1.2	2.3							
Avg. Stride Freq. [Hz]	2.3	2.4	2.4	2.4	2.3							
Avg. Stride Length [m]	5.6	7.1	6.8	6.9	6.9							
Section Kank 4 4 4 4 4 4 4 4 4 4 4 4 4 4 4 4 4 4 4			5			5			5		 6	Average Speed [km
2.5 - 2.3 -		00m	600m		00m	400m	300	Dm	200m	100m	0m	8 6 4 2 0

400m

300m

200m

Report Created: Sat 6 April 2024 19:24 GMT+10

700m

600m

500m

[] Ranking at each section and finish

-:--- No data available at this section

800m

NA No data available



0m



Horse/Jockey Name	Cotton Caper
Final Rank	7
Fastest Section Time (Section)	0:11.40 (800m)
Top Speed [km/h] (Section)	64.1 (Overall)
Race State	Finished



Race 4: GERRY BROWN'S TYRE ACCESSORIES Fillies & Mares BENCHMARK 60 Handicap - 1000m



06 April 2024 - 19:08

Track Rating: Heavy 9, Weather: Overcast, Rail Position: +5m Entire

200m

Section	on	Overall	800m	600m	400m	200m						
Section 1	Times	1:03.68 [7] (0:15.71)	0:47.97 [8] (0:11.40)	0:36.57 [8] (0:12.27)	0:24.30 [7] (0:12.26)	0:12.04 [8] (0:12.04)						
Average Spe	eed [km/h]	45.5	62.7	58.6	59.2	59.9						
Top Speed	d [km/h]	64.1	63.8	60.9	60.0	61.4						
Avg. Dist. to	o Rail [m]	3.4	2.1	0.6	2.9	4.7						
Avg. Stride F	Freq. [Hz]	2.3	2.5	2.4	2.4	2.4						
Avg. Stride L	ength [m]	5.5	7.1	6.9	6.9	6.9						
2 - Land Wank	45.5			62.7			7		59.2		7	Average Speed [km
Avg. Stride Freq. [Hz] 2.5 1.5 0.5 0.5	800m	70	00m	600m		00m	400m 2.4 6.9	300m	200m 2.4 6.9	100m	0m 2.4 6.9	Avg. Stride Length

400m

300m

Report Created: Sat 6 April 2024 19:24 GMT+10

700m

600m

500m

[] Ranking at each section and finish

-:--- No data available at this section

800m

NA No data available



0m



Horse/Jockey Name	Montana Lady
Final Rank	8
Fastest Section Time (Section)	0:11.45 (800m)
Top Speed [km/h] (Section)	65.9 (Overall)
Race State	Finished



Race 4: GERRY BROWN'S TYRE ACCESSORIES Fillies & Mares BENCHMARK 60 Handicap - 1000m



06 April 2024 - 19:08

Track Rating: Heavy 9, Weather: Overcast, Rail Position: +5m Entire

Section	Overall	800m	600m	400m	200m						
Section Times	1:04.02 [8] (0:15.46)	0:48.56 [7] (0:11.45)	0:37.11 [6] (0:12.32)	0:24.79 [6] (0:12.09)	0:12.70 [6] (0:12.70)						
Average Speed [km/h]	46.9	62.5	58.6	59.8	56.5						
Top Speed [km/h]	65.9	64.8	61.3	60.3	59.8						
Avg. Dist. to Rail [m]	4.5	0.9	0.3	1.5	3.1						
Avg. Stride Freq. [Hz]	2.2	2.4	2.4	2.4	2.3						
Avg. Stride Length [m]	5.8	7.2	6.9	7.0	6.9						
2 - 4 - 46.9 8 8 8 8 8 8 8 8 8 8 8 8 8 8 8 8 8 8 8			62.5			58.6		59.8		56.5	Average Speed [km
2.5 2.2 2.2 2.2 2.2 2.5	70	00m	600m		00m	400m	300m	200m	100m	0m	Avg. Stride Length

400m

300m

200m

Report Created: Sat 6 April 2024 19:24 GMT+10

700m

600m

500m

800m

[] Ranking at each section and finish

-:--- No data available at this section

NA No data available



0m



Race 5: 1EQUINE - FOR THE EQUINE ATHLETE Maiden Plate - 1000m

06 April 2024 - 19:44



Track Rating: Heavy 9, Weather: Overcast, Rail Position: +5m Entire

Section Field		5				Overall 1:02.79 (0:14.71)	800m 0:48.08 (0:11.42)	600m 0:36.66 (0:11.78)	400m 0:24.88 (0:12.16)	200m 0:12.72 (0:12.72)		Last 600m 0:36.66	
Rank	TAB	B Horse/Jockey	Barrier	Top Speed [km/h]	Fastest Section						Margin		Distance Travelled [m]
1	10	UCHI	10	64.9	0:11.42	1:02.79 [1]	0:48.08 [1]	0:36.66 [1]	0:24.88 [1]	0:12.72 [1]	1:02.79	0:36.66	
		Emily Lang		Overall	800m	(0:14.71)	(0:11.42)	(0:11.78)	(0:12.16)	(0:12.72)			
2	9	JAMAICAN MECRAZY	9	63.3	0:11.56	1:03.15 [2]	0:47.98 [6]	0:36.42 [6]	0:24.59 [5]	0:12.36 [4]	2L	0:36.42	-3
		Anthony Allen		Overall	800m	(0:15.17)	(0:11.56)	(0:11.83)	(0:12.23)	(0:12.36)			
3	8	TIME TO LAUNCH	8	66.2	0:11.44	1:03.55 [3]	0:48.55 [3]	0:37.11 [3]	0:25.23 [3]	0:12.88 [2]	4.3L	0:37.11	+6
		Kenji Yoshida		Overall	800m	(0:15.00)	(0:11.44)	(0:11.88)	(0:12.35)	(0:12.88)			
4	7	THE WHITE MOUSE	7	64.4	0:11.61	1:03.59 [4]	0:48.57 [4]	0:36.96 [4]	0:25.02 [6]	0:12.83 [3]	4.5L	0:36.96	+0
		Wayne O'Connell		800m	800m	(0:15.02)	(0:11.61)	(0:11.94)	(0:12.19)	(0:12.83)			
5	1	TIME FOR JACK	1	65.0	0:11.45	1:03.73 [5]	0:48.55 [7]	0:37.10 [4]	0:25.20 [4]	0:12.88 [6]	5.3L	0:37.10	+10
		Alisha Donald		800m	800m	(0:15.18)	(0:11.45)	(0:11.90)	(0:12.32)	(0:12.88)			
6	4	ATLANTIC LACE	4	64.0	0:11.57	1:04.41 [6]	0:48.84 [10]	0:37.27 [10]	0:25.36 [8]	0:13.10 [8]	9.1L	0:37.27	+5
		Nozi Tomizawa		800m	800m	(0:15.57)	(0:11.57)	(0:11.91)	(0:12.26)	(0:13.10)			
7	2	WINDANI	2	64.8	0:11.33	1:04.43 [7]	0:48.99 [8]	0:37.66 [8]	0:25.85 [7]	0:13.30 [7]	9.2L	0:37.66	+2
		Nathan Fazackerley		800m	800m	(0:15.44)	(0:11.33)	(0:11.81)	(0:12.55)	(0:13.30)			
8	6	STELLER EAGLE	6	66.1	0:11.46	1:04.47 [8]	0:49.65 [2]	0:38.19 [2]	0:26.31 [2]	0:13.66 [5]	9.4L	0:38.19	+5
		Georgina Cartwright		Overall	800m	(0:14.82)	(0:11.46)	(0:11.88)	(0:12.65)	(0:13.66)			
9	5	MAIL LADY	5	64.7	0:11.53	1:04.93 [9]	0:49.48 [9]	0:37.95 [9]	0:25.87 [9]	0:13.25 [9]	11.9L	0:37.95	-4
		Karl Zechner		800m	800m	(0:15.45)	(0:11.53)	(0:12.08)	(0:12.62)	(0:13.25)			
10	11	FLYING TO MARS	11	65.9	0:11.63	1:06.13 [10]	0:51.02 [5]	0:39.39 [7]	0:27.00 [10]	0:14.10 [10]	18.9L	0:39.39	+10
		Chris Taylor		Overall	800m	(0:15.11)	(0:11.63)	(0:12.39)	(0:12.90)	(0:14.10)			

Scratched: Luvyabunches (#14), Pass The Wine (#3), Prevaricate (#12), Coltman (#13)

Report Created: Sat 6 April 2024 20:05 GMT+10 (Note: Timing is based on position data)

[] Ranking at each section and finish .:-.- No data available at this section

No data available

NA

SCN Saddle cloth number
DNF Did not finish
DNT Did not track



Page 1/11



Horse/Jockey Name	Uchi
Final Rank	1
Fastest Section Time (Section)	0:11.42 (800m)
Top Speed [km/h] (Section)	64.9 (Overall)
Race State	Finished



300m

200m

Toowoomba QLD Professional

Race 5: 1EQUINE - FOR THE EQUINE ATHLETE Maiden Plate - 1000m



06 April 2024 - 19:44

Track Rating: Heavy 9, Weather: Overcast, Rail Position: +5m Entire

Section	Overall	800m	600m	400m	200m							
Section Times	1:02.79 [1] (0:14.71)	0:48.08 [1] (0:11.42)	0:36.66 [1] (0:11.78)	0:24.88 [1] (0:12.16)	0:12.72 [1] (0:12.72)							
Average Speed [km/h]	49.1	63.2	61.1	59.0	56.6							
Top Speed [km/h]	64.9	64.8	62.8	60.5	58.0							
Avg. Dist. to Rail [m]	3.2	1.3	0.7	0.6	0.6							
Avg. Stride Freq. [Hz]	2.4	2.5	2.4	2.4	2.3							
Avg. Stride Length [m]	5.6	7.2	7.1	6.9	6.9							
0 3 49.1 49.1 15 800m	70	00m	63.2 600m	50	00m	61.1 400m	30	00m	59 200m	100m	 56.6 Om	40 Speed [km
2.5 2.4 2 2.4 2 2 2 2 2 2 2 2 2]		7.2			7.1			6.9		6.9	8 6 4 2 0 0

400m

Report Created: Sat 6 April 2024 20:05 GMT+10

700m

600m

500m

[] Ranking at each section and finish

-:--- No data available at this section

800m

NA No data available



0m



Horse/Jockey Name Jamaican Mecrazy Final Rank 2 Fastest Section Time (Section) Top Speed [km/h] (Section) Race State Gamaican Mecrazy 0:11.56 (800m) Finished



Toowoomba QLD Professional

Race 5: 1EQUINE - FOR THE EQUINE ATHLETE Maiden Plate - 1000m



06 April 2024 - 19:44

Track Rating: Heavy 9, Weather: Overcast, Rail Position: +5m Entire

Section	Overall	800m	600m	400m	200m								
Section Times	1:03.15 [2] (0:15.17)	0:47.98 [6] (0:11.56)	0:36.42 [6] (0:11.83)	0:24.59 [5] (0:12.23)	0:12.36 [4] (0:12.36)								
Average Speed [km/h]	47.4	62.1	60.8	58.8	58.3								
Top Speed [km/h]	63.3	63.3	62.7	60.1	59.2								
Avg. Dist. to Rail [m]	2.5	1.2	0.3	0.9	3.0								
Avg. Stride Freq. [Hz]	2.2	2.3	2.3	2.3	2.3								
Avg. Stride Length [m]	6.0	7.4	7.4	7.1	6.9								
9 12 15 800m	70	00m	62.1 600m	50	00m	60.8 5	30	100m	200m	100n	n	58.3 0m	Average Speed [km
2.5 Stride 2.5 Stride 2.2 Stride 2.5 Stride 2.2 Stride 2.5 			7.4			7.4			7.1			6.9	Avg. Stride Length

400m

300m

200m

Report Created: Sat 6 April 2024 20:05 GMT+10

700m

600m

500m

800m

[] Ranking at each section and finish

-:--- No data available at this section

NA No data available



0m



Horse/Jockey Name Time To Launch Final Rank 3 Fastest Section Time (Section) Top Speed [km/h] (Section) 66.2 (Overall) Race State Finished



Toowoomba QLD Professional

Race 5: 1EQUINE - FOR THE EQUINE ATHLETE Maiden Plate - 1000m



06 April 2024 - 19:44

Track Rating: Heavy 9, Weather: Overcast, Rail Position: +5m Entire

Section	Overall	800m	600m	400m	200m								
Section Times	1:03.55 [3] (0:15.00)	0:48.55 [3] (0:11.44)	0:37.11 [3] (0:11.88)	0:25.23 [3] (0:12.35)	0:12.88 [2] (0:12.88)								
Average Speed [km/h]	48.5	63.3	61.3	58.8	55.8								
Top Speed [km/h]	66.2	66.0	62.5	60.3	57.9								
Avg. Dist. to Rail [m]	7.3	2.5	1.6	2.7	2.2								
Avg. Stride Freq. [Hz]	2.3	2.4	2.4	2.4	2.3								
Avg. Stride Length [m]	5.8	7.3	7.2	6.8	6.7								
Oection Rank 3 48.5 9 12 15			3			61.3			58.8			55.8	80 Average Speed [km
800m	70	00m	600m	50	00m	400m	300	Om	200m	100r	m	0m	
2.5 - 2.3 -			7.3]		7.2			6.8			6.7	8 6 4 2 0 0

400m

300m

200m

Report Created: Sat 6 April 2024 20:05 GMT+10

700m

600m

500m

[] Ranking at each section and finish

-:--- No data available at this section

800m

NA No data available



0m



Horse/Jockey Name Final Rank Fastest Section Time (Section) Top Speed [km/h] (Section) Race State The White Mouse 4 64.4 (800m) Finished



Toowoomba QLD Professional

Race 5: 1EQUINE - FOR THE EQUINE ATHLETE Maiden Plate - 1000m



06 April 2024 - 19:44

Track Rating: Heavy 9, Weather: Overcast, Rail Position: +5m Entire

Section	Overall	800m	600m	400m	200m							
Section Times	1:03.59 [4] (0:15.02)	0:48.57 [4] (0:11.61)	0:36.96 [4] (0:11.94)	0:25.02 [6] (0:12.19)	0:12.83 [3] (0:12.83)							
Average Speed [km/h]	48.2	62.6	60.2	58.8	56.1							
Top Speed [km/h]	64.2	64.4	63.0	60.9	57.8							
Avg. Dist. to Rail [m]	3.0	1.5	0.5	1.0	0.6							
Avg. Stride Freq. [Hz]	2.4	2.5	2.5	2.5	2.4							
Avg. Stride Length [m]	5.6	7.0	6.8	6.7	6.5							
Section Rank 3 - 48.2 48.2 15 - 48.2			4			6			58.8		56.1	Average Speed [km
800m 2.5 2.4 2.4 1.5 5.6		00m	600m	_	00m	400m 2.5	30	0m	200m	100m	0m	8 Avg. Stride
1												2

400m

300m

200m

Report Created: Sat 6 April 2024 20:05 GMT+10

700m

600m

500m

800m

[] Ranking at each section and finish

-:--- No data available at this section

NA No data available



0m

Page 5/11



Horse/Jockey Name	Time For Jack
Final Rank	5
Fastest Section Time (Section)	0:11.45 (800m)
Top Speed [km/h] (Section)	65.0 (800m)
Race State	Finished



Race 5: 1EQUINE - FOR THE EQUINE ATHLETE Maiden Plate - 1000m



06 April 2024 - 19:44

Track Rating: Heavy 9, Weather: Overcast, Rail Position: +5m Entire

Section	Overall	800m	600m	400m	200m								
Section Times	1:03.73 [5] (0:15.18)	0:48.55 [7] (0:11.45)	0:37.10 [4] (0:11.90)	0:25.20 [4] (0:12.32)	0:12.88 [6] (0:12.88)								
Average Speed [km/h]	48.0	63.8	61.3	59.0	56.1								
Top Speed [km/h]	65.0	65.0	62.7	60.6	57.8								
Avg. Dist. to Rail [m]	6.4	3.5	2.8	4.1	5.8								
Avg. Stride Freq. [Hz]	2.3	2.4	2.4	2.3	2.2								
Avg. Stride Length [m]	6.0	7.5	7.2	7.1	6.9								
8 oction Rank 9 9 12 15 15			63.8			61.3			59			56.1	Average Speed [km
800m	/(00m	600m	50	00m	400m	300	Jm	200m	100n	n	0m	
2.5 - 2.6 -	3		7.5			7.2			7.1			6.9	Avg. Stride Length

400m

300m

200m

Report Created: Sat 6 April 2024 20:05 GMT+10

700m

600m

500m

800m

[] Ranking at each section and finish

:--.-- No data available at this section

NA No data available



0m

100m

Page 6/11



Horse/Jockey Name	Atlantic Lace
Final Rank	6
Fastest Section Time (Section)	0:11.57 (800m)
Top Speed [km/h] (Section)	64.0 (800m)
Race State	Finished



Race 5: 1EQUINE - FOR THE EQUINE ATHLETE Maiden Plate - 1000m



06 April 2024 - 19:44

Track Rating: Heavy 9, Weather: Overcast, Rail Position: +5m Entire

Section	Overall	800m	600m	400m	200m						
Section Times	1:04.41 [6] (0:15.57)	0:48.84 [10] (0:11.57)	0:37.27 [10] (0:11.91)	0:25.36 [8] (0:12.26)	0:13.10 [8] (0:13.10)						
Average Speed [km/h]	46.8	62.8	60.7	59.0	55.0						
Top Speed [km/h]	63.4	64.0	62.0	60.0	56.9			· ·	'		
Avg. Dist. to Rail [m]	4.8	2.9	0.9	2.3	4.0						
Avg. Stride Freq. [Hz]	2.4	2.5	2.5	2.5	2.4			· ·	'		
Avg. Stride Length [m]	5.5	6.9	6.8	6.7	6.5						
3 - 46.8	77	00m	62.8 10 600m	50	00m	60.7 400m	300m	8 200m	100m	6 Om	Average Speed [km
2.5 2.4			6.9			6.8		6.7		6.5	Avg. Stride Length

400m

300m

200m

Report Created: Sat 6 April 2024 20:05 GMT+10

700m

600m

500m

800m

[] Ranking at each section and finish

-:--- No data available at this section

NA No data available



0m

Page 7/11



Horse/Jockey Name	Windani
Final Rank	7
Fastest Section Time (Section)	0:11.33 (800m)
Top Speed [km/h] (Section)	64.8 (800m)
Race State	Finished



Race 5: 1EQUINE - FOR THE EQUINE ATHLETE Maiden Plate - 1000m



06 April 2024 - 19:44

Track Rating: Heavy 9, Weather: Overcast, Rail Position: +5m Entire

Section	Overall	800m	600m	400m	200m						
Section Times	1:04.43 [7] (0:15.44)	0:48.99 [8] (0:11.33)	0:37.66 [8] (0:11.81)	0:25.85 [7] (0:12.55)	0:13.30 [7] (0:13.30)						
Average Speed [km/h]	46.7	63.7	61.2	57.9	54.0						
Top Speed [km/h]	64.1	64.8	63.4	59.4	55.6		'		·		
Avg. Dist. to Rail [m]	2.9	0.3	0.7	2.9	3.0						
Avg. Stride Freq. [Hz]	2.3	2.1	2.5	2.4	2.2						
vg. Stride Length [m]	5.5	8.5	6.9	6.6	6.8						
3 - 46.7 6 - 9 12 - 15			8			7		7		7	Average Speed [km
800m 2.5 2.5 1.5 1 0.5	70	00m	600m 8.5 2.1	50	00m	400m 2.5 6.9	300m	200m	100m	0m 2.2 6.8	Avg. Stride Length

400m

300m

200m

Report Created: Sat 6 April 2024 20:05 GMT+10

700m

600m

500m

[] Ranking at each section and finish

-:--- No data available at this section

800m

NA No data available



0m

Page 8/11



Horse/Jockey Name Final Rank Fastest Section Time (Section) Top Speed [km/h] (Section) Race State Steller Eagle 0:11.46 (800m) Finished



Toowoomba QLD Professional

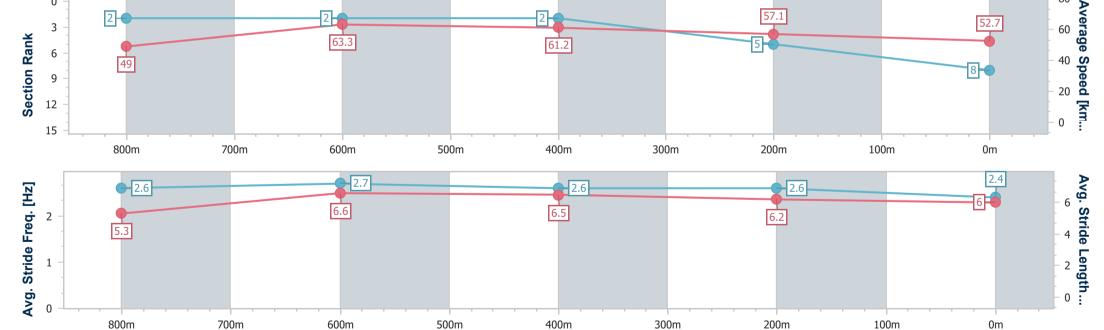
Race 5: 1EQUINE - FOR THE EQUINE ATHLETE Maiden Plate - 1000m



06 April 2024 - 19:44

Track Rating: Heavy 9, Weather: Overcast, Rail Position: +5m Entire

Section	Overall	800m	600m	400m	200m				
Section Times	1:04.47 [8] (0:14.82)	0:49.65 [2] (0:11.46)	0:38.19 [2] (0:11.88)	0:26.31 [2] (0:12.65)	0:13.66 [5] (0:13.66)				
Average Speed [km/h]	49.0	63.3	61.2	57.1	52.7				
Top Speed [km/h]	66.1	64.6	63.7	58.9	55.1				
Avg. Dist. to Rail [m]	6.1	2.7	1.5	1.3	0.4				
Avg. Stride Freq. [Hz]	2.6	2.7	2.6	2.6	2.4				
Avg. Stride Length [m]	5.3	6.6	6.5	6.2	6.0				



Report Created: Sat 6 April 2024 20:05 GMT+10

[] Ranking at each section and finish

-:--- No data available at this section

NA No data available



Page 9/11



Horse/Jockey Name	Mail Lady
Final Rank	9
Fastest Section Time (Section)	0:11.53 (800m)
Top Speed [km/h] (Section)	64.7 (800m)
Race State	Finished



Race 5: 1EQUINE - FOR THE EQUINE ATHLETE Maiden Plate - 1000m



06 April 2024 - 19:44

Track Rating: Heavy 9, Weather: Overcast, Rail Position: +5m Entire

Section	Overall	800m	600m	400m	200m						
Section Times	1:04.93 [9] (0:15.45)	0:49.48 [9] (0:11.53)	0:37.95 [9] (0:12.08)	0:25.87 [9] (0:12.62)	0:13.25 [9] (0:13.25)						
verage Speed [km/h]	46.5	61.9	59.8	57.0	54.0						
Top Speed [km/h]	62.1	64.7	62.7	59.0	55.9		'	'			
Avg. Dist. to Rail [m]	3.4	0.9	0.3	0.7	0.4						
Avg. Stride Freq. [Hz]	2.3	2.4	2.4	2.3	2.2		'	'			'
vg. Stride Length [m]	5.7	7.1	7.0	6.8	6.7						
3 - 46.5 6 - 9 - 9 - 12 - 15 15 - 10 - 10 - 10 - 10 - 10 -			9			9		9		9	- 60 - 40 - 20 - 0
800m	70	00m	600m	50	00m	400m	300m	200m	100n	n 0m 	
2.5 - 2.3 2 - 1.5 - 5.7 1 - 0.5 - 0			7.1			7 2.4		6.8	M3	6.	

400m

300m

200m

Report Created: Sat 6 April 2024 20:05 GMT+10

700m

600m

500m

800m

[] Ranking at each section and finish

-:--- No data available at this section

NA No data available



0m

Page 10/11



Horse/Jockey Name	Flying To Mars
Final Rank	10
Fastest Section Time (Section)	0:11.63 (800m)
Top Speed [km/h] (Section)	65.9 (Overall)
Race State	Finished



Race 5: 1EQUINE - FOR THE EQUINE ATHLETE Maiden Plate - 1000m



06 April 2024 - 19:44

Track Rating: Heavy 9, Weather: Overcast, Rail Position: +5m Entire

Section	Overall	800m	600m	400m	200m							
Section Times	1:06.13 [10] (0:15.11)	0:51.02 [5] (0:11.63)	0:39.39 [7] (0:12.39)	0:27.00 [10] (0:12.90)	0:14.10 [10] (0:14.10)		·					
verage Speed [km/h]	48.2	63.1	59.2	56.3	51.0							
Top Speed [km/h]	65.9	65.2	62.1	58.2	54.3							
Avg. Dist. to Rail [m]	6.8	4.3	3.9	2.7	3.5							
vg. Stride Freq. [Hz]	2.3	2.4	2.3	2.3	2.1							
vg. Stride Length [m]	5.9	7.3	7.1	7.0	6.6							
6 - 48.2 9 - 12 - 15 -			7			10		10			10	- 40 peed - 20
2.5 - 2.3 2 - 1.5 - 5.9 1 - 0.5 -		00m	600m		00m	400m 2.3 7.1	300m	200m	2.3	00m	0m 2.1 6.6	8 Avg. stride Length

400m

300m

200m

Report Created: Sat 6 April 2024 20:05 GMT+10

700m

600m

500m

[] Ranking at each section and finish

-:--- No data available at this section

800m

NA No data available



0m



Race 6: TRACKSIDE PHOTOGRAPHY Class 2 Handicap - 1300m

06 April 2024 - 20:21



Track Rating: Heavy 9, Weather: Overcast, Rail Position: +5m Entire

Section Field T		3				Overall 1:22.29 (0:08.67)	1200m 1:13.62 (0:11.04)	1000m 1:02.58 (0:11.69)	800m 0:50.89 (0:11.95)	600m 0:38.94 (0:12.59)	400m 0:26.35 (0:12.97)	Last 600m 0:38.94	
Rank	TAB	B Horse/Jockey	Barrier	Top Speed [km/h]	Fastest Section								Distance Travelled [m]
1	9	TOUCH OF GRACIE	9	64.7	0:08.67	1:22.29 [1]	1:13.62 [3]	1:02.28 [4]	0:50.54 [3]	0:38.53 [3]	0:26.08 [2]	0:38.53	
		Karl Zechner		1200m	Overall	(0:08.67)	(0:11.34)	(0:11.74)	(0:12.01)	(0:12.45)	(0:12.77)		
2	7	PUREZZA	7	66.6	0:08.67	1:22.33 [2]	1:13.66 [1]	1:02.62 [1]	0:50.93 [1]	0:38.98 [1]	0:26.39 [1]	0:38.98	-5
		Anthony Allen		1200m	Overall	(0:08.67)	(0:11.04)	(0:11.69)	(0:11.95)	(0:12.59)	(0:12.97)		
3	6	POWER PACK	6	63.8	0:08.88	1:22.92 [3]	1:14.04 [7]	1:02.53 [7]	0:50.72 [7]	0:38.56 [7]	0:25.90 [5]	0:38.56	-6
		Kenji Yoshida		1200m	Overall	(0:08.88)	(0:11.51)	(0:11.81)	(0:12.16)	(0:12.66)	(0:12.79)		
4	10	NEWMARKET MISS	10	65.5	0:08.85	1:23.08 [4]	1:14.23 [6]	1:02.81 [6]	0:51.17 [5]	0:38.98 [5]	0:26.30 [4]	0:38.98	-1
		Brooke Ainsworth		1200m	Overall	(0:08.85)	(0:11.42)	(0:11.64)	(0:12.19)	(0:12.68)	(0:12.99)		
5	8	CLEAR BLONDE	8	62.7	0:09.07	1:23.12 [5]	1:14.05 [8]	1:02.39 [8]	0:50.65 [8]	0:38.51 [9]	0:25.73 [8]	0:38.51	-4
		Georgina Cartwright		1200m	Overall	(0:09.07)	(0:11.66)	(0:11.74)	(0:12.14)	(0:12.78)	(0:12.89)		
6	5	CAN'T GETWHATIWANT	5	64.5	0:08.67	1:23.42 [6]	1:14.75 [2]	1:03.43 [3]	0:51.66 [4]	0:39.60 [4]	0:27.11 [3]	0:39.60	-1
		Nozi Tomizawa		1200m	Overall	(0:08.67)	(0:11.32)	(0:11.77)	(0:12.06)	(0:12.49)	(0:13.25)		
7	1	TAKE A PICTURE	1	65.0	0:08.80	1:24.49 [7]	1:15.69 [5]	1:04.35 [5]	0:52.43 [6]	0:40.22 [6]	0:27.42 [6]	0:40.22	+1
		Nathan Fazackerley		1200m	Overall	(0:08.80)	(0:11.34)	(0:11.92)	(0:12.21)	(0:12.80)	(0:13.19)		
8	3	PICADOR	3	64.9	0:09.77	1:25.26 [8]	1:15.49 [9]	1:04.04 [9]	0:52.60 [9]	0:40.68 [8]	0:27.84 [9]	0:40.68	-1
		Kirk Matheson		1200m	Overall	(0:09.77)	(0:11.45)	(0:11.44)	(0:11.92)	(0:12.84)	(0:13.51)		
9	11	GLENGARRY	11	65.9	0:08.69	1:28.89 [9]	1:20.20 [4]	1:09.07 [2]	0:57.42 [2]	0:45.16 [2]	0:31.76 [7]	0:45.16	+2
		Alisha Donald		1200m	Overall	(0:08.69)	(0:11.13)	(0:11.65)	(0:12.26)	(0:13.40)	(0:14.59)		

Scratched: Soozie Maree (#13), Showsumgrit (#4), Richunclemoneybags (#14), Spill The Secret (#2), Birmingham (#12)

Report Created: Sat 6 April 2024 20:36 GMT+10

[] Ranking at each section and finish .:-..- No data available at this section

NA No data available

SCN Saddle cloth number
DNF Did not finish

Did not track

(Note: Timing is based on position data)

DNT

data processed by TRIPLESDATA



Race 6: TRACKSIDE PHOTOGRAPHY Class 2 Handicap - 1300m

06 April 2024 - 20:21



Track Rating: Heavy 9, Weather: Overcast, Rail Position: +5m Entire

Section	200m	Last 600m
Field Times	0:13.38	0:38.94
	(0:13.38)	

						(0.10.00)			
Rank	TAB	B Horse/Jockey	Barrier	Top Speed [km/h]	Fastest Section		Margin		Distance Travelled [m]
1	9	TOUCH OF GRACIE	9	64.7	0:08.67	0:13.31 [2]	1:22.29	0:38.53	
		Karl Zechner		1200m	Overall	(0:13.31)			
2	7	PUREZZA	7	66.6	0:08.67	0:13.42 [1]	0.2L	0:38.98	-5
		Anthony Allen		1200m	Overall	(0:13.42)			
3	6	POWER PACK	6	63.8	0:08.88	0:13.11 [5]	3.7L	0:38.56	-6
		Kenji Yoshida		1200m	Overall	(0:13.11)			
4	10	NEWMARKET MISS	10	65.5	0:08.85	0:13.31 [4]	4.5L	0:38.98	-1
		Brooke Ainsworth		1200m	Overall	(0:13.31)			
5	8	CLEAR BLONDE	8	62.7	0:09.07	0:12.84 [7]	4.7L	0:38.51	-4
		Georgina Cartwright		1200m	Overall	(0:12.84)			
6	5	CAN'T GETWHATIWANT	5	64.5	0:08.67	0:13.86 [3]	6.5L	0:39.60	-1
		Nozi Tomizawa		1200m	Overall	(0:13.86)			
7	1	TAKE A PICTURE	1	65.0	0:08.80	0:14.23 [6]	12.8L	0:40.22	+1
		Nathan Fazackerley		1200m	Overall	(0:14.23)			
8	3	PICADOR	3	64.9	0:09.77	0:14.33 [8]	17.3L	0:40.68	-1
		Kirk Matheson		1200m	Overall	(0:14.33)			
9	11	GLENGARRY	11	65.9	0:08.69	0:17.17 [9]	38.6L	0:45.16	+2
		Alisha Donald		1200m	Overall	(0:17.17)			

Scratched: Soozie Maree (#13), Showsumgrit (#4), Richunclemoneybags (#14), Spill The Secret (#2), Birmingham (#12)

Report Created: Sat 6 April 2024 20:36 GMT+10

[] Ranking at each section and finish .:-..- No data available at this section

NA No data available

SCN Saddle cloth number
DNF Did not finish
DNT Did not track

(Note: Timing is based on position data)





Horse/Jockey Name Final Rank Fastest Section Time (Section) Top Speed [km/h] (Section) Race State Touch Of Gracie 1 0:08.67 (Overall) 64.7 (1200m) Finished



Toowoomba QLD Professional

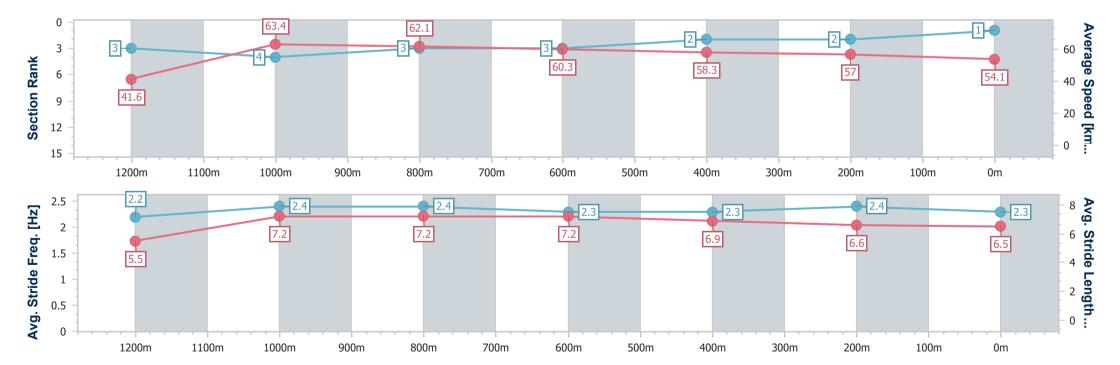
Race 6: TRACKSIDE PHOTOGRAPHY Class 2 Handicap - 1300m



06 April 2024 - 20:21

Track Rating: Heavy 9, Weather: Overcast, Rail Position: +5m Entire

Section	Overall	1200m	1000m	800m	600m	400m	200m
Section Times	1:22.29 [1] (0:08.67)	1:13.62 [3] (0:11.34)	1:02.28 [4] (0:11.74)	0:50.54 [3] (0:12.01)	0:38.53 [3] (0:12.45)	0:26.08 [2] (0:12.77)	0:13.31 [2] (0:13.31)
Average Speed [km/h]	41.6	63.4	62.1	60.3	58.3	57.0	54.1
Top Speed [km/h]	62.6	64.7	63.7	61.7	60.8	58.3	55.1
Avg. Dist. to Rail [m]	6.1	3.8	3.0	2.2	1.5	2.6	3.3
Avg. Stride Freq. [Hz]	2.2	2.4	2.4	2.3	2.3	2.4	2.3
Avg. Stride Length [m]	5.5	7.2	7.2	7.2	6.9	6.6	6.5



Report Created: Sat 6 April 2024 20:36 GMT+10

[] Ranking at each section and finish

-:--- No data available at this section

NA No data available





Horse/Jockey Name	Purezza
Final Rank	2
Fastest Section Time (Section)	0:08.67 (Overall)
Top Speed [km/h] (Section)	66.6 (1200m)
Race State	Finished



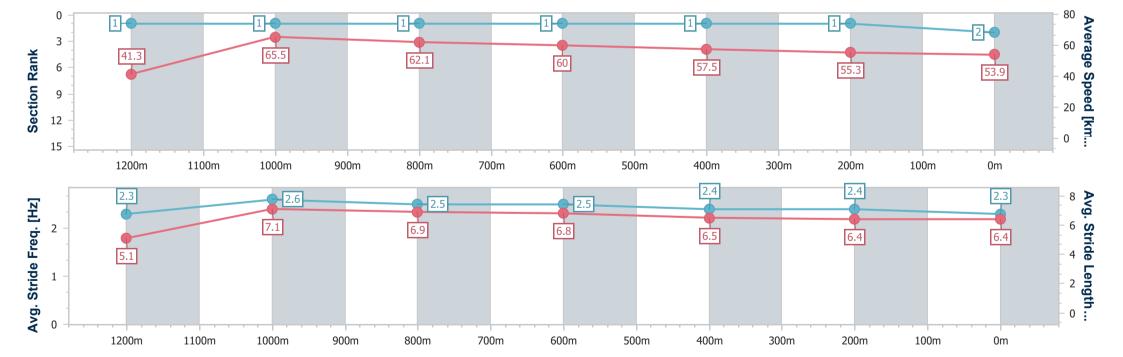
Race 6: TRACKSIDE PHOTOGRAPHY Class 2 Handicap - 1300m



06 April 2024 - 20:21

Track Rating: Heavy 9, Weather: Overcast, Rail Position: +5m Entire

Section	Overall	1200m	1000m	800m	600m	400m	200m
Section Times	1:22.33 [2] (0:08.67)	1:13.66 [1] (0:11.04)	1:02.62 [1] (0:11.69)	0:50.93 [1] (0:11.95)	0:38.98 [1] (0:12.59)	0:26.39 [1] (0:12.97)	0:13.42 [1] (0:13.42)
Average Speed [km/h]	41.3	65.5	62.1	60.0	57.5	55.3	53.9
Top Speed [km/h]	62.7	66.6	64.6	60.6	60.4	56.3	55.0
Avg. Dist. to Rail [m]	5.5	3.0	2.1	0.8	0.9	0.7	0.4
Avg. Stride Freq. [Hz]	2.3	2.6	2.5	2.5	2.4	2.4	2.3
Avg. Stride Length [m]	5.1	7.1	6.9	6.8	6.5	6.4	6.4



Report Created: Sat 6 April 2024 20:36 GMT+10

[] Ranking at each section and finish

-:--- No data available at this section

NA No data available



Page 4/11



Horse/Jockey Name	Power Pack
Final Rank	3
Fastest Section Time (Section)	0:08.88 (Overall)
Top Speed [km/h] (Section)	63.8 (1200m)
Race State	Finished



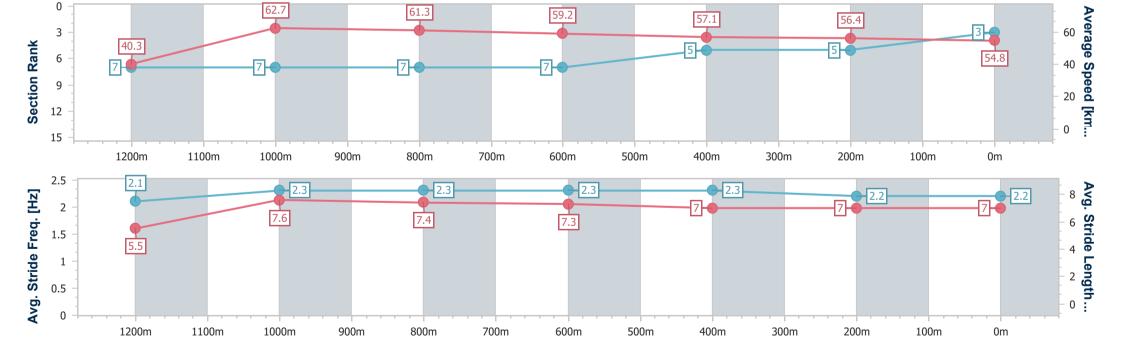
Race 6: TRACKSIDE PHOTOGRAPHY Class 2 Handicap - 1300m



06 April 2024 - 20:21

Track Rating: Heavy 9, Weather: Overcast, Rail Position: +5m Entire

Section	Overall	1200m	1000m	800m	600m	400m	200m
Section Times	1:22.92 [3] (0:08.88)	1:14.04 [7] (0:11.51)	1:02.53 [7] (0:11.81)	0:50.72 [7] (0:12.16)	0:38.56 [7] (0:12.66)	0:25.90 [5] (0:12.79)	0:13.11 [5] (0:13.11)
Average Speed [km/h]	40.3	62.7	61.3	59.2	57.1	56.4	54.8
Top Speed [km/h]	59.2	63.8	62.7	60.3	59.2	57.6	56.6
Avg. Dist. to Rail [m]	2.6	1.2	1.1	1.3	0.6	0.6	0.5
Avg. Stride Freq. [Hz]	2.1	2.3	2.3	2.3	2.3	2.2	2.2
Avg. Stride Length [m]	5.5	7.6	7.4	7.3	7.0	7.0	7.0



Report Created: Sat 6 April 2024 20:36 GMT+10

[] Ranking at each section and finish

-:--- No data available at this section

NA No data available



Page 5/11



Horse/Jockey Name	Newmarket Miss
Final Rank	4
Fastest Section Time (Section)	0:08.85 (Overall)
Top Speed [km/h] (Section)	65.5 (1200m)
Race State	Finished



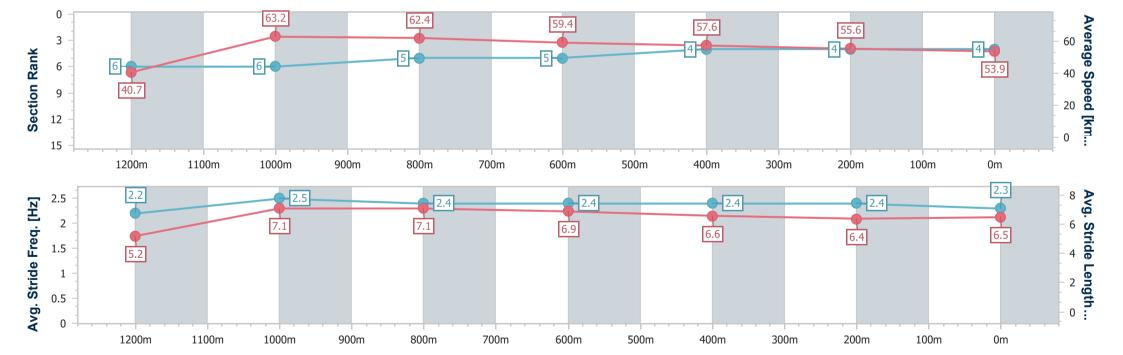
Race 6: TRACKSIDE PHOTOGRAPHY Class 2 Handicap - 1300m



06 April 2024 - 20:21

Track Rating: Heavy 9, Weather: Overcast, Rail Position: +5m Entire

Section	Overall	1200m	1000m	800m	600m	400m	200m
Section Times	1:23.08 [4] (0:08.85)	1:14.23 [6] (0:11.42)	1:02.81 [6] (0:11.64)	0:51.17 [5] (0:12.19)	0:38.98 [5] (0:12.68)	0:26.30 [4] (0:12.99)	0:13.31 [4] (0:13.31)
Average Speed [km/h]	40.7	63.2	62.4	59.4	57.6	55.6	53.9
Top Speed [km/h]	59.0	65.5	63.6	60.6	60.0	57.1	55.0
Avg. Dist. to Rail [m]	5.8	1.7	1.5	2.5	2.4	1.1	3.1
Avg. Stride Freq. [Hz]	2.2	2.5	2.4	2.4	2.4	2.4	2.3
Avg. Stride Length [m]	5.2	7.1	7.1	6.9	6.6	6.4	6.5



Report Created: Sat 6 April 2024 20:36 GMT+10

[] Ranking at each section and finish

-:--- No data available at this section

NA No data available



Page 6/11



Horse/Jockey Name	Clear Blonde
Final Rank	5
Fastest Section Time (Section)	0:09.07 (Overall)
Top Speed [km/h] (Section)	62.7 (1200m)
Pace State	Finished



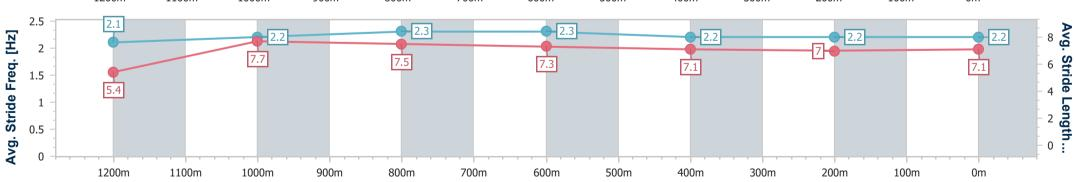
Race 6: TRACKSIDE PHOTOGRAPHY Class 2 Handicap - 1300m



06 April 2024 - 20:21

Track Rating: Heavy 9, Weather: Overcast, Rail Position: +5m

										Entire			
Section	Overall	1200m	1000m	800m	600m	400m	200m						
Section Times	1:23.12 [5] (0:09.07)	1:14.05 [8] (0:11.66)	1:02.39 [8] (0:11.74)	0:50.65 [8] (0:12.14)	0:38.51 [9] (0:12.78)	0:25.73 [8] (0:12.89)	0:12.84 [7] (0:12.84)						
Average Speed [km/h]	39.9	61.8	61.5	59.6	56.8	55.8	55.9						
Top Speed [km/h]	59.5	62.7	62.6	61.1	58.9	57.0	57.0						
Avg. Dist. to Rail [m]	5.7	3.1	1.2	1.5	1.2	0.7	1.2						
Avg. Stride Freq. [Hz]	2.1	2.2	2.3	2.3	2.2	2.2	2.2						
Avg. Stride Length [m]	5.4	7.7	7.5	7.3	7.1	7.0	7.1						
0 3 39.9 6 8 9 12 12 15 15 15 15 15 15 15 15 15 15 15 15 15		61.8		61.5		59.6		56.8		7		55.9	60 era ge
1200m	1100m	1000m	900m	800m	700m	600m	500m	400m	300m	200m	100m	0m	•



Report Created: Sat 6 April 2024 20:36 GMT+10

[] Ranking at each section and finish

-:--- No data available at this section

NA No data available



Page 7/11



Horse/Jockey Name Can't Getwhatiwant Final Rank 6 Fastest Section Time (Section) Top Speed [km/h] (Section) Race State Can't Getwhatiwant 6 6 6 6 Can't Getwhatiwant Final Rank Final Ran



Toowoomba QLD Professional

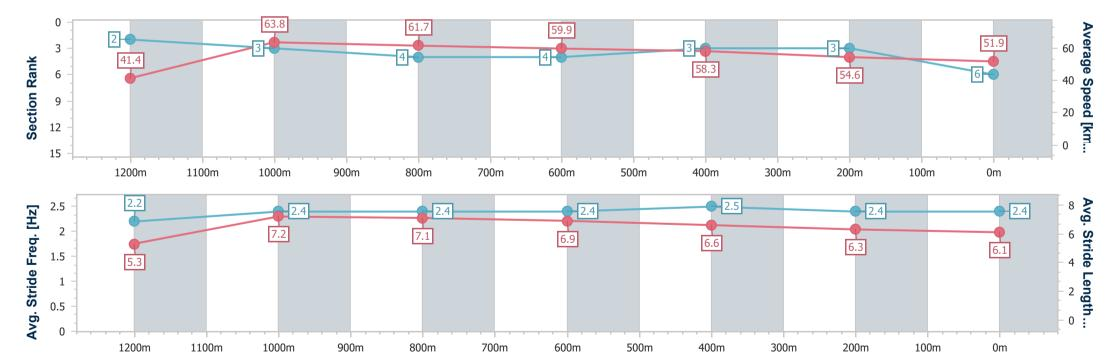
Race 6: TRACKSIDE PHOTOGRAPHY Class 2 Handicap - 1300m



06 April 2024 - 20:21

Track Rating: Heavy 9, Weather: Overcast, Rail Position: +5m Entire

Section	Overall	1200m	1000m	800m	600m	400m	200m
Section Times	1:23.42 [6] (0:08.67)	1:14.75 [2] (0:11.32)	1:03.43 [3] (0:11.77)	0:51.66 [4] (0:12.06)	0:39.60 [4] (0:12.49)	0:27.11 [3] (0:13.25)	0:13.86 [3] (0:13.86)
Average Speed [km/h]	41.4	63.8	61.7	59.9	58.3	54.6	51.9
Top Speed [km/h]	62.0	64.5	64.1	60.6	59.3	56.5	54.0
Avg. Dist. to Rail [m]	5.8	2.4	2.2	2.3	1.6	2.1	1.9
Avg. Stride Freq. [Hz]	2.2	2.4	2.4	2.4	2.5	2.4	2.4
Avg. Stride Length [m]	5.3	7.2	7.1	6.9	6.6	6.3	6.1



Report Created: Sat 6 April 2024 20:36 GMT+10

[] Ranking at each section and finish

-:--- No data available at this section

NA No data available



Page 8/11



Horse/Jockey Name Final Rank 7 Fastest Section Time (Section) Top Speed [km/h] (Section) Race State Take A Picture 0:08.80 (Overall) 65.0 (1200m) Finished



Toowoomba QLD Professional

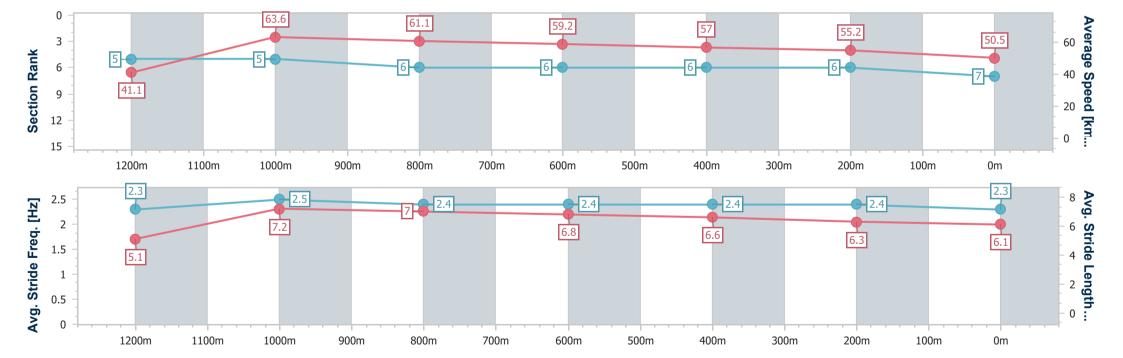
Race 6: TRACKSIDE PHOTOGRAPHY Class 2 Handicap - 1300m



06 April 2024 - 20:21

Track Rating: Heavy 9, Weather: Overcast, Rail Position: +5m Entire

Section	Overall	1200m	1000m	800m	600m	400m	200m
Section Times	1:24.49 [7] (0:08.80)	1:15.69 [5] (0:11.34)	1:04.35 [5] (0:11.92)	0:52.43 [6] (0:12.21)	0:40.22 [6] (0:12.80)	0:27.42 [6] (0:13.19)	0:14.23 [6] (0:14.23)
Average Speed [km/h]	41.1	63.6	61.1	59.2	57.0	55.2	50.5
Top Speed [km/h]	59.9	65.0	62.7	60.1	59.0	56.1	55.0
Avg. Dist. to Rail [m]	8.8	4.5	3.0	2.2	1.9	3.0	2.1
Avg. Stride Freq. [Hz]	2.3	2.5	2.4	2.4	2.4	2.4	2.3
Avg. Stride Length [m]	5.1	7.2	7.0	6.8	6.6	6.3	6.1



Report Created: Sat 6 April 2024 20:36 GMT+10

[] Ranking at each section and finish

-:--- No data available at this section

NA No data available



Page 9/11



Horse/Jockey Name Picador Final Rank 8 Fastest Section Time (Section) 0:09.77 (Overall) Top Speed [km/h] (Section) 64.9 (1200m) Race State Finished



Toowoomba QLD Professional

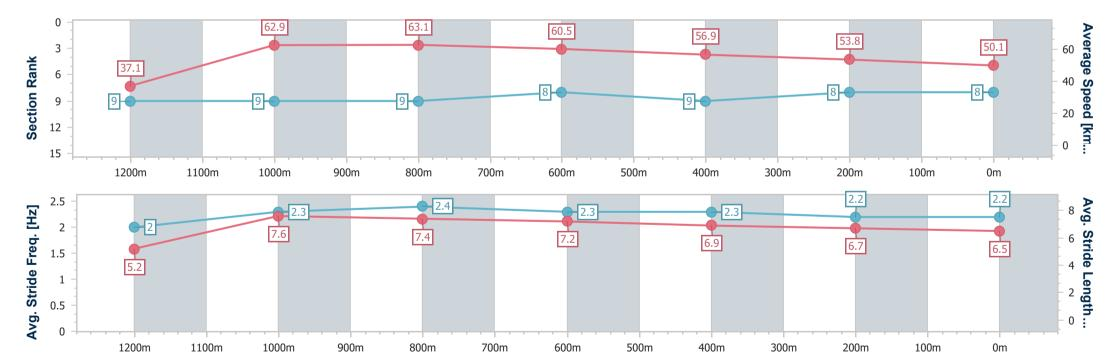
Race 6: TRACKSIDE PHOTOGRAPHY Class 2 Handicap - 1300m



06 April 2024 - 20:21

Track Rating: Heavy 9, Weather: Overcast, Rail Position: +5m Entire

Section	Overall	1200m	1000m	800m	600m	400m	200m
Section Times	1:25.26 [8] (0:09.77)	1:15.49 [9] (0:11.45)	1:04.04 [9] (0:11.44)	0:52.60 [9] (0:11.92)	0:40.68 [8] (0:12.84)	0:27.84 [9] (0:13.51)	0:14.33 [8] (0:14.33)
Average Speed [km/h]	37.1	62.9	63.1	60.5	56.9	53.8	50.1
Top Speed [km/h]	62.9	64.9	63.9	62.4	58.5	55.2	53.3
Avg. Dist. to Rail [m]	3.2	1.0	0.8	1.3	2.6	3.0	0.6
Avg. Stride Freq. [Hz]	2.0	2.3	2.4	2.3	2.3	2.2	2.2
Avg. Stride Length [m]	5.2	7.6	7.4	7.2	6.9	6.7	6.5



Report Created: Sat 6 April 2024 20:36 GMT+10

[] Ranking at each section and finish

-:--- No data available at this section

NA No data available



Page 10/11



Horse/Jockey Name Final Rank Fastest Section Time (Section) Top Speed [km/h] (Section) Race State Glengarry 9 0:08.69 (Overall) 65.9 (1200m) Finished



Toowoomba QLD Professional

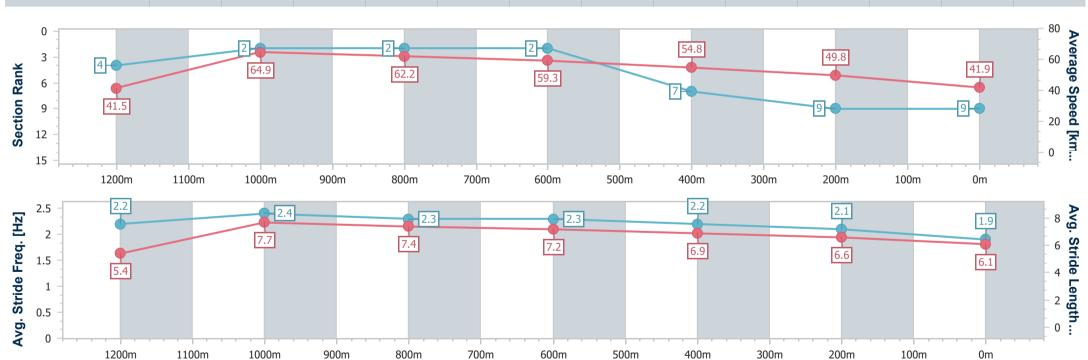
Race 6: TRACKSIDE PHOTOGRAPHY Class 2 Handicap - 1300m



06 April 2024 - 20:21

Track Rating: Heavy 9, Weather: Overcast, Rail Position: +5m Entire

Section	Overall	1200m	1000m	800m	600m	400m	200m		
Section Times	1:28.89 [9] (0:08.69)	1:20.20 [4] (0:11.13)	1:09.07 [2] (0:11.65)	0:57.42 [2] (0:12.26)	0:45.16 [2] (0:13.40)	0:31.76 [7] (0:14.59)	0:17.17 [9] (0:17.17)		
Average Speed [km/h]	41.5	64.9	62.2	59.3	54.8	49.8	41.9		
Top Speed [km/h]	62.3	65.9	64.2	61.8	57.0	53.2	45.9		
Avg. Dist. to Rail [m]	6.5	3.2	2.1	3.5	3.4	3.1	3.7		
Avg. Stride Freq. [Hz]	2.2	2.4	2.3	2.3	2.2	2.1	1.9		
Avg. Stride Length [m]	5.4	7.7	7.4	7.2	6.9	6.6	6.1		



Report Created: Sat 6 April 2024 20:36 GMT+10

[] Ranking at each section and finish

-:--- No data available at this section

NA No data available





Race 7: HAYNES - THINK PEOPLE THINK HAYNES Maiden Plate - 1920m

06 April 2024 - 20:53



Track Rating: Heavy 9, Weather: Overcast, Rail Position: +5m Entire

Sectio Field 1		5				Overall 2:07.27 (0:11.89)	1800m 1:55.38 (0:11.49)	1600m 1:43.89 (0:11.50)	1400m 1:32.39 (0:12.28)	1200m 1:20.11 (0:12.35)	1000m 1:07.76 (0:12.89)	800m 0:54.87 (0:13.55)	Last 600m 0:41.32	
Rank	TAB	Horse/Jockey	Barrier	Top Speed [km/h]	Fastest Section									Distance Travelled [m]
1	5	CALM BUCKLE	5	63.3	0:11.49	2:07.27 [1]	1:55.38 [1]	1:43.89 [1]	1:32.28 [2]	1:19.79 [2]	1:06.49 [2]	0:53.51 [2]	0:40.55	
		Alisha Donald		1600m	1800m	(0:11.89)	(0:11.49)	(0:11.61)	(0:12.49)	(0:13.30)	(0:12.98)	(0:12.96)		
2	4	WHYTEEPEE	4	63.2	0:11.58	2:07.28 [2]	1:55.05 [5]	1:43.47 [5]	1:31.84 [5]	1:19.33 [5]	1:06.12 [4]	0:53.14 [4]	0:40.12	+5
		Karl Zechner		1800m	1800m	(0:12.23)	(0:11.58)	(0:11.63)	(0:12.51)	(0:13.21)	(0:12.98)	(0:13.02)		
3	2	ITALIAN VIRTUOSO	2	62.9	0:11.47	2:07.94 [3]	1:56.00 [2]	1:44.53 [2]	1:32.83 [3]	1:20.23 [3]	1:07.13 [3]	0:54.04 [3]	0:41.12	+10
		Madeleine Wishart		1800m	1800m	(0:11.94)	(0:11.47)	(0:11.70)	(0:12.60)	(0:13.10)	(0:13.09)	(0:12.92)		
4	7	PRIDE AN' JOY	7	62.8	0:11.61	2:08.30 [4]	1:56.29 [3]	1:44.56 [4]	1:32.95 [4]	1:20.36 [4]	1:07.05 [5]	0:53.96 [5]	0:40.88	+14
		Kirk Matheson		1600m	1600m	(0:12.01)	(0:11.73)	(0:11.61)	(0:12.59)	(0:13.31)	(0:13.09)	(0:13.08)		
5	6	LIZA IN LIGHTS	6	62.2	0:11.68	2:09.26 [5]	1:56.67 [6]	1:44.90 [6]	1:33.22 [6]	1:20.78 [6]	1:07.69 [6]	0:54.49 [6]	0:41.29	+2
		Olivia Webb		1600m	1600m	(0:12.59)	(0:11.77)	(0:11.68)	(0:12.44)	(0:13.09)	(0:13.20)	(0:13.20)		
6	1	A DEVIL'S CHANCE	1	63.3	0:11.68	2:12.63 [6]	1:59.53 [7]	1:47.69 [7]	1:36.01 [7]	1:23.89 [7]	1:11.05 [7]	0:57.83 [7]	0:44.46	+13
		Cecily Eaton		1600m	1600m	(0:13.10)	(0:11.84)	(0:11.68)	(0:12.12)	(0:12.84)	(0:13.22)	(0:13.37)		
7	3	LICENCE TO THRILL	3	63.1	0:11.40	2:14.46 [7]	2:02.40 [4]	1:51.00 [3]	1:39.58 [1]	1:27.30 [1]	1:14.95 [1]	1:02.06 [1]	0:48.51	+13
		Nozi Tomizawa		1600m	1800m	(0:12.06)	(0:11.40)	(0:11.42)	(0:12.28)	(0:12.35)	(0:12.89)	(0:13.55)		

Report Created: Sat 6 April 2024 21:13 GMT+10

[] Ranking at each section and finish .:-..- No data available at this section

No data available

NA

SCN Saddle cloth number
DNF Did not finish
DNT Did not track

(Note: Timing is based on position data)





Race 7: HAYNES - THINK PEOPLE THINK HAYNES Maiden Plate - 1920m





Track Rating: Heavy 9, Weather: Overcast, Rail Position: +5m Entire

Section Field						600m 0:41.32 (0:13.98)	400m 0:27.34 (0:13.63)	200m 0:13.71 (0:13.71)		Last 600n 0:41.32	1
Rank	TAB	Horse/Jockey	Barrier	Top Speed [km/h]	Fastest Section				Margin		Distance Travelled [m]
1	5	CALM BUCKLE	5	63.3	0:11.49	0:40.55 [2]	0:27.34 [1]	0:13.68 [2]	2:07.27	0:40.55	
		Alisha Donald		1600m	1800m	(0:13.21)	(0:13.66)	(0:13.68)			
2	4	WHYTEEPEE	4	63.2	0:11.58	0:40.12 [4]	0:26.95 [3]	0:13.72 [1]	0.1L	0:40.12	+5
		Karl Zechner		1800m	1800m	(0:13.17)	(0:13.23)	(0:13.72)			
3	2	ITALIAN VIRTUOSO	2	62.9	0:11.47	0:41.12 [3]	0:27.99 [2]	0:14.17 [3]	3.9L	0:41.12	+10
		Madeleine Wishart		1800m	1800m	(0:13.13)	(0:13.82)	(0:14.17)			
4	7	PRIDE AN' JOY	7	62.8	0:11.61	0:40.88 [5]	0:27.56 [5]	0:14.02 [4]	5.9L	0:40.88	+14
		Kirk Matheson		1600m	1600m	(0:13.32)	(0:13.54)	(0:14.02)			
5	6	LIZA IN LIGHTS	6	62.2	0:11.68	0:41.29 [6]	0:27.79 [6]	0:14.30 [5]	11.4L	0:41.29	+2
		Olivia Webb		1600m	1600m	(0:13.50)	(0:13.49)	(0:14.30)			
6	1	A DEVIL'S CHANCE	1	63.3	0:11.68	0:44.46 [7]	0:30.37 [7]	0:16.03 [6]	31.2L	0:44.46	+13
		Cecily Eaton		1600m	1600m	(0:14.09)	(0:14.34)	(0:16.03)			
7	3	LICENCE TO THRILL	3	63.1	0:11.40	0:48.51 [1]	0:33.99 [4]	0:17.75 [7]	42L	0:48.51	+13
		Nozi Tomizawa		1600m	1800m	(0:14.52)	(0:16.24)	(0:17.75)			

Report Created: Sat 6 April 2024 21:13 GMT+10

[] Ranking at each section and finish No data available at this section

No data available

NA

SCN Saddle cloth number DNF Did not finish DNT Did not track

(Note: Timing is based on position data)





Horse/Jockey Name Calm Buckle Final Rank 1 Fastest Section Time (Section) Top Speed [km/h] (Section) 63.3 (1600m) Race State Finished



Toowoomba QLD Professional

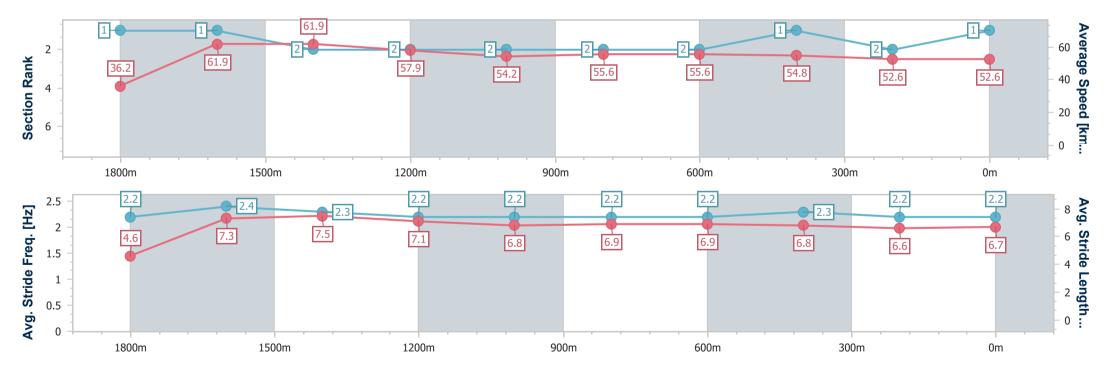
Race 7: HAYNES - THINK PEOPLE THINK HAYNES Maiden
Plate - 1920m



06 April 2024 - 20:53

Track Rating: Heavy 9, Weather: Overcast, Rail Position: +5m Entire

Section	Overall	1800m	1600m	1400m	1200m	1000m	800m	600m	400m	200m		
Section Times	2:07.27 [1] (0:11.89)	1:55.38 [1] (0:11.49)	1:43.89 [1] (0:11.61)	1:32.28 [2] (0:12.49)	1:19.79 [2] (0:13.30)	1:06.49 [2] (0:12.98)	0:53.51 [2] (0:12.96)	0:40.55 [2] (0:13.21)	0:27.34 [1] (0:13.66)	0:13.68 [2] (0:13.68)		
Average Speed [km/h]	36.2	61.9	61.9	57.9	54.2	55.6	55.6	54.8	52.6	52.6		
Top Speed [km/h]	62.5	62.7	63.3	60.1	55.2	56.3	56.6	56.7	53.5	52.9		
Avg. Dist. to Rail [m]	11.6	2.5	0.4	1.1	1.8	0.6	0.9	1.1	0.6	0.7		
Avg. Stride Freq. [Hz]	2.2	2.4	2.3	2.2	2.2	2.2	2.2	2.3	2.2	2.2		
Avg. Stride Length [m]	4.6	7.3	7.5	7.1	6.8	6.9	6.9	6.8	6.6	6.7		



Report Created: Sat 6 April 2024 21:13 GMT+10

[] Ranking at each section and finish

-:--- No data available at this section

NA No data available





Horse/Jockey Name Whyteepee Final Rank 2 Fastest Section Time (Section) 0:11.58 (1800m) Top Speed [km/h] (Section) 63.2 (1800m) Race State Finished



Toowoomba QLD Professional

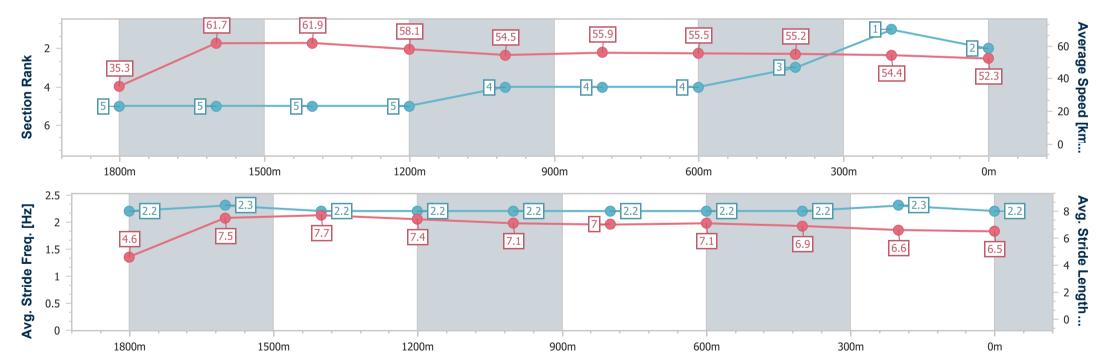
Race 7: HAYNES - THINK PEOPLE THINK HAYNES Maiden
Plate - 1920m



06 April 2024 - 20:53

Track Rating: Heavy 9, Weather: Overcast, Rail Position: +5m Entire

Section	Overall	1800m	1600m	1400m	1200m	1000m	800m	600m	400m	200m		
Section Times	2:07.28 [2] (0:12.23)	1:55.05 [5] (0:11.58)	1:43.47 [5] (0:11.63)	1:31.84 [5] (0:12.51)	1:19.33 [5] (0:13.21)	1:06.12 [4] (0:12.98)	0:53.14 [4] (0:13.02)	0:40.12 [4] (0:13.17)	0:26.95 [3] (0:13.23)	0:13.72 [1] (0:13.72)		
Average Speed [km/h]	35.3	61.7	61.9	58.1	54.5	55.9	55.5	55.2	54.4	52.3		
Top Speed [km/h]	59.8	63.2	62.5	60.5	56.3	56.6	56.2	57.9	55.1	54.0		
Avg. Dist. to Rail [m]	10.0	1.2	0.4	1.8	1.9	1.6	2.1	1.4	1.1	3.4		
Avg. Stride Freq. [Hz]	2.2	2.3	2.2	2.2	2.2	2.2	2.2	2.2	2.3	2.2		
Avg. Stride Length [m]	4.6	7.5	7.7	7.4	7.1	7.0	7.1	6.9	6.6	6.5		



Report Created: Sat 6 April 2024 21:13 GMT+10

[] Ranking at each section and finish

-:--- No data available at this section

NA No data available



Page 4/9



Horse/Jockey Name Italian Virtuoso Final Rank 3 Fastest Section Time (Section) 0:11.47 (1800m) Top Speed [km/h] (Section) 62.9 (1800m) Race State Finished



Toowoomba QLD Professional

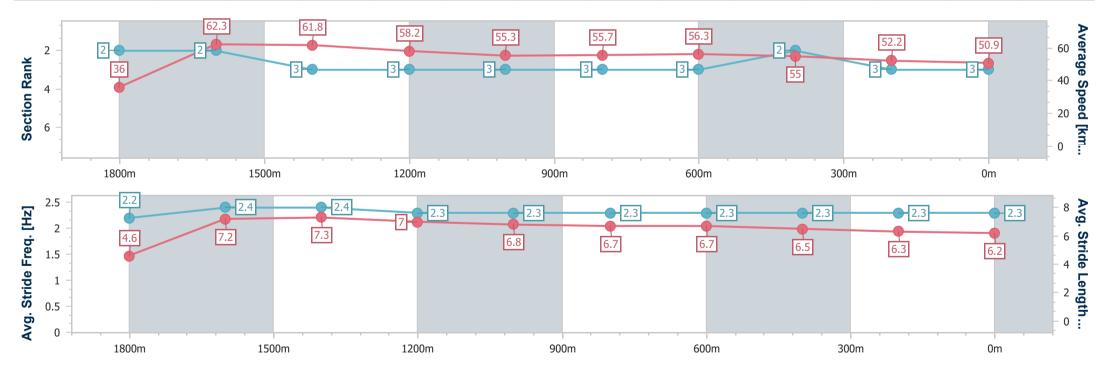
Race 7: HAYNES - THINK PEOPLE THINK HAYNES Maiden
Plate - 1920m



06 April 2024 - 20:53

Track Rating: Heavy 9, Weather: Overcast, Rail Position: +5m Entire

Section	Overall	1800m	1600m	1400m	1200m	1000m	800m	600m	400m	200m		
Section Times	2:07.94 [3] (0:11.94)	1:56.00 [2] (0:11.47)	1:44.53 [2] (0:11.70)	1:32.83 [3] (0:12.60)	1:20.23 [3] (0:13.10)	1:07.13 [3] (0:13.09)	0:54.04 [3] (0:12.92)	0:41.12 [3] (0:13.13)	0:27.99 [2] (0:13.82)	0:14.17 [3] (0:14.17)		
Average Speed [km/h]	36.0	62.3	61.8	58.2	55.3	55.7	56.3	55.0	52.2	50.9		
Top Speed [km/h]	61.9	62.9	62.7	60.4	56.0	57.1	57.7	56.6	53.9	53.1		
Avg. Dist. to Rail [m]	10.9	1.7	1.9	3.5	3.9	3.2	3.1	0.8	1.3	2.4		
Avg. Stride Freq. [Hz]	2.2	2.4	2.4	2.3	2.3	2.3	2.3	2.3	2.3	2.3		
Avg. Stride Length [m]	4.6	7.2	7.3	7.0	6.8	6.7	6.7	6.5	6.3	6.2		



Report Created: Sat 6 April 2024 21:13 GMT+10

[] Ranking at each section and finish

-:--- No data available at this section

NA No data available



Page 5/9



Horse/Jockey Name Pride An' Joy Final Rank 4 Fastest Section Time (Section) 0:11.61 (1600m) Top Speed [km/h] (Section) 62.8 (1600m) Race State Finished



Toowoomba QLD Professional

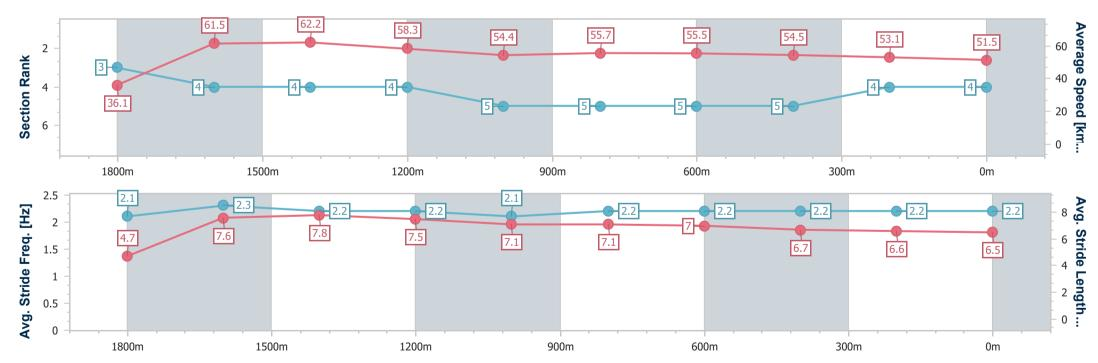
Race 7: HAYNES - THINK PEOPLE THINK HAYNES Maiden
Plate - 1920m



06 April 2024 - 20:53

Track Rating: Heavy 9, Weather: Overcast, Rail Position: +5m Entire

Section	Overall	1800m	1600m	1400m	1200m	1000m	800m	600m	400m	200m		
Section Times	2:08.30 [4] (0:12.01)	1:56.29 [3] (0:11.73)	1:44.56 [4] (0:11.61)	1:32.95 [4] (0:12.59)	1:20.36 [4] (0:13.31)	1:07.05 [5] (0:13.09)	0:53.96 [5] (0:13.08)	0:40.88 [5] (0:13.32)	0:27.56 [5] (0:13.54)	0:14.02 [4] (0:14.02)		
Average Speed [km/h]	36.1	61.5	62.2	58.3	54.4	55.7	55.5	54.5	53.1	51.5		
Top Speed [km/h]	60.6	62.7	62.8	60.7	56.1	57.0	56.5	56.0	53.7	52.7		
Avg. Dist. to Rail [m]	11.3	0.5	2.2	3.6	4.2	3.4	2.2	1.5	0.4	0.7		
Avg. Stride Freq. [Hz]	2.1	2.3	2.2	2.2	2.1	2.2	2.2	2.2	2.2	2.2		
Avg. Stride Length [m]	4.7	7.6	7.8	7.5	7.1	7.1	7.0	6.7	6.6	6.5		



Report Created: Sat 6 April 2024 21:13 GMT+10

[] Ranking at each section and finish

-:--- No data available at this section

NA No data available



Page 6/9



Horse/Jockey Name Liza In Lights Final Rank Fastest Section Time (Section) Top Speed [km/h] (Section) Race State Liza In Lights 5 62.2 (1600m) Finished



Toowoomba QLD Professional

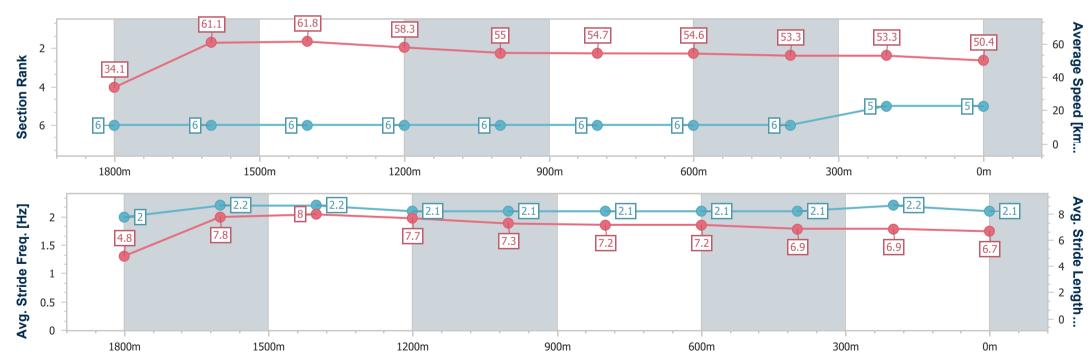
Race 7: HAYNES - THINK PEOPLE THINK HAYNES Maiden Plate - 1920m



06 April 2024 - 20:53

Track Rating: Heavy 9, Weather: Overcast, Rail Position: +5m Entire

Section	Overall	1800m	1600m	1400m	1200m	1000m	800m	600m	400m	200m		
Section Times	2:09.26 [5] (0:12.59)	1:56.67 [6] (0:11.77)	1:44.90 [6] (0:11.68)	1:33.22 [6] (0:12.44)	1:20.78 [6] (0:13.09)	1:07.69 [6] (0:13.20)	0:54.49 [6] (0:13.20)	0:41.29 [6] (0:13.50)	0:27.79 [6] (0:13.49)	0:14.30 [5] (0:14.30)		
Average Speed [km/h]	34.1	61.1	61.8	58.3	55.0	54.7	54.6	53.3	53.3	50.4		
Top Speed [km/h]	59.5	61.7	62.2	61.5	56.4	56.2	56.1	54.3	54.5	52.0		
Avg. Dist. to Rail [m]	10.2	0.6	0.5	1.2	1.4	0.6	0.9	0.2	0.7	1.8		
Avg. Stride Freq. [Hz]	2.0	2.2	2.2	2.1	2.1	2.1	2.1	2.1	2.2	2.1		
Avg. Stride Length [m]	4.8	7.8	8.0	7.7	7.3	7.2	7.2	6.9	6.9	6.7		



Report Created: Sat 6 April 2024 21:13 GMT+10

[] Ranking at each section and finish

-:--- No data available at this section

NA No data available



Page 7/9



Horse/Jockey Name A Devil's Chance Final Rank 6 Fastest Section Time (Section) 0:11.68 (1600m) Top Speed [km/h] (Section) 63.3 (1600m) Race State Finished



Toowoomba QLD Professional

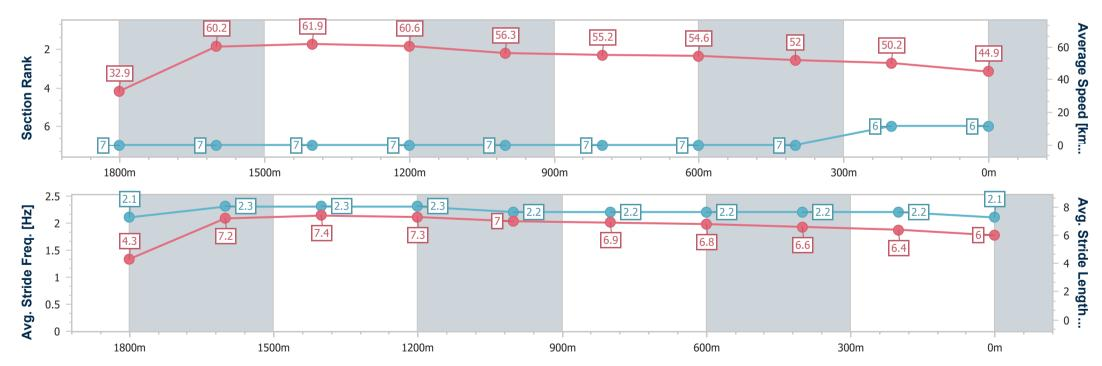
Race 7: HAYNES - THINK PEOPLE THINK HAYNES Maiden
Plate - 1920m



06 April 2024 - 20:53

Track Rating: Heavy 9, Weather: Overcast, Rail Position: +5m Entire

Section	Overall	1800m	1600m	1400m	1200m	1000m	800m	600m	400m	200m		
Section Times	2:12.63 [6] (0:13.10)	1:59.53 [7] (0:11.84)	1:47.69 [7] (0:11.68)	1:36.01 [7] (0:12.12)	1:23.89 [7] (0:12.84)	1:11.05 [7] (0:13.22)	0:57.83 [7] (0:13.37)	0:44.46 [7] (0:14.09)	0:30.37 [7] (0:14.34)	0:16.03 [6] (0:16.03)		
Average Speed [km/h]	32.9	60.2	61.9	60.6	56.3	55.2	54.6	52.0	50.2	44.9		
Top Speed [km/h]	58.6	61.4	63.3	62.4	58.4	56.8	56.4	53.5	51.2	50.8		
Avg. Dist. to Rail [m]	10.9	1.9	1.4	3.4	4.5	3.6	4.4	3.3	1.2	1.8		
Avg. Stride Freq. [Hz]	2.1	2.3	2.3	2.3	2.2	2.2	2.2	2.2	2.2	2.1		
Avg. Stride Length [m]	4.3	7.2	7.4	7.3	7.0	6.9	6.8	6.6	6.4	6.0		



Report Created: Sat 6 April 2024 21:13 GMT+10

[] Ranking at each section and finish

-:--- No data available at this section

NA No data available



Page 8/9



Horse/Jockey Name Licence To Thrill Final Rank 7 Fastest Section Time (Section) Top Speed [km/h] (Section) Race State Licence To Thrill 6 61.1 (1800m) Finished



Toowoomba QLD Professional

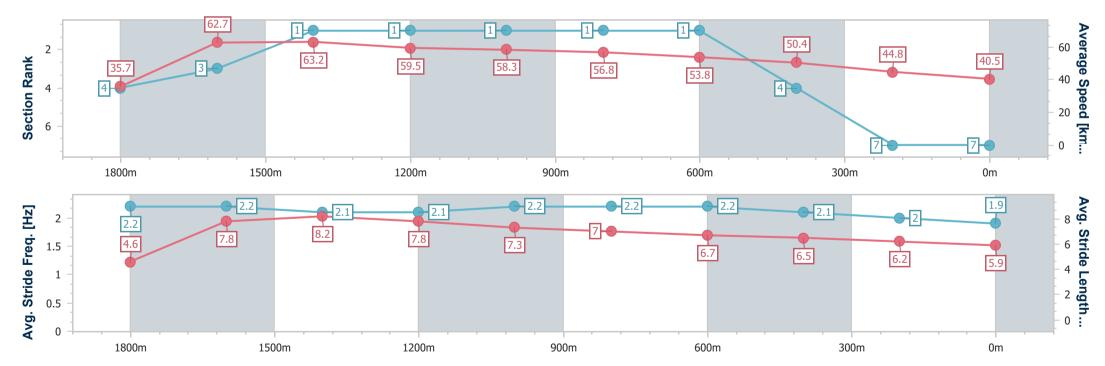
Race 7: HAYNES - THINK PEOPLE THINK HAYNES Maiden
Plate - 1920m



06 April 2024 - 20:53

Track Rating: Heavy 9, Weather: Overcast, Rail Position: +5m Entire

Section	Overall	1800m	1600m	1400m	1200m	1000m	800m	600m	400m	200m		
Section Times	2:14.46 [7] (0:12.06)	2:02.40 [4] (0:11.40)	1:51.00 [3] (0:11.42)	1:39.58 [1] (0:12.28)	1:27.30 [1] (0:12.35)	1:14.95 [1] (0:12.89)	1:02.06 [1] (0:13.55)	0:48.51 [1] (0:14.52)	0:33.99 [4] (0:16.24)	0:17.75 [7] (0:17.75)		
Average Speed [km/h]	35.7	62.7	63.2	59.5	58.3	56.8	53.8	50.4	44.8	40.5		
Top Speed [km/h]	61.1	62.7	63.1	59.9	57.9	57.1	55.1	51.4	46.9	42.7		
Avg. Dist. to Rail [m]	11.1	1.7	1.3	2.6	4.8	3.9	3.8	3.0	3.1	3.1		
Avg. Stride Freq. [Hz]	2.2	2.2	2.1	2.1	2.2	2.2	2.2	2.1	2.0	1.9		
Avg. Stride Length [m]	4.6	7.8	8.2	7.8	7.3	7.0	6.7	6.5	6.2	5.9		



Report Created: Sat 6 April 2024 21:13 GMT+10

[] Ranking at each section and finish

-:--- No data available at this section

NA No data available



Page 9/9