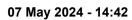


# Race 3: Mitavite QTIS Two-Years-Old Maiden Handicap - 1000m





Track Rating: Soft, Weather: Fine, Rail Position: +4.5m 1000m-0m, +3m Remainder

Section Field		5				Overall 0:57.18 (0:12.97)	800m 0:44.21 (0:09.96)	600m 0:34.25 (0:10.88)	400m 0:23.37 (0:11.43)	200m 0:11.94 (0:11.94)		Last 600m 0:34.25	
Rank	TAE	B Horse/Jockey	Barrier	Top Speed [km/h]	Fastest Section						Margin		Distance Travelled [m]
1	8	KOBAYASTAR	7	71.1	0:10.47	0:57.18 [1]	0:44.14 [3]	0:33.67 [5]	0:22.81 [5]	0:11.71 [4]	0:57.18	0:33.67	
		Chris Whiteley		800m	800m	(0:13.04)	(0:10.47)	(0:10.86)	(0:11.10)	(0:11.71)			
2	9	LOOMING LEGEND	6	71.4	0:10.37	0:57.32 [2]	0:44.22 [5]	0:33.85 [4]	0:23.17 [3]	0:11.97 [3]	0.14L	0:33.85	-3
		Brooke Johnson		800m	800m	(0:13.10)	(0:10.37)	(0:10.68)	(0:11.20)	(0:11.97)			
3	6	ALLEZ PARIS	1	72.8	0:10.10	0:57.41 [3]	0:44.41 [2]	0:34.31 [2]	0:23.53 [2]	0:12.17 [1]	0.09L	0:34.31	-4
		Tahlia Fenlon		800m	800m	(0:13.00)	(0:10.10)	(0:10.78)	(0:11.36)	(0:12.17)			
4	10	WEBS	2	72.9	0:10.27	0:57.67 [4]	0:44.57 [4]	0:34.30 [3]	0:23.39 [4]	0:12.02 [5]	0.26L	0:34.30	+0
		Nathan Thomas		800m	800m	(0:13.10)	(0:10.27)	(0:10.91)	(0:11.37)	(0:12.02)			
5	2	SMART MISSION	10	73.8	0:09.96	0:57.95 [5]	0:44.98 [1]	0:35.02 [1]	0:24.14 [1]	0:12.61 [2]	0.28L	0:35.02	+1
		Graham Kliese		800m	800m	(0:12.97)	(0:09.96)	(0:10.88)	(0:11.53)	(0:12.61)			
6	5	WILD BUDDY	9	71.4	0:10.34	0:58.00 [6]	0:44.41 [8]	0:34.07 [9]	0:23.21 [9]	0:12.11 [8]	0.05L	0:34.07	-5
		Lacey Morrison		800m	800m	(0:13.59)	(0:10.34)	(0:10.86)	(0:11.10)	(0:12.11)			
7	7	BEAUTIFUL LIES	8	71.9	0:10.32	0:58.20 [7]	0:44.86 [6]	0:34.54 [6]	0:23.76 [6]	0:12.36 [6]	0.2L	0:34.54	-2
		Adrian Layt		800m	800m	(0:13.34)	(0:10.32)	(0:10.78)	(0:11.40)	(0:12.36)			
8	1	KICKAGOAL KENNY	3	73.0	0:10.10	0:58.43 [8]	0:44.78 [9]	0:34.68 [8]	0:23.81 [7]	0:12.56 [7]	0.23L	0:34.68	+1
		Chelsea Jokic		800m	800m	(0:13.65)	(0:10.10)	(0:10.87)	(0:11.25)	(0:12.56)			
9	3	THE JUDGING SAINT	4	72.0	0:10.35	0:59.05 [9]	0:45.68 [7]	0:35.33 [7]	0:24.41 [8]	0:12.94 [9]	0.62L	0:35.33	-5
		Carl Spry		800m	800m	(0:13.37)	(0:10.35)	(0:10.92)	(0:11.47)	(0:12.94)			
10	4	TOP FELLA	5	68.1	0:10.80	1:00.45 [10]	0:46.27 [10]	0:35.47 [10]	0:23.86 [10]	0:12.06 [10]	1.4L	0:35.47	-4
		Jeffrey Felix		800m	800m	(0:14.18)	(0:10.80)	(0:11.61)	(0:11.80)	(0:12.06)			

Scratched: Raffy's Girl (#11)

[]

NA

Report Created: Tue 7 May 2024 15:44 GMT+10

Ranking at each section and finish

No data available at this section

No data available

(Note: Timing is based on position data)

SCN Saddle cloth number

DNF Did not finishDNT Did not track





Horse/Jockey Name	Kobayastar
Final Rank	1
Fastest Section Time (Section)	0:10.47 (800m)
Top Speed [km/h] (Section)	71.1 (800m)
Race State	Finished



Race 3: Mitavite QTIS Two-Years-Old Maiden Handicap - 1000m



07 May 2024 - 14:42

Track Rating: Soft, Weather: Fine, Rail Position: +4.5m 1000m-0m, + 3m Remainder

									o rtoaao.			
Section	Overall	800m	600m	400m	200m							
Section Times	0:57.18 [1] (0:13.04)	0:44.14 [3] (0:10.47)	0:33.67 [5] (0:10.86)	0:22.81 [5] (0:11.10)	0:11.71 [4] (0:11.71)			'				
verage Speed [km/h]	55.3	69.7	67.8	65.3	61.4							
Top Speed [km/h]	71.0	71.1	69.8	67.0	64.0							
vg. Dist. to Rail [m]	5.2	4.1	3.9	4.6	6.4							
vg. Stride Freq. [Hz]	2.5	2.5	2.4	2.4	2.4							
vg. Stride Length [m]	6.7	7.9	7.8	7.5	7.2							
3 - 3 - 55.3 - 9 - 12 - 800m	70	00m	600m	50	00m	400m	300m	200m	10	00m	61.4 0m	- 80 - 60 - 40 - 20 - 0
2.5 - 2.1 1.5 - 6.7 1 - 0.5 - 0	5		7.9			7.8		7.5	2.4		7.2	- 8 - 6 - 4 - 2

400m

300m

200m

Report Created: Tue 7 May 2024 15:44 GMT+10

700m

600m

500m

Ranking at each section and finish []

No data available at this section

800m

No data available NA



0m

100m



# Horse/Jockey Name Looming Legend Final Rank 2 Fastest Section Time (Section) 0:10.37 (800m) Top Speed [km/h] (Section) 71.4 (800m) Race State Finished



# **Townsville QLD Professional**

Race 3: Mitavite QTIS Two-Years-Old Maiden Handicap - 1000m



07 May 2024 - 14:42

Track Rating: Soft, Weather: Fine, Rail Position: +4.5m 1000m-0m, + 3m Remainder

Section Section Times	Overall 0:57.32 [2]	800m 0:44.22 [5]	600m 0:33.85 [4]	400m 0:23.17 [3]	200m 0:11.97 [3]						
Average Speed [km/h]	(0:13.10) 54.9	(0:10.37) 70.5	(0:10.68) 68.2	(0:11.20) 64.6	(0:11.97) 60.1						
Top Speed [km/h]	70.9	71.4	70.5	66.4	62.6						
Avg. Dist. to Rail [m]	5.4	3.6	2.7	2.4	3.3						
Avg. Stride Freq. [Hz]	2.4	2.4	2.4	2.4	2.3						
Avg. Stride Length [m]	6.9	8.1	7.9	7.5	7.3						
Section Rank  3  54.9  9  12  800m	70	00m	70.5 4	50	00m	400m	300m	200m	100m	60.1 0m	80 Average Speed [km
2.5 - 2.4  2.4  2.5 - 2.4  2.4  2.6  3.7  3.7  3.7  3.7  3.7  3.7  3.7  3			8.1	]		7.9		7.5		2.3	Avg. Stride Length

400m

300m

200m

Report Created: Tue 7 May 2024 15:44 GMT+10

700m

600m

500m

[] Ranking at each section and finish

-:--- No data available at this section

800m

NA No data available



0m

100m



# Horse/Jockey Name Allez Paris Final Rank 3 Fastest Section Time (Section) Top Speed [km/h] (Section) Race State Allez Paris 7 2.8 (800m) Finished



### **Townsville QLD Professional**

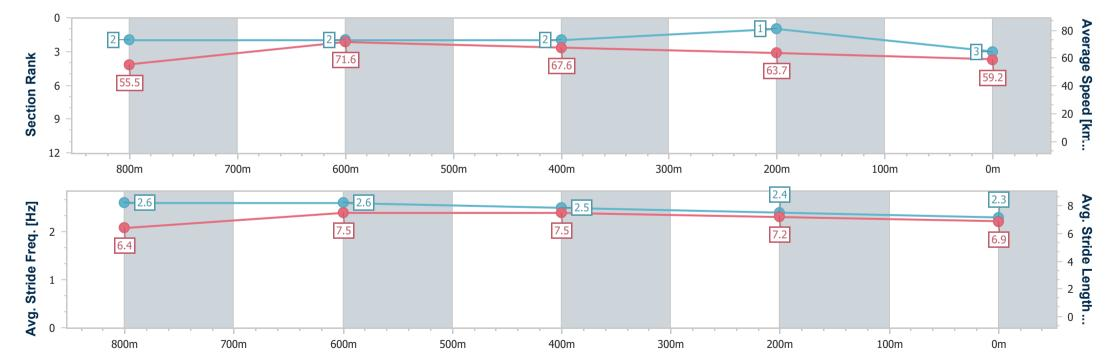
Race 3: Mitavite QTIS Two-Years-Old Maiden Handicap - 1000m



07 May 2024 - 14:42

Track Rating: Soft, Weather: Fine, Rail Position: +4.5m 1000m-0m, + 3m Remainder

Section	Overall	800m	600m	400m	200m
Section Times	0:57.41 [3] (0:13.00)	0:44.41 [2] (0:10.10)	0:34.31 [2] (0:10.78)	0:23.53 [2] (0:11.36)	0:12.17 [1] (0:12.17)
Average Speed [km/h]	55.5	71.6	67.6	63.7	59.2
Top Speed [km/h]	71.3	72.8	70.7	66.4	61.1
Avg. Dist. to Rail [m]	1.1	1.3	2.3	4.2	5.1
Avg. Stride Freq. [Hz]	2.6	2.6	2.5	2.4	2.3
Avg. Stride Length [m]	6.4	7.5	7.5	7.2	6.9



Report Created: Tue 7 May 2024 15:44 GMT+10

[] Ranking at each section and finish

-:--- No data available at this section

NA No data available



Page 4/11



Horse/Jockey Name	Webs
Final Rank	4
Fastest Section Time (Section)	0:10.27 (800m)
Top Speed [km/h] (Section)	72.9 (800m)
Race State	Finished



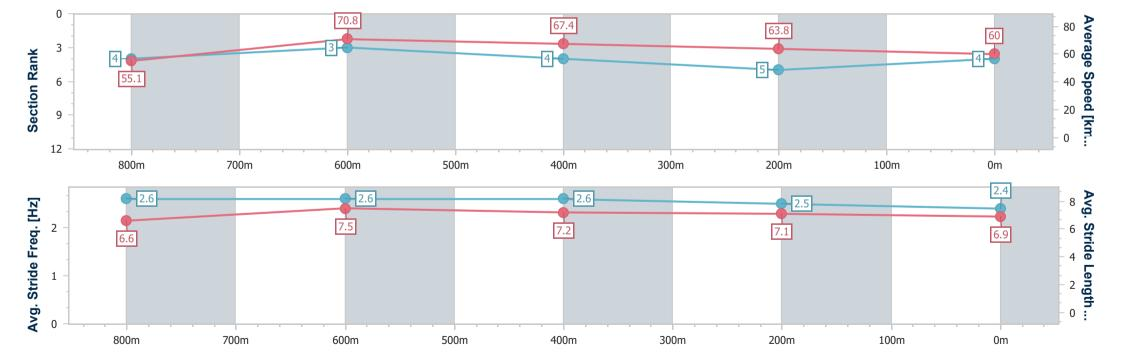
Race 3: Mitavite QTIS Two-Years-Old Maiden Handicap - 1000m



07 May 2024 - 14:42

Track Rating: Soft, Weather: Fine, Rail Position: +4.5m 1000m-0m, + 3m Remainder

Section	Overall	800m	600m	400m	200m
Section Times	0:57.67 [4] (0:13.10)	0:44.57 [4] (0:10.27)	0:34.30 [3] (0:10.91)	0:23.39 [4] (0:11.37)	0:12.02 [5] (0:12.02)
Average Speed [km/h]	55.1	70.8	67.4	63.8	60.0
Top Speed [km/h]	71.4	72.9	69.6	65.2	62.4
Avg. Dist. to Rail [m]	2.9	2.7	4.5	5.4	5.0
Avg. Stride Freq. [Hz]	2.6	2.6	2.6	2.5	2.4
Avg. Stride Length [m]	6.6	7.5	7.2	7.1	6.9



Report Created: Tue 7 May 2024 15:44 GMT+10

[] Ranking at each section and finish

-:--- No data available at this section

NA No data available



Page 5/11



Horse/Jockey Name	Smart Mission
Final Rank	5
Fastest Section Time (Section)	0:09.96 (800m)
Top Speed [km/h] (Section)	73.8 (800m)
Race State	Finished



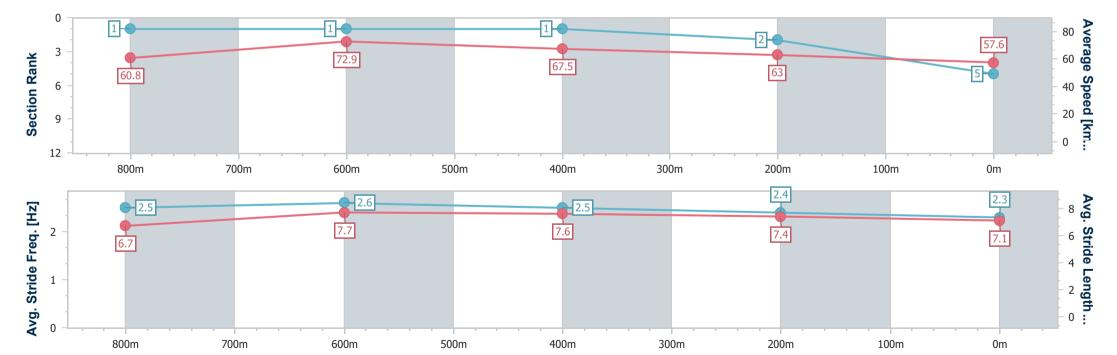
Race 3: Mitavite QTIS Two-Years-Old Maiden Handicap - 1000m



07 May 2024 - 14:42

Track Rating: Soft, Weather: Fine, Rail Position: +4.5m 1000m-0m, + 3m Remainder

Section	Overall	800m	600m	400m	200m
Section Times	0:57.95 [5] (0:12.97)	0:44.98 [1] (0:09.96)	0:35.02 [1] (0:10.88)	0:24.14 [1] (0:11.53)	0:12.61 [2] (0:12.61)
Average Speed [km/h]	60.8	72.9	67.5	63.0	57.6
Top Speed [km/h]	72.5	73.8	73.2	67.1	62.6
Avg. Dist. to Rail [m]	8.7	3.7	3.9	5.4	6.6
Avg. Stride Freq. [Hz]	2.5	2.6	2.5	2.4	2.3
Avg. Stride Length [m]	6.7	7.7	7.6	7.4	7.1



Report Created: Tue 7 May 2024 15:44 GMT+10

[] Ranking at each section and finish

-:--- No data available at this section

NA No data available



Page 6/11



# Horse/Jockey Name Wild Buddy Final Rank 6 Fastest Section Time (Section) 0:10.34 (800m) Top Speed [km/h] (Section) 71.4 (800m) Race State Finished



# **Townsville QLD Professional**

Race 3: Mitavite QTIS Two-Years-Old Maiden Handicap - 1000m



07 May 2024 - 14:42

Track Rating: Soft, Weather: Fine, Rail Position: +4.5m 1000m-0m, + 3m Remainder

Section	Overall	800m	600m	400m	200m							
Section Times	0:58.00 [6] (0:13.59)	0:44.41 [8] (0:10.34)	0:34.07 [9] (0:10.86)	0:23.21 [9] (0:11.10)	0:12.11 [8] (0:12.11)							
Average Speed [km/h]	53.0	69.8	66.8	65.2	59.7							
Top Speed [km/h]	68.1	71.4	68.8	66.7	63.8							
Avg. Dist. to Rail [m]	7.2	1.1	1.4	4.5	7.3							
Avg. Stride Freq. [Hz]	2.4	2.4	2.4	2.3	2.2							
Avg. Stride Length [m]	6.6	8.0	7.8	7.7	7.3							
Section Rank 8 9 9 9 9 9 9 9 9 9 9 9 9 9 9 9 9 9 9			69.8			66.8			65.2		59.7	80 Average Speed [km
800m	70	00m	600m	50	00m	400m	300	)m	200m	100m	0m	
2.5   2.4   2.4   2.4   2.4   2.5   2.4   2.4   2.5   2.4   2.5   2.5   2.4   2.5			8 2.4			7.8			7.7		7.3	Avg. Stride Length  8 6 4 2 0

400m

300m

200m

Report Created: Tue 7 May 2024 15:44 GMT+10

700m

600m

500m

[] Ranking at each section and finish

-:--- No data available at this section

800m

NA No data available



0m

100m

Page 7/11



# Horse/Jockey Name Final Rank 7 Fastest Section Time (Section) Top Speed [km/h] (Section) Race State Beautiful Lies 7 71.9 (800m) Finished



### Townsville QLD Professional

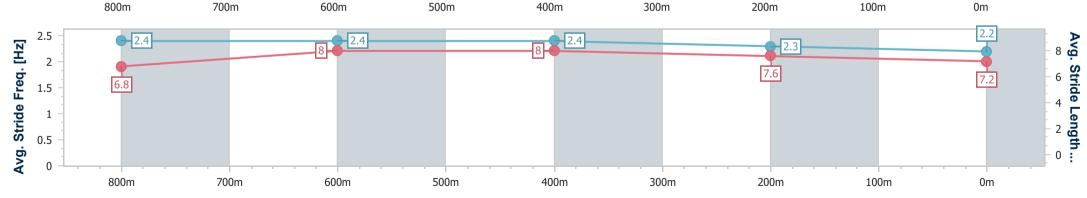
Race 3: Mitavite QTIS Two-Years-Old Maiden Handicap - 1000m



07 May 2024 - 14:42

Track Rating: Soft, Weather: Fine, Rail Position: +4.5m 1000m-0m, + 3m Remainder

								•	om Kemamuer		
Section	Overall	800m	600m	400m	200m						
Section Times	0:58.20 [7] (0:13.34)	0:44.86 [6] (0:10.32)	0:34.54 [6] (0:10.78)	0:23.76 [6] (0:11.40)	0:12.36 [6] (0:12.36)						
Average Speed [km/h]	54.0	70.5	67.6	63.7	58.3						
Top Speed [km/h]	69.9	71.9	69.6	65.5	62.3						
Avg. Dist. to Rail [m]	7.0	2.8	3.0	5.1	7.6						
Avg. Stride Freq. [Hz]	2.4	2.4	2.4	2.3	2.2						
Avg. Stride Length [m]	6.8	8.0	8.0	7.6	7.2						
Section Rank  3			70.5			67.6		63.7		58.3	80 60 8peed [km



Report Created: Tue 7 May 2024 15:44 GMT+10

[] Ranking at each section and finish

-:--- No data available at this section

NA No data available





Horse/Jockey Name	Kickagoal Kenny
Final Rank	8
Fastest Section Time (Section)	0:10.10 (800m)
Top Speed [km/h] (Section)	73.0 (800m)
Pace State	Finished



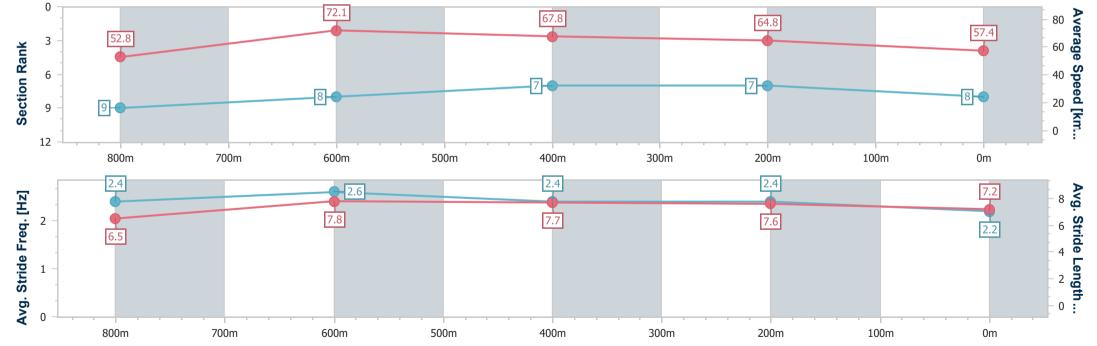
Race 3: Mitavite QTIS Two-Years-Old Maiden Handicap - 1000m



07 May 2024 - 14:42

Track Rating: Soft, Weather: Fine, Rail Position: +4.5m 1000m-0m, + 3m Remainder

Section	Overall	800m	600m	400m	200m
Section Times	0:58.43 [8] (0:13.65)	0:44.78 [9] (0:10.10)	0:34.68 [8] (0:10.87)	0:23.81 [7] (0:11.25)	0:12.56 [7] (0:12.56)
Average Speed [km/h]	52.8	72.1	67.8	64.8	57.4
Top Speed [km/h]	69.4	73.0	70.3	67.5	61.5
Avg. Dist. to Rail [m]	4.3	3.1	4.9	8.3	10.7
Avg. Stride Freq. [Hz]	2.4	2.6	2.4	2.4	2.2
Avg. Stride Length [m]	6.5	7.8	7.7	7.6	7.2



Report Created: Tue 7 May 2024 15:44 GMT+10

[] Ranking at each section and finish

-:--- No data available at this section

NA No data available



Page 9/11



Horse/Jockey Name	The Judging Saint
Final Rank	9
Fastest Section Time (Section)	0:10.35 (800m)
Top Speed [km/h] (Section)	72.0 (800m)
Race State	Finished



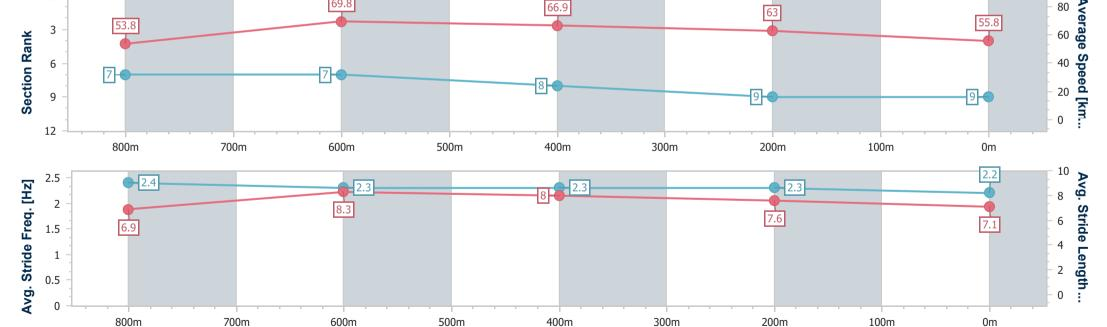
Race 3: Mitavite QTIS Two-Years-Old Maiden Handicap - 1000m



07 May 2024 - 14:42

Track Rating: Soft, Weather: Fine, Rail Position: +4.5m 1000m-0m, + 3m Remainder

Section	Overall	800m	600m	400m	200m				
Section Times	0:59.05 [9] (0:13.37)	0:45.68 [7] (0:10.35)	0:35.33 [7] (0:10.92)	0:24.41 [8] (0:11.47)	0:12.94 [9] (0:12.94)				
Average Speed [km/h]	53.8	69.8	66.9	63.0	55.8				
Top Speed [km/h]	71.6	72.0	68.8	65.0	60.0				
Avg. Dist. to Rail [m]	3.5	0.9	2.5	3.8	4.8				
Avg. Stride Freq. [Hz]	2.4	2.3	2.3	2.3	2.2				
Avg. Stride Length [m]	6.9	8.3	8.0	7.6	7.1				



Report Created: Tue 7 May 2024 15:44 GMT+10

[] Ranking at each section and finish

-:--- No data available at this section

NA No data available



Page 10/11



Horse/Jockey Name	Top Fella						
Final Rank	10						
Fastest Section Time (Section)	0:10.80 (800m)						
Top Speed [km/h] (Section)	68.1 (800m)						
Pace State	Finished						



Race 3: Mitavite QTIS Two-Years-Old Maiden Handicap - 1000m



07 May 2024 - 14:42

Track Rating: Soft, Weather: Fine, Rail Position: +4.5m 1000m-0m, + 3m Remainder

Section	Overall	800m	600m	400m	200m							
Section Times	1:00.45 [10] (0:14.18)	0:46.27 [10] (0:10.80)	0:35.47 [10] (0:11.61)	0:23.86 [10] (0:11.80)	0:12.06 [10] (0:12.06)					'		
Average Speed [km/h]	50.7	66.8	62.8	61.3	60.0							
Top Speed [km/h]	67.0	68.1	63.7	63.4	63.4							
Avg. Dist. to Rail [m]	2.5	0.7	2.3	3.4	4.3							
Avg. Stride Freq. [Hz]	2.3	2.5	2.5	2.4	2.4							
vg. Stride Length [m]	6.5	7.4	7.1	7.1	7.1							
3 - 50.7 6 - 9 - 10 12 800m	70	00m	66.8 10 600m	50	00m	62.8 10 400m	300	)m	61.3 10 200m	100m	10 0m	60 Average Speed [km
2.5 2 1.5 1 0.5			7.4			7.1			7.1		7.1	8 6 4 2 0 0

400m

300m

200m

Report Created: Tue 7 May 2024 15:44 GMT+10

700m

600m

500m

[] Ranking at each section and finish

-:--- No data available at this section

800m

NA No data available



0m

Page 11/11

100m