

Townsville QLD Professional

Race 5: Ladbrokes Same Race Multi Class 6 Plate - 1400m



07 May 2024 - 15:58

Track Rating: Soft, Weather: Fine, Rail Position: +4.5m 1000m-0m, +3m Remainder

Section Field						Overall 1:22.23 (0:14.02)	1200m 1:08.21 (0:10.99)	1000m 0:57.22 (0:11.26)	800m 0:45.96 (0:11.24)	600m 0:34.72 (0:11.32)	400m 0:23.40 (0:11.45)	Last 600m 0:34.72	
Rank	TAB	Horse/Jockey	Barrier	Top Speed [km/h]	Fastest Section								Distance Travelled [m]
1	1	SPEED LEGEND	3	66.4	0:11.11	1:22.23 [1]	1:07.64 [7]	0:56.53 [7]	0:45.05 [7]	0:33.91 [7]	0:22.67 [7]	0:33.91	
		Lacey Morrison		800m	1200m	(0:14.59)	(0:11.11)	(0:11.48)	(0:11.14)	(0:11.24)	(0:11.13)		
2	9	TALONS	5	66.3	0:11.15	1:22.28 [2]	1:08.03 [5]	0:56.88 [5]	0:45.30 [6]	0:34.13 [6]	0:22.92 [6]	0:34.13	+5
		Melea Castle		600m	1200m	(0:14.25)	(0:11.15)	(0:11.58)	(0:11.17)	(0:11.21)	(0:11.18)		
3	3	BREAKWATER BOY	6	67.0	0:10.99	1:22.62 [3]	1:08.60 [1]	0:57.61 [1]	0:46.35 [1]	0:35.11 [1]	0:23.79 [1]	0:35.11	-4
		Lachlan Overall		1200m	1200m	(0:14.02)	(0:10.99)	(0:11.26)	(0:11.24)	(0:11.32)	(0:11.45)		
4	5	CASTILE	9	66.6	0:11.01	1:22.74 [4]	1:08.70 [2]	0:57.69 [2]	0:46.29 [3]	0:35.07 [3]	0:23.74 [2]	0:35.07	+0
		Chris Whiteley		1200m	1200m	(0:14.04)	(0:11.01)	(0:11.40)	(0:11.22)	(0:11.33)	(0:11.50)		
5	6	OUTBACK ACTION	7	66.2	0:10.99	1:22.82 [5]	1:08.65 [3]	0:57.66 [3]	0:46.39 [2]	0:35.15 [2]	0:23.72 [3]	0:35.15	-5
		Brooke Johnson		1200m	1200m	(0:14.17)	(0:10.99)	(0:11.27)	(0:11.24)	(0:11.43)	(0:11.41)		
6	8	STRATHCONA	10	66.7	0:11.07	1:22.84 [6]	1:08.65 [4]	0:57.58 [4]	0:46.14 [4]	0:34.88 [4]	0:23.60 [4]	0:34.88	+3
		Nathan Thomas		Overall	1200m	(0:14.19)	(0:11.07)	(0:11.44)	(0:11.26)	(0:11.28)	(0:11.45)		
7	4	DON ARCANGELO	1	66.4	0:11.17	1:22.92 [7]	1:08.60 [6]	0:57.43 [6]	0:46.11 [5]	0:34.89 [5]	0:23.65 [5]	0:34.89	-3
		Nathan Day		600m	1200m	(0:14.32)	(0:11.17)	(0:11.32)	(0:11.22)	(0:11.24)	(0:11.47)		
8	7	RAZMENT	2	66.7	0:11.10	1:22.96 [8]	1:08.27 [8]	0:57.13 [8]	0:45.67 [8]	0:34.57 [8]	0:23.27 [8]	0:34.57	-2
		Isabella Teh		800m	800m	(0:14.69)	(0:11.14)	(0:11.46)	(0:11.10)	(0:11.30)	(0:11.20)		
9	2	AIDENABET	4	68.1	0:11.02	1:23.35 [9]	1:08.41 [9]	0:57.29 [9]	0:45.81 [9]	0:34.79 [9]	0:23.62 [9]	0:34.79	+2
		Chelsea Jokic		800m	800m	(0:14.94)	(0:11.12)	(0:11.48)	(0:11.02)	(0:11.17)	(0:11.38)		

Scratched: Defrosted (#10)

[]

Report Created: Tue 7 May 2024 16:17 GMT+10

Ranking at each section and finish No data available at this section

NA No data available

(Note: Timing is based on position data)

SCN Saddle cloth number

DNF Did not finish
DNT Did not track





Townsville QLD Professional

Race 5: Ladbrokes Same Race Multi Class 6 Plate - 1400m



07 May 2024 - 15:58

Track Rating: Soft, Weather: Fine, Rail Position: +4.5m 1000m-0m, +3m Remainder

Section 200m Last 600m 0:11.95 0:34.72 **Field Times** (0:11.95)Rank TAB Horse/Jockey **Barrier Top Speed Fastest** Distance Margin [km/h] Section Travelled [m] 1:22.23 0:33.91 1 SPEED LEGEND 3 66.4 0:11.11 0:11.54 [6] Lacey Morrison 800m 1200m (0:11.54) 0:11.74 [4] 0.05L 0:34.13 +5 2 9 TALONS 66.3 0:11.15 5 Melea Castle 600m 1200m (0:11.74)67.0 0:10.99 0:12.34 [1] 0.34L 0:35.11 3 BREAKWATER BOY Lachlan Overall 1200m 1200m (0:12.34)0.12L 66.6 0:11.01 0:12.24 [2] 0:35.07 +0 5 CASTILE 9 4 Chris Whitelev 1200m 1200m (0:12.24)0:10.99 0:12.31 [3] 0.08L 0:35.15 -5 66.2 5 6 OUTBACK ACTION 7 Brooke Johnson 1200m 1200m (0:12.31)0.02L 66.7 0:11.07 0:12.15 [5] 0:34.88 +3 8 STRATHCONA 10 6 Nathan Thomas Overall 1200m (0:12.15)0.08L 0:34.89 66.4 0:11.17 0:12.18 [7] -3 DON ARCANGELO Nathan Day 1200m (0:12.18)600m 66.7 0:11.10 0:12.07 [8] 0.04L 0:34.57 -2 RAZMENT 2 Isabella Teh 800m 800m (0:12.07)

0.39L

Scratched: Defrosted (#10)

[]

2 AIDENABET

Chelsea Jokic

Report Created: Tue 7 May 2024 16:17 GMT+10

Ranking at each section and finish

-:--.- No data available at this section

NA No data available

SCN Saddle cloth number
DNF Did not finish
DNT Did not track

0:12.24 [9]

(0:12.24)

0:11.02

800m

(Note: Timing is based on position data)

68.1

800m



0:34.79

+2



Horse/Jockey Name Speed Legend **Final Rank** 0:11.11 (1200m) **Fastest Section Time (Section)** Top Speed [km/h] (Section) 66.4 (800m) Race State Finished



Townsville QLD Professional

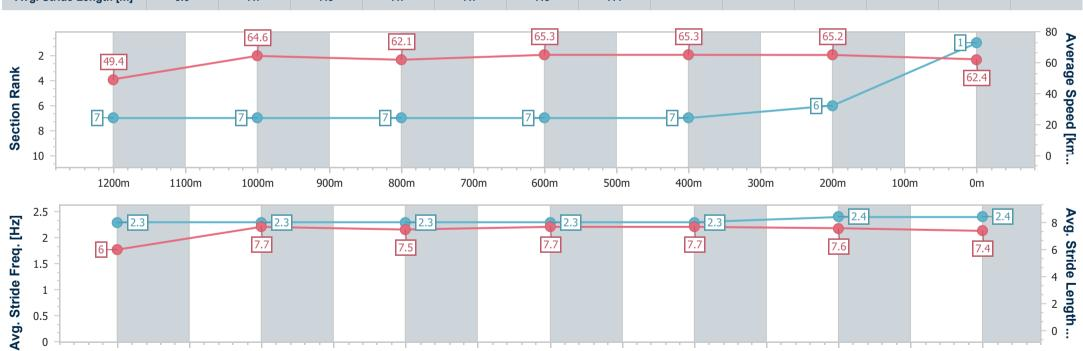
Race 5: Ladbrokes Same Race Multi Class 6 Plate - 1400m



07 May 2024 - 15:58

Track Rating: Soft, Weather: Fine, Rail Position: +4.5m 1000m-0m, + 3m Remainder

Section	Overall	1200m	1000m	800m	600m	400m	200m	
Section Times	1:22.23 [1] (0:14.59)	1:07.64 [7] (0:11.11)	0:56.53 [7] (0:11.48)	0:45.05 [7] (0:11.14)	0:33.91 [7] (0:11.24)	0:22.67 [7] (0:11.13)	0:11.54 [6] (0:11.54)	
Average Speed [km/h]	49.4	64.6	62.1	65.3	65.3	65.2	62.4	
Top Speed [km/h]	64.9	65.3	64.3	66.4	66.1	66.1	64.6	·
Avg. Dist. to Rail [m]	2.7	1.5	2.2	2.2	3.7	6.1	6.0	
Avg. Stride Freq. [Hz]	2.3	2.3	2.3	2.3	2.3	2.4	2.4	
Avg. Stride Length [m]	6.0	7.7	7.5	7.7	7.7	7.6	7.4	



600m

500m

400m

300m

200m

Report Created: Tue 7 May 2024 16:17 GMT+10

1100m

1000m

900m

800m

700m

1200m

[] Ranking at each section and finish

No data available at this section -0----

NA No data available

0



0m

100m



Horse/Jockey Name Talons 2 **Final Rank** 0:11.15 (1200m) **Fastest Section Time (Section)** Top Speed [km/h] (Section) 66.3 (600m) Race State Finished



Townsville QLD Professional

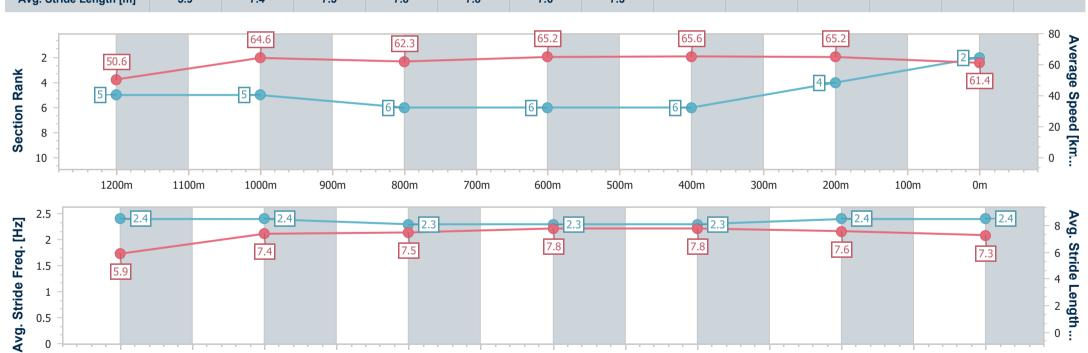
Race 5: Ladbrokes Same Race Multi Class 6 Plate - 1400m



07 May 2024 - 15:58

Track Rating: Soft, Weather: Fine, Rail Position: +4.5m 1000m-0m, + 3m Remainder

Section	Overall	1200m	1000m	800m	600m	400m	200m
Section Times	1:22.28 [2] (0:14.25)	1:08.03 [5] (0:11.15)	0:56.88 [5] (0:11.58)	0:45.30 [6] (0:11.17)	0:34.13 [6] (0:11.21)	0:22.92 [6] (0:11.18)	0:11.74 [4] (0:11.74)
Average Speed [km/h]	50.6	64.6	62.3	65.2	65.6	65.2	61.4
Top Speed [km/h]	65.7	66.3	64.7	65.9	66.3	65.9	63.7
Avg. Dist. to Rail [m]	3.8	0.6	0.5	2.6	4.7	7.4	7.8
Avg. Stride Freq. [Hz]	2.4	2.4	2.3	2.3	2.3	2.4	2.4
Avg. Stride Length [m]	5.9	7.4	7.5	7.8	7.8	7.6	7.3



600m

500m

400m

300m

200m

Report Created: Tue 7 May 2024 16:17 GMT+10

1100m

1000m

900m

800m

700m

1200m

[] Ranking at each section and finish

No data available at this section -0----

NA No data available

0



0m

100m

Page 4/11



Horse/Jockey Name **Breakwater Boy Final Rank** 3 **Fastest Section Time (Section)** 0:10.99 (1200m) Top Speed [km/h] (Section) 67.0 (1200m) Race State Finished



Townsville QLD Professional

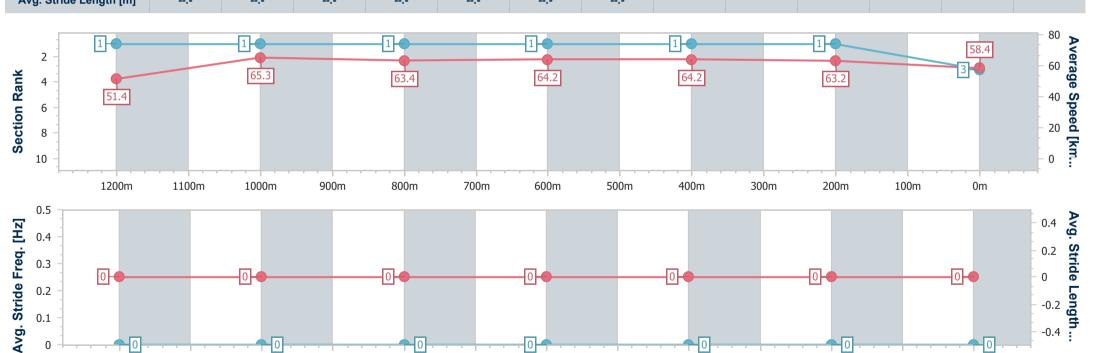
Race 5: Ladbrokes Same Race Multi Class 6 Plate - 1400m



07 May 2024 - 15:58

Track Rating: Soft, Weather: Fine, Rail Position: +4.5m 1000m-0m, + 3m Remainder

	Section	Overall	1200m	1000m	800m	600m	400m	200m			
	Section Times	1:22.62 [3] (0:14.02)	1:08.60 [1] (0:10.99)	0:57.61 [1] (0:11.26)	0:46.35 [1] (0:11.24)	0:35.11 [1] (0:11.32)	0:23.79 [1] (0:11.45)	0:12.34 [1] (0:12.34)			
	Average Speed [km/h]	51.4	65.3	63.4	64.2	64.2	63.2	58.4			
	Top Speed [km/h]	66.5	67.0	64.5	64.6	64.4	64.2	61.9			
	Avg. Dist. to Rail [m]	5.3	0.7	1.9	0.5	2.0	3.5	4.8			
-	Avg. Stride Freq. [Hz]						,-				
A	vg. Stride Length [m]										



600m

500m

400m

300m

200m

700m

800m

Report Created: Tue 7 May 2024 16:17 GMT+10

1100m

1000m

900m

1200m

[] Ranking at each section and finish

No data available at this section -0----

NA No data available

0



0m

Page 5/11

100m



Horse/Jockey Name Castile Final Rank 4 Fastest Section Time (Section) 0:11.01 (1200m) Top Speed [km/h] (Section) 66.6 (1200m) Race State Finished



Townsville QLD Professional

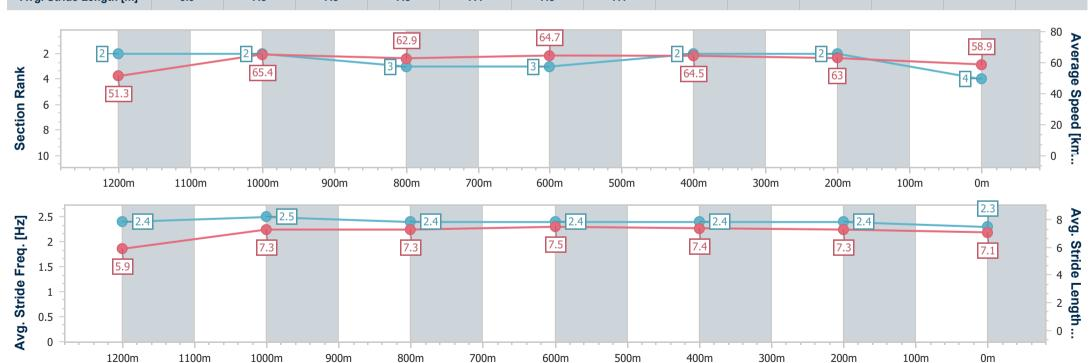
Race 5: Ladbrokes Same Race Multi Class 6 Plate - 1400m



07 May 2024 - 15:58

Track Rating: Soft, Weather: Fine, Rail Position: +4.5m 1000m-0m, + 3m Remainder

Section	Overall	1200m	1000m	800m	600m	400m	200m
Section Times	1:22.74 [4] (0:14.04)	1:08.70 [2] (0:11.01)	0:57.69 [2] (0:11.40)	0:46.29 [3] (0:11.22)	0:35.07 [3] (0:11.33)	0:23.74 [2] (0:11.50)	0:12.24 [2] (0:12.24)
Average Speed [km/h]	51.3	65.4	62.9	64.7	64.5	63.0	58.9
Top Speed [km/h]	65.8	66.6	65.0	65.3	65.0	64.0	61.7
Avg. Dist. to Rail [m]	6.6	1.6	0.6	1.7	3.0	3.4	5.1
Avg. Stride Freq. [Hz]	2.4	2.5	2.4	2.4	2.4	2.4	2.3
Avg. Stride Length [m]	5.9	7.3	7.3	7.5	7.4	7.3	7.1



Report Created: Tue 7 May 2024 16:17 GMT+10

[] Ranking at each section and finish

-:--.- No data available at this section

NA No data available



Page 6/11



Horse/Jockey Name Outback Action Final Rank 5 Fastest Section Time (Section) Top Speed [km/h] (Section) Race State Outback Action 6:10.99 (1200m) Finished



Townsville QLD Professional

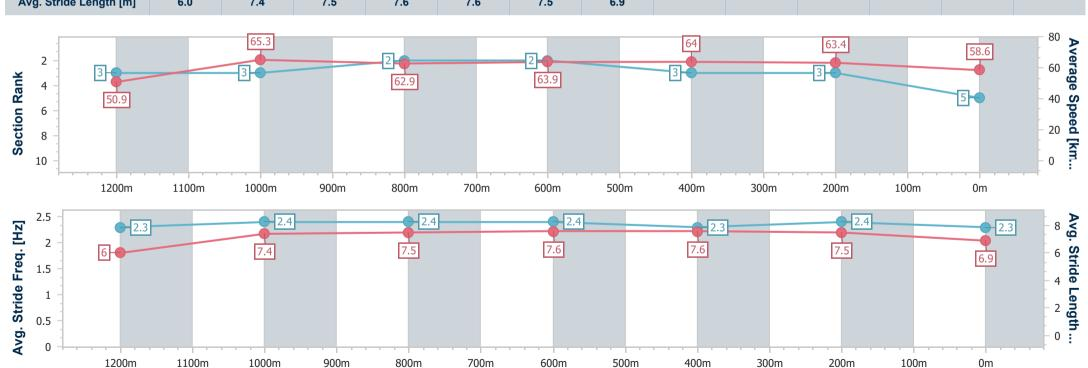
Race 5: Ladbrokes Same Race Multi Class 6 Plate - 1400m



07 May 2024 - 15:58

Track Rating: Soft, Weather: Fine, Rail Position: +4.5m 1000m-0m, + 3m Remainder

Section		Overall	1200m	1000m	800m	600m	400m	200m		
Section Times		1:22.82 [5] (0:14.17)	1:08.65 [3] (0:10.99)	0:57.66 [3] (0:11.27)	0:46.39 [2] (0:11.24)	0:35.15 [2] (0:11.43)	0:23.72 [3] (0:11.41)	0:12.31 [3] (0:12.31)		
Average Speed [k	km/h]	50.9	65.3	62.9	63.9	64.0	63.4	58.6		
Top Speed [km	/h]	66.0	66.2	64.8	65.9	66.1	65.2	61.0		
Avg. Dist. to Rail	l [m]	4.6	1.7	3.2	0.7	2.5	4.0	3.9		
Avg. Stride Freq.	[Hz]	2.3	2.4	2.4	2.4	2.3	2.4	2.3		
Avg. Stride Lengt	th [m]	6.0	7.4	7.5	7.6	7.6	7.5	6.9		



Report Created: Tue 7 May 2024 16:17 GMT+10

[] Ranking at each section and finish

-:--- No data available at this section

NA No data available



Page 7/11



Horse/Jockey Name	Strathcona
Final Rank	6
Fastest Section Time (Section)	0:11.07 (1200m)
Top Speed [km/h] (Section)	66.7 (Overall)
Race State	Finished



Townsville QLD Professional

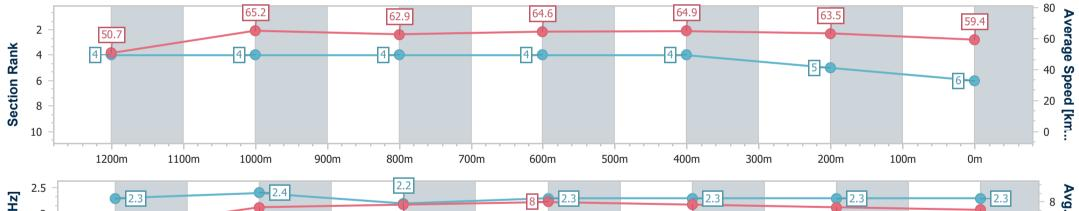
Race 5: Ladbrokes Same Race Multi Class 6 Plate - 1400m

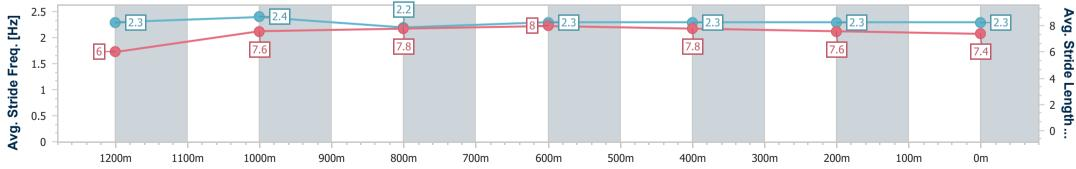


07 May 2024 - 15:58

Track Rating: Soft, Weather: Fine, Rail Position: +4.5m 1000m-0m, + 3m Remainder

1:22.84 [6] (0:14.19)	1:08.65 [4] (0:11.07)	0:57.58 [4] (0:11.44)	0:46.14 [4] (0:11.26)	0:34.88 [4]	0:23.60 [4]	0:12.15 [5]						
F0.7			(3331120)	(0:11.28)	(0:11.45)	(0:12.15)						
50.7	65.2	62.9	64.6	64.9	63.5	59.4						
66.7	66.3	64.8	65.0	65.7	65.0	61.4						
8.9	2.0	0.4	2.5	3.5	5.9	8.5						
2.3	2.4	2.2	2.3	2.3	2.3	2.3						
6.0	7.6	7.8	8.0	7.8	7.6	7.4						
												- 80
	8.9 2.3	8.9 2.0 2.3 2.4	8.9 2.0 0.4 2.3 2.4 2.2 6.0 7.6 7.8	8.9 2.0 0.4 2.5 2.3 2.4 2.2 2.3 6.0 7.6 7.8 8.0	8.9 2.0 0.4 2.5 3.5 2.3 2.4 2.2 2.3 2.3 6.0 7.6 7.8 8.0 7.8	8.9 2.0 0.4 2.5 3.5 5.9 2.3 2.4 2.2 2.3 2.3 2.3 6.0 7.6 7.8 8.0 7.8 7.6	66.7 66.3 64.8 65.0 65.7 65.0 61.4 8.9 2.0 0.4 2.5 3.5 5.9 8.5 2.3 2.4 2.2 2.3 2.3 2.3 2.3 6.0 7.6 7.8 8.0 7.8 7.6 7.4	66.7 66.3 64.8 65.0 65.7 65.0 61.4 8.9 2.0 0.4 2.5 3.5 5.9 8.5 2.3 2.4 2.2 2.3 2.3 2.3 2.3 6.0 7.6 7.8 8.0 7.8 7.6 7.4	66.7 66.3 64.8 65.0 65.7 65.0 61.4 8.9 2.0 0.4 2.5 3.5 5.9 8.5 2.3 2.4 2.2 2.3 2.3 2.3 2.3 6.0 7.6 7.8 8.0 7.8 7.6 7.4	66.7 66.3 64.8 65.0 65.7 65.0 61.4 8.9 2.0 0.4 2.5 3.5 5.9 8.5 2.3 2.4 2.2 2.3 2.3 2.3 2.3 6.0 7.6 7.8 8.0 7.8 7.6 7.4	66.7 66.3 64.8 65.0 65.7 65.0 61.4 8.9 2.0 0.4 2.5 3.5 5.9 8.5 2.3 2.4 2.2 2.3 2.3 2.3 2.3 6.0 7.6 7.8 8.0 7.8 7.6 7.4	66.7 66.3 64.8 65.0 65.7 65.0 61.4 8.9 2.0 0.4 2.5 3.5 5.9 8.5 2.3 2.4 2.2 2.3 2.3 2.3 6.0 7.6 7.8 8.0 7.8 7.6 7.4





Report Created: Tue 7 May 2024 16:17 GMT+10

[] Ranking at each section and finish

-:--- No data available at this section

NA No data available



Page 8/11



Horse/Jockey Name Don Arcangelo Final Rank 7 Fastest Section Time (Section) Top Speed [km/h] (Section) Race State Don Arcangelo 6.4 (600m) Finished



Townsville QLD Professional

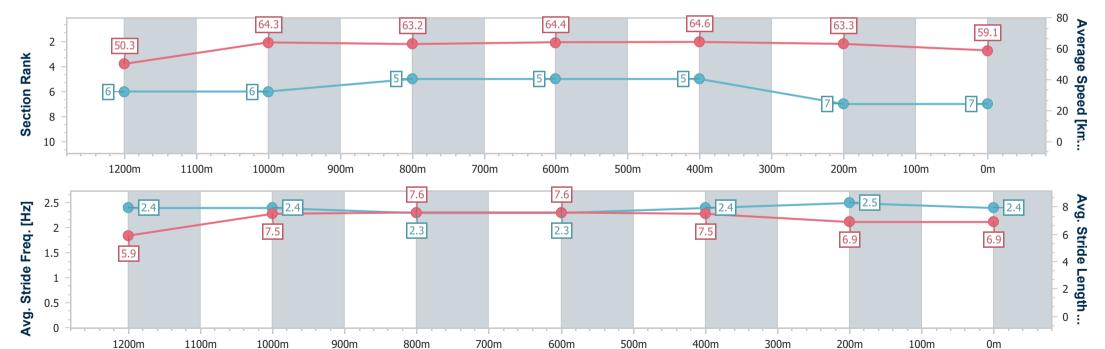
Race 5: Ladbrokes Same Race Multi Class 6 Plate - 1400m



07 May 2024 - 15:58

Track Rating: Soft, Weather: Fine, Rail Position: +4.5m 1000m-0m, + 3m Remainder

Section	Overall	1200m	1000m	800m	600m	400m	200m	
Section Times	1:22.92 [7] (0:14.32)	1:08.60 [6] (0:11.17)	0:57.43 [6] (0:11.32)	0:46.11 [5] (0:11.22)	0:34.89 [5] (0:11.24)	0:23.65 [5] (0:11.47)	0:12.18 [7] (0:12.18)	
Average Speed [km/h]	50.3	64.3	63.2	64.4	64.6	63.3	59.1	
Top Speed [km/h]	65.8	65.1	65.0	65.5	66.4	64.8	61.3	
Avg. Dist. to Rail [m]	3.0	0.6	1.3	0.2	2.0	5.1	7.0	
Avg. Stride Freq. [Hz]	2.4	2.4	2.3	2.3	2.4	2.5	2.4	
Avg. Stride Length [m]	5.9	7.5	7.6	7.6	7.5	6.9	6.9	



Report Created: Tue 7 May 2024 16:17 GMT+10

[] Ranking at each section and finish

-:--- No data available at this section

NA No data available



Page 9/11



Horse/Jockey Name Razment Final Rank 8 Fastest Section Time (Section) 0:11.10 (800m) Top Speed [km/h] (Section) 66.7 (800m) Race State Finished



400m

500m

300m

Townsville QLD Professional

Race 5: Ladbrokes Same Race Multi Class 6 Plate - 1400m



07 May 2024 - 15:58

Track Rating: Soft, Weather: Fine, Rail Position: +4.5m 1000m-0m, + 3m Remainder

Section Section Times	Overall 1:22.96 [8]	1200m 1:08.27 [8]	1000m 0:57.13 [8]	800m 0:45.67 [8]	600m 0:34.57 [8]	400m 0:23.27 [8]	200m 0:12.07 [8]						
Coolon Timos	(0:14.69)	(0:11.14)	(0:11.46)	(0:11.10)	(0:11.30)	(0:11.20)	(0:12.07)						
Average Speed [km/h]	49.1	64.5	62.2	65.2	64.5	64.8	59.6						
Top Speed [km/h]	65.8	65.7	64.5	66.7	65.7	66.3	65.1						
Avg. Dist. to Rail [m]	2.1	1.1	2.0	1.0	2.4	3.7	5.4						
Avg. Stride Freq. [Hz]	2.2	2.4	2.3	2.4	2.4	2.4	2.3						
Avg. Stride Length [m]	6.2	7.4	7.4	7.7	7.6	7.5	7.0						
2 - 49.1		64.5		62.2		65.2		64.5		64.8		59.6	80 Average Speed [km
1200m 2.5 2.2 2.1 1.5 0.5 0.5	1100m	1000m	900m	800m	700m	600m	500m	400m 2.4 7.6	300m	200m 2.4 7.5	100m	0m 2.3	8 8 Stride Length

600m

700m

800m

Report Created: Tue 7 May 2024 16:17 GMT+10

1100m

1000m

900m

1200m

[] Ranking at each section and finish

-:--- No data available at this section

NA No data available



0m

100m

200m

Page 10/11



Horse/Jockey Name Aidenabet **Final Rank** 9 0:11.02 (800m) **Fastest Section Time (Section)** Top Speed [km/h] (Section) 68.1 (800m) Race State Finished



Townsville QLD Professional

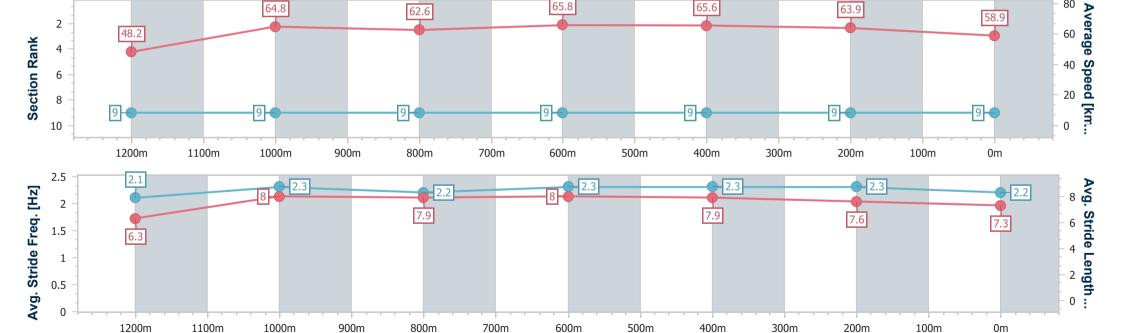
Race 5: Ladbrokes Same Race Multi Class 6 Plate - 1400m



07 May 2024 - 15:58

Track Rating: Soft, Weather: Fine, Rail Position: +4.5m 1000m-0m, + 3m Remainder

Section	Overall	1200m	1000m	800m	600m	400m	200m
Section Times	1:23.35 [9] (0:14.94)	1:08.41 [9] (0:11.12)	0:57.29 [9] (0:11.48)	0:45.81 [9] (0:11.02)	0:34.79 [9] (0:11.17)	0:23.62 [9] (0:11.38)	0:12.24 [9] (0:12.24)
Average Speed [km/h]	48.2	64.8	62.6	65.8	65.6	63.9	58.9
Top Speed [km/h]	66.1	66.2	64.1	68.1	66.6	65.9	62.4
Avg. Dist. to Rail [m]	5.5	2.3	0.3	1.6	3.6	6.6	10.0
Avg. Stride Freq. [Hz]	2.1	2.3	2.2	2.3	2.3	2.3	2.2
Avg. Stride Length [m]	6.3	8.0	7.9	8.0	7.9	7.6	7.3



600m

500m

Report Created: Tue 7 May 2024 16:17 GMT+10

1100m

1000m

900m

800m

700m

1200m

[] Ranking at each section and finish

No data available at this section -0----

NA No data available



0m

Page 11/11

100m

200m