

Race 7: Tradies Race Day Friday 17 May BM55 Handicap - 1200m

07 May 2024 - 17:11



Track Rating: Soft, Weather: Fine, Rail Position: +4.5m 1000m-0m, +3m Remainder

Section Field		5				Overall 1:10.11 (0:13.29)	1000m 0:56.82 (0:10.72)	800m 0:46.10 (0:10.90)	600m 0:35.20 (0:11.30)	400m 0:23.90 (0:11.61)	200m 0:12.29 (0:12.29)		Last 600m 0:35.20	
Rank	TAB	Horse/Jockey	Barrier	Top Speed [km/h]	Fastest Section							Margin		Distance Travelled [m]
1	10	I EFF OH	6	67.7	0:10.97	1:10.11 [1]	0:56.82 [1]	0:45.85 [2]	0:34.86 [3]	0:23.66 [2]	0:12.28 [2]	1:10.11	0:34.86	
		Gabrielle Semmens		Overall	1000m	(0:13.29)	(0:10.97)	(0:10.99)	(0:11.20)	(0:11.38)	(0:12.28)			
2	4	HIT SNOOZE	10	69.7	0:10.48	1:10.14 [2]	0:56.61 [3]	0:46.13 [1]	0:35.23 [1]	0:23.93 [1]	0:12.32 [1]	0.03L	0:35.23	+1
		Ashley Butler		1000m	1000m	(0:13.53)	(0:10.48)	(0:10.90)	(0:11.30)	(0:11.61)	(0:12.32)			
3	11	LISTEN LISTEN	5	67.8	0:10.86	1:10.24 [3]	0:56.61 [4]	0:45.75 [4]	0:34.87 [4]	0:23.64 [4]	0:12.24 [3]	0.1L	0:34.87	+7
		Graham Kliese		800m	1000m	(0:13.63)	(0:10.86)	(0:10.88)	(0:11.23)	(0:11.40)	(0:12.24)			
4	2	ZOUHOPE	12	67.9	0:10.80	1:10.26 [4]	0:56.39 [6]	0:45.59 [6]	0:34.63 [6]	0:23.49 [6]	0:12.07 [5]	0.02L	0:34.63	+8
		Tyler Leslight		1000m	1000m	(0:13.87)	(0:10.80)	(0:10.96)	(0:11.14)	(0:11.42)	(0:12.07)			
5	6	SENSATIONABULL	1	66.9	0:10.89	1:10.31 [5]	0:56.82 [2]	0:45.74 [5]	0:34.85 [5]	0:23.50 [7]	0:12.11 [7]	0.05L	0:34.85	+2
		Chelsea Jokic		800m	800m	(0:13.49)	(0:11.08)	(0:10.89)	(0:11.35)	(0:11.39)	(0:12.11)			
6	13	LIGHTHEADEDNESS	14	67.1	0:10.87	1:10.43 [6]	0:56.23 [11]	0:45.36 [11]	0:34.38 [10]	0:23.29 [10]	0:11.95 [9]	0.12L	0:34.38	+8
		Adrian Layt		600m	1000m	(0:14.20)	(0:10.87)	(0:10.98)	(0:11.09)	(0:11.34)	(0:11.95)			
7	8	VILA TINTO	9	68.7	0:10.89	1:10.45 [7]	0:56.44 [10]	0:45.53 [9]	0:34.60 [8]	0:23.71 [5]	0:12.26 [6]	0.02L	0:34.60	+7
		Rebecca Wilson		800m	600m	(0:14.01)	(0:10.91)	(0:10.93)	(0:10.89)	(0:11.45)	(0:12.26)			
8	9	IRISH MAUDIE	2	67.4	0:10.91	1:10.91 [8]	0:56.99 [8]	0:46.08 [7]	0:35.17 [7]	0:23.91 [8]	0:12.56 [8]	0.46L	0:35.17	+0
		Scott Sheargold		800m	1000m	(0:13.92)	(0:10.91)	(0:10.91)	(0:11.26)	(0:11.35)	(0:12.56)			
9	17	TENNAGAIN	17	73.8	0:10.58	1:10.91 [9]	0:57.14 [5]	0:46.56 [3]	0:35.71 [2]	0:24.40 [3]	0:12.73 [4]	0L	0:35.71	+4
		Lacey Morrison		Overall	1000m	(0:13.77)	(0:10.58)	(0:10.85)	(0:11.31)	(0:11.67)	(0:12.73)			
10	16	WISHNOWSKY	11	67.3	0:10.96	1:10.95 [10]	0:56.95 [9]	0:45.99 [10]	0:34.83 [12]	0:23.72 [12]	0:12.23 [11]	0.04L	0:34.83	+14
		Jenna Edwards		1000m	1000m	(0:14.00)	(0:10.96)	(0:11.16)	(0:11.11)	(0:11.49)	(0:12.23)			

Scratched: Kefalonia (#1), Let's Roll (#14), Nic Me Some (#5), Admiral Ash (#18), Ice Skater (#15)

Report Created: Tue 7 May 2024 17:42 GMT+10 (Note: Timing is based on position data)

[] Ranking at each section and finish .:-..- No data available at this section

No data available

NA

SCN Saddle cloth number
DNF Did not finish
DNT Did not track





Race 7: Tradies Race Day Friday 17 May BM55 Handicap - 1200m

07 May 2024 - 17:11



Track Rating: Soft, Weather: Fine, Rail Position: +4.5m 1000m-0m, +3m Remainder

Section Field 1		S				Overall 1:10.11 (0:13.29)	1000m 0:56.82 (0:10.72)	800m 0:46.10 (0:10.90)	600m 0:35.20 (0:11.30)	400m 0:23.90 (0:11.61)	200m 0:12.29 (0:12.29)		Last 600m 0:35.20	
Rank	TAE	B Horse/Jockey	Barrier	Top Speed [km/h]	Fastest Section							Margin		Distance Travelled [m]
11	3	COLLOMBATTI	4	67.6	0:10.97	1:11.05 [11]	0:57.16 [7]	0:46.19 [8]	0:35.20 [9]	0:23.93 [9]	0:12.44 [10]	0.1L	0:35.20	+6
		Lachlan Overall		800m	1000m	(0:13.89)	(0:10.97)	(0:10.99)	(0:11.27)	(0:11.49)	(0:12.44)			
12	12	OH MY HAT	15	68.3	0:10.71	1:11.57 [12]	0:56.86 [13]	0:46.15 [13]	0:35.07 [13]	0:23.94 [13]	0:12.56 [13]	0.52L	0:35.07	+8
		Tahlia Fenlon		1000m	1000m	(0:14.71)	(0:10.71)	(0:11.08)	(0:11.13)	(0:11.38)	(0:12.56)			
13	7	MCNAIR	3	67.8	0:10.83	1:12.49 [13]	0:58.22 [12]	0:47.39 [12]	0:36.39 [11]	0:25.26 [11]	0:13.72 [12]	0.92L	0:36.39	-2
		Carl Spry		1000m	1000m	(0:14.27)	(0:10.83)	(0:11.00)	(0:11.13)	(0:11.54)	(0:13.72)			

Scratched: Kefalonia (#1), Let's Roll (#14), Nic Me Some (#5), Admiral Ash (#18), Ice Skater (#15)

Report Created: Tue 7 May 2024 17:42 GMT+10

[]

NA

Ranking at each section and finish

No data available at this section No data available SCN Saddle cloth number
DNF Did not finish
DNT Did not track

(Note: Timing is based on position data)





Horse/Jockey Name I Eff Oh **Final Rank** 1 **Fastest Section Time (Section)** 0:10.97 (1000m) Top Speed [km/h] (Section) 67.7 (Overall) Race State Finished



Townsville QLD Professional

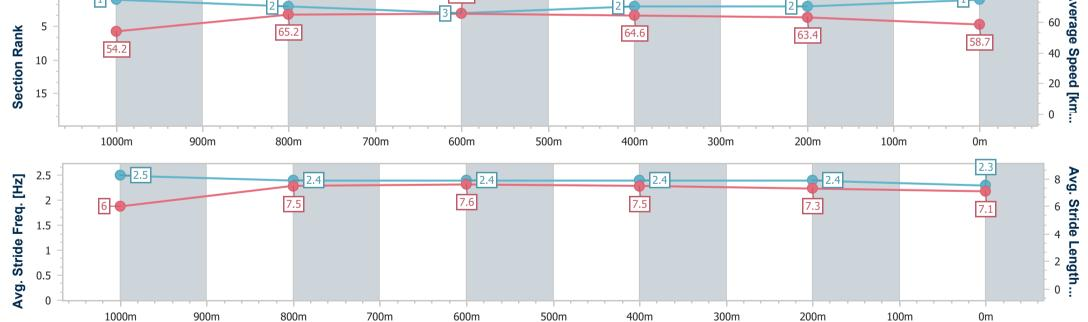
Race 7: Tradies Race Day Friday 17 May BM55 Handicap -1200m



07 May 2024 - 17:11

Track Rating: Soft, Weather: Fine, Rail Position: +4.5m 1000m-0m, + 3m Remainder

Section	Overall	1000m	800m	600m	400m	200m				
Section Times	1:10.11 [1] (0:13.29)	0:56.82 [1] (0:10.97)	0:45.85 [2] (0:10.99)	0:34.86 [3] (0:11.20)	0:23.66 [2] (0:11.38)	0:12.28 [2] (0:12.28)				
Average Speed [km/h]	54.2	65.2	65.8	64.6	63.4	58.7				
Top Speed [km/h]	67.7	66.9	67.0	65.4	64.6	62.4				
Avg. Dist. to Rail [m]	4.3	1.5	0.7	0.9	2.2	3.2				
Avg. Stride Freq. [Hz]	2.5	2.4	2.4	2.4	2.4	2.3				
Avg. Stride Length [m]	6.0	7.5	7.6	7.5	7.3	7.1				



Report Created: Tue 7 May 2024 17:42 GMT+10

[] Ranking at each section and finish

No data available at this section -0----

NA No data available





Horse/Jockey Name Hit Snooze Final Rank 2 Fastest Section Time (Section) 0:10.48 (1000m) Top Speed [km/h] (Section) 69.7 (1000m) Race State Finished



Townsville QLD Professional

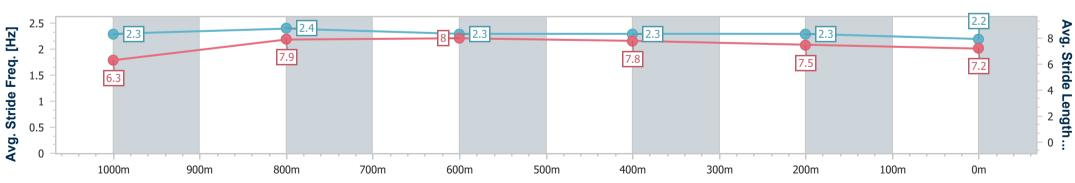
Race 7: Tradies Race Day Friday 17 May BM55 Handicap - 1200m



07 May 2024 - 17:11

Track Rating: Soft, Weather: Fine, Rail Position: +4.5m 1000m-0m, +
3m Remainder

								Truck Hatting: Colt, Th	3m Remainde	r	, oo iii, s	
Section	Overall	1000m	800m	600m	400m	200m						
Section Times	1:10.14 [2] (0:13.53)	0:56.61 [3] (0:10.48)	0:46.13 [1] (0:10.90)	0:35.23 [1] (0:11.30)	0:23.93 [1] (0:11.61)	0:12.32 [1] (0:12.32)						
verage Speed [km/h]	53.3	68.2	66.2	64.4	62.4	58.5						
Top Speed [km/h]	69.0	69.7	67.4	65.4	63.7	60.8						
Avg. Dist. to Rail [m]	5.2	1.6	0.7	2.3	3.5	4.0						
vg. Stride Freq. [Hz]	2.3	2.4	2.3	2.3	2.3	2.2						
vg. Stride Length [m]	6.3	7.9	8.0	7.8	7.5	7.2						
0 5 10 15		68	2		66.2		64.4		62.4		58.5	- 80 - 60 - 40 - 20
1000m	900m	800	m	700m	600m	500m	400m	300m	200m	100m	0m	
2.5			2.4		8 2.3		2.3	В	2.3		2.2	8



Report Created: Tue 7 May 2024 17:42 GMT+10

[] Ranking at each section and finish

-:--- No data available at this section

NA No data available



Page 4/15



Horse/Jockey Name Listen Listen Final Rank 3 Fastest Section Time (Section) Top Speed [km/h] (Section) Race State Listen Listen 67.8 (800m) Finished



Townsville QLD Professional

Race 7: Tradies Race Day Friday 17 May BM55 Handicap - 1200m



07 May 2024 - 17:11

Track Rating: Soft, Weather: Fine, Rail Position: +4.5m 1000m-0m, + 3m Remainder

									om resmande	•		
Section	Overall	1000m	800m	600m	400m	200m						
Section Times	1:10.24 [3] (0:13.63)	0:56.61 [4] (0:10.86)	0:45.75 [4] (0:10.88)	0:34.87 [4] (0:11.23)	0:23.64 [4] (0:11.40)	0:12.24 [3] (0:12.24)	·					
verage Speed [km/h]	52.8	66.7	67.0	65.1	63.7	58.9						
Top Speed [km/h]	66.7	67.7	67.8	66.1	65.1	61.9						
vg. Dist. to Rail [m]	4.5	1.2	2.4	2.7	6.1	7.6						
vg. Stride Freq. [Hz]	2.2	2.2	2.2	2.2	2.3	2.2						
rg. Stride Length [m]	6.6	8.3	8.3	8.1	7.8	7.5						
5 - 4 52.8		4			4		4		63.7		58.9	- 80 - 60 - 40 - 20
1000m	900m	800	m	700m	600m	500m	400m	300m	200m	100m	0m	
2.5 2 1.5 1 0.5		8.	2.2		8.3		2.2		7.8		7.5	- 6 - 4 - 2

500m

400m

300m

200m

Report Created: Tue 7 May 2024 17:42 GMT+10

900m

800m

700m

600m

[] Ranking at each section and finish

-:--- No data available at this section

1000m

NA No data available



0m

100m

Page 5/15



Horse/Jockey Name Final Rank Fastest Section Time (Section) Top Speed [km/h] (Section) Race State Couhope 4 0:10.80 (1000m) 67.9 (1000m) Finished



Townsville QLD Professional

Race 7: Tradies Race Day Friday 17 May BM55 Handicap - 1200m



07 May 2024 - 17:11

Track Rating: Soft, Weather: Fine, Rail Position: +4.5m 1000m-0m, + 3m Remainder

Section	Overall	1000m	800m	600m	400m	200m						
Section Times	1:10.26 [4] (0:13.87)	0:56.39 [6] (0:10.80)	0:45.59 [6] (0:10.96)	0:34.63 [6] (0:11.14)	0:23.49 [6] (0:11.42)	0:12.07 [5] (0:12.07)						
verage Speed [km/h]	52.1	67.0	66.4	65.4	63.8	59.7						
Top Speed [km/h]	67.8	67.9	67.3	66.5	65.2	62.4			'	'		
vg. Dist. to Rail [m]	7.3	1.3	1.7	2.8	6.3	6.7						
/g. Stride Freq. [Hz]	2.3	2.3	2.3	2.3	2.3	2.3						
g. Stride Length [m]	6.3	8.0	8.1	8.0	7.7	7.4						
5 - 6 - 52.1 10 - 15 - 1000m	900m	6)m	700m	600m	500m	400m	300m	200m	100m	59.7 Om	- 80 - 60 - 40 - 20
2.5 2 1.5 1 0.5		8	2.3		2.3		2.3		7.7		7.4	- 8 d - 6 - 4 - 2 d - 0

500m

400m

300m

200m

Report Created: Tue 7 May 2024 17:42 GMT+10

900m

800m

700m

600m

1000m

[] Ranking at each section and finish

-:--- No data available at this section

NA No data available



0m

Page 6/15



Horse/Jockey Name	Sensationabull
Final Rank	5
Fastest Section Time (Section)	0:10.89 (800m)
Top Speed [km/h] (Section)	66.9 (800m)
Race State	Finished



Race 7: Tradies Race Day Friday 17 May BM55 Handicap - 1200m



07 May 2024 - 17:11

Track Rating: Soft, Weather: Fine, Rail Position: +4.5m 1000m-0m, + 3m Remainder

Section	Overall	1000m	800m	600m	400m	200m						
Section Times	1:10.31 [5] (0:13.49)	0:56.82 [2] (0:11.08)	0:45.74 [5] (0:10.89)	0:34.85 [5] (0:11.35)	0:23.50 [7] (0:11.39)	0:12.11 [7] (0:12.11)		<u>'</u>				
verage Speed [km/h]	53.3	65.0	66.1	64.1	63.6	59.5						
Top Speed [km/h]	65.6	65.5	66.9	65.1	64.6	61.8						
Avg. Dist. to Rail [m]	2.1	0.4	0.4	1.7	3.9	5.8						
Avg. Stride Freq. [Hz]	2.3	2.5	2.5	2.4	2.5	2.4						
vg. Stride Length [m]	6.1	7.0	7.2	7.0	6.9	6.7						
5 - 53.3 10 - 15 - 1000x	2000	5		700	5	FOOL	7	200-1	7	1000	5	- 60 - 40 - 20 - 0
1000m	900m	800	ım 	700m	600m	500m	400m	300m	200m	100m	0m	
2.5 - 2.3 2 - 1.5 - 6.1 0.5 - 0		7	2.5		7.2		7 2.4		6.9		6.7	- 8 - 6 - 4 - 2 - 0

500m

400m

300m

200m

Report Created: Tue 7 May 2024 17:42 GMT+10

900m

800m

700m

600m

1000m

[] Ranking at each section and finish

-:--- No data available at this section

NA No data available



0m



Horse/Jockey Name Lightheadedness Final Rank 6 Fastest Section Time (Section) 0:10.87 (1000m) Top Speed [km/h] (Section) 67.1 (600m) Race State Finished



Townsville QLD Professional

Race 7: Tradies Race Day Friday 17 May BM55 Handicap - 1200m



07 May 2024 - 17:11

Track Rating: Soft, Weather: Fine, Rail Position: +4.5m 1000m-0m, + 3m Remainder

									om Remainaci			
Section	Overall	1000m	800m	600m	400m	200m						
Section Times	1:10.43 [6] (0:14.20)	0:56.23 [11] (0:10.87)	0:45.36 [11] (0:10.98)	0:34.38 [10] (0:11.09)	0:23.29 [10] (0:11.34)	0:11.95 [9] (0:11.95)						
verage Speed [km/h]	50.9	66.1	66.2	66.2	64.1	60.3						
Top Speed [km/h]	67.1	66.8	67.0	67.1	65.9	63.3		·	·			
Avg. Dist. to Rail [m]	6.9	0.7	2.0	3.9	7.6	11.3						
Avg. Stride Freq. [Hz]	2.4	2.5	2.5	2.5	2.5	2.5						
vg. Stride Length [m]	5.9	7.4	7.5	7.3	7.1	6.9						
5 - 50.9 10 - 111 15 - 1000m	900m	800		700m	66.2 10 600m	500m	66.2 10 400m	300m	9 200m	100m	60.3 6	- 60 - 40 - 20 - 0
2.5 - 2.4 2.4 2.5 - 2.4 1.5 - 2.9 1 - 0.5 - 0.5 - 0		7	.4		7.5		7.3		7.1		6.9	8 6 4 2 0
0 1000m	900m	80	0m	700m	600m	500m	400m	300m	200m	100m	0m	

Report Created: Tue 7 May 2024 17:42 GMT+10

[] Ranking at each section and finish

-:--- No data available at this section

NA No data available



Page 8/15



Horse/Jockey Name Vila Tinto Final Rank 7 Fastest Section Time (Section) Top Speed [km/h] (Section) Race State Vila Tinto 6.87 (800m) Finished



Townsville QLD Professional

Race 7: Tradies Race Day Friday 17 May BM55 Handicap - 1200m



07 May 2024 - 17:11

Track Rating: Soft, Weather: Fine, Rail Position: +4.5m 1000m-0m, +
3m Remainder

									3m Remainder			
Section	Overall	1000m	800m	600m	400m	200m						
Section Times	1:10.45 [7] (0:14.01)	0:56.44 [10] (0:10.91)	0:45.53 [9] (0:10.93)	0:34.60 [8] (0:10.89)	0:23.71 [5] (0:11.45)	0:12.26 [6] (0:12.26)						
Average Speed [km/h]	51.4	66.0	66.3	67.2	63.8	58.7						
Top Speed [km/h]	67.0	67.0	68.7	68.7	67.0	62.3		·				
Avg. Dist. to Rail [m]	4.3	0.5	1.3	3.5	7.5	8.7						
Avg. Stride Freq. [Hz]	2.4	2.6	2.5	2.6	2.5	2.4		·				
Avg. Stride Length [m]	5.8	7.2	7.4	7.3	7.1	6.8						
5 - 51.4		9			8		5		63.8		7	- 80 - 60 - 40 - 20
1000m 2.4 2 5.8	900m	7.2	2.6	700m	600m	500m	400m 2.6 7.3	300m	200m 2.5 7.1	100m	0m 2.4 6.8	- 8 - 6 - 4 - 2

500m

400m

300m

200m

Report Created: Tue 7 May 2024 17:42 GMT+10

900m

800m

700m

600m

[] Ranking at each section and finish

-:--- No data available at this section

1000m

NA No data available



0m

Page 9/15



Horse/Jockey Name	Irish Maudie
Final Rank	8
Fastest Section Time (Section)	0:10.91 (1000m)
Top Speed [km/h] (Section)	67.4 (800m)
Pace State	Finished



Race 7: Tradies Race Day Friday 17 May BM55 Handicap - 1200m



07 May 2024 - 17:11

Track Rating: Soft, Weather: Fine, Rail Position: +4.5m 1000m-0m, + 3m Remainder

Section	Overall	1000m	800m	600m	400m	200m						
Section Times	1:10.91 [8] (0:13.92)	0:56.99 [8] (0:10.91)	0:46.08 [7] (0:10.91)	0:35.17 [7] (0:11.26)	0:23.91 [8] (0:11.35)	0:12.56 [8] (0:12.56)						
erage Speed [km/h]	51.7	65.4	66.0	64.5	63.8	57.4						
Top Speed [km/h]	66.6	67.2	67.4	66.2	65.1	61.6						
vg. Dist. to Rail [m]	2.6	1.7	0.3	1.8	4.5	4.9						
/g. Stride Freq. [Hz]	2.5	2.6	2.6	2.5	2.5	2.4						
g. Stride Length [m]	5.8	7.1	7.2	7.1	7.0	6.7						
5 - 51.7		7			7		8		8		8	- 6 - 4 - 2
1000m	900m	800)m	700m	600m	500m	400m	300m	200m	100m	0m	
2.5		7.1	2.6		7.2		7.1		7 2.5		6.7	

500m

400m

300m

200m

Report Created: Tue 7 May 2024 17:42 GMT+10

900m

800m

700m

600m

1000m

[] Ranking at each section and finish

:--.-- No data available at this section

NA No data available



0m

Page 10/15



Horse/Jockey Name	Tennagain
Final Rank	9
Fastest Section Time (Section)	0:10.58 (1000m)
Top Speed [km/h] (Section)	73.8 (Overall)
Race State	Finished



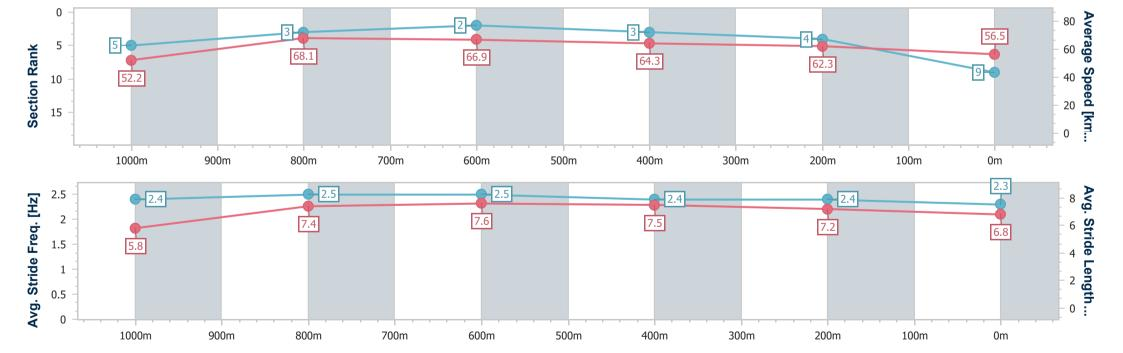
Race 7: Tradies Race Day Friday 17 May BM55 Handicap - 1200m



07 May 2024 - 17:11

Track Rating: Soft, Weather: Fine, Rail Position: +4.5m 1000m-0m, + 3m Remainder

Section	Overall	1000m	800m	600m	400m	200m
Section Times	1:10.91 [9] (0:13.77)	0:57.14 [5] (0:10.58)	0:46.56 [3] (0:10.85)	0:35.71 [2] (0:11.31)	0:24.40 [3] (0:11.67)	0:12.73 [4] (0:12.73)
Average Speed [km/h]	52.2	68.1	66.9	64.3	62.3	56.5
Top Speed [km/h]	73.8	73.4	68.0	65.9	63.7	60.4
Avg. Dist. to Rail [m]	6.4	1.3	1.7	1.9	5.8	6.9
Avg. Stride Freq. [Hz]	2.4	2.5	2.5	2.4	2.4	2.3
Avg. Stride Length [m]	5.8	7.4	7.6	7.5	7.2	6.8



Report Created: Tue 7 May 2024 17:42 GMT+10

[] Ranking at each section and finish

-:--- No data available at this section

NA No data available



Page 11/15



Horse/Jockey Name	Wishnowsky
Final Rank	10
Fastest Section Time (Section)	0:10.96 (1000m)
Top Speed [km/h] (Section)	67.3 (1000m)
Race State	Finished



Race 7: Tradies Race Day Friday 17 May BM55 Handicap - 1200m



07 May 2024 - 17:11

Track Rating: Soft, Weather: Fine, Rail Position: +4.5m 1000m-0m, + 3m Remainder

									Sili Kemamuei			
Section	Overall	1000m	800m	600m	400m	200m						
Section Times	1:10.95 [10] (0:14.00)	0:56.95 [9] (0:10.96)	0:45.99 [10] (0:11.16)	0:34.83 [12] (0:11.11)	0:23.72 [12] (0:11.49)	0:12.23 [11] (0:12.23)						
verage Speed [km/h]	51.7	66.6	65.9	66.1	63.5	58.9						
Top Speed [km/h]	66.7	67.3	66.9	67.2	64.7	61.9						
Avg. Dist. to Rail [m]	6.9	3.2	3.9	4.2	8.9	12.1						
vg. Stride Freq. [Hz]	2.4	2.5	2.5	2.5	2.5	2.5						
vg. Stride Length [m]	6.0	7.4	7.4	7.3	6.9	6.5						
0 - 51.7 5 - 10 - 15 - 1000m	900m	11	0	700m	65.9 12 600m	500m	400m	300m	63.5 111 200m	100m	58.9 10 0m	- 80 - 60 - 40 - 20
2.5 2 - 1.5 1 - 0.5		7	2.5		7.4		7.3		6.9		6.5	- 8 - 6 - 4 - 2
0.5												- 0

Report Created: Tue 7 May 2024 17:42 GMT+10

[] Ranking at each section and finish

-:--- No data available at this section

NA No data available



Page 12/15



Horse/Jockey Name	Collombatti
Final Rank	11
Fastest Section Time (Section)	0:10.97 (1000m)
Top Speed [km/h] (Section)	67.6 (800m)
Race State	Finished



Race 7: Tradies Race Day Friday 17 May BM55 Handicap - 1200m



07 May 2024 - 17:11

Track Rating: Soft, Weather: Fine, Rail Position: +4.5m 1000m-0m, + 3m Remainder

Section	Overall	1000m	800m	600m	400m	200m						
Section Times	1:11.05 [11] (0:13.89)	0:57.16 [7] (0:10.97)	0:46.19 [8] (0:10.99)	0:35.20 [9] (0:11.27)	0:23.93 [9] (0:11.49)	0:12.44 [10] (0:12.44)						
verage Speed [km/h]	51.8	65.6	66.1	65.1	63.2	57.9						
Top Speed [km/h]	65.9	66.4	67.6	65.9	64.7	60.9			'			
vg. Dist. to Rail [m]	3.0	0.6	2.0	3.7	6.2	8.5						
vg. Stride Freq. [Hz]	2.3	2.4	2.4	2.4	2.4	2.3						
g. Stride Length [m]	6.2	7.8	7.7	7.7	7.4	7.1						
5 - 51.8		8			9		9		10	400	11	- 80 - 60 - 40 - 20
1000m 2.5 - 2.3 2 - 1.5 - 6.2 1 - 0.5 - 6.2	900m	800	.8	700m	600m	500m	400m 2.4 7.7	300m	200m 2.4 7.4	100m	0m 2.3 7.1	- 8 6 - 4 - 2 6

500m

400m

300m

200m

Report Created: Tue 7 May 2024 17:42 GMT+10

900m

800m

700m

600m

1000m

[] Ranking at each section and finish

-:--- No data available at this section

NA No data available



0m



Horse/Jockey Name Oh My Hat Final Rank 12 Fastest Section Time (Section) Top Speed [km/h] (Section) Race State Oh My Hat 12 68.3 (1000m) Finished



Townsville QLD Professional

Race 7: Tradies Race Day Friday 17 May BM55 Handicap - 1200m



07 May 2024 - 17:11

Track Rating: Soft, Weather: Fine, Rail Position: +4.5m 1000m-0m, + 3m Remainder

									om Remainae			
Section	Overall	1000m	800m	600m	400m	200m						
Section Times	1:11.57 [12] (0:14.71)	0:56.86 [13] (0:10.71)	0:46.15 [13] (0:11.08)	0:35.07 [13] (0:11.13)	0:23.94 [13] (0:11.38)	0:12.56 [13] (0:12.56)	'					
Average Speed [km/h]	49.1	66.9	66.1	65.9	63.9	57.3						
Top Speed [km/h]	67.1	68.3	67.2	67.2	65.7	62.6						
Avg. Dist. to Rail [m]	8.2	1.1	3.1	3.9	5.8	7.0						
Avg. Stride Freq. [Hz]	2.2	2.3	2.3	2.4	2.4	2.2						
vg. Stride Length [m]	6.1	7.9	7.9	7.7	7.5	7.2						
0 - 49.1 10 - 13 15 - 1000m	900m	800	3	700m	66.1 13	500m	65.9 13 400m	300m	63.9 13 200m	100m	57.3 12 0m	- 80 - 60 - 40 - 20
2.5 - 2.2 1.5 - 6.1 1 - 0.5 -	50011		2.3		7.9	300	7.7	50011	7.5		7.2	- 8 d
1000m	900m	80	00m	700m	600m	500m	400m	300m	200m	100m	0m	

Report Created: Tue 7 May 2024 17:42 GMT+10

[] Ranking at each section and finish

-:--- No data available at this section

NA No data available



Page 14/15



Horse/Jockey Name Mcnair Final Rank 13 Fastest Section Time (Section) 0:10.83 (1000m) Top Speed [km/h] (Section) 67.8 (1000m) Race State Finished

700m

600m

800m



400m

300m

200m

Townsville QLD Professional

Race 7: Tradies Race Day Friday 17 May BM55 Handicap - 1200m



07 May 2024 - 17:11

Track Rating: Soft, Weather: Fine, Rail Position: +4.5m 1000m-0m, + 3m Remainder

Section	Overall	1000m	800m	600m	400m	200m						
Section Times	1:12.49 [13] (0:14.27)	0:58.22 [12] (0:10.83)	0:47.39 [12] (0:11.00)	0:36.39 [11] (0:11.13)	0:25.26 [11] (0:11.54)	0:13.72 [12] (0:13.72)		·				
verage Speed [km/h]	50.3	65.8	65.7	64.7	62.6	52.4						
Top Speed [km/h]	66.0	67.8	66.9	66.8	64.3	60.1						
Avg. Dist. to Rail [m]	2.8	1.8	0.6	0.4	2.1	4.3						
vg. Stride Freq. [Hz]	2.3	2.4	2.5	2.4	2.5	2.2						
vg. Stride Length [m]	6.0	7.5	7.5	7.4	7.0	6.5						
5 - 50.3		12	2	700	111	500	111	200	12	100	52.4	- 60 - 40 - 20 - 0
1000m	900m	800	Jm	700m	600m	500m	400m	300m	200m	100m	0m	
2.5 - 2.3 - 2.3 - 1.5 - 1 - 0.5		7	2.4		7.5		7.4		2.5		6.5	- 8 - 6 - 4 - 2

500m

Report Created: Tue 7 May 2024 17:42 GMT+10

900m

1000m

[] Ranking at each section and finish

-:--- No data available at this section

NA No data available



0m

100m

Page 15/15