

Toowoomba QLD Professional

Race 1: KENNARDS HIRE Class 1 Handicap - 1200m

11 May 2024 - 17:02



Track Rating: Good 4, Weather: Raining, Rail Position: +4m Entire

Section Field						Overall 1:14.21 (0:14.22)	1000m 0:59.99 (0:11.34)	800m 0:48.65 (0:11.54)	600m 0:37.11 (0:12.04)	400m 0:25.07 (0:12.28)	200m 0:12.79 (0:12.79)		Last 600m 0:37.11	
Rank	TAB	Horse/Jockey	Barrier	Top Speed [km/h]	Fastest Section							Margin		Distance Travelled [m]
1	8	READY TO BOOM	6	66.9	0:11.23	1:14.21 [1]	0:59.75 [4]	0:48.52 [3]	0:37.11 [1]	0:25.07 [1]	0:12.79 [1]	1:14.21	0:37.11	
		Emily Lang		1000m	1000m	(0:14.46)	(0:11.23)	(0:11.41)	(0:12.04)	(0:12.28)	(0:12.79)			
2	7	JOY MCCOY	9	65.5	0:11.52	1:14.66 [2]	1:00.11 [7]	0:48.59 [7]	0:36.97 [6]	0:24.92 [4]	0:12.73 [2]	2.5L	0:36.97	+7
		Nathan Fazackerley		Overall	1000m	(0:14.55)	(0:11.52)	(0:11.62)	(0:12.05)	(0:12.19)	(0:12.73)			
3	4	PUREZZA	4	66.5	0:11.31	1:14.98 [3]	1:00.68 [2]	0:49.37 [2]	0:37.69 [3]	0:25.36 [3]	0:13.01 [4]	4.3L	0:37.69	+9
		Olivia Webb		Overall	1000m	(0:14.30)	(0:11.31)	(0:11.68)	(0:12.33)	(0:12.35)	(0:13.01)			
4	15	BANKROLL BABE	14	65.7	0:11.58	1:15.22 [4]	1:00.32 [9]	0:48.72 [9]	0:37.14 [9]	0:25.20 [6]	0:12.77 [5]	5.6L	0:37.14	+8
		Nozi Tomizawa		1000m	800m	(0:14.90)	(0:11.60)	(0:11.58)	(0:11.94)	(0:12.43)	(0:12.77)			
5	13	DUCHESS OF MILAN	1	65.0	0:11.50	1:15.32 [5]	1:01.10 [1]	0:49.60 [4]	0:37.99 [4]	0:25.87 [2]	0:13.38 [3]	6.1L	0:37.99	+4
		Tahlia Fenlon		1000m	1000m	(0:14.22)	(0:11.50)	(0:11.61)	(0:12.12)	(0:12.49)	(0:13.38)			
6	5	CYGNET RIVER	12	64.7	0:11.46	1:15.61 [6]	1:00.44 [10]	0:48.98 [10]	0:37.24 [10]	0:25.02 [10]	0:12.54 [7]	7.6L	0:37.24	+1
		Luke Tarrant		Overall	1000m	(0:15.17)	(0:11.46)	(0:11.74)	(0:12.22)	(0:12.48)	(0:12.54)			
7	14	RAPID DUDE	15	65.8	0:11.59	1:16.06 [7]	1:01.46 [8]	0:49.87 [8]	0:38.09 [8]	0:25.88 [8]	0:13.04 [6]	10.1L	0:38.09	+7
		Karl Zechner		1000m	1000m	(0:14.60)	(0:11.59)	(0:11.78)	(0:12.21)	(0:12.84)	(0:13.04)			
8	2	CHISUM	19	65.1	0:11.54	1:16.91 [8]	1:02.43 [6]	0:50.89 [6]	0:39.07 [7]	0:26.50 [9]	0:13.57 [8]	15.1L	0:39.07	+9
		Les Tilley		Overall	1000m	(0:14.48)	(0:11.54)	(0:11.82)	(0:12.57)	(0:12.93)	(0:13.57)			
9	6	I'M A TINY DANCER	18	65.8	0:11.57	1:17.09 [9]	1:01.66 [11]	0:50.09 [11]	0:38.19 [11]	0:25.94 [11]	0:13.45 [11]	16.1L	0:38.19	+5
		Wanderson D'Avila		1000m	1000m	(0:15.43)	(0:11.57)	(0:11.90)	(0:12.25)	(0:12.49)	(0:13.45)			
10	11	AMAZING JOURNEY	3	66.8	0:11.33	1:17.18 [10]	1:02.71 [5]	0:51.38 [5]	0:39.64 [5]	0:27.07 [7]	0:13.82 [10]	16.6L	0:39.64	+5
		Montanna Savva		Overall	1000m	(0:14.47)	(0:11.33)	(0:11.74)	(0:12.57)	(0:13.25)	(0:13.82)			

Scratched: Swanic Boom (#16), Super Rupert (#17), Gulf Country (#1), New Maher (#3), Just For Pleasure (#9), Seiryu (#12), More Max (#18), Soozie Maree (#19), My Moses (#20)

Report Created: Sat 11 May 2024 17:26 GMT+10 (Note: Timing is based on position data)

[] Ranking at each section and finish .:-..- No data available at this section

NA No data available

SCN Saddle cloth number
DNF Did not finish
DNT Did not track



Page 1/13



Toowoomba QLD Professional

Race 1: KENNARDS HIRE Class 1 Handicap - 1200m

11 May 2024 - 17:02



Track Rating: Good 4, Weather: Raining, Rail Position: +4m Entire

Section Field		5				Overall 1:14.21 (0:14.22)	1000m 0:59.99 (0:11.34)	800m 0:48.65 (0:11.54)	600m 0:37.11 (0:12.04)	400m 0:25.07 (0:12.28)	200m 0:12.79 (0:12.79)		Last 600m 0:37.11	
Rank	TAB	B Horse/Jockey	Barrier	Top Speed [km/h]	Fastest Section							Margin		Distance Travelled [m]
11	10	ABOVE THE WORLD	10	68.1	0:11.18	1:18.22 [11]	1:03.84 [3]	0:52.66 [1]	0:41.01 [2]	0:28.48 [5]	0:14.86 [9]	22.6L	0:41.01	+3
		Alisha Donald		Overall	1000m	(0:14.38)	(0:11.18)	(0:11.65)	(0:12.53)	(0:13.62)	(0:14.86)			

Scratched: Swanic Boom (#16), Super Rupert (#17), Gulf Country (#1), New Maher (#3), Just For Pleasure (#9), Seiryu (#12), More Max (#18), Soozie Maree (#19), My Moses (#20)

Report Created: Sat 11 May 2024 17:26 GMT+10 (Note: Timing is based on position data)

[] Ranking at each section and finish:---- No data available at this sectionNA No data available

SCN Saddle cloth number
DNF Did not finish
DNT Did not track



Page 2/13



Horse/Jockey Name Ready To Boom Final Rank 1 Fastest Section Time (Section) 0:11.23 (1000m) Top Speed [km/h] (Section) 66.9 (1000m) Race State Finished



Toowoomba QLD Professional

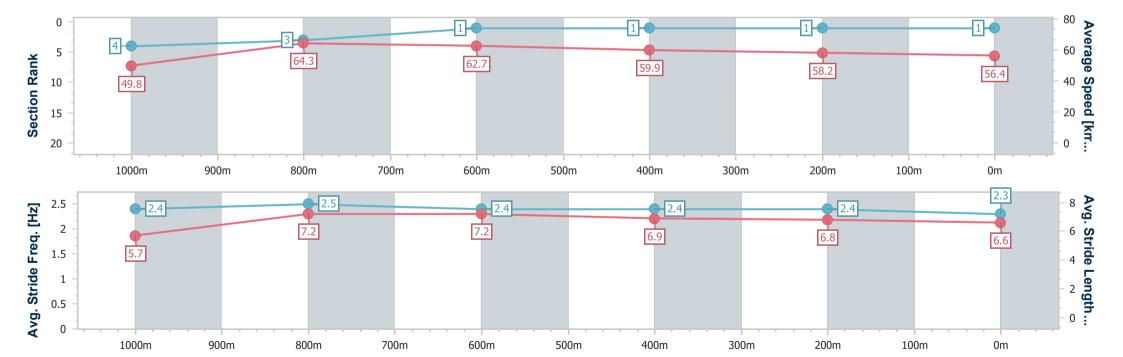
Race 1: KENNARDS HIRE Class 1 Handicap - 1200m



11 May 2024 - 17:02

Track Rating: Good 4, Weather: Raining, Rail Position: +4m Entire

Section	Overall	1000m	800m	600m	400m	200m
Section Times	1:14.21 [1] (0:14.46)	0:59.75 [4] (0:11.23)	0:48.52 [3] (0:11.41)	0:37.11 [1] (0:12.04)	0:25.07 [1] (0:12.28)	0:12.79 [1] (0:12.79)
Average Speed [km/h]	49.8	64.3	62.7	59.9	58.2	56.4
Top Speed [km/h]	66.5	66.9	63.6	62.8	59.4	58.2
Avg. Dist. to Rail [m]	4.9	1.1	1.4	0.3	1.1	1.1
Avg. Stride Freq. [Hz]	2.4	2.5	2.4	2.4	2.4	2.3
Avg. Stride Length [m]	5.7	7.2	7.2	6.9	6.8	6.6



Report Created: Sat 11 May 2024 17:26 GMT+10

[] Ranking at each section and finish

-:--- No data available at this section





Horse/Jockey Name Joy Mccoy Final Rank 2 Fastest Section Time (Section) Top Speed [km/h] (Section) Race State Joy Mccoy 6:11.52 (1000m) Finished



Toowoomba QLD Professional

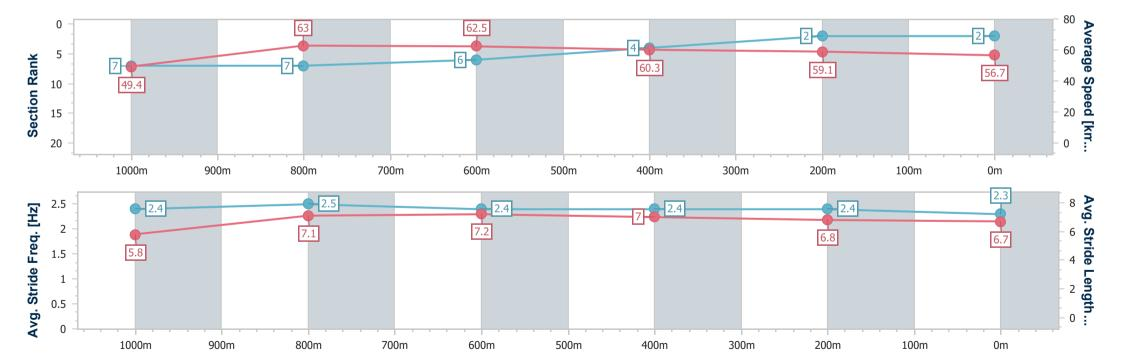
Race 1: KENNARDS HIRE Class 1 Handicap - 1200m



11 May 2024 - 17:02

Track Rating: Good 4, Weather: Raining, Rail Position: +4m Entire

Section	Overall	1000m	800m	600m	400m	200m
Section Times	1:14.66 [2] (0:14.55)	1:00.11 [7] (0:11.52)	0:48.59 [7] (0:11.62)	0:36.97 [6] (0:12.05)	0:24.92 [4] (0:12.19)	0:12.73 [2] (0:12.73)
Average Speed [km/h]	49.4	63.0	62.5	60.3	59.1	56.7
Top Speed [km/h]	65.5	65.1	63.9	62.8	60.6	58.1
Avg. Dist. to Rail [m]	6.6	2.8	1.9	1.8	0.7	1.8
Avg. Stride Freq. [Hz]	2.4	2.5	2.4	2.4	2.4	2.3
Avg. Stride Length [m]	5.8	7.1	7.2	7.0	6.8	6.7



Report Created: Sat 11 May 2024 17:26 GMT+10

[] Ranking at each section and finish

-:--- No data available at this section

NA No data available



Page 4/13



Horse/Jockey Name Purezza Final Rank 3 Fastest Section Time (Section) 0:11.31 (1000m) Top Speed [km/h] (Section) 66.5 (Overall) Race State Finished



Toowoomba QLD Professional

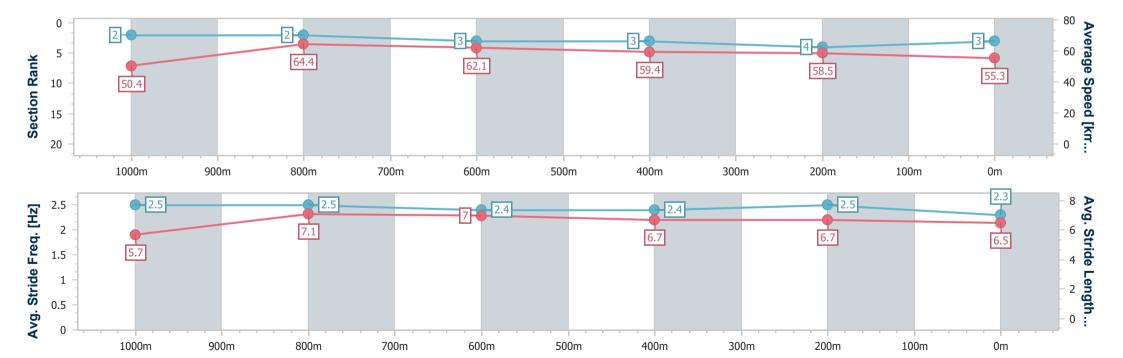
Race 1: KENNARDS HIRE Class 1 Handicap - 1200m



11 May 2024 - 17:02

Track Rating: Good 4, Weather: Raining, Rail Position: +4m Entire

Section	Overall	1000m	800m	600m	400m	200m
Section Times	1:14.98 [3] (0:14.30)	1:00.68 [2] (0:11.31)	0:49.37 [2] (0:11.68)	0:37.69 [3] (0:12.33)	0:25.36 [3] (0:12.35)	0:13.01 [4] (0:13.01)
Average Speed [km/h]	50.4	64.4	62.1	59.4	58.5	55.3
Top Speed [km/h]	66.5	66.3	62.4	60.7	59.9	57.5
Avg. Dist. to Rail [m]	6.3	3.2	2.3	3.0	1.7	3.5
Avg. Stride Freq. [Hz]	2.5	2.5	2.4	2.4	2.5	2.3
Avg. Stride Length [m]	5.7	7.1	7.0	6.7	6.7	6.5



Report Created: Sat 11 May 2024 17:26 GMT+10

[] Ranking at each section and finish

-:--- No data available at this section

NA No data available



Page 5/13



Horse/Jockey Name Final Rank 4 Fastest Section Time (Section) Top Speed [km/h] (Section) Race State Bankroll Babe 4 65.7 (1000m) Finished



Toowoomba QLD Professional

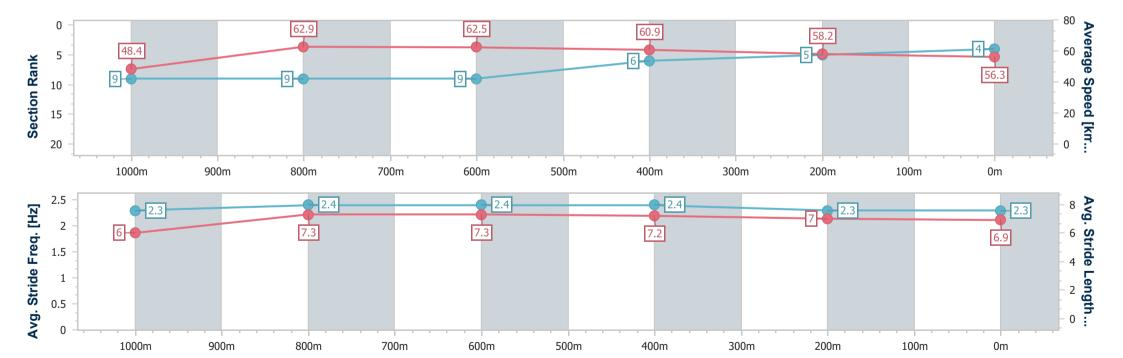
Race 1: KENNARDS HIRE Class 1 Handicap - 1200m



11 May 2024 - 17:02

Track Rating: Good 4, Weather: Raining, Rail Position: +4m Entire

Section	Overall	1000m	800m	600m	400m	200m
Section Times	1:15.22 [4] (0:14.90)	1:00.32 [9] (0:11.60)	0:48.72 [9] (0:11.58)	0:37.14 [9] (0:11.94)	0:25.20 [6] (0:12.43)	0:12.77 [5] (0:12.77)
Average Speed [km/h]	48.4	62.9	62.5	60.9	58.2	56.3
Top Speed [km/h]	65.7	65.7	63.6	62.4	59.5	58.2
Avg. Dist. to Rail [m]	9.2	4.4	1.7	1.5	1.6	3.7
Avg. Stride Freq. [Hz]	2.3	2.4	2.4	2.4	2.3	2.3
Avg. Stride Length [m]	6.0	7.3	7.3	7.2	7.0	6.9



Report Created: Sat 11 May 2024 17:26 GMT+10

[] Ranking at each section and finish

-:--- No data available at this section





Horse/Jockey Name Duchess Of Milan Final Rank 5 Fastest Section Time (Section) Top Speed [km/h] (Section) Race State Duchess Of Milan 5 65.0 (1000m) Finished



Toowoomba QLD Professional

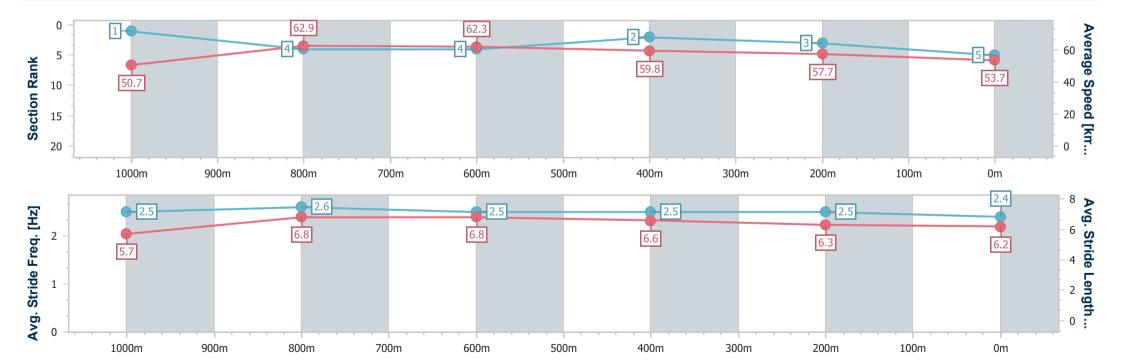
Race 1: KENNARDS HIRE Class 1 Handicap - 1200m



11 May 2024 - 17:02

Track Rating: Good 4, Weather: Raining, Rail Position: +4m Entire

Section	Overall	1000m	800m	600m	400m	200m			
Section Times	1:15.32 [5] (0:14.22)	1:01.10 [1] (0:11.50)	0:49.60 [4] (0:11.61)	0:37.99 [4] (0:12.12)	0:25.87 [2] (0:12.49)	0:13.38 [3] (0:13.38)			
Average Speed [km/h]	50.7	62.9	62.3	59.8	57.7	53.7			
Top Speed [km/h]	64.6	65.0	63.0	62.9	58.1	56.0			
Avg. Dist. to Rail [m]	2.6	2.0	1.2	1.0	0.9	2.0			
Avg. Stride Freq. [Hz]	2.5	2.6	2.5	2.5	2.5	2.4			
Avg. Stride Length [m]	5.7	6.8	6.8	6.6	6.3	6.2			



Report Created: Sat 11 May 2024 17:26 GMT+10

[] Ranking at each section and finish

-:--.- No data available at this section

NA No data available



Page 7/13



Horse/Jockey Name Cygnet River Final Rank 6 Fastest Section Time (Section) Top Speed [km/h] (Section) Race State Cygnet River 6 64.7 (Overall) Finished



Toowoomba QLD Professional

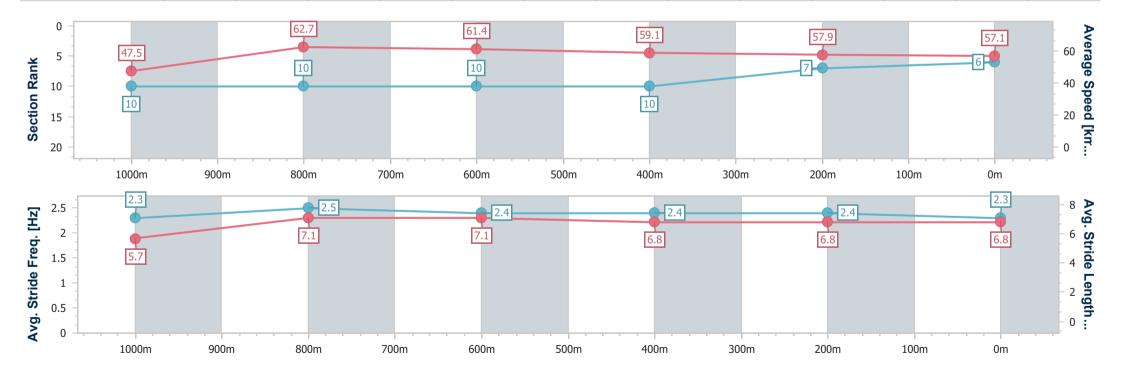
Race 1: KENNARDS HIRE Class 1 Handicap - 1200m



11 May 2024 - 17:02

Track Rating: Good 4, Weather: Raining, Rail Position: +4m Entire

Section	Overall	1000m	800m	600m	400m	200m
Section Times	1:15.61 [6] (0:15.17)	1:00.44 [10] (0:11.46)	0:48.98 [10] (0:11.74)	0:37.24 [10] (0:12.22)	0:25.02 [10] (0:12.48)	0:12.54 [7] (0:12.54)
Average Speed [km/h]	47.5	62.7	61.4	59.1	57.9	57.1
Top Speed [km/h]	64.7	64.7	62.4	61.1	59.0	59.1
Avg. Dist. to Rail [m]	5.4	0.5	0.6	0.6	0.5	1.3
Avg. Stride Freq. [Hz]	2.3	2.5	2.4	2.4	2.4	2.3
Avg. Stride Length [m]	5.7	7.1	7.1	6.8	6.8	6.8



Report Created: Sat 11 May 2024 17:26 GMT+10

[] Ranking at each section and finish

-:--- No data available at this section

NA No data available



Page 8/13



Horse/Jockey Name Rapid Dude Final Rank 7 Fastest Section Time (Section) 0:11.59 (1000m) Top Speed [km/h] (Section) 65.8 (1000m) Race State Finished



Toowoomba QLD Professional

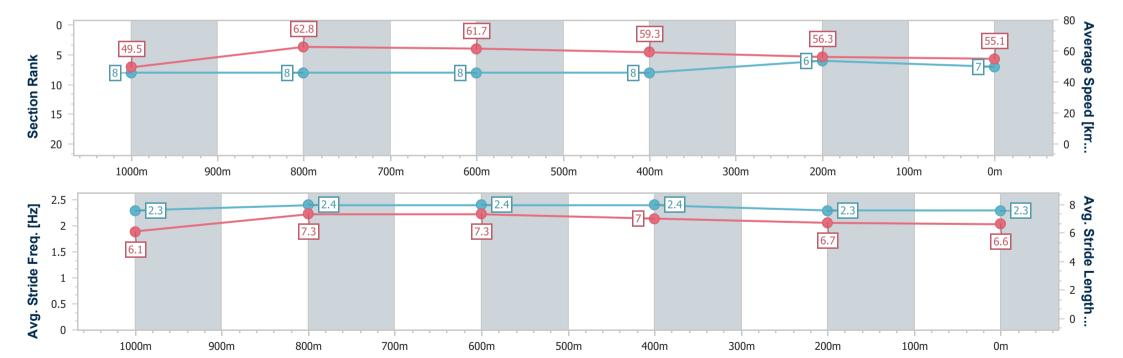
Race 1: KENNARDS HIRE Class 1 Handicap - 1200m



11 May 2024 - 17:02

Track Rating: Good 4, Weather: Raining, Rail Position: +4m Entire

Section	Overall	1000m	800m	600m	400m	200m
Section Times	1:16.06 [7] (0:14.60)	1:01.46 [8] (0:11.59)	0:49.87 [8] (0:11.78)	0:38.09 [8] (0:12.21)	0:25.88 [8] (0:12.84)	0:13.04 [6] (0:13.04)
Average Speed [km/h]	49.5	62.8	61.7	59.3	56.3	55.1
Top Speed [km/h]	65.7	65.8	63.4	61.4	57.5	56.2
Avg. Dist. to Rail [m]	8.1	3.5	2.6	0.9	1.0	0.7
Avg. Stride Freq. [Hz]	2.3	2.4	2.4	2.4	2.3	2.3
Avg. Stride Length [m]	6.1	7.3	7.3	7.0	6.7	6.6



Report Created: Sat 11 May 2024 17:26 GMT+10

[] Ranking at each section and finish

-:--- No data available at this section

NA No data available



Page 9/13



Horse/Jockey Name Chisum Final Rank 8 Fastest Section Time (Section) 0:11.54 (1000m) Top Speed [km/h] (Section) 65.1 (Overall) Race State Finished



Toowoomba QLD Professional

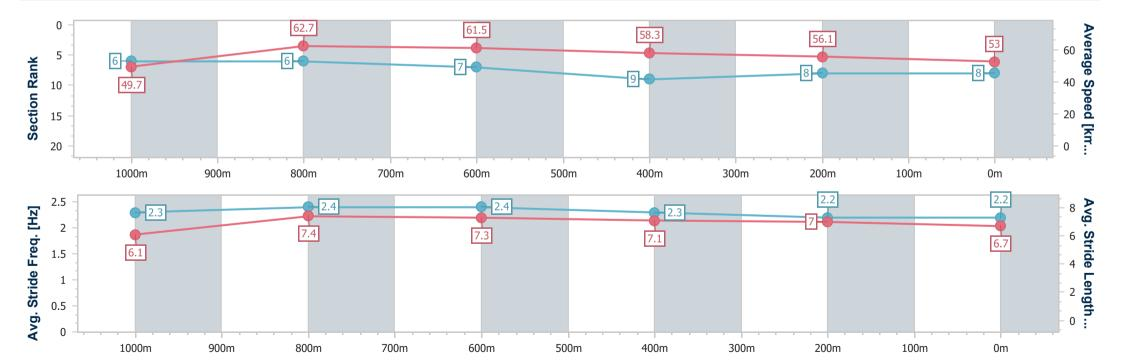
Race 1: KENNARDS HIRE Class 1 Handicap - 1200m



11 May 2024 - 17:02

Track Rating: Good 4, Weather: Raining, Rail Position: +4m Entire

Section Times 1:16.91 [8] (0:14.48) 1:02.43 [6] (0:11.54) 0:50.89 [6] (0:11.82) 0:39.07 [7] (0:12.57) 0:26.50 [9] (0:13.57 [8] (0:13.57) Average Speed [km/h] 49.7 62.7 61.5 58.3 56.1 53.0 Top Speed [km/h] 65.1 64.3 63.0 61.2 56.9 55.7 Avg. Dist. to Rail [m] 7.1 1.6 2.6 3.3 3.1 3.9 Avg. Stride Freq. [Hz] 2.3 2.4 2.4 2.3 2.2 2.2
Average Speed [km/h] 49.7 62.7 61.5 58.3 56.1 53.0 Top Speed [km/h] 65.1 64.3 63.0 61.2 56.9 55.7 Avg. Dist. to Rail [m] 7.1 1.6 2.6 3.3 3.1 3.9
Top Speed [km/h] 65.1 64.3 63.0 61.2 56.9 55.7 Avg. Dist. to Rail [m] 7.1 1.6 2.6 3.3 3.1 3.9
Avg. Dist. to Rail [m] 7.1 1.6 2.6 3.3 3.1 3.9



Report Created: Sat 11 May 2024 17:26 GMT+10

[] Ranking at each section and finish

-:--- No data available at this section

NA No data available



Page 10/13



Horse/Jockey Name I'm A Tiny Dancer Final Rank 9 Fastest Section Time (Section) 0:11.57 (1000m) Top Speed [km/h] (Section) 65.8 (1000m) Race State Finished



Toowoomba QLD Professional

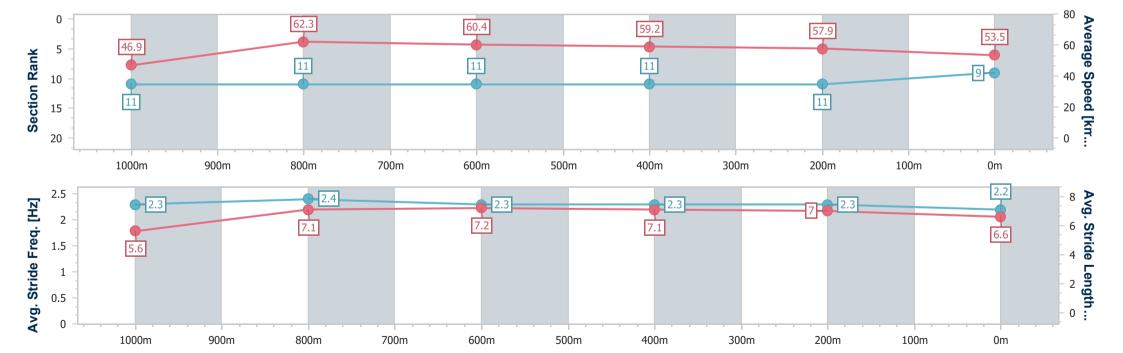
Race 1: KENNARDS HIRE Class 1 Handicap - 1200m



11 May 2024 - 17:02

Track Rating: Good 4, Weather: Raining, Rail Position: +4m Entire

Section	Overall	1000m	800m	600m	400m	200m			
Section Times	1:17.09 [9] (0:15.43)	1:01.66 [11] (0:11.57)	0:50.09 [11] (0:11.90)	0:38.19 [11] (0:12.25)	0:25.94 [11] (0:12.49)	0:13.45 [11] (0:13.45)			
Average Speed [km/h]	46.9	62.3	60.4	59.2	57.9	53.5			
Top Speed [km/h]	64.5	65.8	61.3	60.8	58.4	57.8			
Avg. Dist. to Rail [m]	5.9	1.8	0.7	1.4	1.5	1.6			
Avg. Stride Freq. [Hz]	2.3	2.4	2.3	2.3	2.3	2.2			
Avg. Stride Length [m]	5.6	7.1	7.2	7.1	7.0	6.6			



Report Created: Sat 11 May 2024 17:26 GMT+10

[] Ranking at each section and finish

-:--- No data available at this section

NA No data available



Page 11/13



Horse/Jockey Name Amazing Journey Final Rank 10 Fastest Section Time (Section) 0:11.33 (1000m) Top Speed [km/h] (Section) 66.8 (Overall) Race State Finished



Toowoomba QLD Professional

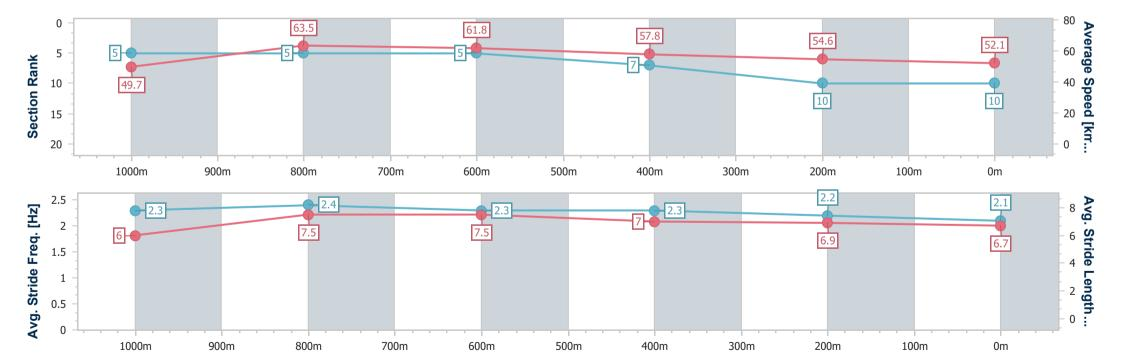
Race 1: KENNARDS HIRE Class 1 Handicap - 1200m



11 May 2024 - 17:02

Track Rating: Good 4, Weather: Raining, Rail Position: +4m Entire

Section	Overall	1000m	800m	600m	400m	200m
Section Times	1:17.18 [10] (0:14.47)	1:02.71 [5] (0:11.33)	0:51.38 [5] (0:11.74)	0:39.64 [5] (0:12.57)	0:27.07 [7] (0:13.25)	0:13.82 [10] (0:13.82)
Average Speed [km/h]	49.7	63.5	61.8	57.8	54.6	52.1
Top Speed [km/h]	66.8	65.2	63.4	60.1	56.8	53.7
Avg. Dist. to Rail [m]	3.7	1.0	1.8	2.1	1.4	1.1
Avg. Stride Freq. [Hz]	2.3	2.4	2.3	2.3	2.2	2.1
Avg. Stride Length [m]	6.0	7.5	7.5	7.0	6.9	6.7



Report Created: Sat 11 May 2024 17:26 GMT+10

[] Ranking at each section and finish

-:--- No data available at this section

NA No data available



Page 12/13



Horse/Jockey Name Above The World Final Rank 11 Fastest Section Time (Section) 0:11.18 (1000m) Top Speed [km/h] (Section) 68.1 (Overall) Race State Finished



Toowoomba QLD Professional

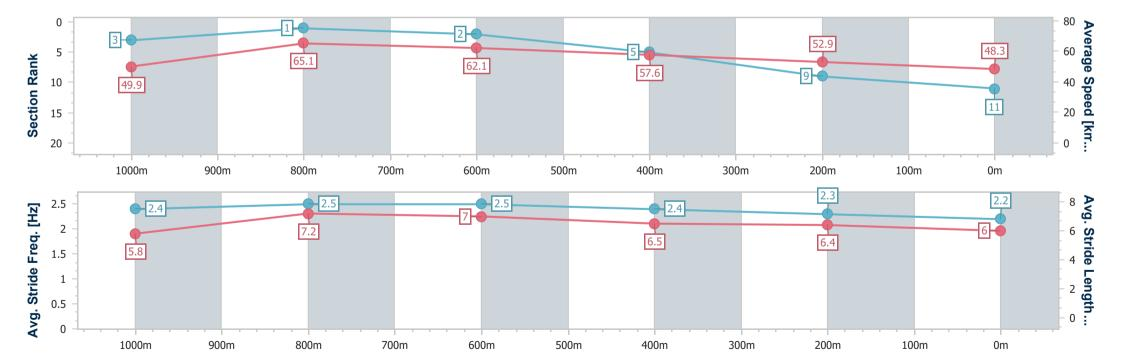
Race 1: KENNARDS HIRE Class 1 Handicap - 1200m



11 May 2024 - 17:02

Track Rating: Good 4, Weather: Raining, Rail Position: +4m Entire

Section	Overall	1000m	800m	600m	400m	200m
Section Times	1:18.22 [11] (0:14.38)	1:03.84 [3] (0:11.18)	0:52.66 [1] (0:11.65)	0:41.01 [2] (0:12.53)	0:28.48 [5] (0:13.62)	0:14.86 [9] (0:14.86)
Average Speed [km/h]	49.9	65.1	62.1	57.6	52.9	48.3
Top Speed [km/h]	68.1	66.1	63.6	61.0	55.3	51.7
Avg. Dist. to Rail [m]	5.4	2.4	1.1	1.0	0.8	1.8
Avg. Stride Freq. [Hz]	2.4	2.5	2.5	2.4	2.3	2.2
Avg. Stride Length [m]	5.8	7.2	7.0	6.5	6.4	6.0



Report Created: Sat 11 May 2024 17:26 GMT+10

[] Ranking at each section and finish

-:--- No data available at this section





Toowoomba QLD Professional

Race 2: PLATINUM GLASS & SECURITY QTIS Two-Year-Old Maiden Handicap - 1000m

11 May 2024 - 17:41



Track Rating: Soft 5, Weather: Raining, Rail Position: +4m Entire

Sectio Field 1						Overall 1:00.68 (0:13.81)	800m 0:46.87 (0:11.24)	600m 0:35.63 (0:11.65)	400m 0:23.98 (0:12.00)	200m 0:11.98 (0:11.98)		Last 600m 0:35.63	
Rank	TAB	Horse/Jockey	Barrier	Top Speed [km/h]	Fastest Section						Margin		Distance Travelled [m]
1	2	APUNTAR	1	69.4	0:10.57	1:00.68 [1]	0:46.20 [7]	0:35.63 [1]	0:23.98 [1]	0:11.98 [1]	1:00.68	0:35.63	
		Montanna Savva		Overall	800m	(0:14.48)	(0:10.57)	(0:11.65)	(0:12.00)	(0:11.98)			
2	1	CUTTING EDGE	3	65.7	0:11.20	1:01.61 [2]	0:47.61 [2]	0:36.41 [3]	0:24.47 [3]	0:12.42 [2]	5.3L	0:36.41	+5
		Nozi Tomizawa		800m	800m	(0:14.00)	(0:11.20)	(0:11.94)	(0:12.05)	(0:12.42)			
3	10	I'LLTELLYOUSO	5	65.6	0:11.26	1:01.78 [3]	0:47.97 [1]	0:36.71 [2]	0:24.64 [2]	0:12.57 [3]	6.3L	0:36.71	+4
		Tahlia Fenlon		Overall	800m	(0:13.81)	(0:11.26)	(0:12.07)	(0:12.07)	(0:12.57)			
4	4	READY GO BILLY	2	65.4	0:11.38	1:01.92 [4]	0:47.54 [4]	0:36.16 [5]	0:24.35 [5]	0:12.32 [4]	7.1L	0:36.16	+1
		Karl Zechner		800m	800m	(0:14.38)	(0:11.38)	(0:11.81)	(0:12.03)	(0:12.32)			
5	6	ACCELERATE RAPIDLY	10	65.6	0:11.41	1:02.98 [5]	0:48.53 [6]	0:37.12 [6]	0:24.79 [6]	0:12.63 [5]	13.1L	0:37.12	+10
		Les Tilley		800m	800m	(0:14.45)	(0:11.41)	(0:12.33)	(0:12.16)	(0:12.63)			
6	9	BARBRA	6	67.8	0:11.27	1:04.28 [6]	0:50.13 [3]	0:38.86 [4]	0:26.76 [4]	0:13.77 [6]	20.6L	0:38.86	+7
		Madeleine Wishart		800m	800m	(0:14.15)	(0:11.27)	(0:12.10)	(0:12.99)	(0:13.77)			
7	8	YESSLUV	7	64.6	0:11.82	1:05.57 [7]	0:51.19 [5]	0:39.37 [7]	0:26.37 [7]	0:13.27 [7]	28.1L	0:39.37	+11
		Nathan Fazackerley		800m	800m	(0:14.38)	(0:11.82)	(0:13.00)	(0:13.10)	(0:13.27)			

Scratched: Let'sgo Hugo (#3), Sugar Island (#5), Daitanna (#7)

Report Created: Sat 11 May 2024 17:54 GMT+10

Ranking at each section and finish No data available at this section

No data available NA

[]

(Note: Timing is based on position data) SCN

Saddle cloth number

DNF Did not finish DNT Did not track





Horse/Jockey Name Apuntar Final Rank 1 Fastest Section Time (Section) 0:10.57 (800m) Top Speed [km/h] (Section) 69.4 (Overall) Race State Finished



Toowoomba QLD Professional

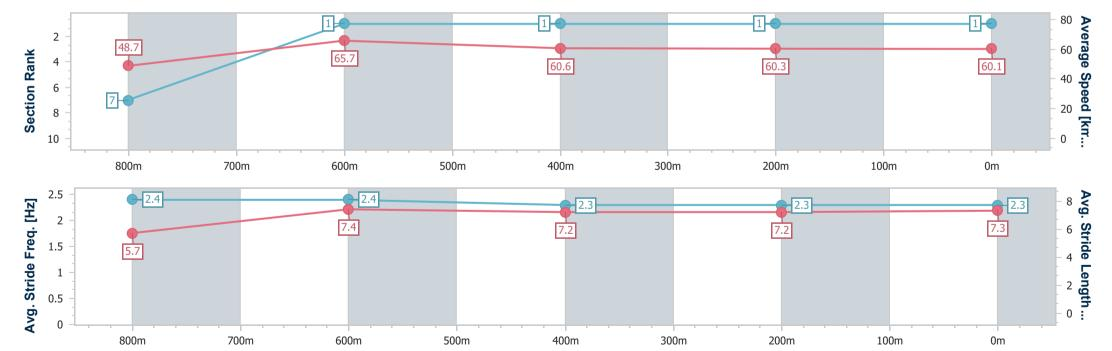
Race 2: PLATINUM GLASS & SECURITY QTIS Two-Year-Old Maiden Handicap - 1000m



11 May 2024 - 17:41

Track Rating: Soft 5, Weather: Raining, Rail Position: +4m Entire

Section	Overall	800m	600m	400m	200m
Section Times	1:00.68 [1] (0:14.48)	0:46.20 [7] (0:10.57)	0:35.63 [1] (0:11.65)	0:23.98 [1] (0:12.00)	0:11.98 [1] (0:11.98)
Average Speed [km/h]	48.7	65.7	60.6	60.3	60.1
Top Speed [km/h]	69.4	67.1	63.1	60.8	60.5
Avg. Dist. to Rail [m]	4.7	10.0	3.6	1.0	0.8
Avg. Stride Freq. [Hz]	2.4	2.4	2.3	2.3	2.3
Avg. Stride Length [m]	5.7	7.4	7.2	7.2	7.3



Report Created: Sat 11 May 2024 17:54 GMT+10

[] Ranking at each section and finish

-:--- No data available at this section





Horse/Jockey Name Cutting Edge Final Rank 2 Fastest Section Time (Section) Top Speed [km/h] (Section) 65.7 (800m) Race State Finished



Toowoomba QLD Professional

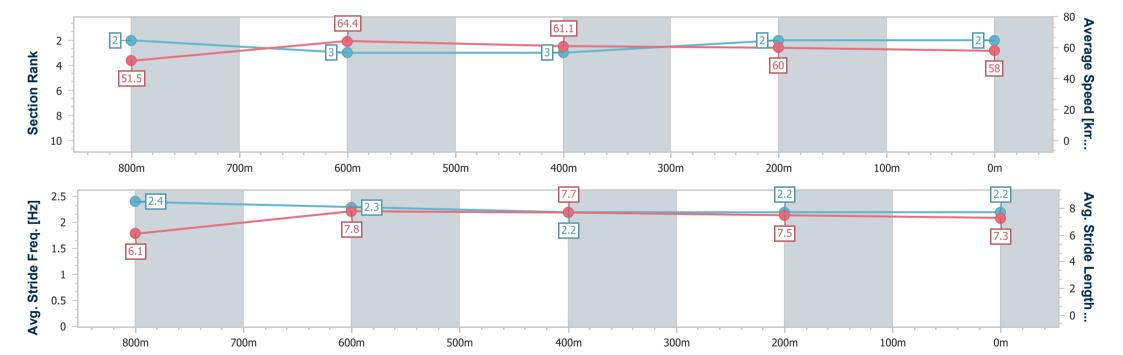
Race 2: PLATINUM GLASS & SECURITY QTIS Two-Year-Old Maiden Handicap - 1000m



11 May 2024 - 17:41

Track Rating: Soft 5, Weather: Raining, Rail Position: +4m Entire

Section	Overall	800m	600m	400m	200m
Section Times	1:01.61 [2] (0:14.00)	0:47.61 [2] (0:11.20)	0:36.41 [3] (0:11.94)	0:24.47 [3] (0:12.05)	0:12.42 [2] (0:12.42)
Average Speed [km/h]	51.5	64.4	61.1	60.0	58.0
Top Speed [km/h]	65.3	65.7	64.4	60.6	59.8
Avg. Dist. to Rail [m]	0.8	0.9	2.2	1.2	0.7
Avg. Stride Freq. [Hz]	2.4	2.3	2.2	2.2	2.2
Avg. Stride Length [m]	6.1	7.8	7.7	7.5	7.3



Report Created: Sat 11 May 2024 17:54 GMT+10

[] Ranking at each section and finish

-:--- No data available at this section

NA No data available



Page 3/8



Horse/Jockey Name l'Iltellyouso Final Rank 3 Fastest Section Time (Section) 0:11.26 (800m) Top Speed [km/h] (Section) 65.6 (Overall) Race State Finished



Toowoomba QLD Professional

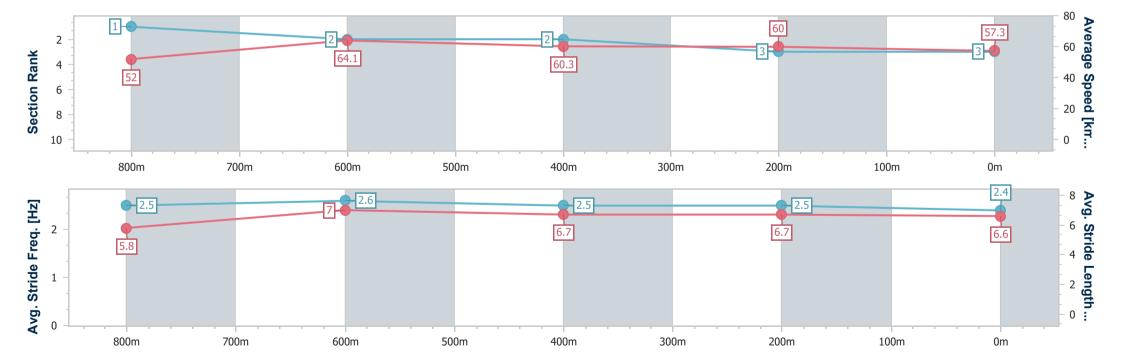
Race 2: PLATINUM GLASS & SECURITY QTIS Two-Year-Old Maiden Handicap - 1000m



11 May 2024 - 17:41

Track Rating: Soft 5, Weather: Raining, Rail Position: +4m Entire

Section	Overall	800m	600m	400m	200m
Section Times	1:01.78 [3] (0:13.81)	0:47.97 [1] (0:11.26)	0:36.71 [2] (0:12.07)	0:24.64 [2] (0:12.07)	0:12.57 [3] (0:12.57)
Average Speed [km/h]	52.0	64.1	60.3	60.0	57.3
Top Speed [km/h]	65.6	65.2	63.5	60.4	59.3
Avg. Dist. to Rail [m]	1.5	1.3	2.0	1.3	1.7
Avg. Stride Freq. [Hz]	2.5	2.6	2.5	2.5	2.4
Avg. Stride Length [m]	5.8	7.0	6.7	6.7	6.6



Report Created: Sat 11 May 2024 17:54 GMT+10

[] Ranking at each section and finish

-:--- No data available at this section

NA No data available



Page 4/8



Horse/Jockey Name Ready Go Billy Final Rank 4 Fastest Section Time (Section) 0:11.38 (800m) Top Speed [km/h] (Section) 65.4 (800m) Race State Finished



Toowoomba QLD Professional

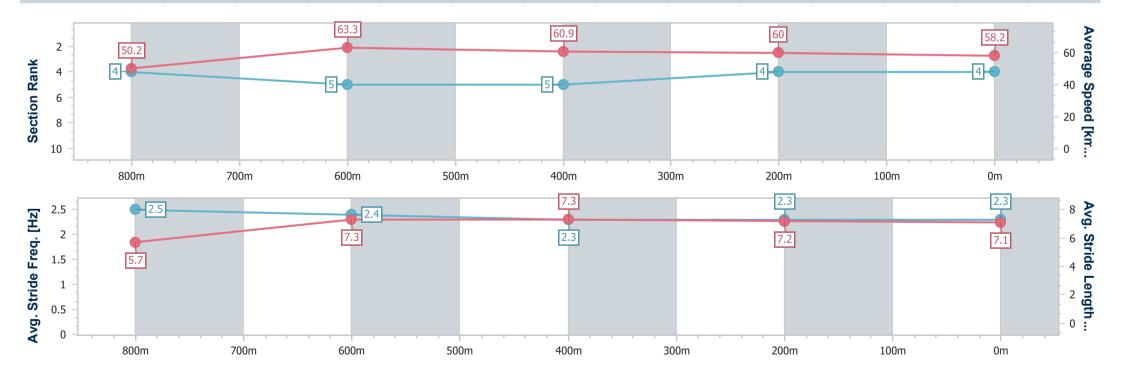
Race 2: PLATINUM GLASS & SECURITY QTIS Two-Year-Old Maiden Handicap - 1000m



11 May 2024 - 17:41

Track Rating: Soft 5, Weather: Raining, Rail Position: +4m Entire

Section	Overall	800m	600m	400m	200m
Section Times	1:01.92 [4] (0:14.38)	0:47.54 [4] (0:11.38)	0:36.16 [5] (0:11.81)	0:24.35 [5] (0:12.03)	0:12.32 [4] (0:12.32)
Average Speed [km/h]	50.2	63.3	60.9	60.0	58.2
Top Speed [km/h]	65.4	65.4	62.6	60.7	59.4
Avg. Dist. to Rail [m]	0.8	0.4	0.2	1.1	2.9
Avg. Stride Freq. [Hz]	2.5	2.4	2.3	2.3	2.3
Avg. Stride Length [m]	5.7	7.3	7.3	7.2	7.1



Report Created: Sat 11 May 2024 17:54 GMT+10

[] Ranking at each section and finish

-:--- No data available at this section





Horse/Jockey Name	Accelerate Rapidly
Final Rank	5
Fastest Section Time (Section)	0:11.41 (800m)
Top Speed [km/h] (Section)	65.6 (800m)
Race State	Finished



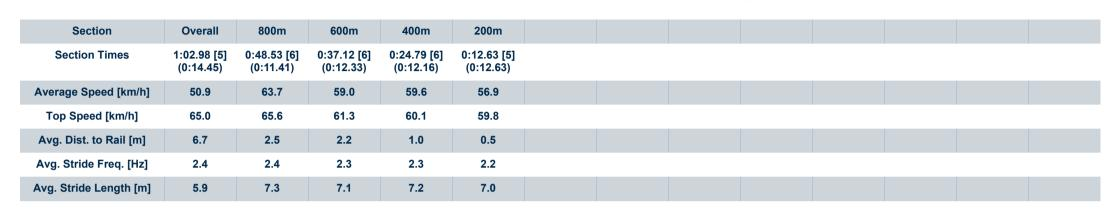
Toowoomba QLD Professional

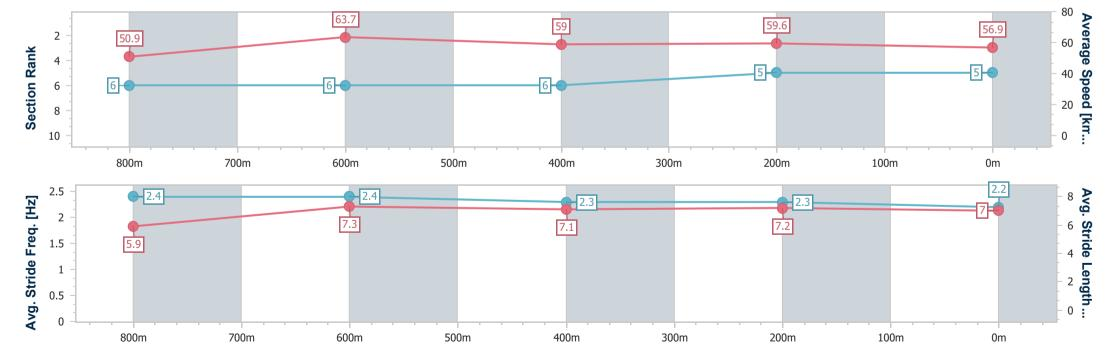
Race 2: PLATINUM GLASS & SECURITY QTIS Two-Year-Old Maiden Handicap - 1000m



11 May 2024 - 17:41

Track Rating: Soft 5, Weather: Raining, Rail Position: +4m Entire





Report Created: Sat 11 May 2024 17:54 GMT+10

[] Ranking at each section and finish

-:--- No data available at this section

NA No data available



Page 6/8





Toowoomba QLD Professional

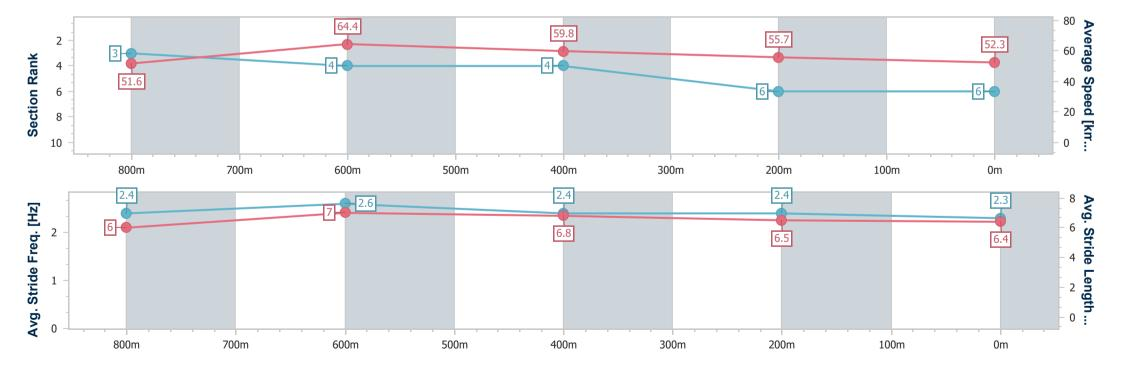
Race 2: PLATINUM GLASS & SECURITY QTIS Two-Year-Old Maiden Handicap - 1000m



11 May 2024 - 17:41

Track Rating: Soft 5, Weather: Raining, Rail Position: +4m Entire

Section	Overall	800m	600m	400m	200m
Section Times	1:04.28 [6] (0:14.15)	0:50.13 [3] (0:11.27)	0:38.86 [4] (0:12.10)	0:26.76 [4] (0:12.99)	0:13.77 [6] (0:13.77)
Average Speed [km/h]	51.6	64.4	59.8	55.7	52.3
Top Speed [km/h]	67.5	67.8	63.2	57.6	54.2
Avg. Dist. to Rail [m]	4.7	2.0	1.5	1.2	0.8
Avg. Stride Freq. [Hz]	2.4	2.6	2.4	2.4	2.3
Avg. Stride Length [m]	6.0	7.0	6.8	6.5	6.4



Report Created: Sat 11 May 2024 17:54 GMT+10

[] Ranking at each section and finish

-:--- No data available at this section

NA No data available



Page 7/8



Horse/Jockey Name	Yessluv
Final Rank	7
Fastest Section Time (Section)	0:11.82 (800m)
Top Speed [km/h] (Section)	64.6 (800m)
Race State	Finished



Toowoomba QLD Professional

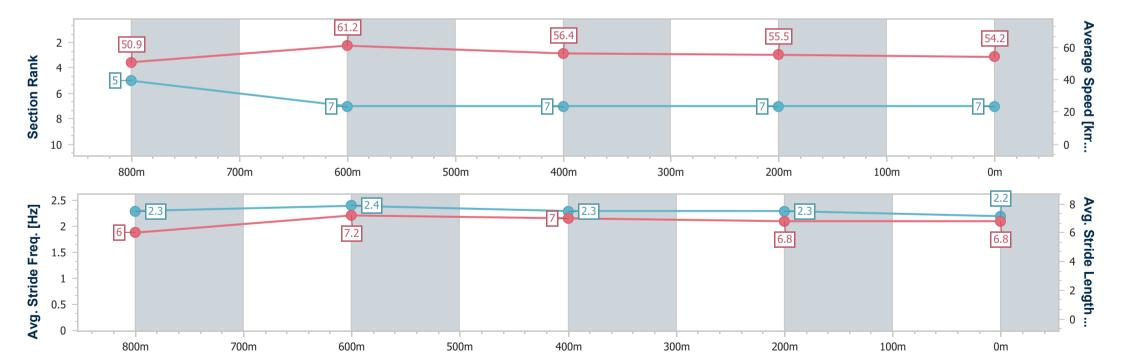
Race 2: PLATINUM GLASS & SECURITY QTIS Two-Year-Old Maiden Handicap - 1000m



11 May 2024 - 17:41

Track Rating: Soft 5, Weather: Raining, Rail Position: +4m Entire

Section	Overall	800m	600m	400m	200
Section	Overall	800111	600111	400111	200m
Section Times	1:05.57 [7] (0:14.38)	0:51.19 [5] (0:11.82)	0:39.37 [7] (0:13.00)	0:26.37 [7] (0:13.10)	0:13.27 [7] (0:13.27)
Average Speed [km/h]	50.9	61.2	56.4	55.5	54.2
Top Speed [km/h]	64.1	64.6	57.6	57.2	56.6
Avg. Dist. to Rail [m]	4.5	2.4	3.1	2.8	1.9
Avg. Stride Freq. [Hz]	2.3	2.4	2.3	2.3	2.2
Avg. Stride Length [m]	6.0	7.2	7.0	6.8	6.8



Report Created: Sat 11 May 2024 17:54 GMT+10

[] Ranking at each section and finish

-:--- No data available at this section





Toowoomba QLD Professional

Race 3: TTC MEMBER KAREN SCHEFE Class 3 Plate - 1000m

11 May 2024 - 18:15



Track Rating: Soft 5, Weather: Raining, Rail Position: +4m Entire

Sectio Field 1		ş				Overall 1:00.51 (0:13.57)	800m 0:46.94 (0:11.30)	600m 0:35.64 (0:11.51)	400m 0:24.13 (0:11.73)	200m 0:12.40 (0:12.40)		Last 600m 0:35.64	
Rank	TAB	Horse/Jockey	Barrier	Top Speed [km/h]	Fastest Section						Margin		Distance Travelled [m]
1	6	ON HOLD	9	67.9	0:11.30	1:00.51 [1]	0:46.94 [1]	0:35.64 [1]	0:24.09 [2]	0:12.40 [1]	1:00.51	0:35.64	
		Karl Zechner		Overall	800m	(0:13.57)	(0:11.30)	(0:11.55)	(0:11.69)	(0:12.40)			
2	8	UPSTART LEGEND	1	66.8	0:11.05	1:00.67 [2]	0:46.74 [3]	0:35.69 [3]	0:24.29 [1]	0:12.45 [2]	0.8L	0:35.69	-4
		Tahlia Fenlon		Overall	800m	(0:13.93)	(0:11.05)	(0:11.40)	(0:11.84)	(0:12.45)			
3	7	PIANIST	5	66.5	0:11.13	1:01.19 [3]	0:47.00 [5]	0:35.87 [4]	0:24.53 [3]	0:12.77 [3]	3.8L	0:35.87	-5
		Jai Williams		600m	800m	(0:14.19)	(0:11.13)	(0:11.34)	(0:11.76)	(0:12.77)			
4	5	MACHINE HEAD	3	67.1	0:11.08	1:01.36 [4]	0:47.48 [2]	0:36.40 [2]	0:24.64 [4]	0:12.72 [4]	4.8L	0:36.40	+5
		Alisha Donald		800m	800m	(0:13.88)	(0:11.08)	(0:11.76)	(0:11.92)	(0:12.72)			
5	9	NAUGHTY WORDS	7	65.2	0:11.40	1:01.47 [5]	0:46.95 [7]	0:35.55 [7]	0:24.12 [6]	0:12.25 [6]	5.3L	0:35.55	-4
		Nozi Tomizawa		Overall	800m	(0:14.52)	(0:11.40)	(0:11.43)	(0:11.87)	(0:12.25)			
6	2	ORACOLO	6	67.2	0:10.99	1:02.51 [6]	0:48.08 [6]	0:37.09 [5]	0:25.61 [5]	0:13.49 [5]	11.3L	0:37.09	+0
		Les Tilley		800m	800m	(0:14.43)	(0:10.99)	(0:11.48)	(0:12.12)	(0:13.49)			
7	4	ARDERN	2	66.2	0:11.30	1:05.28 [7]	0:51.15 [4]	0:39.85 [6]	0:27.56 [7]	0:14.76 [7]	27.6L	0:39.85	+5
		Emily Lang		800m	800m	(0:14.13)	(0:11.30)	(0:12.29)	(0:12.80)	(0:14.76)			

Scratched: Husson's Revenge (#1), Buckaltius (#3)

Report Created: Sat 11 May 2024 18:33 GMT+10

Ranking at each section and finish
No data available at this section

NA No data available

[]

SCN Saddle cloth number
DNF Did not finish
DNT Did not track

(Note: Timing is based on position data)





Horse/Jockey Name On Hold Final Rank 1 Fastest Section Time (Section) Top Speed [km/h] (Section) Race State On Hold 67.9 (000000) Finished



Toowoomba QLD Professional

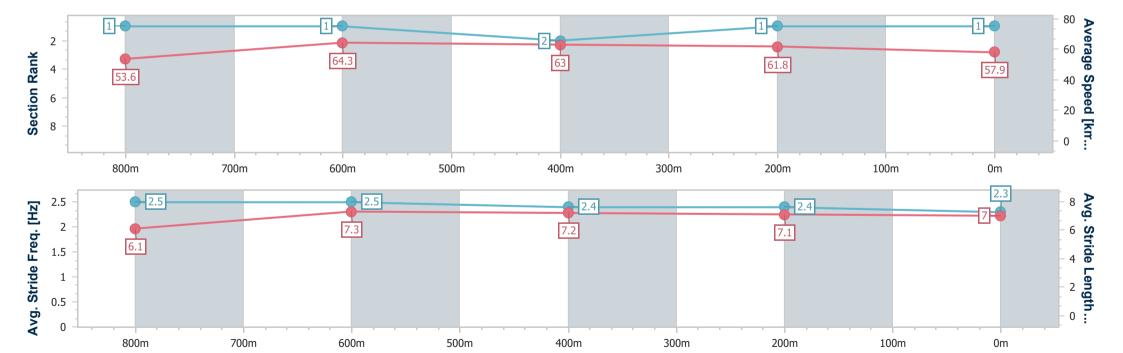
Race 3: TTC MEMBER KAREN SCHEFE Class 3 Plate - 1000m



11 May 2024 - 18:15

Track Rating: Soft 5, Weather: Raining, Rail Position: +4m Entire

Section	Overall	800m	600m	400m	200
Section Times	1:00.51 [1] (0:13.57)	0:46.94 [1] (0:11.30)	0:35.64 [1] (0:11.55)	0:24.09 [2] (0:11.69)	0:12.40 [1] (0:12.40)
Average Speed [km/h]	53.6	64.3	63.0	61.8	57.9
Top Speed [km/h]	67.9	66.7	64.9	63.5	60.9
Avg. Dist. to Rail [m]	3.7	3.1	2.0	0.5	0.2
Avg. Stride Freq. [Hz]	2.5	2.5	2.4	2.4	2.3
Avg. Stride Length [m]	6.1	7.3	7.2	7.1	7.0



Report Created: Sat 11 May 2024 18:33 GMT+10

[] Ranking at each section and finish

-:--.- No data available at this section

No data available

NA





Horse/Jockey Name Upstart Legend Final Rank 2 Fastest Section Time (Section) Top Speed [km/h] (Section) Race State Upstart Legend 6.8 (Overall) Finished



Toowoomba QLD Professional

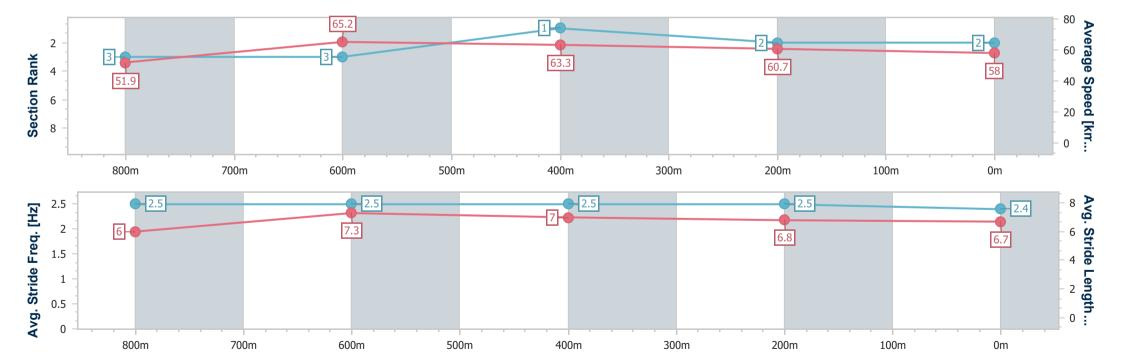
Race 3: TTC MEMBER KAREN SCHEFE Class 3 Plate - 1000m



11 May 2024 - 18:15

Track Rating: Soft 5, Weather: Raining, Rail Position: +4m Entire

Section	Overall	800m	600m	400m	20
Section Times	1:00.67 [2] (0:13.93)	0:46.74 [3] (0:11.05)	0:35.69 [3] (0:11.40)	0:24.29 [1] (0:11.84)	0:12.45 [2] (0:12.45)
Average Speed [km/h]	51.9	65.2	63.3	60.7	58.0
Top Speed [km/h]	66.8	66.8	65.9	62.5	59.4
Avg. Dist. to Rail [m]	2.4	0.4	0.4	1.4	2.3
Avg. Stride Freq. [Hz]	2.5	2.5	2.5	2.5	2.4
Avg. Stride Length [m]	6.0	7.3	7.0	6.8	6.7



Report Created: Sat 11 May 2024 18:33 GMT+10

[] Ranking at each section and finish

No data available at this section

NA No data available

-0----





Horse/Jockey Name Pianist Final Rank 3 Fastest Section Time (Section) 0:11.13 (800m) Top Speed [km/h] (Section) 66.5 (600m) Race State Finished



Toowoomba QLD Professional

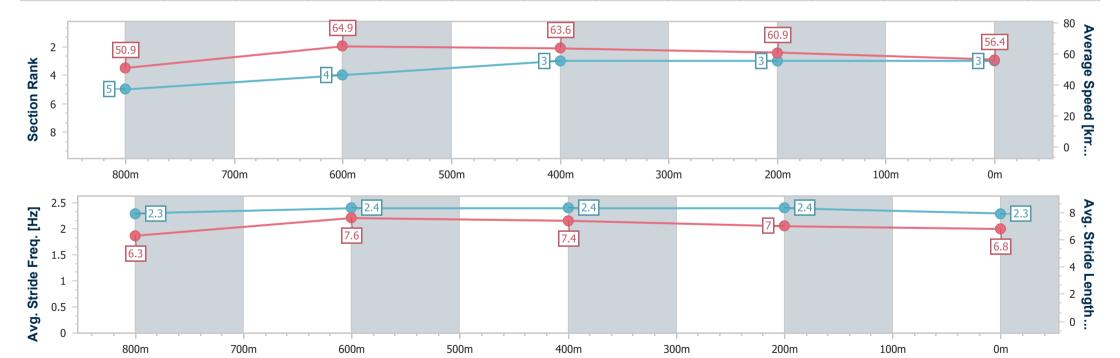
Race 3: TTC MEMBER KAREN SCHEFE Class 3 Plate - 1000m



11 May 2024 - 18:15

Track Rating: Soft 5, Weather: Raining, Rail Position: +4m Entire

Section	Overall	800m	600m	400m	200m
Section Times	1:01.19 [3] (0:14.19)	0:47.00 [5] (0:11.13)	0:35.87 [4] (0:11.34)	0:24.53 [3] (0:11.76)	0:12.77 [3] (0:12.77)
Average Speed [km/h]	50.9	64.9	63.6	60.9	56.4
Top Speed [km/h]	65.7	66.4	66.5	62.4	59.6
Avg. Dist. to Rail [m]	1.4	1.4	0.2	1.3	1.8
Avg. Stride Freq. [Hz]	2.3	2.4	2.4	2.4	2.3
Avg. Stride Length [m]	6.3	7.6	7.4	7.0	6.8



Report Created: Sat 11 May 2024 18:33 GMT+10

[] Ranking at each section and finish

-:--.- No data available at this section

No data available

NA





Horse/Jockey Name	Machine Head
Final Rank	4
Fastest Section Time (Section)	0:11.08 (800m)
Top Speed [km/h] (Section)	67.1 (800m)
Race State	Finished



Toowoomba QLD Professional

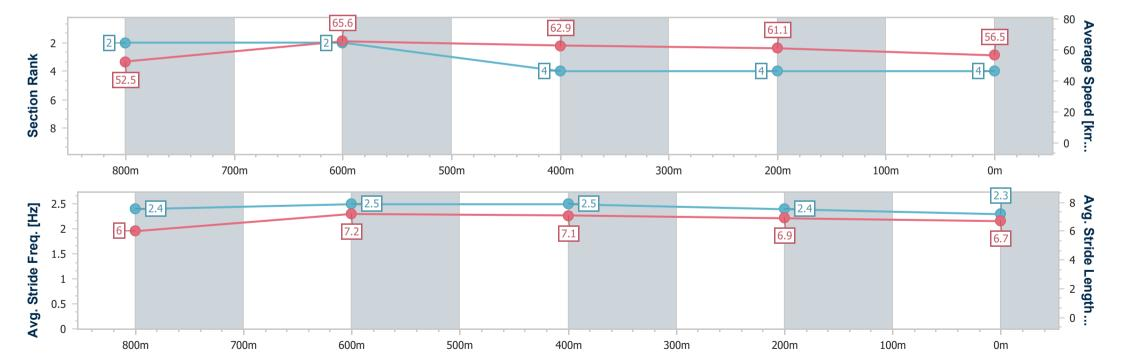
Race 3: TTC MEMBER KAREN SCHEFE Class 3 Plate - 1000m



11 May 2024 - 18:15

Track Rating: Soft 5, Weather: Raining, Rail Position: +4m Entire

Section	Overall	800m	600m	400m	200m
Section Times	1:01.36 [4] (0:13.88)	0:47.48 [2] (0:11.08)	0:36.40 [2] (0:11.76)	0:24.64 [4] (0:11.92)	0:12.72 [4] (0:12.72)
Average Speed [km/h]	52.5	65.6	62.9	61.1	56.5
Top Speed [km/h]	66.9	67.1	64.2	62.7	58.5
Avg. Dist. to Rail [m]	2.0	3.6	4.9	3.1	1.9
Avg. Stride Freq. [Hz]	2.4	2.5	2.5	2.4	2.3
Avg. Stride Length [m]	6.0	7.2	7.1	6.9	6.7



Report Created: Sat 11 May 2024 18:33 GMT+10

[] Ranking at each section and finish

No data available at this section

-:----



Horse/Jockey Name Naughty Words Final Rank 5 Fastest Section Time (Section) Top Speed [km/h] (Section) 65.2 (Overall) Race State Finished



Toowoomba QLD Professional

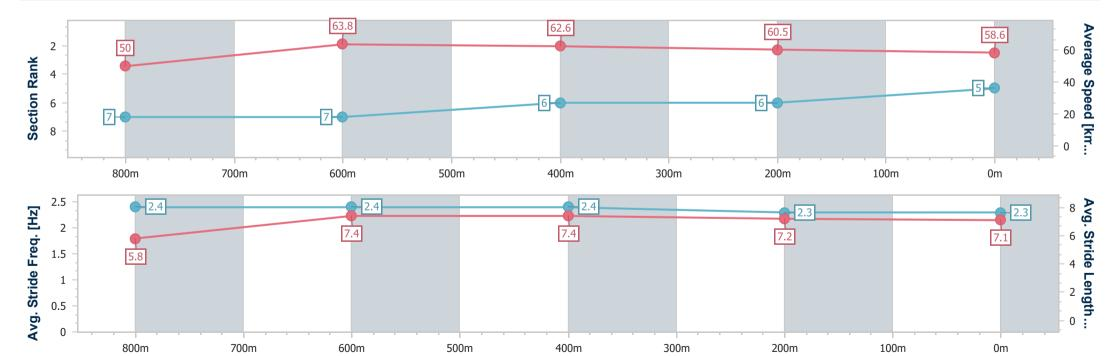
Race 3: TTC MEMBER KAREN SCHEFE Class 3 Plate - 1000m



11 May 2024 - 18:15

Track Rating: Soft 5, Weather: Raining, Rail Position: +4m Entire

Section	Overall	800m	600m	400m	200m
Section Times	1:01.47 [5] (0:14.52)	0:46.95 [7] (0:11.40)	0:35.55 [7] (0:11.43)	0:24.12 [6] (0:11.87)	0:12.25 [6] (0:12.25)
Average Speed [km/h]	50.0	63.8	62.6	60.5	58.6
Top Speed [km/h]	65.2	64.8	64.6	62.1	59.9
Avg. Dist. to Rail [m]	3.8	1.9	0.9	1.2	1.9
Avg. Stride Freq. [Hz]	2.4	2.4	2.4	2.3	2.3
Avg. Stride Length [m]	5.8	7.4	7.4	7.2	7.1



Report Created: Sat 11 May 2024 18:33 GMT+10

[] Ranking at each section and finish

-:--- No data available at this section **NA** No data available





Horse/Jockey Name Oracolo Final Rank 6 Fastest Section Time (Section) Top Speed [km/h] (Section) Race State Finished



Toowoomba QLD Professional

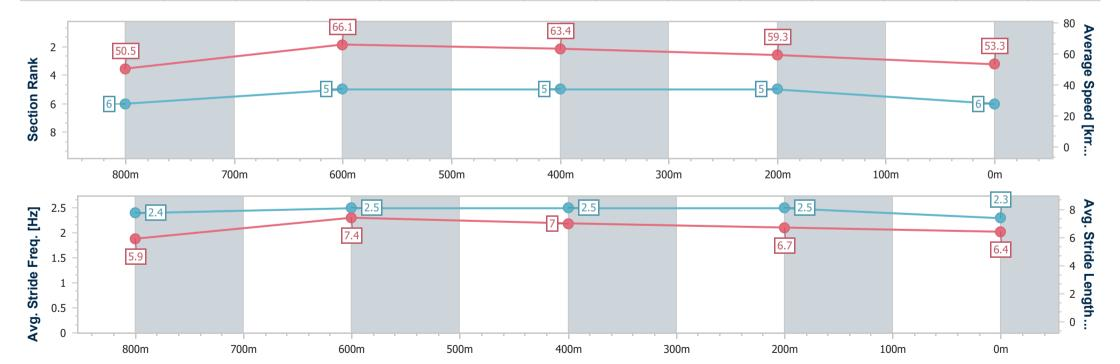
Race 3: TTC MEMBER KAREN SCHEFE Class 3 Plate - 1000m



11 May 2024 - 18:15

Track Rating: Soft 5, Weather: Raining, Rail Position: +4m Entire

Section	Overall	800m	600m	400m	200m
Section Times	1:02.51 [6] (0:14.43)	0:48.08 [6] (0:10.99)	0:37.09 [5] (0:11.48)	0:25.61 [5] (0:12.12)	0:13.49 [5] (0:13.49)
Average Speed [km/h]	50.5	66.1	63.4	59.3	53.3
Top Speed [km/h]	65.8	67.2	66.3	61.8	57.0
Avg. Dist. to Rail [m]	3.7	3.3	1.9	0.3	1.2
Avg. Stride Freq. [Hz]	2.4	2.5	2.5	2.5	2.3
Avg. Stride Length [m]	5.9	7.4	7.0	6.7	6.4



Report Created: Sat 11 May 2024 18:33 GMT+10

[] Ranking at each section and finish

-:--- No data available at this section **NA** No data available





Horse/Jockey Name Ardern 7 **Final Rank Fastest Section Time (Section)** 0:11.30 (800m) Top Speed [km/h] (Section) 66.2 (800m) Race State Finished



Toowoomba QLD Professional

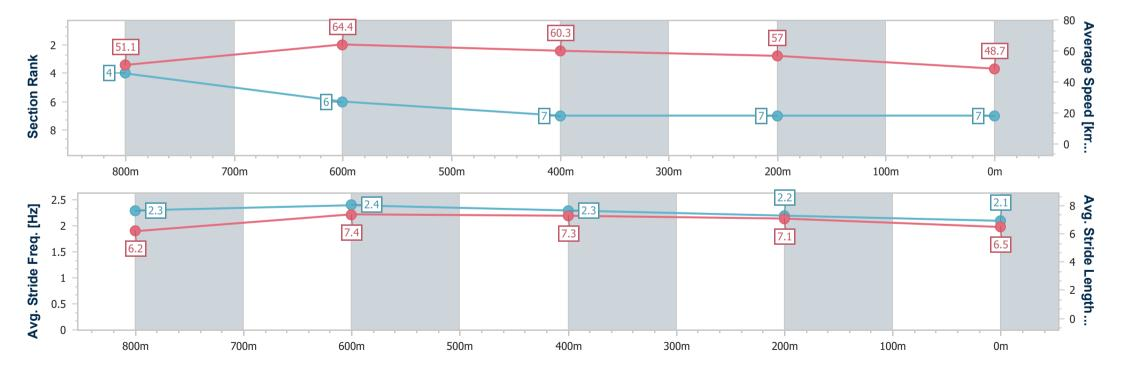
Race 3: TTC MEMBER KAREN SCHEFE Class 3 Plate - 1000m



11 May 2024 - 18:15

Track Rating: Soft 5, Weather: Raining, Rail Position: +4m Entire

Section	Overall	800m	600m	400m	200m
Section Times	1:05.28 [7] (0:14.13)	0:51.15 [4] (0:11.30)	0:39.85 [6] (0:12.29)	0:27.56 [7] (0:12.80)	0:14.76 [7] (0:14.76)
Average Speed [km/h]	51.1	64.4	60.3	57.0	48.7
Top Speed [km/h]	66.2	66.2	63.0	57.8	54.4
Avg. Dist. to Rail [m]	1.0	4.4	5.1	3.6	1.4
Avg. Stride Freq. [Hz]	2.3	2.4	2.3	2.2	2.1
Avg. Stride Length [m]	6.2	7.4	7.3	7.1	6.5



Report Created: Sat 11 May 2024 18:33 GMT+10

[] Ranking at each section and finish

No data available at this section -0----No data available

NA





Toowoomba QLD Professional

Race 4: LIVING TURF BENCHMARK 60 Handicap - 1625m

11 May 2024 - 18:50

Track Rating: Soft 6, Weather: Showers, Rail Position: +4m Entire

Section Field		3				Overall 1:41.30 (0:14.11)	1400m 1:27.19 (0:09.68)	1200m 1:17.51 (0:10.31)	1000m 1:07.20 (0:10.96)	800m 0:56.24 (0:11.29)	600m 0:44.95 (0:12.03)	400m 0:32.92 (0:16.62)	Last 600m 0:44.95	
Rank	TAB	Horse/Jockey	Barrier	Top Speed [km/h]	Fastest Section									Distance Travelled [m]
1	3	SOCK'EMSID	2	69.1	0:10.88	1:41.30 [1]	1:25.90 [3]	1:15.02 [2]	1:03.40 [2]	0:51.08 [2]	0:38.60 [2]	0:25.87 [2]	0:38.60	
		Anthony Allen		1400m	1400m	(0:15.40)	(0:10.88)	(0:11.62)	(0:12.32)	(0:12.48)	(0:12.73)	(0:12.92)		
2	7	POWER PACK	4	68.8	0:10.88	1:41.35 [2]	1:25.39 [7]	1:14.51 [5]	1:02.90 [5]	0:50.64 [5]	0:38.18 [5]	0:25.42 [6]	0:38.18	-4
		Alisha Donald		1400m	1400m	(0:15.96)	(0:10.88)	(0:11.61)	(0:12.26)	(0:12.46)	(0:12.76)	(0:12.54)		
3	1	OVERSEAS	1	69.8	0:11.20	1:41.65 [3]	1:26.34 [2]	1:15.14 [3]	1:03.63 [3]	0:51.35 [3]	0:38.94 [3]	0:26.18 [3]	0:38.94	+6
		Luke Tarrant		Overall	1400m	(0:15.31)	(0:11.20)	(0:11.51)	(0:12.28)	(0:12.41)	(0:12.76)	(0:12.92)		
4	9	ZOU ZOUAMORE	10	69.9	0:10.68	1:41.67 [4]	1:25.03 [9]	1:14.35 [8]	1:02.68 [9]	0:50.59 [8]	0:38.36 [7]	0:26.02 [4]	0:38.36	-7
		Montanna Savva		1400m	1400m	(0:16.64)	(0:10.68)	(0:11.67)	(0:12.09)	(0:12.23)	(0:12.34)	(0:12.79)		
5	8	JUBILANT	13	69.7	0:11.30	1:42.13 [5]	1:26.39 [5]	1:15.09 [7]	1:03.40 [7]	0:51.23 [6]	0:38.84 [6]	0:26.08 [7]	0:38.84	+6
		Les Tilley		Overall	1400m	(0:15.74)	(0:11.30)	(0:11.69)	(0:12.17)	(0:12.39)	(0:12.76)	(0:12.79)		
6	5	GOOD VINTAGE	6	68.0	0:11.13	1:42.30 [6]	1:26.74 [4]	1:15.61 [4]	1:03.95 [4]	0:51.76 [4]	0:39.28 [4]	0:26.54 [5]	0:39.28	+6
		Emily Lang		Overall	1400m	(0:15.56)	(0:11.13)	(0:11.66)	(0:12.19)	(0:12.48)	(0:12.74)	(0:13.05)		
7	6	JAC THE GREAT	5	68.5	0:11.16	1:43.80 [7]	1:27.64 [8]	1:16.48 [9]	1:04.82 [8]	0:52.56 [9]	0:40.05 [9]	0:27.09 [9]	0:40.05	+6
		Dan McGillivray		Overall	1400m	(0:16.16)	(0:11.16)	(0:11.66)	(0:12.26)	(0:12.51)	(0:12.96)	(0:13.07)		
8	2	LORD LUKER	11	68.7	0:11.17	1:44.29 [8]	1:28.51 [6]	1:17.34 [6]	1:05.56 [6]	0:53.33 [7]	0:40.82 [8]	0:27.87 [8]	0:40.82	+3
		Girish Goomany		1400m	1400m	(0:15.78)	(0:11.17)	(0:11.78)	(0:12.23)	(0:12.51)	(0:12.95)	(0:13.59)		
9	10	DECARBONISE	9	69.9	0:09.68	1:46.23 [9]	1:32.12 [1]	1:22.44 [1]	1:12.13 [1]	1:01.17 [1]	0:49.88 [1]	0:37.85 [1]	0:49.88	+2
		Jai Williams		Overall	1400m	(0:14.11)	(0:09.68)	(0:10.31)	(0:10.96)	(0:11.29)	(0:12.03)	(0:16.62)		

Scratched: Clear Blonde (#11), Another Dazzler (#13), Glen Massey (#4), Mantinello (#12)

Report Created: Sat 11 May 2024 19:17 GMT+10 (Note: Timing is based on position data)

[] Ranking at each section and finish No data available at this section

No data available NA

SCN Saddle cloth number

DNF Did not finish DNT Did not track





Toowoomba QLD Professional

Race 4: LIVING TURF BENCHMARK 60 Handicap - 1625m

11 May 2024 - 18:50



Track Rating: Soft 6, Weather: Showers, Rail Position: +4m Entire

Section	200m	Last 600m
Field Times	0:16.30	0:44.95
	(0:16.30)	

						(0.10.50)			
Rank	TAB	B Horse/Jockey	Barrier	Top Speed [km/h]	Fastest Section		Margin		Distance Travelled [m]
1	3	SOCK'EMSID	2	69.1	0:10.88	0:12.95 [2]	1:41.30	0:38.60	
		Anthony Allen		1400m	1400m	(0:12.95)			
2	7	POWER PACK	4	68.8	0:10.88	0:12.88 [5]	0.2L	0:38.18	-4
		Alisha Donald		1400m	1400m	(0:12.88)			
3	1	OVERSEAS	1	69.8	0:11.20	0:13.26 [3]	2L	0:38.94	+6
		Luke Tarrant		Overall	1400m	(0:13.26)			
4	9	ZOU ZOUAMORE	10	69.9	0:10.68	0:13.23 [4]	2.1L	0:38.36	-7
		Montanna Savva		1400m	1400m	(0:13.23)			
5	8	JUBILANT	13	69.7	0:11.30	0:13.29 [7]	4.6L	0:38.84	+6
		Les Tilley		Overall	1400m	(0:13.29)			
6	5	GOOD VINTAGE	6	68.0	0:11.13	0:13.49 [6]	5.4L	0:39.28	+6
		Emily Lang		Overall	1400m	(0:13.49)			
7	6	JAC THE GREAT	5	68.5	0:11.16	0:14.02 [8]	14.2L	0:40.05	+6
		Dan McGillivray		Overall	1400m	(0:14.02)			
8	2	LORD LUKER	11	68.7	0:11.17	0:14.28 [9]	17L	0:40.82	+3
		Girish Goomany		1400m	1400m	(0:14.28)			
9	10	DECARBONISE	9	69.9	0:09.68	0:21.23 [1]	28.3L	0:49.88	+2
		Jai Williams		Overall	1400m	(0:21.23)			

Scratched: Clear Blonde (#11), Another Dazzler (#13), Glen Massey (#4), Mantinello (#12)

Report Created: Sat 11 May 2024 19:17 GMT+10 (Note: Timing is based on position data)

[] Ranking at each section and finish .:-.- No data available at this section

NA

No data available at this section.

No data available

SCN Saddle cloth number
DNF Did not finish
DNT Did not track





Horse/Jockey Name Sock'emsid **Final Rank Fastest Section Time (Section)** 0:10.88 (1400m) Top Speed [km/h] (Section) 69.1 (1400m) Race State Finished



Toowoomba QLD Professional

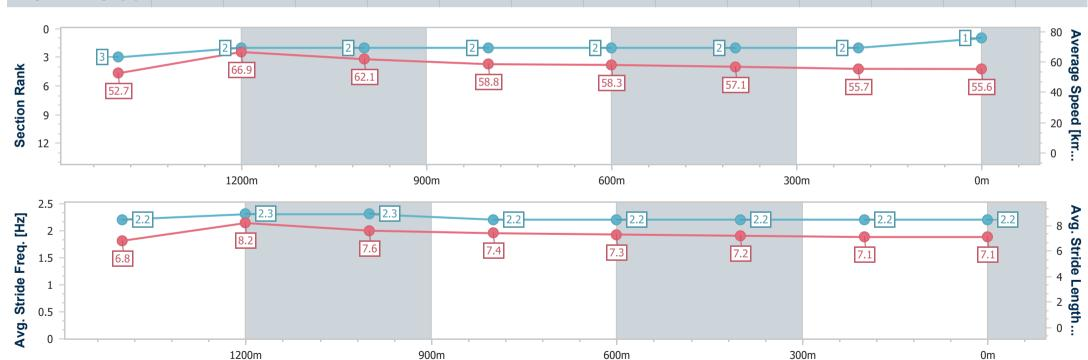
Race 4: LIVING TURF BENCHMARK 60 Handicap - 1625m



11 May 2024 - 18:50

Track Rating: Soft 6, Weather: Showers, Rail Position: +4m Entire

Section	Overall	1400m	1200m	1000m	800m	600m	400m	200m			
Section Times	1:41.30 [1] (0:15.40)	1:25.90 [3] (0:10.88)	1:15.02 [2] (0:11.62)	1:03.40 [2] (0:12.32)	0:51.08 [2] (0:12.48)	0:38.60 [2] (0:12.73)	0:25.87 [2] (0:12.92)	0:12.95 [2] (0:12.95)			
Average Speed [km/h]	52.7	66.9	62.1	58.8	58.3	57.1	55.7	55.6			
Top Speed [km/h]	68.0	69.1	64.8	60.0	58.6	58.6	56.7	55.9			
Avg. Dist. to Rail [m]	2.3	1.8	2.0	1.9	2.9	1.5	0.3	0.4			
Avg. Stride Freq. [Hz]	2.2	2.3	2.3	2.2	2.2	2.2	2.2	2.2			
Avg. Stride Length [m]	6.8	8.2	7.6	7.4	7.3	7.2	7.1	7.1			



Report Created: Sat 11 May 2024 19:17 GMT+10

[] Ranking at each section and finish

No data available at this section -0----No data available

NA





Horse/Jockey Name Power Pack Final Rank 2 Fastest Section Time (Section) 0:10.88 (1400m) Top Speed [km/h] (Section) 68.8 (1400m) Race State Finished



Toowoomba QLD Professional

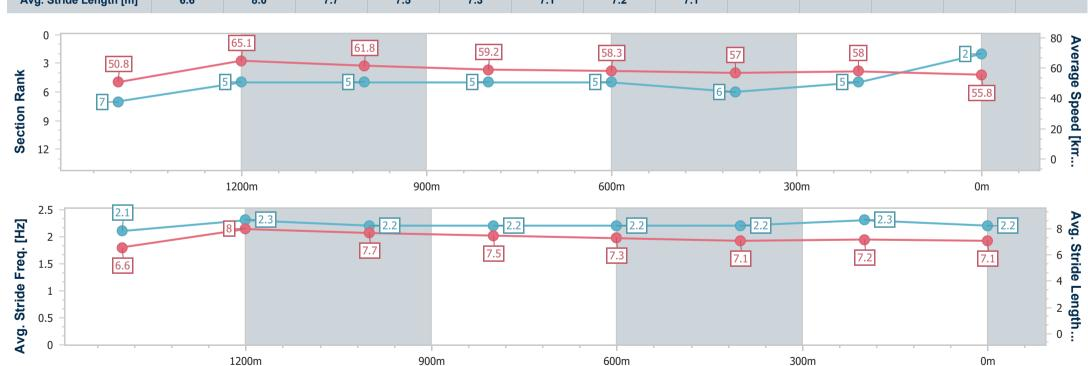
Race 4: LIVING TURF BENCHMARK 60 Handicap - 1625m



11 May 2024 - 18:50

Track Rating: Soft 6, Weather: Showers, Rail Position: +4m Entire

Section	Overall	1400m	1200m	1000m	800m	600m	400m	200m			
Section Times	1:41.35 [2] (0:15.96)	1:25.39 [7] (0:10.88)	1:14.51 [5] (0:11.61)	1:02.90 [5] (0:12.26)	0:50.64 [5] (0:12.46)	0:38.18 [5] (0:12.76)	0:25.42 [6] (0:12.54)	0:12.88 [5] (0:12.88)			
Average Speed [km/h]	50.8	65.1	61.8	59.2	58.3	57.0	58.0	55.8			
Top Speed [km/h]	66.6	68.8	66.6	61.3	58.9	58.6	59.2	58.3			
Avg. Dist. to Rail [m]	3.0	2.7	0.9	2.0	2.2	2.4	3.0	3.3			
Avg. Stride Freq. [Hz]	2.1	2.3	2.2	2.2	2.2	2.2	2.3	2.2			
Avg. Stride Length [m]	6.6	8.0	7.7	7.5	7.3	7.1	7.2	7.1			



Report Created: Sat 11 May 2024 19:17 GMT+10

[] Ranking at each section and finish

-:--.- No data available at this section





Horse/Jockey Name Overseas Final Rank 3 Fastest Section Time (Section) Top Speed [km/h] (Section) Race State Overseas 0:11.20 (1400m) Finished



Toowoomba QLD Professional

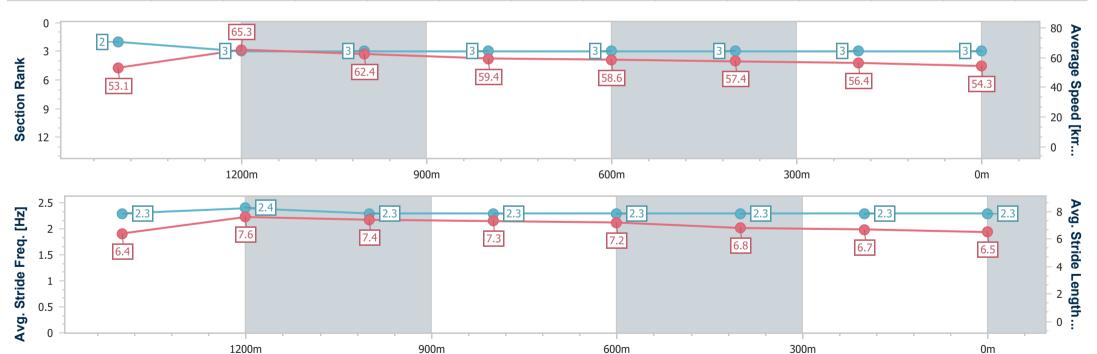
Race 4: LIVING TURF BENCHMARK 60 Handicap - 1625m



11 May 2024 - 18:50

Track Rating: Soft 6, Weather: Showers, Rail Position: +4m Entire

Section	Overall	1400m	1200m	1000m	800m	600m	400m	200m		
Section Times	1:41.65 [3] (0:15.31)	1:26.34 [2] (0:11.20)	1:15.14 [3] (0:11.51)	1:03.63 [3] (0:12.28)	0:51.35 [3] (0:12.41)	0:38.94 [3] (0:12.76)	0:26.18 [3] (0:12.92)	0:13.26 [3] (0:13.26)		
Average Speed [km/h]	53.1	65.3	62.4	59.4	58.6	57.4	56.4	54.3		
Top Speed [km/h]	69.8	68.8	64.6	60.2	59.8	58.7	57.3	56.6		
Avg. Dist. to Rail [m]	3.2	2.7	2.8	2.5	3.3	3.3	3.7	3.6		
Avg. Stride Freq. [Hz]	2.3	2.4	2.3	2.3	2.3	2.3	2.3	2.3		
Avg. Stride Length [m]	6.4	7.6	7.4	7.3	7.2	6.8	6.7	6.5		



Report Created: Sat 11 May 2024 19:17 GMT+10

[] Ranking at each section and finish

-:--.- No data available at this section

NA No data available



Page 5/11



Horse/Jockey Name Final Rank Fastest Section Time (Section) Top Speed [km/h] (Section) Race State Zou Zouamore 4 0:10.68 (1400m) Finished



Toowoomba QLD Professional

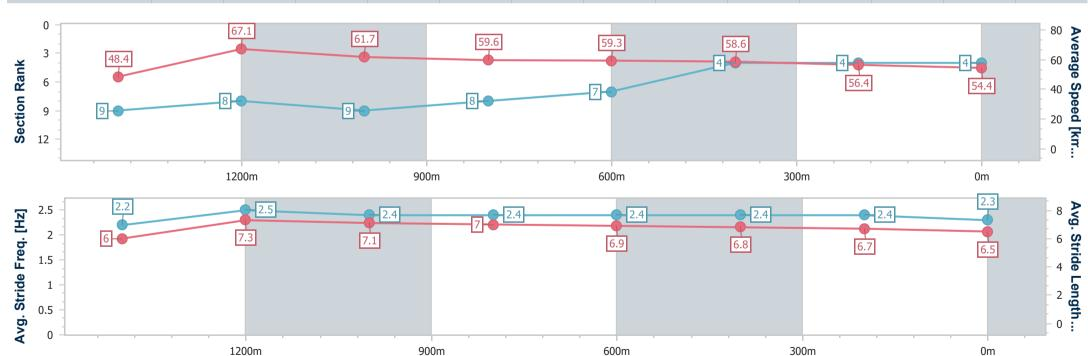
Race 4: LIVING TURF BENCHMARK 60 Handicap - 1625m



11 May 2024 - 18:50

Track Rating: Soft 6, Weather: Showers, Rail Position: +4m Entire

Section	Overall	1400m	1200m	1000m	800m	600m	400m	200m			
Section Times	1:41.67 [4] (0:16.64)	1:25.03 [9] (0:10.68)	1:14.35 [8] (0:11.67)	1:02.68 [9] (0:12.09)	0:50.59 [8] (0:12.23)	0:38.36 [7] (0:12.34)	0:26.02 [4] (0:12.79)	0:13.23 [4] (0:13.23)			
Average Speed [km/h]	48.4	67.1	61.7	59.6	59.3	58.6	56.4	54.4			
Top Speed [km/h]	69.7	69.9	63.9	61.3	60.5	60.1	57.4	55.5			
Avg. Dist. to Rail [m]	4.5	1.3	1.2	0.7	2.7	1.3	0.6	0.7			
Avg. Stride Freq. [Hz]	2.2	2.5	2.4	2.4	2.4	2.4	2.4	2.3			
Avg. Stride Length [m]	6.0	7.3	7.1	7.0	6.9	6.8	6.7	6.5			



Report Created: Sat 11 May 2024 19:17 GMT+10

No data available at this section

[] Ranking at each section and finish

NA No data available

-0----





Horse/Jockey Name Final Rank 5 Fastest Section Time (Section) Top Speed [km/h] (Section) Race State Jubilant 5 0:11.30 (1400m) Finished



Toowoomba QLD Professional

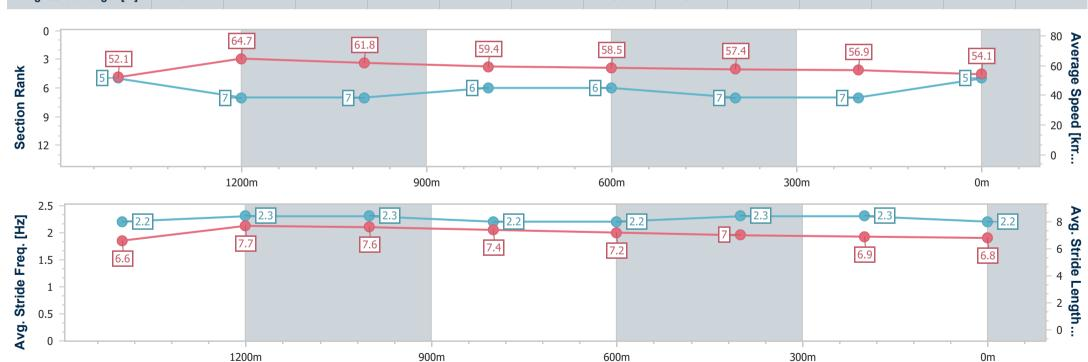
Race 4: LIVING TURF BENCHMARK 60 Handicap - 1625m



11 May 2024 - 18:50

Track Rating: Soft 6, Weather: Showers, Rail Position: +4m Entire

Section	Overall	1400m	1200m	1000m	800m	600m	400m	200m			
Section Times	1:42.13 [5] (0:15.74)	1:26.39 [5] (0:11.30)	1:15.09 [7] (0:11.69)	1:03.40 [7] (0:12.17)	0:51.23 [6] (0:12.39)	0:38.84 [6] (0:12.76)	0:26.08 [7] (0:12.79)	0:13.29 [7] (0:13.29)			
Average Speed [km/h]	52.1	64.7	61.8	59.4	58.5	57.4	56.9	54.1			
Top Speed [km/h]	69.7	68.4	63.1	60.8	60.3	58.0	58.0	55.7			
Avg. Dist. to Rail [m]	8.6	2.8	2.6	1.8	2.0	3.2	3.1	2.8			
Avg. Stride Freq. [Hz]	2.2	2.3	2.3	2.2	2.2	2.3	2.3	2.2			
Avg. Stride Length [m]	6.6	7.7	7.6	7.4	7.2	7.0	6.9	6.8			



Report Created: Sat 11 May 2024 19:17 GMT+10

[] Ranking at each section and finish

-:--- No data available at this section

No data available

NA

data processed by TRIPLESDATA



Horse/Jockey Name Good Vintage Final Rank 6 Fastest Section Time (Section) 0:11.13 (1400m) Top Speed [km/h] (Section) 68.0 (Overall) Race State Finished



Toowoomba QLD Professional

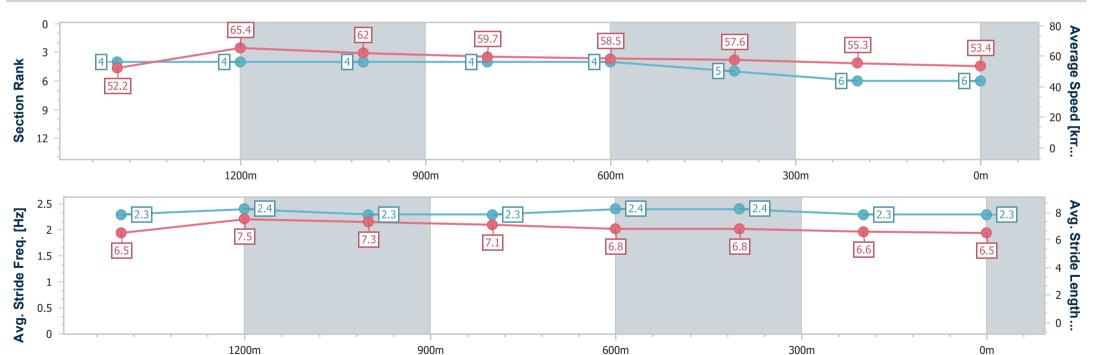
Race 4: LIVING TURF BENCHMARK 60 Handicap - 1625m



11 May 2024 - 18:50

Track Rating: Soft 6, Weather: Showers, Rail Position: +4m Entire

Section	Overall	1400m	1200m	1000m	800m	600m	400m	200m			
Section Times	1:42.30 [6] (0:15.56)	1:26.74 [4] (0:11.13)	1:15.61 [4] (0:11.66)	1:03.95 [4] (0:12.19)	0:51.76 [4] (0:12.48)	0:39.28 [4] (0:12.74)	0:26.54 [5] (0:13.05)	0:13.49 [6] (0:13.49)			
Average Speed [km/h]	52.2	65.4	62.0	59.7	58.5	57.6	55.3	53.4			
Top Speed [km/h]	68.0	67.3	63.5	61.5	59.4	58.5	56.9	54.8			
Avg. Dist. to Rail [m]	3.2	2.0	3.4	3.3	5.0	3.3	1.9	2.1			
Avg. Stride Freq. [Hz]	2.3	2.4	2.3	2.3	2.4	2.4	2.3	2.3			
Avg. Stride Length [m]	6.5	7.5	7.3	7.1	6.8	6.8	6.6	6.5			



Report Created: Sat 11 May 2024 19:17 GMT+10

[] Ranking at each section and finish

-:--- No data available at this section





Horse/Jockey Name Jac The Great Final Rank 7 Fastest Section Time (Section) Top Speed [km/h] (Section) Race State Jac The Great 68.5 (Overall) Finished



Toowoomba QLD Professional

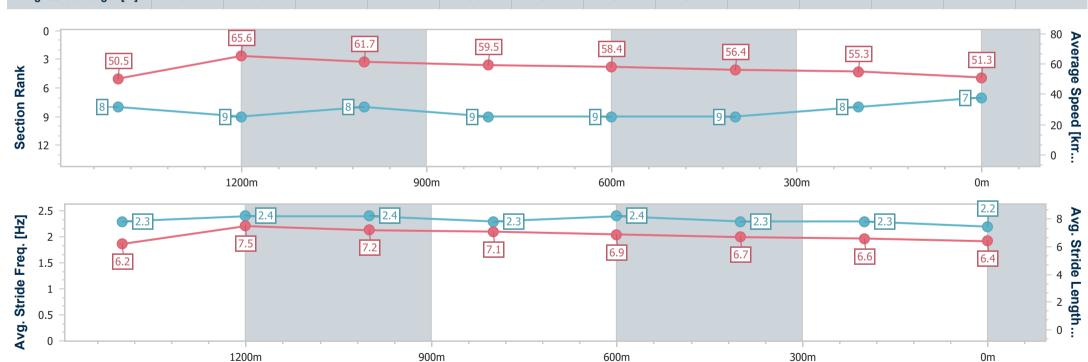
Race 4: LIVING TURF BENCHMARK 60 Handicap - 1625m



11 May 2024 - 18:50

Track Rating: Soft 6, Weather: Showers, Rail Position: +4m Entire

Section	Overall	1400m	1200m	1000m	800m	600m	400m	200m			
Section Times	1:43.80 [7] (0:16.16)	1:27.64 [8] (0:11.16)	1:16.48 [9] (0:11.66)	1:04.82 [8] (0:12.26)	0:52.56 [9] (0:12.51)	0:40.05 [9] (0:12.96)	0:27.09 [9] (0:13.07)	0:14.02 [8] (0:14.02)			
Average Speed [km/h]	50.5	65.6	61.7	59.5	58.4	56.4	55.3	51.3			
Top Speed [km/h]	68.5	68.4	63.4	60.8	59.6	58.5	56.0	53.4			
Avg. Dist. to Rail [m]	5.4	3.0	2.9	3.0	4.3	3.6	1.8	5.6			
Avg. Stride Freq. [Hz]	2.3	2.4	2.4	2.3	2.4	2.3	2.3	2.2			
Avg. Stride Length [m]	6.2	7.5	7.2	7.1	6.9	6.7	6.6	6.4			



Report Created: Sat 11 May 2024 19:17 GMT+10

[] Ranking at each section and finish

-:--- No data available at this section





Horse/Jockey Name Final Rank Fastest Section Time (Section) Top Speed [km/h] (Section) Race State Lord Luker 8 68.7 (1400m) Finished



Toowoomba QLD Professional

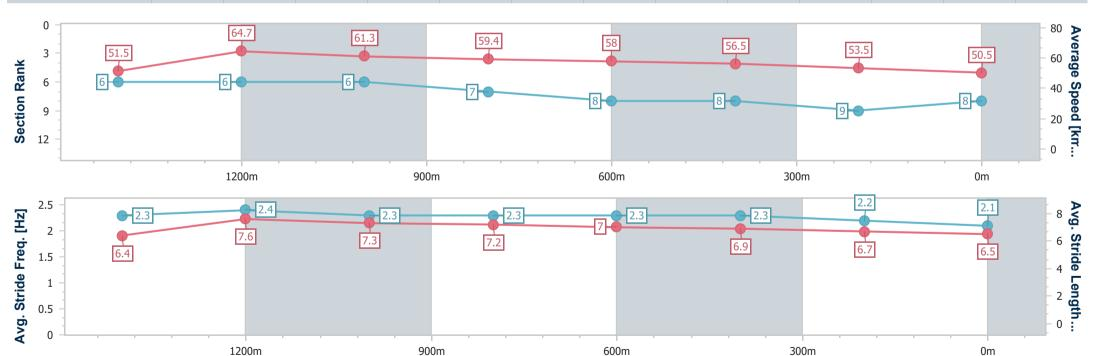
Race 4: LIVING TURF BENCHMARK 60 Handicap - 1625m



11 May 2024 - 18:50

Track Rating: Soft 6, Weather: Showers, Rail Position: +4m Entire

Section	Overall	1400m	1200m	1000m	800m	600m	400m	200m			
Section Times	1:44.29 [8] (0:15.78)	1:28.51 [6] (0:11.17)	1:17.34 [6] (0:11.78)	1:05.56 [6] (0:12.23)	0:53.33 [7] (0:12.51)	0:40.82 [8] (0:12.95)	0:27.87 [8] (0:13.59)	0:14.28 [9] (0:14.28)			
Average Speed [km/h]	51.5	64.7	61.3	59.4	58.0	56.5	53.5	50.5			
Top Speed [km/h]	68.7	68.7	62.5	60.6	59.4	58.4	54.3	52.4			
Avg. Dist. to Rail [m]	5.7	0.7	2.2	2.1	3.4	3.4	3.3	3.8			
Avg. Stride Freq. [Hz]	2.3	2.4	2.3	2.3	2.3	2.3	2.2	2.1			
Avg. Stride Length [m]	6.4	7.6	7.3	7.2	7.0	6.9	6.7	6.5			



Report Created: Sat 11 May 2024 19:17 GMT+10

[] Ranking at each section and finish

-:--- No data available at this section





Horse/Jockey Name Final Rank Fastest Section Time (Section) Top Speed [km/h] (Section) Race State Decarbonise 9 0:09.68 (1400m) 69.9 (Overall) Finished



Toowoomba QLD Professional

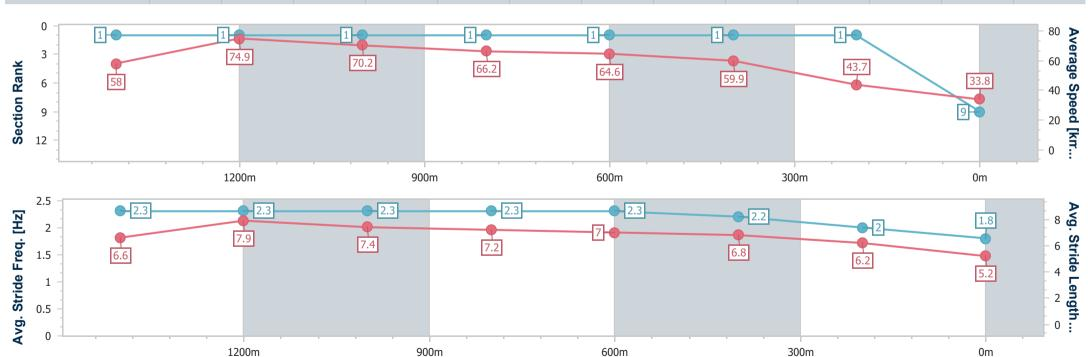
Race 4: LIVING TURF BENCHMARK 60 Handicap - 1625m



11 May 2024 - 18:50

Track Rating: Soft 6, Weather: Showers, Rail Position: +4m Entire

Section	Overall	1400m	1200m	1000m	800m	600m	400m	200m			
Section Times	1:46.23 [9] (0:14.11)	1:32.12 [1] (0:09.68)	1:22.44 [1] (0:10.31)	1:12.13 [1] (0:10.96)	1:01.17 [1] (0:11.29)	0:49.88 [1] (0:12.03)	0:37.85 [1] (0:16.62)	0:21.23 [1] (0:21.23)			
Average Speed [km/h]	58.0	74.9	70.2	66.2	64.6	59.9	43.7	33.8			
Top Speed [km/h]	69.9	68.8	63.6	60.5	58.7	57.3	48.8	38.2			
Avg. Dist. to Rail [m]	6.5	2.0	2.0	2.3	3.0	0.8	1.5	1.4			
Avg. Stride Freq. [Hz]	2.3	2.3	2.3	2.3	2.3	2.2	2.0	1.8			
Avg. Stride Length [m]	6.6	7.9	7.4	7.2	7.0	6.8	6.2	5.2			



Report Created: Sat 11 May 2024 19:17 GMT+10

[] Ranking at each section and finish

-:--- No data available at this section





Toowoomba QLD Professional

Race 5: RDO EQUIPMENT Maiden Plate - 1200m

11 May 2024 - 19:30



Track Rating: Soft 6, Weather: Fine, Rail Position: +4m Entire

Section Field		s				Overall 1:15.68 (0:14.13)	1000m 1:01.55 (0:11.16)	800m 0:50.39 (0:11.79)	600m 0:38.60 (0:12.21)	400m 0:26.39 (0:13.22)	200m 0:13.17 (0:13.17)		Last 600m 0:38.60	
Rank	TAE	3 Horse/Jockey	Barrier	Top Speed [km/h]	Fastest Section							Margin		Distance Travelled [m]
1	8	MAKE HASTE	10	65.0	0:11.36	1:15.68 [1]	1:00.31 [10]	0:48.95 [9]	0:37.12 [9]	0:24.97 [7]	0:12.58 [3]	1:15.68	0:37.12	
		Tahlia Fenlon		1000m	1000m	(0:15.37)	(0:11.36)	(0:11.83)	(0:12.15)	(0:12.39)	(0:12.58)			
2	9	SHALZER	4	66.2	0:11.35	1:15.94 [2]	1:01.25 [5]	0:49.90 [5]	0:38.01 [5]	0:25.63 [4]	0:12.95 [2]	1.5L	0:38.01	-1
		Alisha Donald		Overall	1000m	(0:14.69)	(0:11.35)	(0:11.89)	(0:12.38)	(0:12.68)	(0:12.95)			
3	3	ADISHAM	5	65.5	0:11.58	1:15.99 [3]	1:01.03 [8]	0:49.45 [8]	0:37.56 [8]	0:25.32 [6]	0:12.74 [5]	1.7L	0:37.56	-1
		Jake Molloy		1000m	1000m	(0:14.96)	(0:11.58)	(0:11.89)	(0:12.24)	(0:12.58)	(0:12.74)			
4	1	FIELD OF MARS	1	67.8	0:11.16	1:16.25 [4]	1:02.12 [1]	0:50.96 [1]	0:39.17 [1]	0:26.96 [1]	0:13.74 [1]	3.2L	0:39.17	-1
		Jai Williams		1000m	1000m	(0:14.13)	(0:11.16)	(0:11.79)	(0:12.21)	(0:13.22)	(0:13.74)			
5	12	TRAPEDO	11	65.3	0:11.58	1:16.32 [5]	1:01.54 [7]	0:49.96 [7]	0:38.00 [7]	0:25.47 [9]	0:12.82 [7]	3.6L	0:38.00	+11
		Anthony Allen		1000m	1000m	(0:14.78)	(0:11.58)	(0:11.96)	(0:12.53)	(0:12.65)	(0:12.82)			
6	13	HELLUVA SOIREE	9	66.0	0:11.40	1:16.36 [6]	1:01.64 [6]	0:50.24 [6]	0:38.09 [6]	0:25.78 [5]	0:12.98 [6]	3.8L	0:38.09	+8
		Adin Thompson		1000m	1000m	(0:14.72)	(0:11.40)	(0:12.15)	(0:12.31)	(0:12.80)	(0:12.98)			
7	5	BUTTERFLY WINGS	8	63.1	0:11.87	1:17.32 [7]	1:02.35 [9]	0:50.48 [10]	0:38.19 [10]	0:25.67 [10]	0:13.09 [8]	9.3L	0:38.19	+6
		Nathan Fazackerley		1000m	1000m	(0:14.97)	(0:11.87)	(0:12.29)	(0:12.52)	(0:12.58)	(0:13.09)			
8	7	HONEY QUEEN	2	67.0	0:11.10	1:17.57 [8]	1:03.04 [4]	0:51.94 [3]	0:40.19 [3]	0:27.75 [2]	0:14.35 [4]	10.6L	0:40.19	-4
		Luke Tarrant		1000m	1000m	(0:14.53)	(0:11.10)	(0:11.75)	(0:12.44)	(0:13.40)	(0:14.35)			
9	2	GO THE GUINNESS	7	67.6	0:11.35	1:19.42 [9]	1:04.92 [3]	0:53.57 [4]	0:41.56 [4]	0:28.57 [8]	0:14.68 [10]	21.4L	0:41.56	+5
		Danny Peisley		Overall	1000m	(0:14.50)	(0:11.35)	(0:12.01)	(0:12.99)	(0:13.89)	(0:14.68)			
10	11	TOUCHOFCLASS	3	67.3	0:11.37	1:19.56 [10]	1:05.39 [2]	0:54.02 [2]	0:42.22 [2]	0:29.39 [3]	0:15.33 [9]	22.2L	0:42.22	+4
		Karl Zechner		1000m	1000m	(0:14.17)	(0:11.37)	(0:11.80)	(0:12.83)	(0:14.06)	(0:15.33)			

Scratched: Stellar Trixie (#10), Electric Evie (#4), Cool Story (#6)

Report Created: Sat 11 May 2024 19:53 GMT+10 (Note: Timing is based on position data)

[] Ranking at each section and finish .:-..- No data available at this section

NA

No data available at this s

SCN Saddle cloth number

DNF Did not finishDNT Did not track



Page 1/11



Horse/Jockey Name Make Haste Final Rank 1 Fastest Section Time (Section) 0:11.36 (1000m) Top Speed [km/h] (Section) 65.0 (1000m) Race State Finished



Toowoomba QLD Professional

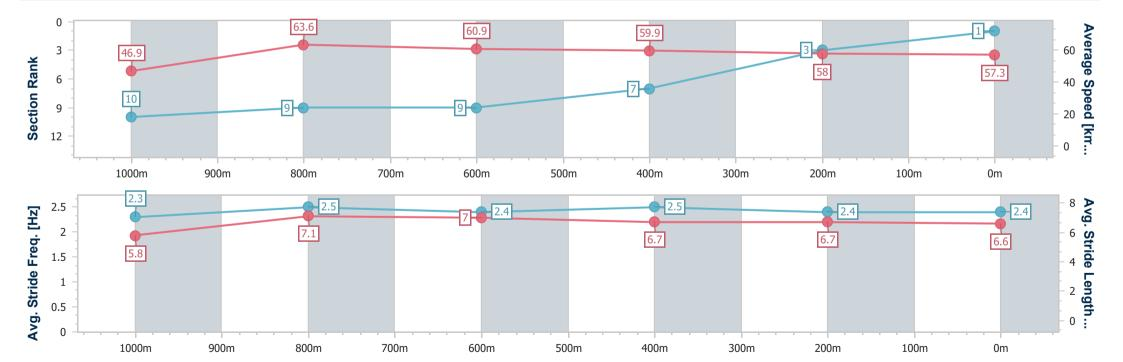
Race 5: RDO EQUIPMENT Maiden Plate - 1200m



11 May 2024 - 19:30

Track Rating: Soft 6, Weather: Fine, Rail Position: +4m Entire

Section	Overall	1000m	800m	600m	400m	200m
Section Times	1:15.68 [1] (0:15.37)	1:00.31 [10] (0:11.36)	0:48.95 [9] (0:11.83)	0:37.12 [9] (0:12.15)	0:24.97 [7] (0:12.39)	0:12.58 [3] (0:12.58)
Average Speed [km/h]	46.9	63.6	60.9	59.9	58.0	57.3
Top Speed [km/h]	65.0	65.0	62.8	62.3	58.5	59.1
Avg. Dist. to Rail [m]	6.4	0.3	1.9	2.2	0.9	2.7
Avg. Stride Freq. [Hz]	2.3	2.5	2.4	2.5	2.4	2.4
Avg. Stride Length [m]	5.8	7.1	7.0	6.7	6.7	6.6



Report Created: Sat 11 May 2024 19:53 GMT+10

[] Ranking at each section and finish

-:--- No data available at this section





Horse/Jockey Name Final Rank 2 Fastest Section Time (Section) Top Speed [km/h] (Section) Race State Shalzer 0:11.35 (1000m) 66.2 (Overall) Finished



Toowoomba QLD Professional

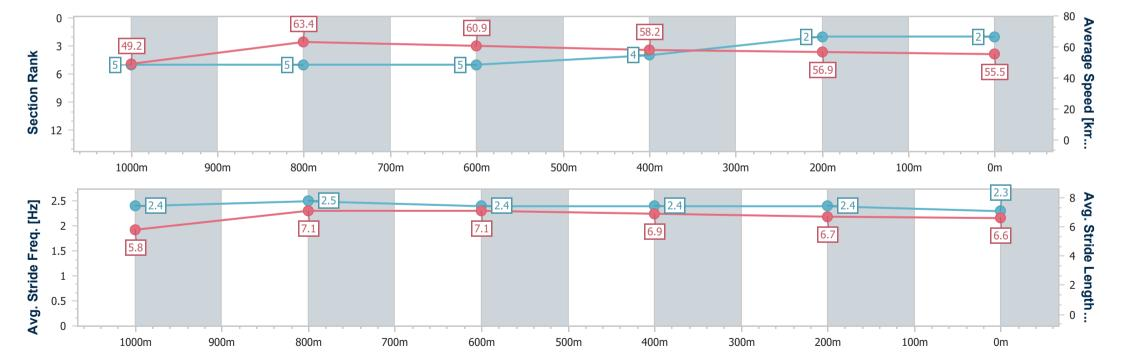
Race 5: RDO EQUIPMENT Maiden Plate - 1200m



11 May 2024 - 19:30

Track Rating: Soft 6, Weather: Fine, Rail Position: +4m Entire

Section	Overall	1000m	800m	600m	400m	200m
Section Times	1:15.94 [2] (0:14.69)	1:01.25 [5] (0:11.35)	0:49.90 [5] (0:11.89)	0:38.01 [5] (0:12.38)	0:25.63 [4] (0:12.68)	0:12.95 [2] (0:12.95)
Average Speed [km/h]	49.2	63.4	60.9	58.2	56.9	55.5
Top Speed [km/h]	66.2	65.2	62.5	60.2	58.1	56.9
Avg. Dist. to Rail [m]	3.5	1.0	0.6	0.5	0.6	0.6
Avg. Stride Freq. [Hz]	2.4	2.5	2.4	2.4	2.4	2.3
Avg. Stride Length [m]	5.8	7.1	7.1	6.9	6.7	6.6



Report Created: Sat 11 May 2024 19:53 GMT+10

[] Ranking at each section and finish

-:--- No data available at this section





Horse/Jockey Name Adisham Final Rank 3 Fastest Section Time (Section) Top Speed [km/h] (Section) Race State Adisham 6:11.58 (1000m) Finished



Toowoomba QLD Professional

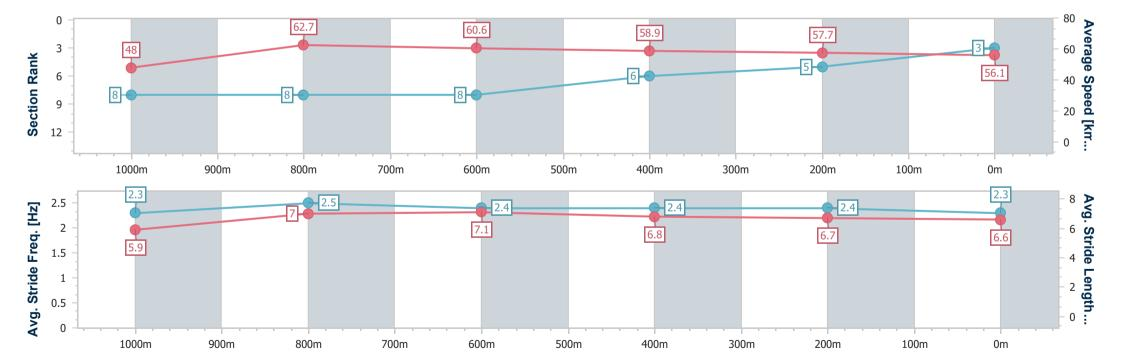
Race 5: RDO EQUIPMENT Maiden Plate - 1200m



11 May 2024 - 19:30

Track Rating: Soft 6, Weather: Fine, Rail Position: +4m Entire

Section	Overall	1000m	800m	600m	400m	200m			
Section Times	1:15.99 [3] (0:14.96)	1:01.03 [8] (0:11.58)	0:49.45 [8] (0:11.89)	0:37.56 [8] (0:12.24)	0:25.32 [6] (0:12.58)	0:12.74 [5] (0:12.74)			
Average Speed [km/h]	48.0	62.7	60.6	58.9	57.7	56.1			
Top Speed [km/h]	64.9	65.5	61.9	61.9	58.7	58.1			
Avg. Dist. to Rail [m]	4.1	2.1	0.4	0.4	1.6	2.8			
Avg. Stride Freq. [Hz]	2.3	2.5	2.4	2.4	2.4	2.3			
Avg. Stride Length [m]	5.9	7.0	7.1	6.8	6.7	6.6			



Report Created: Sat 11 May 2024 19:53 GMT+10

[] Ranking at each section and finish

-:--- No data available at this section

NA No data available



Page 4/11



Horse/Jockey Name Field Of Mars Final Rank 4 Fastest Section Time (Section) 0:11.16 (1000m) Top Speed [km/h] (Section) 67.8 (1000m) Race State Finished



Toowoomba QLD Professional

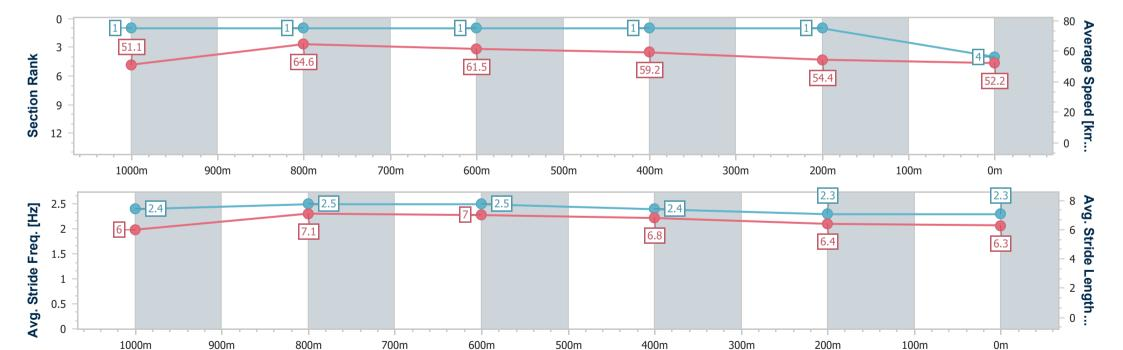
Race 5: RDO EQUIPMENT Maiden Plate - 1200m



11 May 2024 - 19:30

Track Rating: Soft 6, Weather: Fine, Rail Position: +4m Entire

Section	Overall	1000m	800m	600m	400m	200m
Section Times	1:16.25 [4] (0:14.13)	1:02.12 [1] (0:11.16)	0:50.96 [1] (0:11.79)	0:39.17 [1] (0:12.21)	0:26.96 [1] (0:13.22)	0:13.74 [1] (0:13.74)
Average Speed [km/h]	51.1	64.6	61.5	59.2	54.4	52.2
Top Speed [km/h]	67.8	67.8	62.6	62.6	56.8	53.4
Avg. Dist. to Rail [m]	2.8	1.0	1.9	0.8	0.4	2.0
Avg. Stride Freq. [Hz]	2.4	2.5	2.5	2.4	2.3	2.3
Avg. Stride Length [m]	6.0	7.1	7.0	6.8	6.4	6.3



Report Created: Sat 11 May 2024 19:53 GMT+10

[] Ranking at each section and finish

-:--- No data available at this section

NA No data available



Page 5/11



Horse/Jockey Name Trapedo Final Rank 5 Fastest Section Time (Section) 0:11.58 (1000m) Top Speed [km/h] (Section) 65.3 (1000m) Race State Finished



Toowoomba QLD Professional

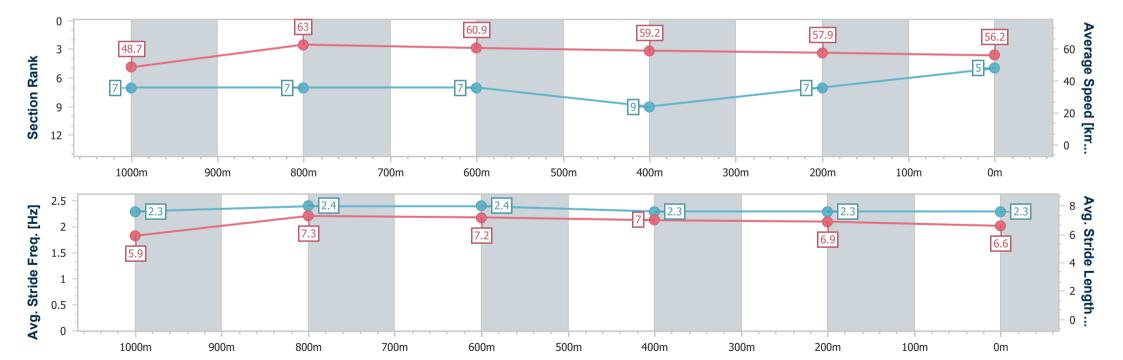
Race 5: RDO EQUIPMENT Maiden Plate - 1200m



11 May 2024 - 19:30

Track Rating: Soft 6, Weather: Fine, Rail Position: +4m Entire

Section	Overall	1000m	800m	600m	400m	200m			
Section Times	1:16.32 [5] (0:14.78)	1:01.54 [7] (0:11.58)	0:49.96 [7] (0:11.96)	0:38.00 [7] (0:12.53)	0:25.47 [9] (0:12.65)	0:12.82 [7] (0:12.82)			
Average Speed [km/h]	48.7	63.0	60.9	59.2	57.9	56.2			
Top Speed [km/h]	64.9	65.3	62.0	60.9	59.5	58.2			
Avg. Dist. to Rail [m]	9.6	3.9	4.0	5.7	5.3	7.5			
Avg. Stride Freq. [Hz]	2.3	2.4	2.4	2.3	2.3	2.3			
Avg. Stride Length [m]	5.9	7.3	7.2	7.0	6.9	6.6			



Report Created: Sat 11 May 2024 19:53 GMT+10

[] Ranking at each section and finish

-:--- No data available at this section





Horse/Jockey Name Final Rank Fastest Section Time (Section) Top Speed [km/h] (Section) Race State Helluva Soiree 6 0:11.40 (1000m) Finished



Toowoomba QLD Professional

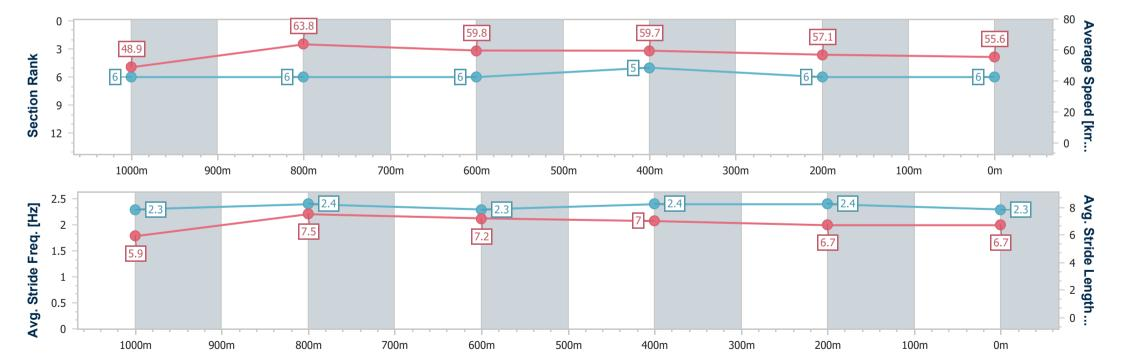
Race 5: RDO EQUIPMENT Maiden Plate - 1200m



11 May 2024 - 19:30

Track Rating: Soft 6, Weather: Fine, Rail Position: +4m Entire

Section	Overall	1000m	800m	600m	400m	200m
Section Times	1:16.36 [6] (0:14.72)	1:01.64 [6] (0:11.40)	0:50.24 [6] (0:12.15)	0:38.09 [6] (0:12.31)	0:25.78 [5] (0:12.80)	0:12.98 [6] (0:12.98)
Average Speed [km/h]	48.9	63.8	59.8	59.7	57.1	55.6
Top Speed [km/h]	65.9	66.0	61.7	60.9	58.3	56.9
Avg. Dist. to Rail [m]	8.5	3.2	3.3	4.0	4.1	4.4
Avg. Stride Freq. [Hz]	2.3	2.4	2.3	2.4	2.4	2.3
Avg. Stride Length [m]	5.9	7.5	7.2	7.0	6.7	6.7



Report Created: Sat 11 May 2024 19:53 GMT+10

[] Ranking at each section and finish

-:--- No data available at this section

NA No data available



Page 7/11





Toowoomba QLD Professional

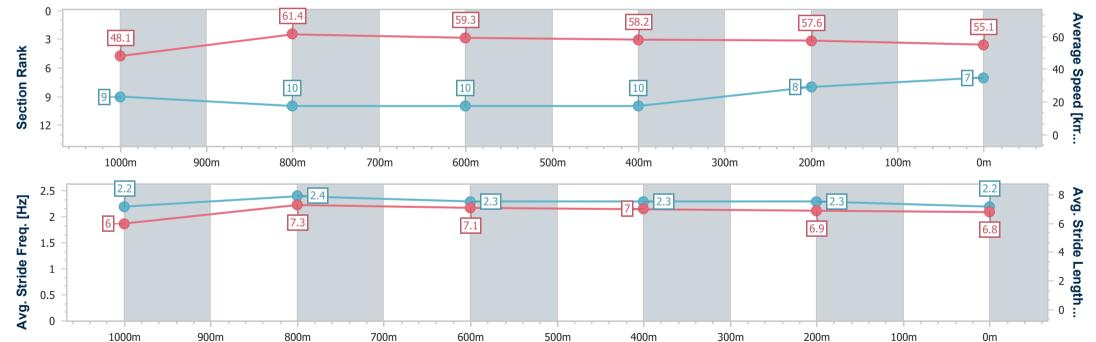
Race 5: RDO EQUIPMENT Maiden Plate - 1200m



11 May 2024 - 19:30

Track Rating: Soft 6, Weather: Fine, Rail Position: +4m Entire

Section	Overall	1000m	800m	600m	400m	200m
Section Times	1:17.32 [7] (0:14.97)	1:02.35 [9] (0:11.87)	0:50.48 [10] (0:12.29)	0:38.19 [10] (0:12.52)	0:25.67 [10] (0:12.58)	0:13.09 [8] (0:13.09)
Average Speed [km/h]	48.1	61.4	59.3	58.2	57.6	55.1
Top Speed [km/h]	62.8	63.1	60.6	59.6	58.7	56.7
Avg. Dist. to Rail [m]	6.3	3.5	3.3	2.4	1.2	1.7
Avg. Stride Freq. [Hz]	2.2	2.4	2.3	2.3	2.3	2.2
Avg. Stride Length [m]	6.0	7.3	7.1	7.0	6.9	6.8



Report Created: Sat 11 May 2024 19:53 GMT+10

[] Ranking at each section and finish

-:--- No data available at this section





Horse/Jockey Name Final Rank Fastest Section Time (Section) Top Speed [km/h] (Section) Race State Honey Queen 8 67.0 (1000m) Finished



Toowoomba QLD Professional

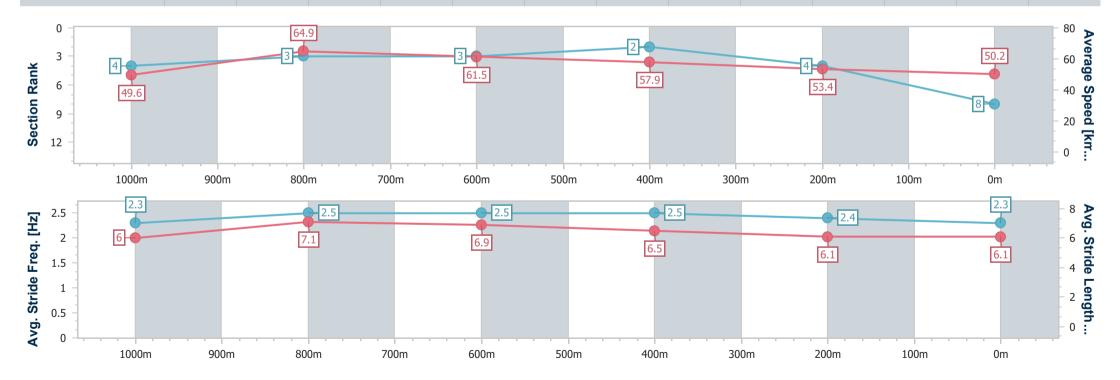
Race 5: RDO EQUIPMENT Maiden Plate - 1200m



11 May 2024 - 19:30

Track Rating: Soft 6, Weather: Fine, Rail Position: +4m Entire

Section	Overall	1000m	800m	600m	400m	200m
Section Times	1:17.57 [8] (0:14.53)	1:03.04 [4] (0:11.10)	0:51.94 [3] (0:11.75)	0:40.19 [3] (0:12.44)	0:27.75 [2] (0:13.40)	0:14.35 [4] (0:14.35)
Average Speed [km/h]	49.6	64.9	61.5	57.9	53.4	50.2
Top Speed [km/h]	66.9	67.0	62.7	60.4	54.6	52.8
Avg. Dist. to Rail [m]	3.2	0.8	0.5	0.9	1.5	1.5
Avg. Stride Freq. [Hz]	2.3	2.5	2.5	2.5	2.4	2.3
Avg. Stride Length [m]	6.0	7.1	6.9	6.5	6.1	6.1



Report Created: Sat 11 May 2024 19:53 GMT+10

[] Ranking at each section and finish

-:--- No data available at this section

NA No data available



Page 9/11



Horse/Jockey Name Go The Guinness Final Rank 9 Fastest Section Time (Section) Top Speed [km/h] (Section) Race State Go The Guinness 67.6 (Overall) Finished



Toowoomba QLD Professional

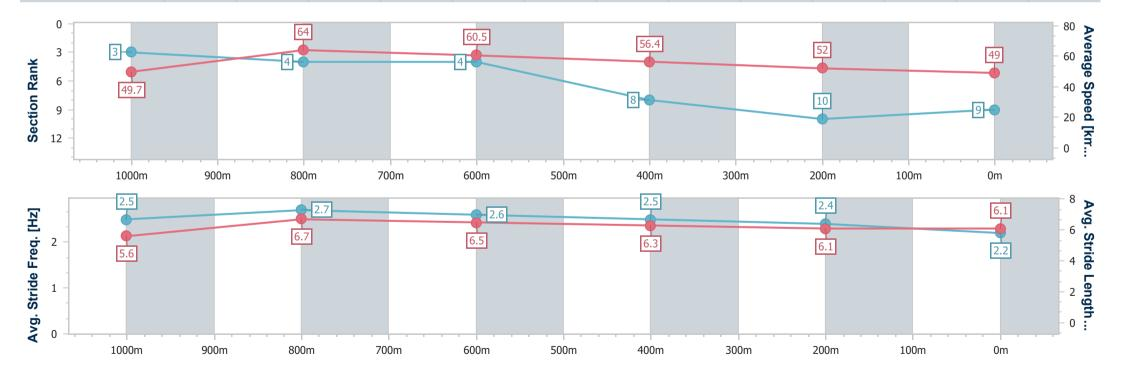
Race 5: RDO EQUIPMENT Maiden Plate - 1200m



11 May 2024 - 19:30

Track Rating: Soft 6, Weather: Fine, Rail Position: +4m Entire

Section	Overall	1000m	800m	600m	400m	200m
Section Times	1:19.42 [9] (0:14.50)	1:04.92 [3] (0:11.35)	0:53.57 [4] (0:12.01)	0:41.56 [4] (0:12.99)	0:28.57 [8] (0:13.89)	0:14.68 [10] (0:14.68)
Average Speed [km/h]	49.7	64.0	60.5	56.4	52.0	49.0
Top Speed [km/h]	67.6	67.3	62.4	58.9	54.3	51.0
Avg. Dist. to Rail [m]	8.2	4.0	2.5	2.9	1.5	3.7
Avg. Stride Freq. [Hz]	2.5	2.7	2.6	2.5	2.4	2.2
Avg. Stride Length [m]	5.6	6.7	6.5	6.3	6.1	6.1



Report Created: Sat 11 May 2024 19:53 GMT+10

[] Ranking at each section and finish

-:--- No data available at this section





Horse/Jockey Name Touchofclass Final Rank 10 Fastest Section Time (Section) Top Speed [km/h] (Section) Race State Touchofclass 10 0:11.37 (1000m) Finished



Toowoomba QLD Professional

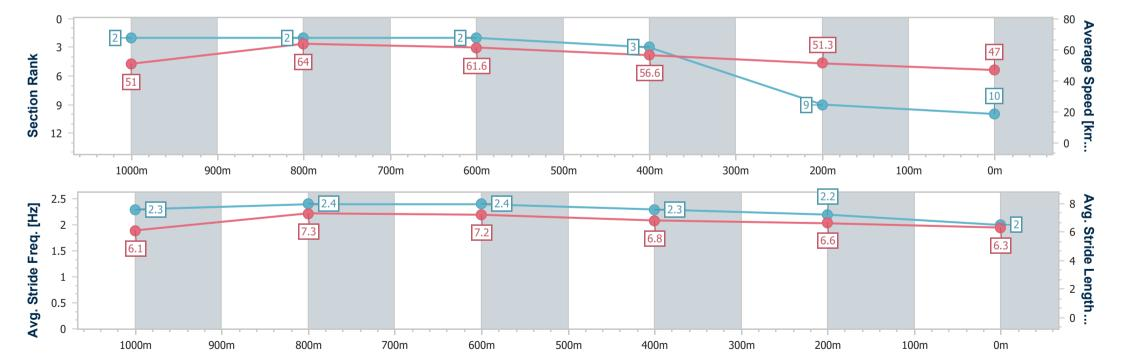
Race 5: RDO EQUIPMENT Maiden Plate - 1200m



11 May 2024 - 19:30

Track Rating: Soft 6, Weather: Fine, Rail Position: +4m Entire

Section	Overall	1000m	800m	600m	400m	200m
Section Times	1:19.56 [10] (0:14.17)	1:05.39 [2] (0:11.37)	0:54.02 [2] (0:11.80)	0:42.22 [2] (0:12.83)	0:29.39 [3] (0:14.06)	0:15.33 [9] (0:15.33)
Average Speed [km/h]	51.0	64.0	61.6	56.6	51.3	47.0
Top Speed [km/h]	66.8	67.3	63.2	61.5	53.5	47.7
Avg. Dist. to Rail [m]	4.0	3.0	3.7	2.0	1.0	2.8
Avg. Stride Freq. [Hz]	2.3	2.4	2.4	2.3	2.2	2.0
Avg. Stride Length [m]	6.1	7.3	7.2	6.8	6.6	6.3



Report Created: Sat 11 May 2024 19:53 GMT+10

[] Ranking at each section and finish

-:--- No data available at this section





Race 6: SELECTED SEEDS QTIS Three-Year-Old Maiden Plate - 1100m

11 May 2024 - 20:00



Track Rating: Soft 6, Weather: Fine, Rail Position: +4m Entire

Section Field						Overall 1:09.00 (0:08.99)	1000m 1:00.01 (0:11.19)	800m 0:48.82 (0:11.47)	600m 0:37.35 (0:11.90)	400m 0:25.45 (0:12.52)	200m 0:12.93 (0:12.93)		Last 600m 0:37.35	
Rank	TAB	Horse/Jockey	Barrier	Top Speed [km/h]	Fastest Section							Margin		Distance Travelled [m]
1	8	CAILIN ALAINN	1	65.7	0:09.07	1:09.00 [1]	0:59.93 [4]	0:48.82 [1]	0:37.35 [1]	0:25.45 [1]	0:12.93 [1]	1:09.00	0:37.35	
		Emily Lang		1000m	Overall	(0:09.07)	(0:11.11)	(0:11.47)	(0:11.90)	(0:12.52)	(0:12.93)			
2	10	SILVERADO MISS	2	66.7	0:09.31	1:09.70 [2]	1:00.39 [6]	0:49.35 [4]	0:37.72 [3]	0:25.31 [2]	0:12.92 [2]	4L	0:37.72	+5
		Luke Tarrant		1000m	Overall	(0:09.31)	(0:11.04)	(0:11.63)	(0:12.41)	(0:12.39)	(0:12.92)			
3	3	DRANG A TANG	8	65.4	0:08.99	1:10.15 [3]	1:01.16 [1]	0:49.73 [5]	0:37.72 [7]	0:25.25 [7]	0:12.99 [3]	6.5L	0:37.72	+14
		Anthony Allen		1000m	Overall	(0:08.99)	(0:11.43)	(0:12.01)	(0:12.47)	(0:12.26)	(0:12.99)			
4	5	IT IS WHAT IT IS	10	65.3	0:09.45	1:10.51 [4]	1:01.06 [7]	0:49.70 [7]	0:38.15 [6]	0:25.96 [4]	0:13.35 [4]	8.5L	0:38.15	+0
		Kenji Yoshida		1000m	Overall	(0:09.45)	(0:11.36)	(0:11.55)	(0:12.19)	(0:12.61)	(0:13.35)			
5	6	MR HANKY PANKY	6	65.1	0:09.00	1:11.57 [5]	1:02.57 [2]	0:51.22 [3]	0:39.43 [4]	0:26.79 [6]	0:13.84 [5]	14.5L	0:39.43	+7
		Alisha Donald		1000m	Overall	(0:09.00)	(0:11.35)	(0:11.79)	(0:12.64)	(0:12.95)	(0:13.84)			
6	9	COOL STORY	3	66.3	0:09.28	1:11.77 [6]	1:02.49 [5]	0:51.23 [6]	0:39.59 [5]	0:27.15 [5]	0:13.94 [6]	15.5L	0:39.59	+5
		Madeleine Wishart		1000m	Overall	(0:09.28)	(0:11.26)	(0:11.64)	(0:12.44)	(0:13.21)	(0:13.94)			
7	1	ALMOST EVEN	4	66.3	0:09.01	1:13.57 [7]	1:04.56 [3]	0:53.37 [2]	0:41.83 [2]	0:29.06 [3]	0:15.33 [7]	26L	0:41.83	+6
		Jake Molloy	_	1000m	Overall	(0:09.01)	(0:11.19)	(0:11.54)	(0:12.77)	(0:13.73)	(0:15.33)			

Scratched: Yonaka (#7), Aurelian Blanc (#2), Factnot Fiction (#4), Touchofclass (#11)

Report Created: Sat 11 May 2024 20:25 GMT+10

Ranking at each section and finish No data available at this section

NA No data available

[]

(Note: Timing is based on position data)

SCN Saddle cloth number

DNF Did not finish
DNT Did not track





Horse/Jockey Name Cailin Alainn Final Rank 1 Fastest Section Time (Section) Top Speed [km/h] (Section) 65.7 (1000m) Race State Finished



Toowoomba QLD Professional

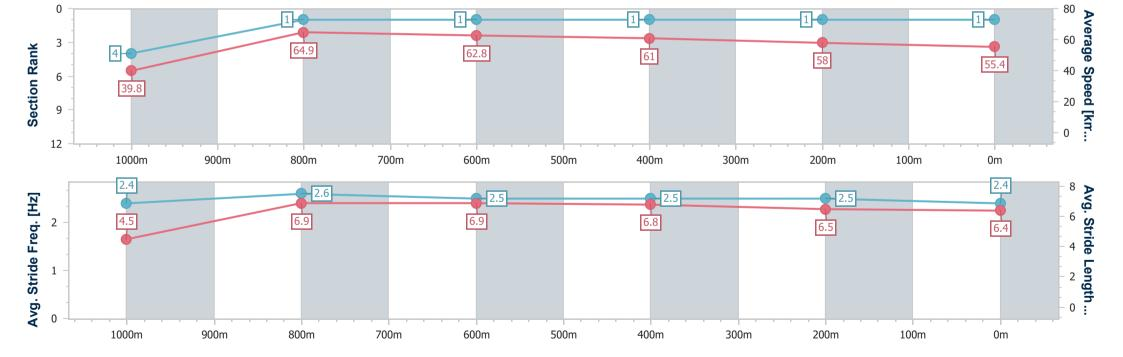
Race 6: SELECTED SEEDS QTIS Three-Year-Old Maiden Plate - 1100m



11 May 2024 - 20:00

Track Rating: Soft 6, Weather: Fine, Rail Position: +4m Entire

Section	Overall	1000m	800m	600m	400m	200m
Section Times	1:09.00 [1] (0:09.07)	0:59.93 [4] (0:11.11)	0:48.82 [1] (0:11.47)	0:37.35 [1] (0:11.90)	0:25.45 [1] (0:12.52)	0:12.93 [1] (0:12.93)
Average Speed [km/h]	39.8	64.9	62.8	61.0	58.0	55.4
Top Speed [km/h]	63.7	65.7	65.3	62.1	60.3	57.8
Avg. Dist. to Rail [m]	2.9	0.5	1.0	1.4	1.6	0.8
Avg. Stride Freq. [Hz]	2.4	2.6	2.5	2.5	2.5	2.4
Avg. Stride Length [m]	4.5	6.9	6.9	6.8	6.5	6.4



Report Created: Sat 11 May 2024 20:25 GMT+10

[] Ranking at each section and finish

-:--- No data available at this section





Horse/Jockey Name Silverado Miss Final Rank 2 Fastest Section Time (Section) Top Speed [km/h] (Section) 66.7 (1000m) Race State Finished



Toowoomba QLD Professional

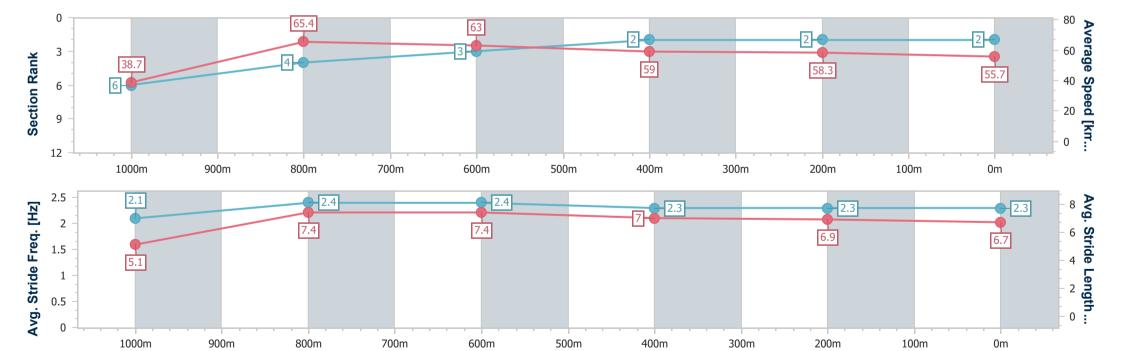
Race 6: SELECTED SEEDS QTIS Three-Year-Old Maiden Plate - 1100m



11 May 2024 - 20:00

Track Rating: Soft 6, Weather: Fine, Rail Position: +4m Entire

Section	Overall	1000m	800m	600m	400m	200m
Section Times	1:09.70 [2] (0:09.31)	1:00.39 [6] (0:11.04)	0:49.35 [4] (0:11.63)	0:37.72 [3] (0:12.41)	0:25.31 [2] (0:12.39)	0:12.92 [2] (0:12.92)
Average Speed [km/h]	38.7	65.4	63.0	59.0	58.3	55.7
Top Speed [km/h]	65.0	66.7	65.4	62.0	59.6	57.7
Avg. Dist. to Rail [m]	3.6	1.2	4.7	3.5	0.7	1.1
Avg. Stride Freq. [Hz]	2.1	2.4	2.4	2.3	2.3	2.3
Avg. Stride Length [m]	5.1	7.4	7.4	7.0	6.9	6.7



Report Created: Sat 11 May 2024 20:25 GMT+10

[] Ranking at each section and finish

-:--- No data available at this section





Horse/Jockey Name	Drang A Tang
Final Rank	3
Fastest Section Time (Section)	0:08.99 (Overall)
Top Speed [km/h] (Section)	65.4 (1000m)
Race State	Finished



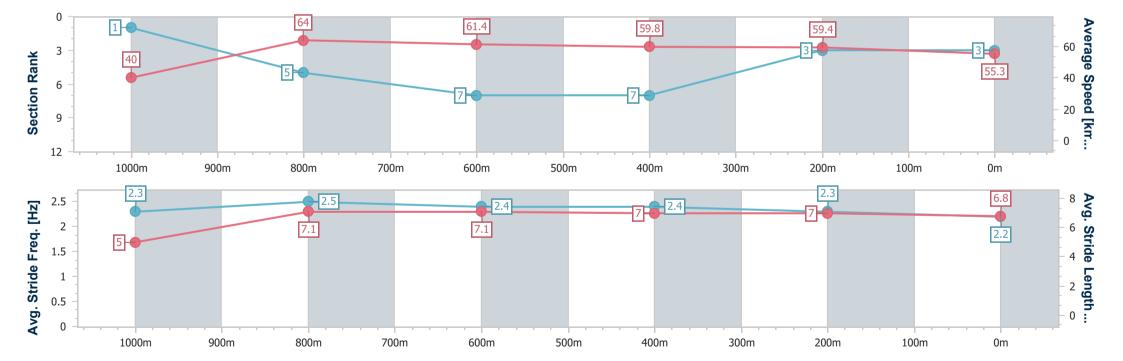
Race 6: SELECTED SEEDS QTIS Three-Year-Old Maiden Plate - 1100m



11 May 2024 - 20:00

Track Rating: Soft 6, Weather: Fine, Rail Position: +4m Entire

Section	Overall	1000m	800m	600m	400m	200m
Section Times	1:10.15 [3] (0:08.99)	1:01.16 [1] (0:11.43)	0:49.73 [5] (0:12.01)	0:37.72 [7] (0:12.47)	0:25.25 [7] (0:12.26)	0:12.99 [3] (0:12.99)
Average Speed [km/h]	40.0	64.0	61.4	59.8	59.4	55.3
Top Speed [km/h]	63.2	65.4	62.6	61.2	60.5	57.7
Avg. Dist. to Rail [m]	7.0	4.8	7.0	6.8	2.9	2.1
Avg. Stride Freq. [Hz]	2.3	2.5	2.4	2.4	2.3	2.2
Avg. Stride Length [m]	5.0	7.1	7.1	7.0	7.0	6.8



Report Created: Sat 11 May 2024 20:25 GMT+10

[] Ranking at each section and finish

-:--- No data available at this section





Horse/Jockey Name It Is What It Is Final Rank 4 Fastest Section Time (Section) Top Speed [km/h] (Section) Race State It Is What It Is 65.3 (1000m) Finished



Toowoomba QLD Professional

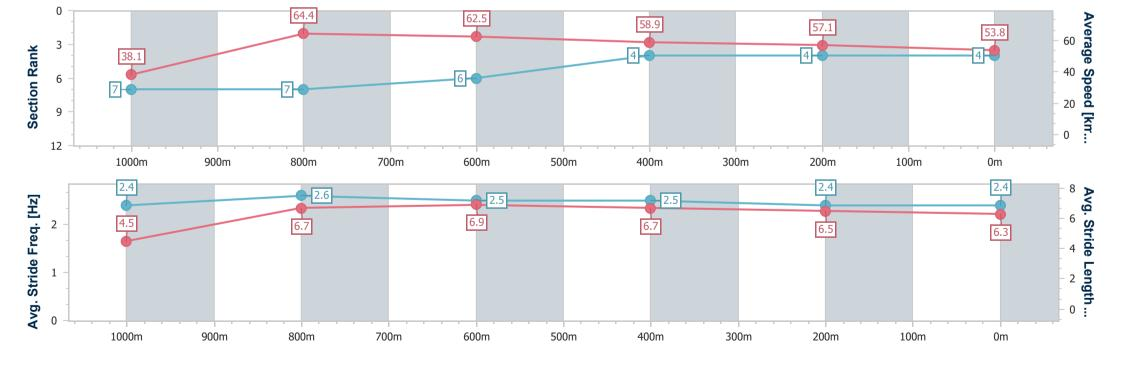
Race 6: SELECTED SEEDS QTIS Three-Year-Old Maiden Plate - 1100m



11 May 2024 - 20:00

Track Rating: Soft 6, Weather: Fine, Rail Position: +4m Entire

Section	Overall	1000m	800m	600m	400m	200m
Section Times	1:10.51 [4] (0:09.45)	1:01.06 [7] (0:11.36)	0:49.70 [7] (0:11.55)	0:38.15 [6] (0:12.19)	0:25.96 [4] (0:12.61)	0:13.35 [4] (0:13.35)
Average Speed [km/h]	38.1	64.4	62.5	58.9	57.1	53.8
Top Speed [km/h]	64.0	65.3	63.9	62.8	58.7	56.3
Avg. Dist. to Rail [m]	10.1	4.3	0.5	0.3	0.6	0.6
Avg. Stride Freq. [Hz]	2.4	2.6	2.5	2.5	2.4	2.4
Avg. Stride Length [m]	4.5	6.7	6.9	6.7	6.5	6.3



Report Created: Sat 11 May 2024 20:25 GMT+10

[] Ranking at each section and finish

-:--- No data available at this section





Horse/Jockey Name Mr Hanky Panky Final Rank 5 Fastest Section Time (Section) 0:09.00 (Overall) Top Speed [km/h] (Section) 65.1 (1000m) Race State Finished



Toowoomba QLD Professional

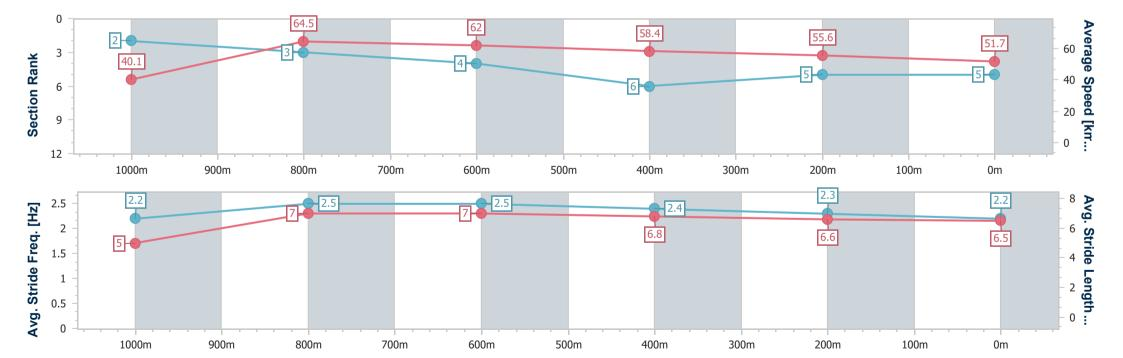
Race 6: SELECTED SEEDS QTIS Three-Year-Old Maiden Plate - 1100m



11 May 2024 - 20:00

Track Rating: Soft 6, Weather: Fine, Rail Position: +4m Entire

Section	Overall	1000m	800m	600m	400m	200m
Section Times	1:11.57 [5] (0:09.00)	1:02.57 [2] (0:11.35)	0:51.22 [3] (0:11.79)	0:39.43 [4] (0:12.64)	0:26.79 [6] (0:12.95)	0:13.84 [5] (0:13.84)
Average Speed [km/h]	40.1	64.5	62.0	58.4	55.6	51.7
Top Speed [km/h]	62.6	65.1	64.8	60.4	56.8	54.4
Avg. Dist. to Rail [m]	6.1	4.5	5.0	4.1	1.4	0.7
Avg. Stride Freq. [Hz]	2.2	2.5	2.5	2.4	2.3	2.2
Avg. Stride Length [m]	5.0	7.0	7.0	6.8	6.6	6.5



Report Created: Sat 11 May 2024 20:25 GMT+10

[] Ranking at each section and finish

-:--- No data available at this section

NA No data available



Page 6/8



Horse/Jockey Name Cool Story Final Rank 6 Fastest Section Time (Section) 0:09.28 (Overall) Top Speed [km/h] (Section) 66.3 (1000m) Race State Finished



Toowoomba QLD Professional

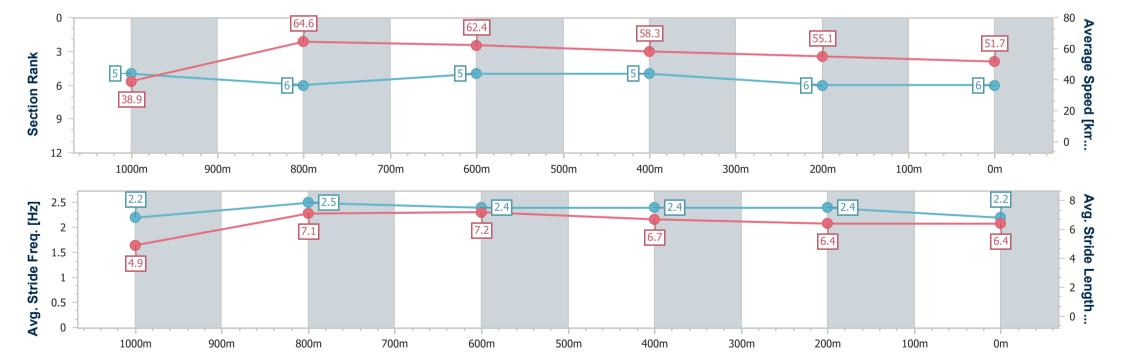
Race 6: SELECTED SEEDS QTIS Three-Year-Old Maiden Plate - 1100m



11 May 2024 - 20:00

Track Rating: Soft 6, Weather: Fine, Rail Position: +4m Entire

Section	Overall	1000m	800m	600m	400m	200m
Section Times	1:11.77 [6] (0:09.28)	1:02.49 [5] (0:11.26)	0:51.23 [6] (0:11.64)	0:39.59 [5] (0:12.44)	0:27.15 [5] (0:13.21)	0:13.94 [6] (0:13.94)
Average Speed [km/h]	38.9	64.6	62.4	58.3	55.1	51.7
Top Speed [km/h]	62.9	66.3	64.6	61.4	57.1	53.8
Avg. Dist. to Rail [m]	5.8	3.4	1.9	1.9	2.8	2.7
Avg. Stride Freq. [Hz]	2.2	2.5	2.4	2.4	2.4	2.2
Avg. Stride Length [m]	4.9	7.1	7.2	6.7	6.4	6.4



Report Created: Sat 11 May 2024 20:25 GMT+10

[] Ranking at each section and finish

-:--- No data available at this section





Horse/Jockey Name	Almost Even
Final Rank	7
Fastest Section Time (Section)	0:09.01 (Overall)
Top Speed [km/h] (Section)	66.3 (1000m)
Race State	Finished



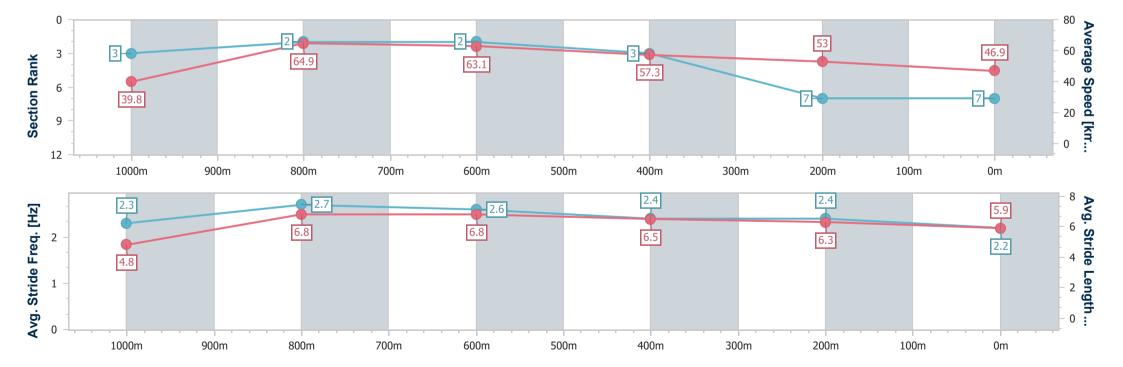
Race 6: SELECTED SEEDS QTIS Three-Year-Old Maiden Plate - 1100m



11 May 2024 - 20:00

Track Rating: Soft 6, Weather: Fine, Rail Position: +4m Entire

Section	Overall	1000m	800m	600m	400m	200m				
Section Times	1:13.57 [7] (0:09.01)	1:04.56 [3] (0:11.19)	0:53.37 [2] (0:11.54)	0:41.83 [2] (0:12.77)	0:29.06 [3] (0:13.73)	0:15.33 [7] (0:15.33)				
Average Speed [km/h]	39.8	64.9	63.1	57.3	53.0	46.9				
Top Speed [km/h]	64.0	66.3	64.4	61.7	55.3	49.6				
Avg. Dist. to Rail [m]	4.9	2.7	3.3	3.1	3.2	2.3				
Avg. Stride Freq. [Hz]	2.3	2.7	2.6	2.4	2.4	2.2				
Avg. Stride Length [m]	4.8	6.8	6.8	6.5	6.3	5.9				



Report Created: Sat 11 May 2024 20:25 GMT+10

[] Ranking at each section and finish

-:--- No data available at this section





Race 7: TAYLOR BUILDING GROUP BENCHMARK 75 Handicap - 1050m

11 May 2024 - 20:32



Track Rating: Soft 7, Weather: Fine , Rail Position: +4m Entire

Section Field		3				Overall 1:04.87 (0:05.34)	1000m 0:59.53 (0:11.40)	800m 0:48.13 (0:11.07)	600m 0:37.06 (0:11.97)	400m 0:25.09 (0:12.31)	200m 0:12.78 (0:12.78)		Last 600m 0:37.06	
Rank	TAB	B Horse/Jockey	Barrier	Top Speed [km/h]	Fastest Section							Margin		Distance Travelled [m]
1	5	MAGIC IN ME	1	66.8	0:05.44	1:04.87 [1]	0:59.43 [3]	0:48.12 [2]	0:36.69 [3]	0:24.65 [3]	0:12.48 [3]	1:04.87	0:36.69	
		Nozi Tomizawa		1000m	Overall	(0:05.44)	(0:11.31)	(0:11.43)	(0:12.04)	(0:12.17)	(0:12.48)			
2	4	REDZOUST	7	66.1	0:06.00	1:04.89 [2]	0:58.89 [8]	0:47.66 [8]	0:36.42 [7]	0:24.47 [7]	0:12.38 [4]	0.1L	0:36.42	+0
		Nathan Fazackerley		1000m	Overall	(0:06.00)	(0:11.23)	(0:11.24)	(0:11.95)	(0:12.09)	(0:12.38)			
3	2	COAT OF ARMS	2	67.9	0:05.97	1:04.91 [3]	0:58.94 [7]	0:48.10 [3]	0:37.10 [1]	0:25.13 [1]	0:12.82 [1]	0.2L	0:37.10	-8
		Alisha Donald		1000m	Overall	(0:05.97)	(0:10.84)	(0:11.00)	(0:11.97)	(0:12.31)	(0:12.82)			
4	6	INCOMPARABLE	5	65.7	0:05.58	1:05.22 [4]	0:59.64 [4]	0:48.19 [6]	0:36.87 [6]	0:24.85 [6]	0:12.59 [6]	2L	0:36.87	+0
		Jake Molloy		1000m	Overall	(0:05.58)	(0:11.45)	(0:11.32)	(0:12.02)	(0:12.26)	(0:12.59)			
5	8	HUSSON'S REVENGE	4	66.9	0:05.34	1:05.40 [5]	1:00.06 [1]	0:48.66 [1]	0:37.37 [2]	0:25.48 [2]	0:13.18 [2]	3L	0:37.37	+1
		Emily Lang		800m	Overall	(0:05.34)	(0:11.40)	(0:11.29)	(0:11.89)	(0:12.30)	(0:13.18)			
6	7	ENABLER	8	65.3	0:05.36	1:05.45 [6]	1:00.09 [2]	0:48.40 [7]	0:36.96 [8]	0:24.95 [8]	0:12.91 [5]	3.2L	0:36.96	+11
		Anthony Allen		1000m	Overall	(0:05.36)	(0:11.69)	(0:11.44)	(0:12.01)	(0:12.04)	(0:12.91)			
7	1	BUGALUGS	3	67.9	0:05.80	1:06.18 [7]	1:00.38 [6]	0:49.19 [5]	0:37.94 [5]	0:25.92 [4]	0:13.43 [7]	7.5L	0:37.94	+1
		Dan McGillivray		1000m	Overall	(0:05.80)	(0:11.19)	(0:11.25)	(0:12.02)	(0:12.49)	(0:13.43)			
8	3	MAGNETIC	6	67.1	0:05.62	1:07.70 [8]	1:02.08 [5]	0:50.78 [4]	0:39.48 [4]	0:27.36 [5]	0:14.62 [8]	16.3L	0:39.48	+5
		Casey Waddell		1000m	Overall	(0:05.62)	(0:11.30)	(0:11.30)	(0:12.12)	(0:12.74)	(0:14.62)			

Report Created: Sat 11 May 2024 20:54 GMT+10

Ranking at each section and finish No data available at this section

No data available NA

[]

SCN Saddle cloth number DNF Did not finish DNT

Did not track

(Note: Timing is based on position data)





Horse/Jockey Name	Magic In Me
Final Rank	1
Fastest Section Time (Section)	0:05.44 (Overall)
Top Speed [km/h] (Section)	66.8 (1000m)
Race State	Finished



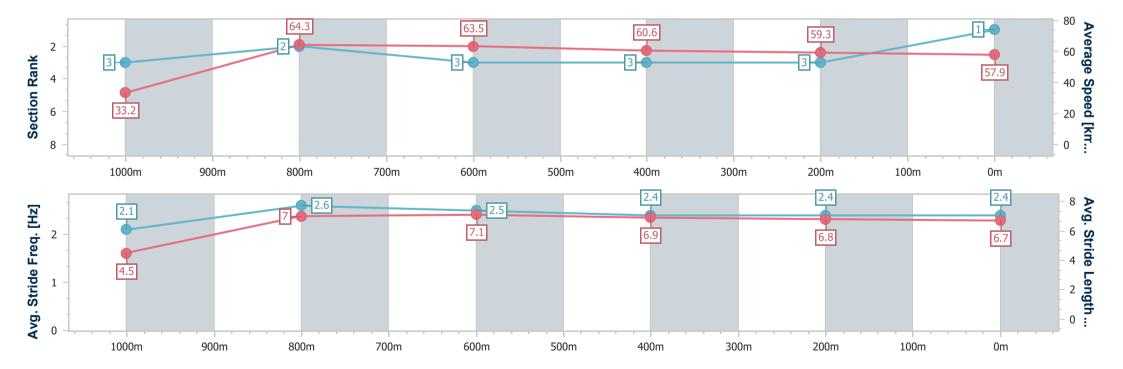
Race 7: TAYLOR BUILDING GROUP BENCHMARK 75 Handicap - 1050m



11 May 2024 - 20:32

Track Rating: Soft 7, Weather: Fine , Rail Position: +4m Entire

Section	Overall	1000m	800m	600m	400m	200m
Section Times	1:04.87 [1]	0:59.43 [3]	0:48.12 [2]	0:36.69 [3]	0:24.65 [3]	0:12.48 [3]
	(0:05.44)	(0:11.31)	(0:11.43)	(0:12.04)	(0:12.17)	(0:12.48)
Average Speed [km/h]	33.2	64.3	63.5	60.6	59.3	57.9
Top Speed [km/h]	56.6	66.8	66.5	62.7	60.8	59.5
Avg. Dist. to Rail [m]	2.3	2.0	3.5	2.6	1.2	2.5
Avg. Stride Freq. [Hz]	2.1	2.6	2.5	2.4	2.4	2.4
Avg. Stride Length [m]	4.5	7.0	7.1	6.9	6.8	6.7



Report Created: Sat 11 May 2024 20:54 GMT+10

[] Ranking at each section and finish

:--.-- No data available at this section





Horse/Jockey Name	Redzoust
Final Rank	2
Fastest Section Time (Section)	0:06.00 (Overall)
Top Speed [km/h] (Section)	66.1 (1000m)
Race State	Finished



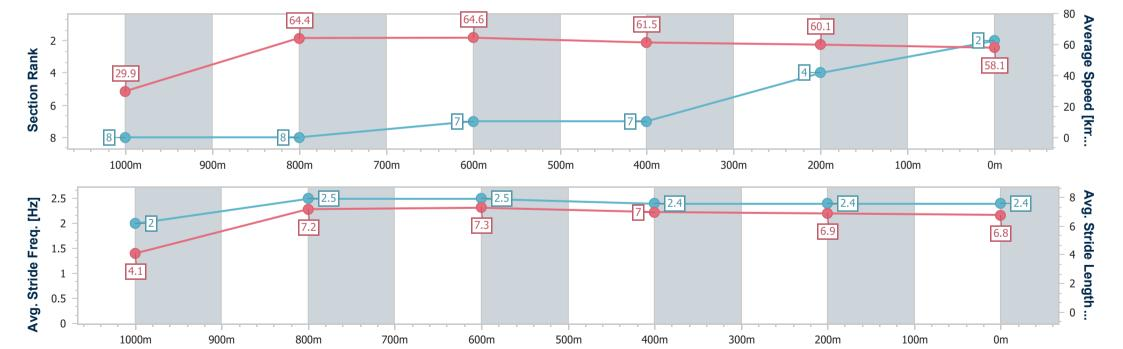
Race 7: TAYLOR BUILDING GROUP BENCHMARK 75 Handicap - 1050m



11 May 2024 - 20:32

Track Rating: Soft 7, Weather: Fine , Rail Position: +4m Entire

Section	Overall	1000m	800m	600m	400m	200m
Section Times	1:04.89 [2] (0:06.00)	0:58.89 [8] (0:11.23)	0:47.66 [8] (0:11.24)	0:36.42 [7] (0:11.95)	0:24.47 [7] (0:12.09)	0:12.38 [4] (0:12.38)
Average Speed [km/h]	29.9	64.4	64.6	61.5	60.1	58.1
Top Speed [km/h]	59.0	66.1	65.6	63.6	61.7	59.7
Avg. Dist. to Rail [m]	4.8	1.4	3.4	3.7	2.9	5.4
Avg. Stride Freq. [Hz]	2.0	2.5	2.5	2.4	2.4	2.4
Avg. Stride Length [m]	4.1	7.2	7.3	7.0	6.9	6.8



Report Created: Sat 11 May 2024 20:54 GMT+10

[] Ranking at each section and finish

-:--- No data available at this section

NA No data available



Page 3/9



Horse/Jockey Name Coat Of Arms Final Rank 3 Fastest Section Time (Section) 0:05.97 (Overall) Top Speed [km/h] (Section) 67.9 (1000m) Race State Finished



Toowoomba QLD Professional

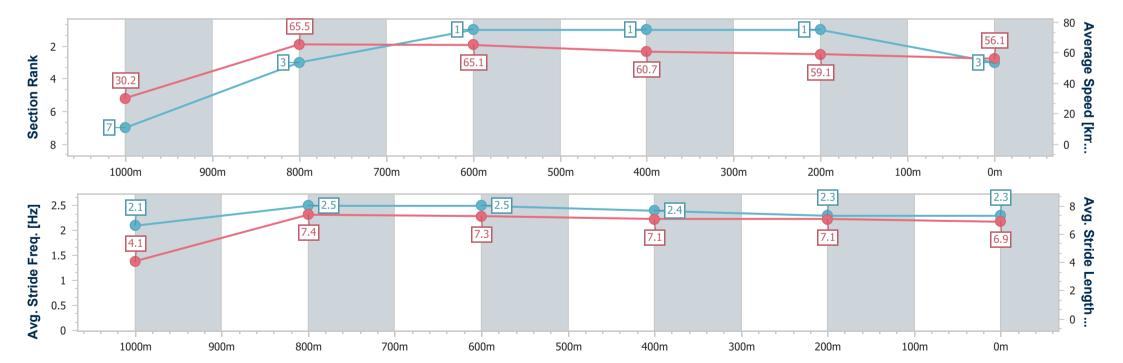
Race 7: TAYLOR BUILDING GROUP BENCHMARK 75 Handicap - 1050m



11 May 2024 - 20:32

Track Rating: Soft 7, Weather: Fine , Rail Position: +4m Entire

Section	Overall	1000m	800m	600m	400m	200m
Section Times	1:04.91 [3] (0:05.97)	0:58.94 [7] (0:10.84)	0:48.10 [3] (0:11.00)	0:37.10 [1] (0:11.97)	0:25.13 [1] (0:12.31)	0:12.82 [1] (0:12.82)
Average Speed [km/h]	30.2	65.5	65.1	60.7	59.1	56.1
Top Speed [km/h]	58.6	67.9	66.9	62.4	60.6	57.2
Avg. Dist. to Rail [m]	3.9	4.5	1.5	1.9	3.2	1.2
Avg. Stride Freq. [Hz]	2.1	2.5	2.5	2.4	2.3	2.3
Avg. Stride Length [m]	4.1	7.4	7.3	7.1	7.1	6.9



Report Created: Sat 11 May 2024 20:54 GMT+10

[] Ranking at each section and finish

-:--- No data available at this section





Horse/Jockey Name	Incomparable
Final Rank	4
Fastest Section Time (Section)	0:05.58 (Overall)
Top Speed [km/h] (Section)	65.7 (1000m)
Race State	Finished



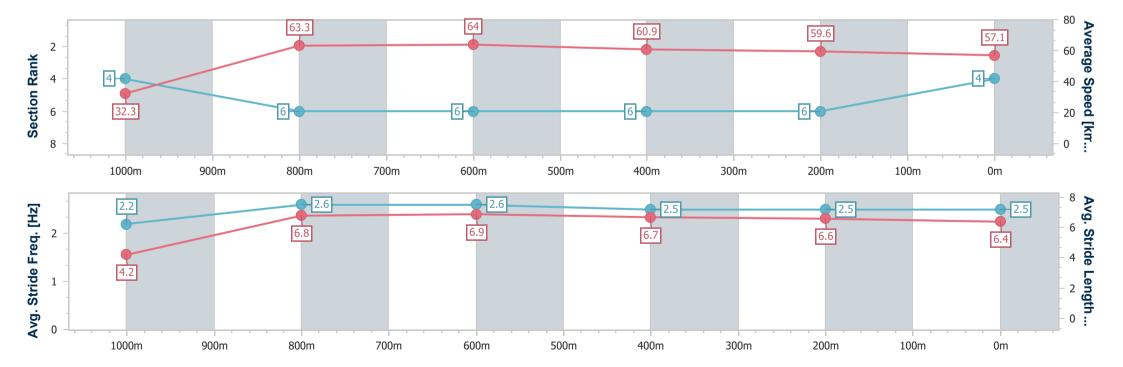
Race 7: TAYLOR BUILDING GROUP BENCHMARK 75 Handicap - 1050m



11 May 2024 - 20:32

Track Rating: Soft 7, Weather: Fine , Rail Position: +4m Entire

Section	Overall	1000m	800m	600m	400m	200m			
Section Times	1:05.22 [4] (0:05.58)	0:59.64 [4] (0:11.45)	0:48.19 [6] (0:11.32)	0:36.87 [6] (0:12.02)	0:24.85 [6] (0:12.26)	0:12.59 [6] (0:12.59)			
Average Speed [km/h]	32.3	63.3	64.0	60.9	59.6	57.1			
Top Speed [km/h]	53.5	65.7	65.2	63.0	60.5	58.3			
Avg. Dist. to Rail [m]	2.6	1.3	2.7	3.2	3.8	5.7			
Avg. Stride Freq. [Hz]	2.2	2.6	2.6	2.5	2.5	2.5			
Avg. Stride Length [m]	4.2	6.8	6.9	6.7	6.6	6.4			



Report Created: Sat 11 May 2024 20:54 GMT+10

[] Ranking at each section and finish

-:--- No data available at this section

NA No data available



Page 5/9



Horse/Jockey Name	Husson's Revenge
Final Rank	5
Fastest Section Time (Section)	0:05.34 (Overall)
Top Speed [km/h] (Section)	66.9 (800m)
Race State	Finished



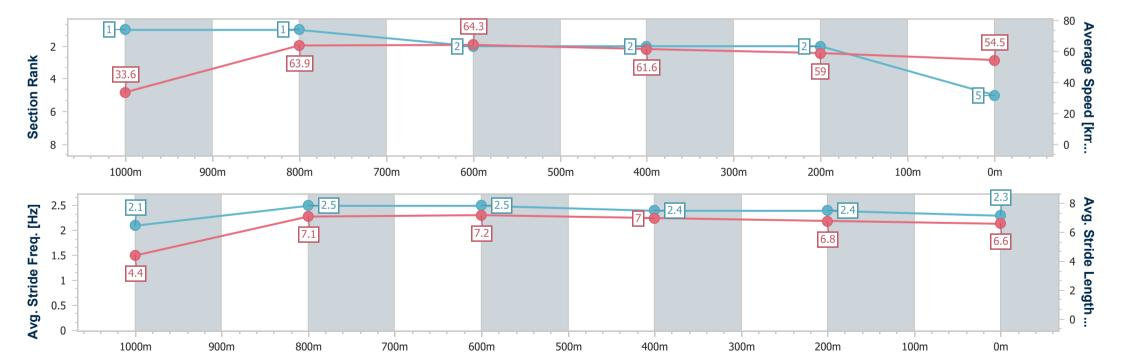
Race 7: TAYLOR BUILDING GROUP BENCHMARK 75 Handicap - 1050m



11 May 2024 - 20:32

Track Rating: Soft 7, Weather: Fine , Rail Position: +4m Entire

Section	Overall	1000m	800m	600m	400m	200m
Section Times	1:05.40 [5] (0:05.34)	1:00.06 [1] (0:11.40)	0:48.66 [1] (0:11.29)	0:37.37 [2] (0:11.89)	0:25.48 [2] (0:12.30)	0:13.18 [2] (0:13.18)
Average Speed [km/h]	33.6	63.9	64.3	61.6	59.0	54.5
Top Speed [km/h]	57.3	66.9	66.9	63.1	60.6	57.7
Avg. Dist. to Rail [m]	1.2	2.3	4.1	3.0	2.7	4.0
Avg. Stride Freq. [Hz]	2.1	2.5	2.5	2.4	2.4	2.3
Avg. Stride Length [m]	4.4	7.1	7.2	7.0	6.8	6.6



Report Created: Sat 11 May 2024 20:54 GMT+10

[] Ranking at each section and finish

-:---- No data available at this section





Horse/Jockey Name Enabler Final Rank 6 Fastest Section Time (Section) 0:05.36 (Overall) Top Speed [km/h] (Section) 65.3 (1000m) Race State Finished



Toowoomba QLD Professional

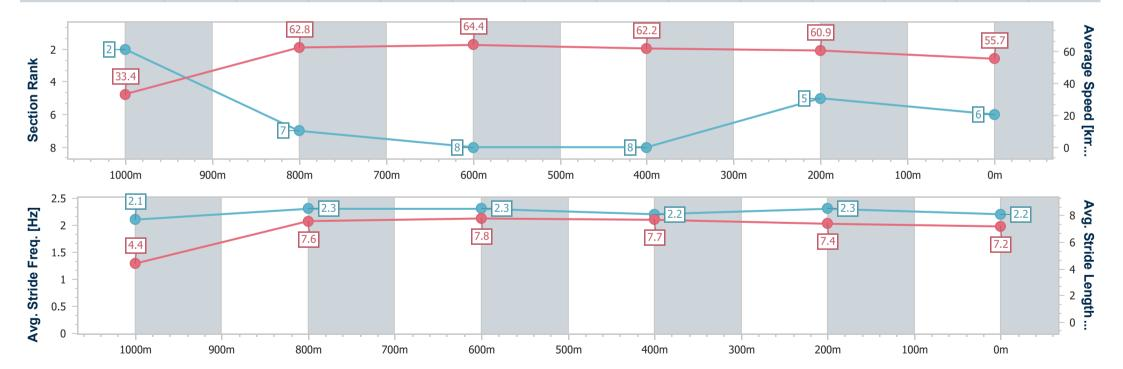
Race 7: TAYLOR BUILDING GROUP BENCHMARK 75 Handicap - 1050m



11 May 2024 - 20:32

Track Rating: Soft 7, Weather: Fine , Rail Position: +4m Entire

Section	Overall	1000m	800m	600m	400m	200m
Section Times	1:05.45 [6] (0:05.36)	1:00.09 [2] (0:11.69)	0:48.40 [7] (0:11.44)	0:36.96 [8] (0:12.01)	0:24.95 [8] (0:12.04)	0:12.91 [5] (0:12.91)
Average Speed [km/h]	33.4	62.8	64.4	62.2	60.9	55.7
Top Speed [km/h]	57.3	65.3	65.1	64.0	62.9	59.6
Avg. Dist. to Rail [m]	7.0	6.1	7.4	6.7	5.0	5.6
Avg. Stride Freq. [Hz]	2.1	2.3	2.3	2.2	2.3	2.2
Avg. Stride Length [m]	4.4	7.6	7.8	7.7	7.4	7.2



Report Created: Sat 11 May 2024 20:54 GMT+10

[] Ranking at each section and finish

-:--- No data available at this section

NA No data available



Page 7/9



Horse/Jockey Name	Bugalugs
Final Rank	7
Fastest Section Time (Section)	0:05.80 (Overall)
Top Speed [km/h] (Section)	67.9 (1000m)
Race State	Finished



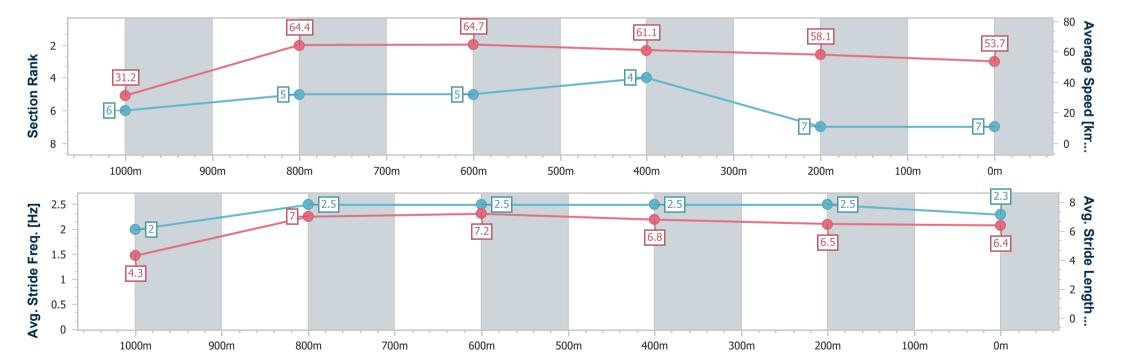
Race 7: TAYLOR BUILDING GROUP BENCHMARK 75 Handicap - 1050m



11 May 2024 - 20:32

Track Rating: Soft 7, Weather: Fine , Rail Position: +4m Entire

Section	Overall	1000m	800m	600m	400m	200m				
Section Times	1:06.18 [7] (0:05.80)	1:00.38 [6] (0:11.19)	0:49.19 [5] (0:11.25)	0:37.94 [5] (0:12.02)	0:25.92 [4] (0:12.49)	0:13.43 [7] (0:13.43)				
Average Speed [km/h]	31.2	64.4	64.7	61.1	58.1	53.7				
Top Speed [km/h]	57.3	67.9	67.6	62.6	59.3	56.7				
Avg. Dist. to Rail [m]	3.7	1.7	2.5	3.7	3.3	2.1				
Avg. Stride Freq. [Hz]	2.0	2.5	2.5	2.5	2.5	2.3				
Avg. Stride Length [m]	4.3	7.0	7.2	6.8	6.5	6.4				



Report Created: Sat 11 May 2024 20:54 GMT+10

[] Ranking at each section and finish

-:--- No data available at this section

NA No data available



Page 8/9



Horse/Jockey Name Magnetic Final Rank 8 Fastest Section Time (Section) 0:05.62 (Overall) Top Speed [km/h] (Section) 67.1 (1000m) Race State Finished



Toowoomba QLD Professional

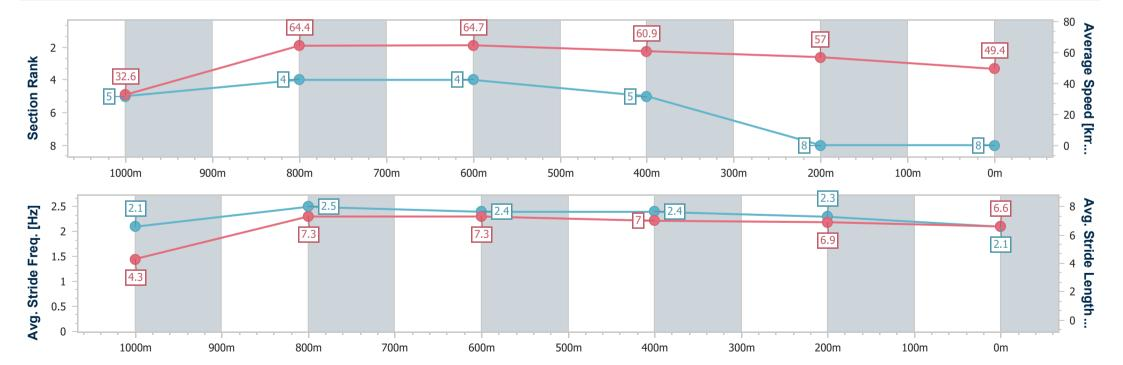
Race 7: TAYLOR BUILDING GROUP BENCHMARK 75 Handicap - 1050m



11 May 2024 - 20:32

Track Rating: Soft 7, Weather: Fine , Rail Position: +4m Entire

Section	Overall	1000m	800m	600m	400m	200m
Section Times	1:07.70 [8] (0:05.62)	1:02.08 [5] (0:11.30)	0:50.78 [4] (0:11.30)	0:39.48 [4] (0:12.12)	0:27.36 [5] (0:12.74)	0:14.62 [8] (0:14.62)
Average Speed [km/h]	32.6	64.4	64.7	60.9	57.0	49.4
Top Speed [km/h]	57.3	67.1	67.0	63.2	59.9	54.0
Avg. Dist. to Rail [m]	5.8	5.2	4.3	4.9	2.6	1.4
Avg. Stride Freq. [Hz]	2.1	2.5	2.4	2.4	2.3	2.1
Avg. Stride Length [m]	4.3	7.3	7.3	7.0	6.9	6.6



Report Created: Sat 11 May 2024 20:54 GMT+10

[] Ranking at each section and finish

-:--- No data available at this section

NA No data available



Page 9/9



Race 8: BARRIER REEF POOLS Maiden Handicap - 1890m

11 May 2024 - 21:05



Track Rating: Heavy 8, Weather: Fine , Rail Position: +4m Entire

Section Field		3				Overall 2:04.79 (0:22.97)	1600m 1:41.82 (0:11.63)	1400m 1:30.19 (0:11.93)	1200m 1:18.26 (0:12.06)	1000m 1:06.20 (0:12.52)	800m 0:53.68 (0:12.88)	600m 0:40.80 (0:13.49)	Last 600m 0:40.80	
Rank	TAB	Horse/Jockey	Barrier	Top Speed [km/h]	Fastest Section									Distance Travelled [m]
1	4	WHYTEEPEE	1	64.4	0:11.53	2:04.79 [1]	1:41.20 [4]	1:29.67 [4]	1:17.68 [5]	1:05.54 [6]	0:52.75 [5]	0:39.86 [5]	0:39.86	
		Karl Zechner		1600m	1600m	(0:23.59)	(0:11.53)	(0:11.99)	(0:12.14)	(0:12.79)	(0:12.89)	(0:13.01)		
2	9	PARIAH ON FIRE	4	63.2	0:11.63	2:04.90 [2]	1:41.93 [1]	1:30.30 [1]	1:18.37 [1]	1:06.31 [1]	0:53.79 [1]	0:40.91 [1]	0:40.91	-9
		Dan McGillivray		Overall	1600m	(0:22.97)	(0:11.63)	(0:11.93)	(0:12.06)	(0:12.52)	(0:12.88)	(0:13.49)		
3	1	BILPA MOREA	10	66.7	0:11.29	2:06.08 [3]	1:41.52 [9]	1:30.23 [10]	1:18.33 [10]	1:06.34 [9]	0:53.45 [9]	0:40.62 [7]	0:40.62	+9
		Madeleine Wishart		1600m	1600m	(0:24.56)	(0:11.29)	(0:11.90)	(0:11.99)	(0:12.89)	(0:12.83)	(0:12.94)		
4	10	A DEVIL'S CHANCE	2	64.1	0:11.47	2:06.79 [4]	1:43.33 [3]	1:31.86 [3]	1:19.96 [3]	1:07.77 [4]	0:54.96 [4]	0:41.93 [3]	0:41.93	-4
		Shania Willis		Overall	1600m	(0:23.46)	(0:11.47)	(0:11.90)	(0:12.19)	(0:12.81)	(0:13.03)	(0:13.61)		
5	8	CASSIE'S GIRL	9	64.9	0:11.30	2:06.80 [5]	1:42.43 [8]	1:31.13 [8]	1:19.32 [8]	1:07.06 [8]	0:54.33 [8]	0:41.52 [6]	0:41.52	-1
		Nathan Fazackerley		1600m	1600m	(0:24.37)	(0:11.30)	(0:11.81)	(0:12.26)	(0:12.73)	(0:12.81)	(0:13.62)		
6	5	LINDA'S MAGIC	3	64.9	0:11.29	2:07.20 [6]	1:43.23 [6]	1:31.94 [6]	1:20.24 [4]	1:08.32 [3]	0:55.53 [3]	0:42.28 [4]	0:42.28	+10
		Nozi Tomizawa		1600m	1600m	(0:23.97)	(0:11.29)	(0:11.70)	(0:11.92)	(0:12.79)	(0:13.25)	(0:13.91)		
7	7	STPETERSCATHEDRAL	7	66.0	0:11.23	2:07.38 [7]	1:42.80 [10]	1:31.57 [9]	1:19.73 [9]	1:07.50 [10]	0:54.68 [10]	0:41.88 [8]	0:41.88	-4
		Jake Molloy		1600m	1600m	(0:24.58)	(0:11.23)	(0:11.84)	(0:12.23)	(0:12.82)	(0:12.80)	(0:13.55)		
8	3	CONTRICK	6	64.4	0:11.48	2:08.77 [8]	1:45.38 [2]	1:33.90 [2]	1:21.96 [2]	1:09.97 [2]	0:57.26 [2]	0:44.20 [2]	0:44.20	+0
		Alisha Donald		1600m	1600m	(0:23.39)	(0:11.48)	(0:11.94)	(0:11.99)	(0:12.71)	(0:13.06)	(0:13.69)		
9	2	MIRACLE SEVEN	5	65.2	0:11.41	2:10.82 [9]	1:46.81 [7]	1:35.40 [7]	1:23.46 [7]	1:11.39 [7]	0:58.39 [7]	0:45.28 [9]	0:45.28	+10
		Casey Waddell		Overall	1600m	(0:24.01)	(0:11.41)	(0:11.94)	(0:12.07)	(0:13.00)	(0:13.11)	(0:14.23)		
10	6	NAVILLUS BUDDY	8	64.6	0:11.54	2:14.15 [10]	1:50.53 [5]	1:38.99 [5]	1:27.00 [6]	1:14.91 [5]	1:01.97 [6]	0:48.35 [10]	0:48.35	+7
		Girish Goomany		1600m	1600m	(0:23.62)	(0:11.54)	(0:11.99)	(0:12.09)	(0:12.94)	(0:13.62)	(0:14.60)		

Report Created: Sat 11 May 2024 21:23 GMT+10

No data available

[]

NA

Ranking at each section and finish

No data available at this section

SCN Saddle cloth number
DNF Did not finish
DNT Did not track

(Note: Timing is based on position data)



Page 1/12



Race 8: BARRIER REEF POOLS Maiden Handicap - 1890m

11 May 2024 - 21:05



Track Rating: Heavy 8, Weather: Fine , Rail Position: +4m Entire

Section	400m	200m	Last 600m
Field Times	0:27.31	0:13.66	0:40.80
	(0:13.65)	(0:13.66)	

						(0.13.03)	(0.13.00)			
Rank	TAB	B Horse/Jockey	Barrier	Top Speed [km/h]	Fastest Section			Margin		Distance Travelled [n
1	4	WHYTEEPEE	1	64.4	0:11.53	0:26.85 [2]	0:13.55 [2]	2:04.79	0:39.86	
		Karl Zechner		1600m	1600m	(0:13.30)	(0:13.55)			
2	9	PARIAH ON FIRE	4	63.2	0:11.63	0:27.42 [1]	0:13.77 [1]	0.5L	0:40.91	-9
		Dan McGillivray		Overall	1600m	(0:13.65)	(0:13.77)			
3	1	BILPA MOREA	10	66.7	0:11.29	0:27.68 [4]	0:14.11 [3]	7.3L	0:40.62	+9
		Madeleine Wishart		1600m	1600m	(0:13.57)	(0:14.11)			
4	10	A DEVIL'S CHANCE	2	64.1	0:11.47	0:28.32 [5]	0:14.21 [4]	11.3L	0:41.93	-4
		Shania Willis		Overall	1600m	(0:14.11)	(0:14.21)			
5	8	CASSIE'S GIRL	9	64.9	0:11.30	0:27.90 [7]	0:14.00 [5]	11.4L	0:41.52	-1
		Nathan Fazackerley		1600m	1600m	(0:13.90)	(0:14.00)			
6	5	LINDA'S MAGIC	3	64.9	0:11.29	0:28.37 [6]	0:14.11 [8]	13.7L	0:42.28	+10
		Nozi Tomizawa		1600m	1600m	(0:14.26)	(0:14.11)			
7	7	STPETERSCATHEDRAL	7	66.0	0:11.23	0:28.33 [8]	0:14.46 [7]	14.7L	0:41.88	-4
		Jake Molloy		1600m	1600m	(0:13.87)	(0:14.46)			
8	3	CONTRICK	6	64.4	0:11.48	0:30.51 [3]	0:15.93 [6]	22.7L	0:44.20	+0
		Alisha Donald		1600m	1600m	(0:14.58)	(0:15.93)			
9	2	MIRACLE SEVEN	5	65.2	0:11.41	0:31.05 [9]	0:15.88 [9]	34.7L	0:45.28	+10
		Casey Waddell		Overall	1600m	(0:15.17)	(0:15.88)			
10	6	NAVILLUS BUDDY	8	64.6	0:11.54	0:33.75 [10]	0:17.87 [10]	54.2L	0:48.35	+7
		Girish Goomany		1600m	1600m	(0:15.88)	(0:17.87)			

Report Created: Sat 11 May 2024 21:23 GMT+10

[] Ranking at each section and finish No data available at this section

No data available NA

SCN Saddle cloth number DNF Did not finish Did not track

(Note: Timing is based on position data)

DNT



Horse/Jockey Name Whyteepee Final Rank 1 Fastest Section Time (Section) 0:11.53 (1600m) Top Speed [km/h] (Section) 64.4 (1600m) Race State Finished



Toowoomba QLD Professional

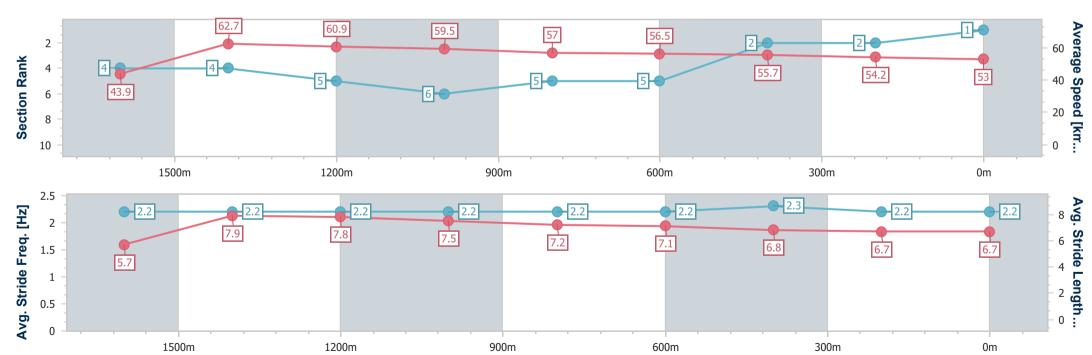
Race 8: BARRIER REEF POOLS Maiden Handicap - 1890m



11 May 2024 - 21:05

Track Rating: Heavy 8, Weather: Fine , Rail Position: +4m Entire

Section	Overall	1600m	1400m	1200m	1000m	800m	600m	400m	200m		
Section Times	2:04.79 [1] (0:23.59)	1:41.20 [4] (0:11.53)	1:29.67 [4] (0:11.99)	1:17.68 [5] (0:12.14)	1:05.54 [6] (0:12.79)	0:52.75 [5] (0:12.89)	0:39.86 [5] (0:13.01)	0:26.85 [2] (0:13.30)	0:13.55 [2] (0:13.55)		
Average Speed [km/h]	43.9	62.7	60.9	59.5	57.0	56.5	55.7	54.2	53.0		
Top Speed [km/h]	62.7	64.4	62.4	60.8	58.5	57.4	56.9	55.0	54.5		
Avg. Dist. to Rail [m]	4.9	1.3	3.1	3.3	3.1	3.0	1.5	0.5	0.4		
Avg. Stride Freq. [Hz]	2.2	2.2	2.2	2.2	2.2	2.2	2.3	2.2	2.2		
Avg. Stride Length [m]	5.7	7.9	7.8	7.5	7.2	7.1	6.8	6.7	6.7		



Report Created: Sat 11 May 2024 21:23 GMT+10

No data available at this section

[] Ranking at each section and finish

NA No data available

-0----





Horse/Jockey Name Pariah On Fire 2 **Final Rank Fastest Section Time (Section)** 0:11.63 (1600m) Top Speed [km/h] (Section) 63.2 (Overall) Race State Finished



Toowoomba QLD Professional

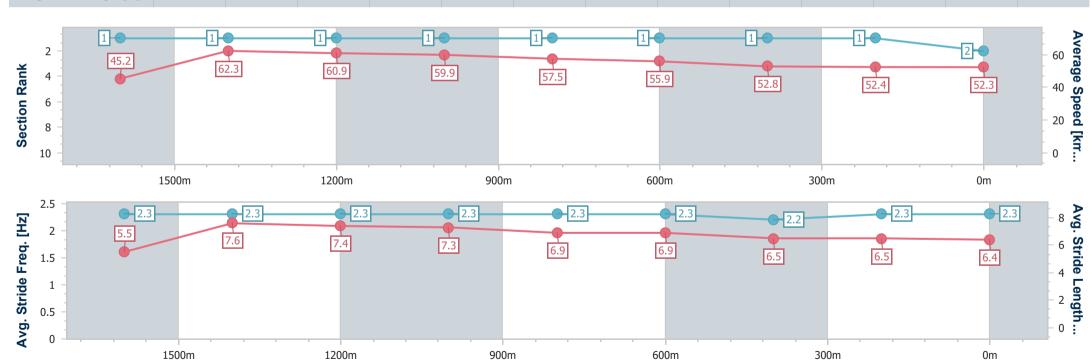
Race 8: BARRIER REEF POOLS Maiden Handicap - 1890m



11 May 2024 - 21:05

Track Rating: Heavy 8, Weather: Fine , Rail Position: +4m Entire

Section	Overall	1600m	1400m	1200m	1000m	800m	600m	400m	200m		
Section Times	2:04.90 [2] (0:22.97)	1:41.93 [1] (0:11.63)	1:30.30 [1] (0:11.93)	1:18.37 [1] (0:12.06)	1:06.31 [1] (0:12.52)	0:53.79 [1] (0:12.88)	0:40.91 [1] (0:13.49)	0:27.42 [1] (0:13.65)	0:13.77 [1] (0:13.77)		
Average Speed [km/h]	45.2	62.3	60.9	59.9	57.5	55.9	52.8	52.4	52.3		
Top Speed [km/h]	63.2	63.1	62.9	61.1	59.8	57.8	55.2	54.8	54.2		
Avg. Dist. to Rail [m]	4.5	1.9	2.1	0.4	0.8	0.5	2.5	1.4	0.6		
Avg. Stride Freq. [Hz]	2.3	2.3	2.3	2.3	2.3	2.3	2.2	2.3	2.3		
Avg. Stride Length [m]	5.5	7.6	7.4	7.3	6.9	6.9	6.5	6.5	6.4		



Report Created: Sat 11 May 2024 21:23 GMT+10

[] Ranking at each section and finish

No data available at this section -0----No data available





Horse/Jockey Name Final Rank Fastest Section Time (Section) Top Speed [km/h] (Section) Race State Bilpa Morea 3 0:11.29 (1600m) Finished



Toowoomba QLD Professional

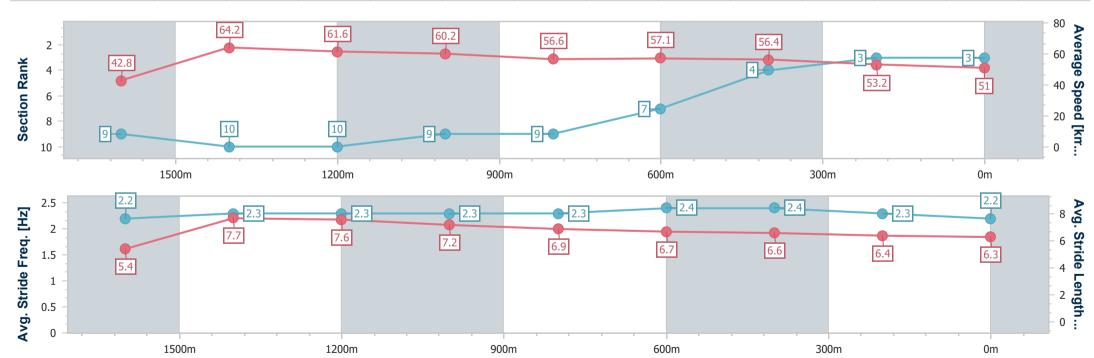
Race 8: BARRIER REEF POOLS Maiden Handicap - 1890m



11 May 2024 - 21:05

Track Rating: Heavy 8, Weather: Fine , Rail Position: +4m Entire

Section	Overall	1600m	1400m	1200m	1000m	800m	600m	400m	200m		
Section Times	2:06.08 [3] (0:24.56)	1:41.52 [9] (0:11.29)	1:30.23 [10] (0:11.90)	1:18.33 [10] (0:11.99)	1:06.34 [9] (0:12.89)	0:53.45 [9] (0:12.83)	0:40.62 [7] (0:12.94)	0:27.68 [4] (0:13.57)	0:14.11 [3] (0:14.11)		
Average Speed [km/h]	42.8	64.2	61.6	60.2	56.6	57.1	56.4	53.2	51.0		
Top Speed [km/h]	61.9	66.7	63.4	62.0	57.9	58.3	59.4	54.8	52.8		
Avg. Dist. to Rail [m]	5.1	2.2	3.4	3.9	3.3	5.5	3.4	0.5	0.8		
Avg. Stride Freq. [Hz]	2.2	2.3	2.3	2.3	2.3	2.4	2.4	2.3	2.2		
Avg. Stride Length [m]	5.4	7.7	7.6	7.2	6.9	6.7	6.6	6.4	6.3		



Report Created: Sat 11 May 2024 21:23 GMT+10

[] Ranking at each section and finish

-:--- No data available at this section **NA** No data available





Horse/Jockey Name A Devil's Chance Final Rank 4 Fastest Section Time (Section) Top Speed [km/h] (Section) Race State A Devil's Chance 6 4 0:11.47 (1600m) Finished



Toowoomba QLD Professional

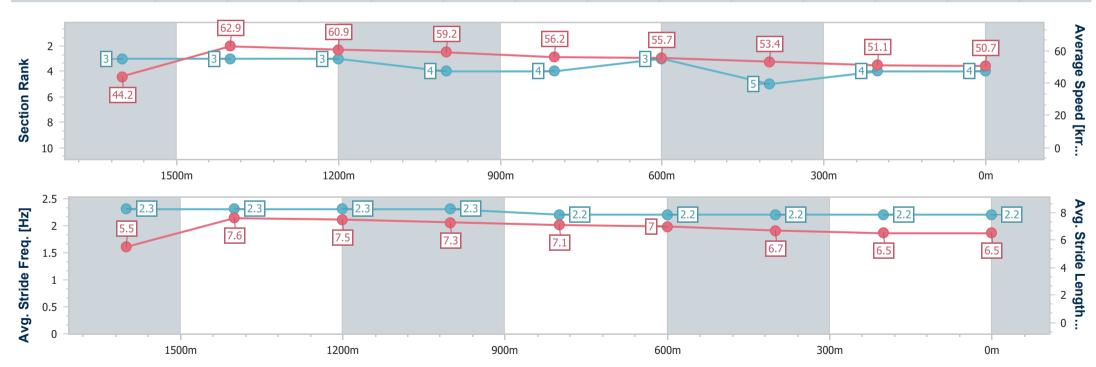
Race 8: BARRIER REEF POOLS Maiden Handicap - 1890m



11 May 2024 - 21:05

Track Rating: Heavy 8, Weather: Fine , Rail Position: +4m Entire

Section	Overall	1600m	1400m	1200m	1000m	800m	600m	400m	200m		
Section Times	2:06.79 [4] (0:23.46)	1:43.33 [3] (0:11.47)	1:31.86 [3] (0:11.90)	1:19.96 [3] (0:12.19)	1:07.77 [4] (0:12.81)	0:54.96 [4] (0:13.03)	0:41.93 [3] (0:13.61)	0:28.32 [5] (0:14.11)	0:14.21 [4] (0:14.21)		
Average Speed [km/h]	44.2	62.9	60.9	59.2	56.2	55.7	53.4	51.1	50.7		
Top Speed [km/h]	64.1	63.8	62.7	60.6	58.5	56.4	56.1	52.1	51.9		
Avg. Dist. to Rail [m]	3.7	0.2	1.3	2.4	0.5	2.1	1.8	1.0	0.5		
Avg. Stride Freq. [Hz]	2.3	2.3	2.3	2.3	2.2	2.2	2.2	2.2	2.2		
Avg. Stride Length [m]	5.5	7.6	7.5	7.3	7.1	7.0	6.7	6.5	6.5		



Report Created: Sat 11 May 2024 21:23 GMT+10

[] Ranking at each section and finish

-:--.- No data available at this section





Horse/Jockey Name Cassie's Girl Final Rank 5 Fastest Section Time (Section) Top Speed [km/h] (Section) Race State Cassie's Girl 64.9 (1600m) Finished



Toowoomba QLD Professional

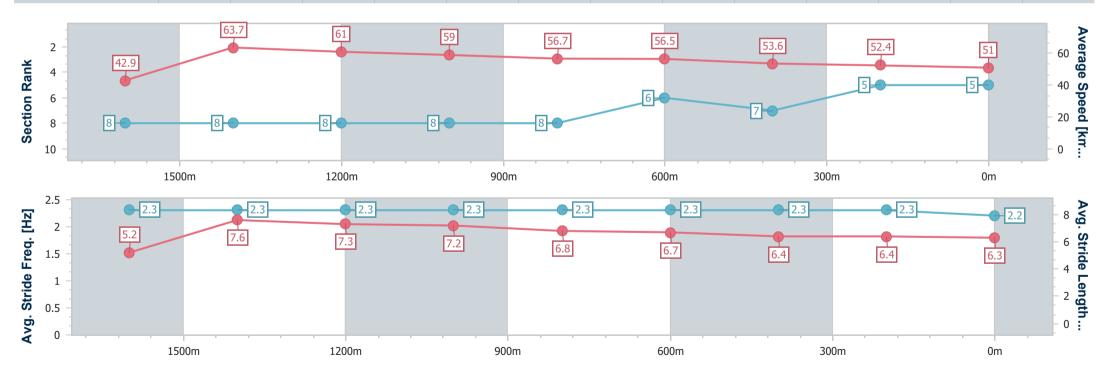
Race 8: BARRIER REEF POOLS Maiden Handicap - 1890m



11 May 2024 - 21:05

Track Rating: Heavy 8, Weather: Fine , Rail Position: +4m Entire

Section	Overall	1600m	1400m	1200m	1000m	800m	600m	400m	200m		
Section Times	2:06.80 [5] (0:24.37)	1:42.43 [8] (0:11.30)	1:31.13 [8] (0:11.81)	1:19.32 [8] (0:12.26)	1:07.06 [8] (0:12.73)	0:54.33 [8] (0:12.81)	0:41.52 [6] (0:13.62)	0:27.90 [7] (0:13.90)	0:14.00 [5] (0:14.00)		
Average Speed [km/h]	42.9	63.7	61.0	59.0	56.7	56.5	53.6	52.4	51.0		
Top Speed [km/h]	64.6	64.9	62.6	59.9	57.8	57.5	56.7	52.7	52.2		
Avg. Dist. to Rail [m]	4.1	0.5	0.3	1.5	1.4	1.9	2.5	2.5	2.1		
Avg. Stride Freq. [Hz]	2.3	2.3	2.3	2.3	2.3	2.3	2.3	2.3	2.2		
Avg. Stride Length [m]	5.2	7.6	7.3	7.2	6.8	6.7	6.4	6.4	6.3		



Report Created: Sat 11 May 2024 21:23 GMT+10

[] Ranking at each section and finish

-:--.- No data available at this section

NA No data available



Page 7/12



Horse/Jockey Name Linda's Magic Final Rank 6 Fastest Section Time (Section) Top Speed [km/h] (Section) Race State Linda's Magic 6 0:11.29 (1600m) Finished



Toowoomba QLD Professional

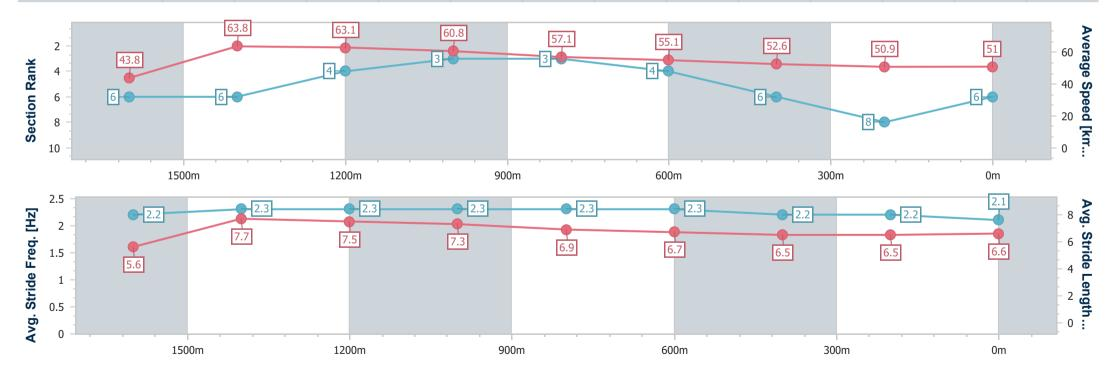
Race 8: BARRIER REEF POOLS Maiden Handicap - 1890m



11 May 2024 - 21:05

Track Rating: Heavy 8, Weather: Fine , Rail Position: +4m Entire

Section	Overall	1600m	1400m	1200m	1000m	800m	600m	400m	200m		
Section Times	2:07.20 [6] (0:23.97)	1:43.23 [6] (0:11.29)	1:31.94 [6] (0:11.70)	1:20.24 [4] (0:11.92)	1:08.32 [3] (0:12.79)	0:55.53 [3] (0:13.25)	0:42.28 [4] (0:13.91)	0:28.37 [6] (0:14.26)	0:14.11 [8] (0:14.11)		
Average Speed [km/h]	43.8	63.8	63.1	60.8	57.1	55.1	52.6	50.9	51.0		
Top Speed [km/h]	63.6	64.9	64.1	63.5	58.5	56.4	54.3	51.6	51.4		
Avg. Dist. to Rail [m]	3.6	1.8	4.5	5.2	3.8	4.0	3.4	2.1	3.5		
Avg. Stride Freq. [Hz]	2.2	2.3	2.3	2.3	2.3	2.3	2.2	2.2	2.1		
Avg. Stride Length [m]	5.6	7.7	7.5	7.3	6.9	6.7	6.5	6.5	6.6		



Report Created: Sat 11 May 2024 21:23 GMT+10

No data available at this section

[] Ranking at each section and finish

NA No data available

-0----





Horse/Jockey Name Stpeterscathedral 7 **Final Rank Fastest Section Time (Section)** 0:11.23 (1600m) Top Speed [km/h] (Section) 66.0 (1600m) Race State Finished



Toowoomba QLD Professional

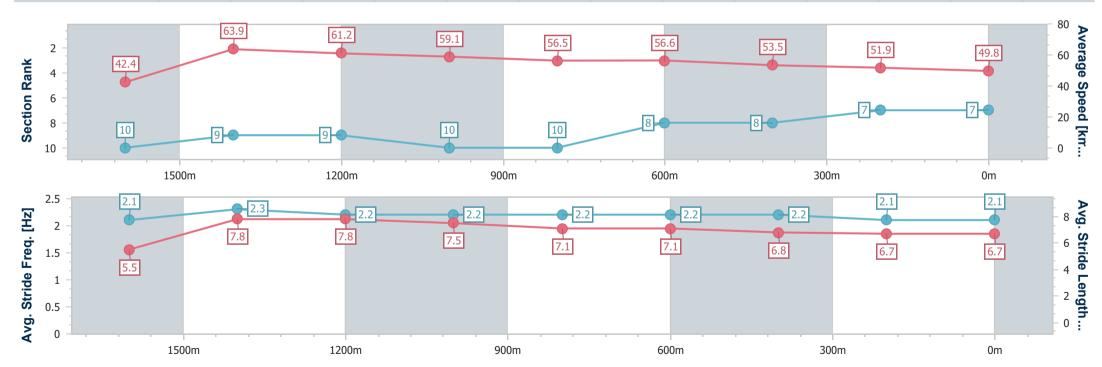
Race 8: BARRIER REEF POOLS Maiden Handicap - 1890m



11 May 2024 - 21:05

Track Rating: Heavy 8, Weather: Fine , Rail Position: +4m Entire

Section	Overall	1600m	1400m	1200m	1000m	800m	600m	400m	200m		
Section Times	2:07.38 [7] (0:24.58)	1:42.80 [10] (0:11.23)	1:31.57 [9] (0:11.84)	1:19.73 [9] (0:12.23)	1:07.50 [10] (0:12.82)	0:54.68 [10] (0:12.80)	0:41.88 [8] (0:13.55)	0:28.33 [8] (0:13.87)	0:14.46 [7] (0:14.46)		
Average Speed [km/h]	42.4	63.9	61.2	59.1	56.5	56.6	53.5	51.9	49.8		
Top Speed [km/h]	62.0	66.0	63.7	60.2	57.6	57.9	56.8	53.5	51.5		
Avg. Dist. to Rail [m]	3.6	0.3	1.1	1.9	2.2	2.2	1.1	0.4	1.5		
Avg. Stride Freq. [Hz]	2.1	2.3	2.2	2.2	2.2	2.2	2.2	2.1	2.1		
Avg. Stride Length [m]	5.5	7.8	7.8	7.5	7.1	7.1	6.8	6.7	6.7		



Report Created: Sat 11 May 2024 21:23 GMT+10

[] Ranking at each section and finish

No data available at this section -0----No data available





Horse/Jockey Name Contrick **Final Rank** 8 **Fastest Section Time (Section)** 0:11.48 (1600m) Top Speed [km/h] (Section) 64.4 (1600m) Race State Finished



Toowoomba QLD Professional

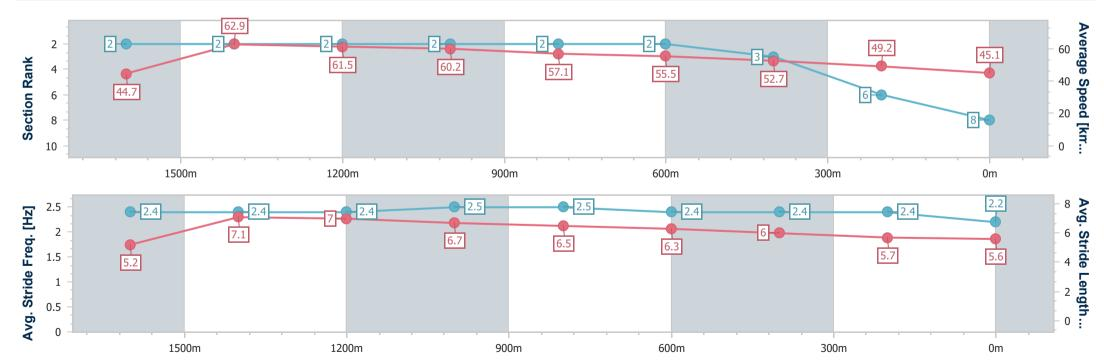
Race 8: BARRIER REEF POOLS Maiden Handicap - 1890m



11 May 2024 - 21:05

Track Rating: Heavy 8, Weather: Fine , Rail Position: +4m Entire

Section	Overall	1600m	1400m	1200m	1000m	800m	600m	400m	200m		
Section Times	2:08.77 [8] (0:23.39)	1:45.38 [2] (0:11.48)	1:33.90 [2] (0:11.94)	1:21.96 [2] (0:11.99)	1:09.97 [2] (0:12.71)	0:57.26 [2] (0:13.06)	0:44.20 [2] (0:13.69)	0:30.51 [3] (0:14.58)	0:15.93 [6] (0:15.93)		
Average Speed [km/h]	44.7	62.9	61.5	60.2	57.1	55.5	52.7	49.2	45.1		
Top Speed [km/h]	63.3	64.4	63.0	61.6	59.7	56.4	56.2	50.3	48.6		
Avg. Dist. to Rail [m]	4.1	1.3	3.0	3.5	2.9	2.0	0.4	0.8	1.3		
Avg. Stride Freq. [Hz]	2.4	2.4	2.4	2.5	2.5	2.4	2.4	2.4	2.2		
Avg. Stride Length [m]	5.2	7.1	7.0	6.7	6.5	6.3	6.0	5.7	5.6		



Report Created: Sat 11 May 2024 21:23 GMT+10

[] Ranking at each section and finish

No data available at this section -0----No data available





Horse/Jockey Name Final Rank 9 Fastest Section Time (Section) Top Speed [km/h] (Section) Race State Miracle Seven 0:11.41 (1600m) 65.2 (Overall) Finished



Toowoomba QLD Professional

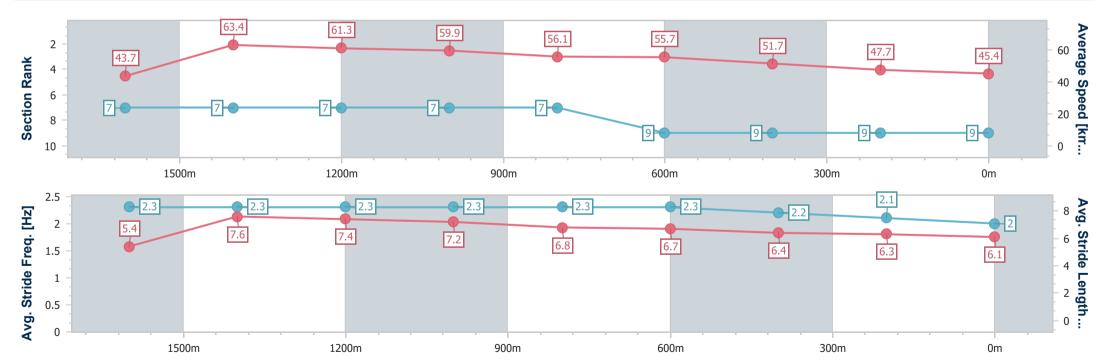
Race 8: BARRIER REEF POOLS Maiden Handicap - 1890m



11 May 2024 - 21:05

Track Rating: Heavy 8, Weather: Fine , Rail Position: +4m Entire

Section	Overall	1600m	1400m	1200m	1000m	800m	600m	400m	200m		
Section Times	2:10.82 [9] (0:24.01)	1:46.81 [7] (0:11.41)	1:35.40 [7] (0:11.94)	1:23.46 [7] (0:12.07)	1:11.39 [7] (0:13.00)	0:58.39 [7] (0:13.11)	0:45.28 [9] (0:14.23)	0:31.05 [9] (0:15.17)	0:15.88 [9] (0:15.88)		
Average Speed [km/h]	43.7	63.4	61.3	59.9	56.1	55.7	51.7	47.7	45.4		
Top Speed [km/h]	65.2	64.6	62.2	61.4	57.9	56.4	56.3	49.5	46.1		
Avg. Dist. to Rail [m]	4.5	2.6	3.0	4.1	4.1	5.1	4.0	2.0	2.1		
Avg. Stride Freq. [Hz]	2.3	2.3	2.3	2.3	2.3	2.3	2.2	2.1	2.0		
Avg. Stride Length [m]	5.4	7.6	7.4	7.2	6.8	6.7	6.4	6.3	6.1		



Report Created: Sat 11 May 2024 21:23 GMT+10

[] Ranking at each section and finish

-:--.- No data available at this section

No data available





Horse/Jockey Name **Navillus Buddy Final Rank** 10 **Fastest Section Time (Section)** 0:11.54 (1600m) Top Speed [km/h] (Section) 64.6 (1600m) Race State Finished



Toowoomba QLD Professional

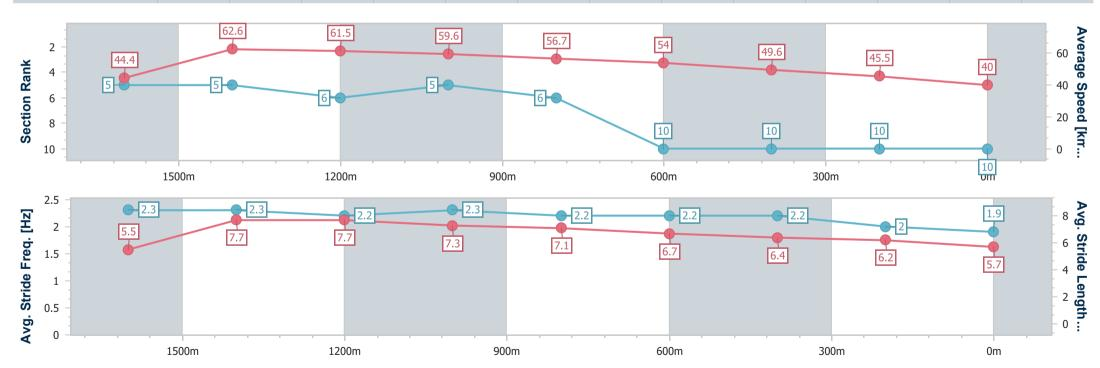
Race 8: BARRIER REEF POOLS Maiden Handicap - 1890m



11 May 2024 - 21:05

Track Rating: Heavy 8, Weather: Fine , Rail Position: +4m Entire

Section	Overall	1600m	1400m	1200m	1000m	800m	600m	400m	200m		
Section Times	2:14.15 [10] (0:23.62)	1:50.53 [5] (0:11.54)	1:38.99 [5] (0:11.99)	1:27.00 [6] (0:12.09)	1:14.91 [5] (0:12.94)	1:01.97 [6] (0:13.62)	0:48.35 [10] (0:14.60)	0:33.75 [10] (0:15.88)	0:17.87 [10] (0:17.87)		
Average Speed [km/h]	44.4	62.6	61.5	59.6	56.7	54.0	49.6	45.5	40.0		
Top Speed [km/h]	63.6	64.6	63.0	62.0	59.5	55.6	52.7	46.5	43.3		
Avg. Dist. to Rail [m]	4.4	2.0	3.9	3.9	4.4	5.3	1.6	0.7	0.7		
Avg. Stride Freq. [Hz]	2.3	2.3	2.2	2.3	2.2	2.2	2.2	2.0	1.9		
Avg. Stride Length [m]	5.5	7.7	7.7	7.3	7.1	6.7	6.4	6.2	5.7		



Report Created: Sat 11 May 2024 21:23 GMT+10

[] Ranking at each section and finish

No data available at this section -0----No data available

