

Race 3: TTC MEMBER KAREN SCHEFE Class 3 Plate - 1000m

11 May 2024 - 18:15



Track Rating: Soft 5, Weather: Raining, Rail Position: +4m Entire

Section Field		i				Overall 1:00.51 (0:13.57)	800m 0:46.94 (0:11.30)	600m 0:35.64 (0:11.51)	400m 0:24.13 (0:11.73)	200m 0:12.40 (0:12.40)		Last 600m 0:35.64	
Rank	TAB	Horse/Jockey	Barrier	Top Speed [km/h]	Fastest Section						Margin		Distance Travelled [m]
1	6	ON HOLD	9	67.9	0:11.30	1:00.51 [1]	0:46.94 [1]	0:35.64 [1]	0:24.09 [2]	0:12.40 [1]	1:00.51	0:35.64	
		Karl Zechner		Overall	800m	(0:13.57)	(0:11.30)	(0:11.55)	(0:11.69)	(0:12.40)			
2	8	UPSTART LEGEND	1	66.8	0:11.05	1:00.67 [2]	0:46.74 [3]	0:35.69 [3]	0:24.29 [1]	0:12.45 [2]	0.8L	0:35.69	-4
		Tahlia Fenlon		Overall	800m	(0:13.93)	(0:11.05)	(0:11.40)	(0:11.84)	(0:12.45)			
3	7	PIANIST	5	66.5	0:11.13	1:01.19 [3]	0:47.00 [5]	0:35.87 [4]	0:24.53 [3]	0:12.77 [3]	3.8L	0:35.87	-5
		Jai Williams		600m	800m	(0:14.19)	(0:11.13)	(0:11.34)	(0:11.76)	(0:12.77)			
4	5	MACHINE HEAD	3	67.1	0:11.08	1:01.36 [4]	0:47.48 [2]	0:36.40 [2]	0:24.64 [4]	0:12.72 [4]	4.8L	0:36.40	+5
		Alisha Donald		800m	800m	(0:13.88)	(0:11.08)	(0:11.76)	(0:11.92)	(0:12.72)			
5	9	NAUGHTY WORDS	7	65.2	0:11.40	1:01.47 [5]	0:46.95 [7]	0:35.55 [7]	0:24.12 [6]	0:12.25 [6]	5.3L	0:35.55	-4
		Nozi Tomizawa		Overall	800m	(0:14.52)	(0:11.40)	(0:11.43)	(0:11.87)	(0:12.25)			
6	2	ORACOLO	6	67.2	0:10.99	1:02.51 [6]	0:48.08 [6]	0:37.09 [5]	0:25.61 [5]	0:13.49 [5]	11.3L	0:37.09	+0
		Les Tilley		800m	800m	(0:14.43)	(0:10.99)	(0:11.48)	(0:12.12)	(0:13.49)			
7	4	ARDERN	2	66.2	0:11.30	1:05.28 [7]	0:51.15 [4]	0:39.85 [6]	0:27.56 [7]	0:14.76 [7]	27.6L	0:39.85	+5
		Emily Lang		800m	800m	(0:14.13)	(0:11.30)	(0:12.29)	(0:12.80)	(0:14.76)			

Scratched: Husson's Revenge (#1), Buckaltius (#3)

Report Created: Sat 11 May 2024 18:33 GMT+10 (Note: Timing is based on position data)

[] Ranking at each section and finish

No data available at this section -0-----

No data available NA

SCN Saddle cloth number DNF Did not finish

DNT

Did not track



Page 1/8

Horse/Jockey Name	On Hold
Final Rank	1
Fastest Section Time (Section)	0:11.30 (800m)
Top Speed [km/h] (Section)	67.9 (Overall)
Race State	Finished

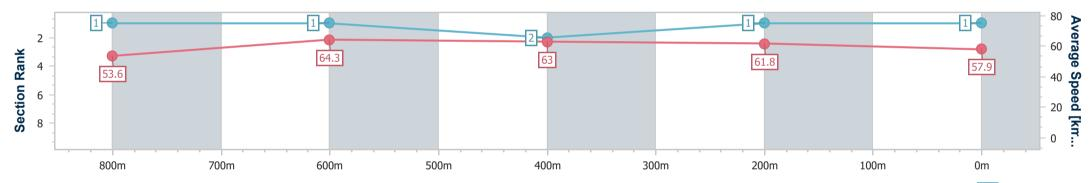
Race 3: TTC MEMBER KAREN SCHEFE Class 3 Plate - 1000m

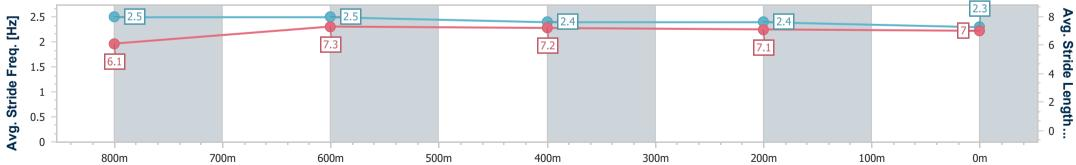


11 May 2024 - 18:15 Track Rating: Soft 5 , Weather: Raining, Rail Position: +4m Entire

Section	Overall	800m	600m	400m	200m
Section Times	1:00.51 [1] (0:13.57)	0:46.94 [1] (0:11.30)	0:35.64 [1] (0:11.55)	0:24.09 [2] (0:11.69)	0:12.40 [1] (0:12.40)
Average Speed [km/h]	53.6	64.3	63.0	61.8	57.9
Top Speed [km/h]	67.9	66.7	64.9	63.5	60.9
Avg. Dist. to Rail [m]	3.7	3.1	2.0	0.5	0.2
Avg. Stride Freq. [Hz]	2.5	2.5	2.4	2.4	2.3
Avg. Stride Length [m]	6.1	7.3	7.2	7.1	7.0

RACING





Report Created: Sat 11 May 2024 18:33 GMT+10

[] Ranking at each section and finish

-:--- No data available at this section

NA No data available



Page 2/8

Horse/Jockey Name	Upstart Legend
Final Rank	2
Fastest Section Time (Section)	0:11.05 (800m)
Top Speed [km/h] (Section)	66.8 (Overall)
Race State	Finished

Race 3: TTC MEMBER KAREN SCHEFE Class 3 Plate - 1000m



Page 3/8

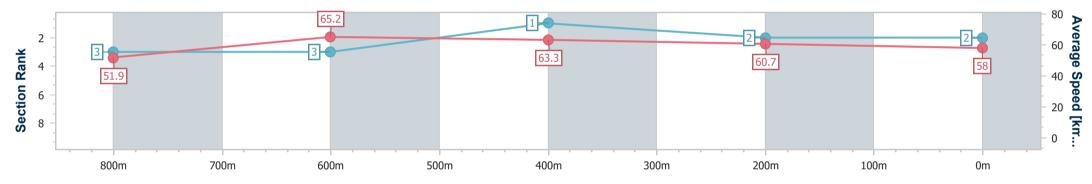
TRIPLESDATA

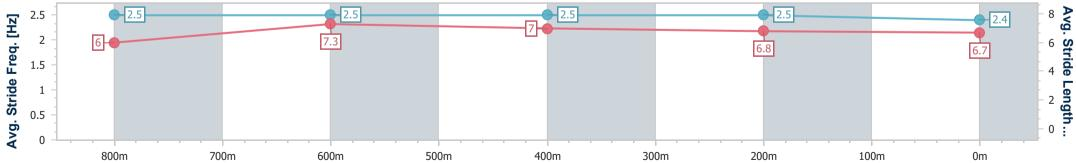
11 May 2024 - 18:15 Track Rating: Soft 5 , Weather: Raining, Rail Position: +4m Entire

data processed by

Section	Overall	800m	600m	400m	200m
Section Times	1:00.67 [2] (0:13.93)	0:46.74 [3] (0:11.05)	0:35.69 [3] (0:11.40)	0:24.29 [1] (0:11.84)	0:12.45 [2] (0:12.45)
Average Speed [km/h]	51.9	65.2	63.3	60.7	58.0
Top Speed [km/h]	66.8	66.8	65.9	62.5	59.4
Avg. Dist. to Rail [m]	2.4	0.4	0.4	1.4	2.3
Avg. Stride Freq. [Hz]	2.5	2.5	2.5	2.5	2.4
Avg. Stride Length [m]	6.0	7.3	7.0	6.8	6.7

RACING





Report Created: Sat 11 May 2024 18:33 GMT+10

[] Ranking at each section and finish

-:--- No data available at this section

Horse/Jockey Name	Pianist
Final Rank	3
Fastest Section Time (Section)	0:11.13 (800m)
Top Speed [km/h] (Section)	66.5 (600m)
Race State	Finished

Race 3: TTC MEMBER KAREN SCHEFE Class 3 Plate - 1000m



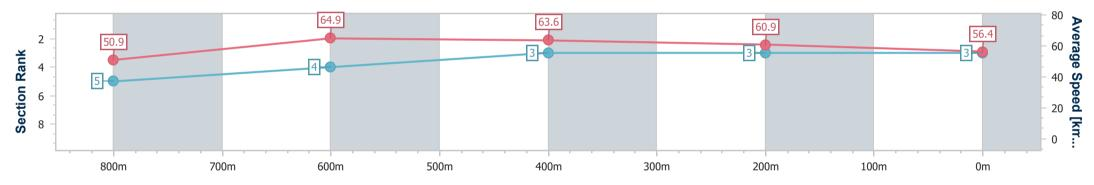
Page 4/8

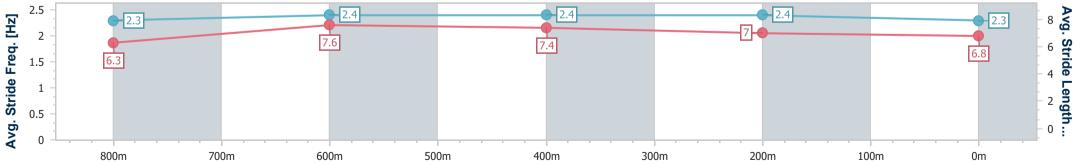
data processed by

11 May 2024 - 18:15 Track Rating: Soft 5 , Weather: Raining, Rail Position: +4m Entire

Section	Overall	800m	600m	400m	200m
Section Times	1:01.19 [3] (0:14.19)	0:47.00 [5] (0:11.13)	0:35.87 [4] (0:11.34)	0:24.53 [3] (0:11.76)	0:12.77 [3] (0:12.77)
Average Speed [km/h]	50.9	64.9	63.6	60.9	56.4
Top Speed [km/h]	65.7	66.4	66.5	62.4	59.6
Avg. Dist. to Rail [m]	1.4	1.4	0.2	1.3	1.8
Avg. Stride Freq. [Hz]	2.3	2.4	2.4	2.4	2.3
Avg. Stride Length [m]	6.3	7.6	7.4	7.0	6.8

RACING





Report Created: Sat 11 May 2024 18:33 GMT+10

[] Ranking at each section and finish

-:--- No data available at this section

Horse/Jockey Name	Machine Head
Final Rank	4
Fastest Section Time (Section)	0:11.08 (800m)
Top Speed [km/h] (Section)	67.1 (800m)
Race State	Finished

Race 3: TTC MEMBER KAREN SCHEFE Class 3 Plate - 1000m



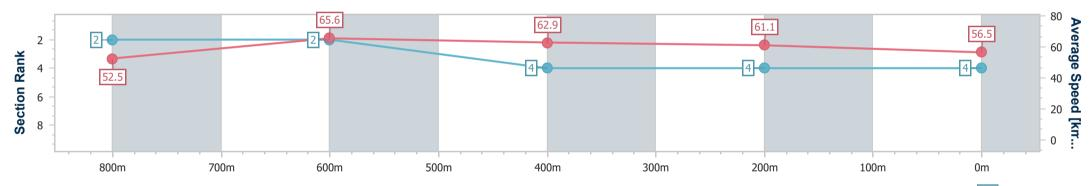
Page 5/8

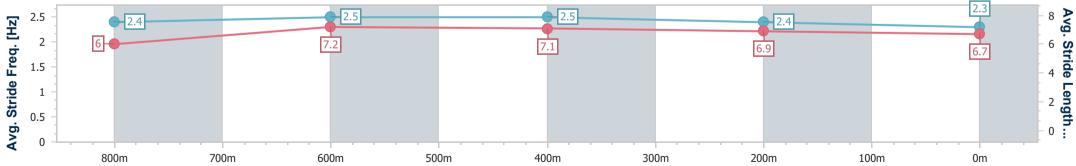
data processed by

11 May 2024 - 18:15 Track Rating: Soft 5 , Weather: Raining, Rail Position: +4m Entire

Section	Overall	800m	600m	400m	200m
Section Times	1:01.36 [4] (0:13.88)	0:47.48 [2] (0:11.08)	0:36.40 [2] (0:11.76)	0:24.64 [4] (0:11.92)	0:12.72 [4] (0:12.72)
Average Speed [km/h]	52.5	65.6	62.9	61.1	56.5
Top Speed [km/h]	66.9	67.1	64.2	62.7	58.5
Avg. Dist. to Rail [m]	2.0	3.6	4.9	3.1	1.9
Avg. Stride Freq. [Hz]	2.4	2.5	2.5	2.4	2.3
Avg. Stride Length [m]	6.0	7.2	7.1	6.9	6.7

RACING





Report Created: Sat 11 May 2024 18:33 GMT+10

[] Ranking at each section and finish

-:--- No data available at this section

Horse/Jockey Name	Naughty Words
Final Rank	5
Fastest Section Time (Section)	0:11.40 (800m)
Top Speed [km/h] (Section)	65.2 (Overall)
Race State	Finished

Race 3: TTC MEMBER KAREN SCHEFE Class 3 Plate - 1000m



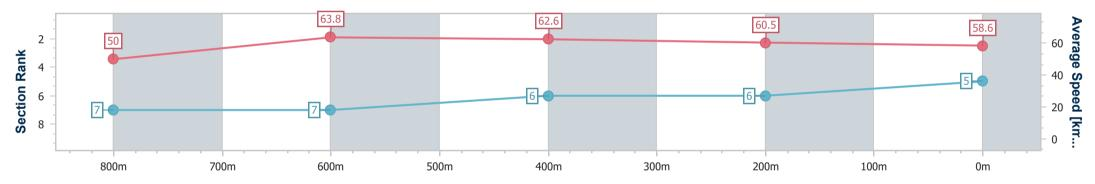
Page 6/8

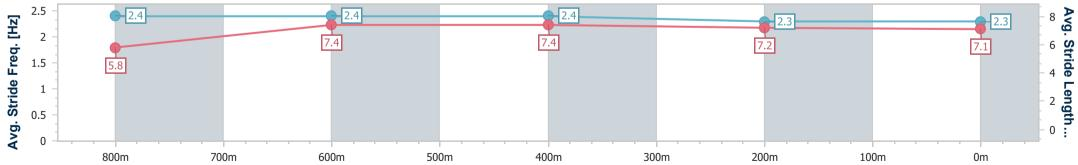
data processed by

11 May 2024 - 18:15 Track Rating: Soft 5 , Weather: Raining, Rail Position: +4m Entire

Section	Overall	800m	600m	400m	200m
Section Times	1:01.47 [5] (0:14.52)	0:46.95 [7] (0:11.40)	0:35.55 [7] (0:11.43)	0:24.12 [6] (0:11.87)	0:12.25 [6] (0:12.25)
Average Speed [km/h]	50.0	63.8	62.6	60.5	58.6
Top Speed [km/h]	65.2	64.8	64.6	62.1	59.9
Avg. Dist. to Rail [m]	3.8	1.9	0.9	1.2	1.9
Avg. Stride Freq. [Hz]	2.4	2.4	2.4	2.3	2.3
Avg. Stride Length [m]	5.8	7.4	7.4	7.2	7.1

RACING





Report Created: Sat 11 May 2024 18:33 GMT+10

[] Ranking at each section and finish

-:--- No data available at this section

Oracolo
6
0:10.99 (800m)
67.2 (800m)
Finished

Race 3: TTC MEMBER KAREN SCHEFE Class 3 Plate - 1000m

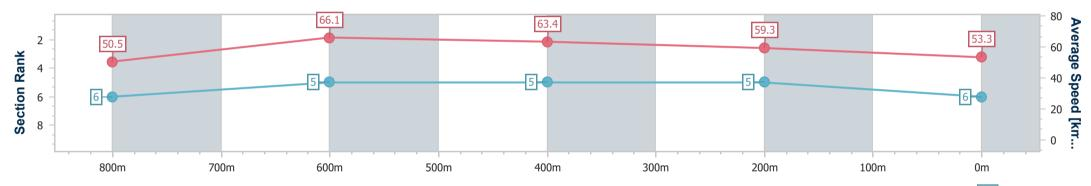


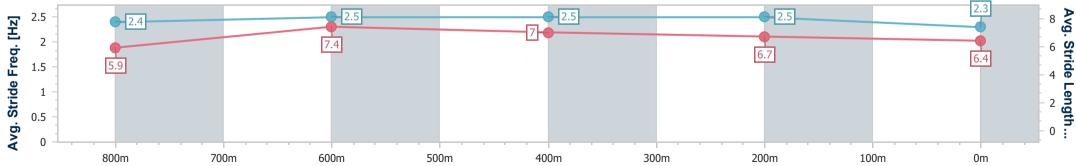
Page 7/8

data processed by

11 May 2024 - 18:15 Track Rating: Soft 5 , Weather: Raining, Rail Position: +4m Entire

Section	Overall	800m	600m	400m	200m
Section Times	1:02.51 [6] (0:14.43)	0:48.08 [6] (0:10.99)	0:37.09 [5] (0:11.48)	0:25.61 [5] (0:12.12)	0:13.49 [5] (0:13.49)
Average Speed [km/h]	50.5	66.1	63.4	59.3	53.3
Top Speed [km/h]	65.8	67.2	66.3	61.8	57.0
Avg. Dist. to Rail [m]	3.7	3.3	1.9	0.3	1.2
Avg. Stride Freq. [Hz]	2.4	2.5	2.5	2.5	2.3
Avg. Stride Length [m]	5.9	7.4	7.0	6.7	6.4





Report Created: Sat 11 May 2024 18:33 GMT+10

[] Ranking at each section and finish

-:--- No data available at this section

Horse/Jockey Name	Ardern
Final Rank	7
Fastest Section Time (Section)	0:11.30 (800m)
Top Speed [km/h] (Section)	66.2 (800m)
Race State	Finished

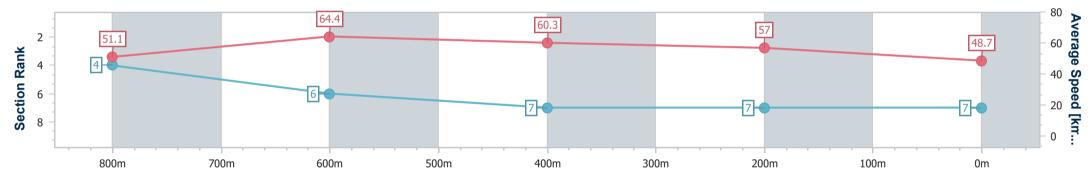
Race 3: TTC MEMBER KAREN SCHEFE Class 3 Plate - 1000m

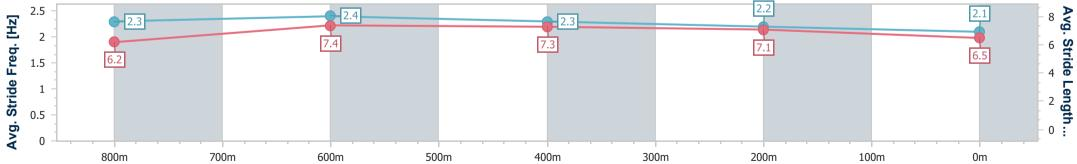


11 May 2024 - 18:15 Track Rating: Soft 5 , Weather: Raining, Rail Position: +4m Entire

Section	Overall	800m	600m	400m	200m
Section Times	1:05.28 [7] (0:14.13)	0:51.15 [4] (0:11.30)	0:39.85 [6] (0:12.29)	0:27.56 [7] (0:12.80)	0:14.76 [7] (0:14.76)
Average Speed [km/h]	51.1	64.4	60.3	57.0	48.7
Top Speed [km/h]	66.2	66.2	63.0	57.8	54.4
Avg. Dist. to Rail [m]	1.0	4.4	5.1	3.6	1.4
Avg. Stride Freq. [Hz]	2.3	2.4	2.3	2.2	2.1
Avg. Stride Length [m]	6.2	7.4	7.3	7.1	6.5

RACING





Report Created: Sat 11 May 2024 18:33 GMT+10

[] Ranking at each section and finish

-:--- No data available at this section

NA No data available



Page 8/8