

Race 1: THE PUMP HOUSE QTIS Two-Year-Old Handicap - 1000m

12 May 2024 - 12:45



Track Rating: Synthetic, Weather: Overcast, Rail Position: True

Section Field		6				Overall 0:57.32 (0:13.25)	800m 0:44.07 (0:10.92)	600m 0:33.15 (0:11.00)	400m 0:22.15 (0:10.72)	200m 0:11.43 (0:11.43)		Last 600m 0:33.15	
Rank	TAE	3 Horse/Jockey	Barrier	Top Speed [km/h]	Fastest Section						Margin		Distance Travelled [m]
1	4	FITZPATRICK	3	69.5	0:10.72	0:57.32 [1]	0:44.07 [1]	0:33.15 [1]	0:22.15 [1]	0:11.43 [1]	0:57.32	0:33.15	
		Damien Thornton		Overall	400m	(0:13.25)	(0:10.92)	(0:11.00)	(0:10.72)	(0:11.43)			
2	7	DAITANNA	2	68.1	0:10.88	0:58.44 [2]	0:44.64 [4]	0:33.76 [3]	0:22.48 [2]	0:11.50 [2]	6.5L	0:33.76	+7
		Robbie Dolan		800m	800m	(0:13.80)	(0:10.88)	(0:11.28)	(0:10.98)	(0:11.50)			
3	3	EAGLE'S FIRE	6	68.2	0:11.08	0:58.83 [3]	0:45.14 [3]	0:34.06 [4]	0:22.62 [4]	0:11.45 [3]	8.5L	0:34.06	+11
		Nozi Tomizawa		800m	800m	(0:13.69)	(0:11.08)	(0:11.44)	(0:11.17)	(0:11.45)			
4	1	SAMBUCA	1	69.3	0:11.00	0:58.88 [4]	0:44.80 [5]	0:33.80 [5]	0:22.49 [5]	0:11.38 [5]	8.7L	0:33.80	+2
		Jai Williams		Overall	800m	(0:14.08)	(0:11.00)	(0:11.31)	(0:11.11)	(0:11.38)			
5	6	GREEN LABEL	4	68.6	0:11.13	0:59.67 [5]	0:46.23 [2]	0:35.10 [2]	0:23.69 [3]	0:12.27 [4]	13.2L	0:35.10	+12
		Dan McGillivray		Overall	800m	(0:13.44)	(0:11.13)	(0:11.41)	(0:11.42)	(0:12.27)			

Did Not Finish: Mishani Fire (#5) Scratched: Aquaholic (#2)

Report Created: Sun 12 May 2024 17:55 GMT+10 (Note: Timing is based on position data)

- [] Ranking at each section and finish
- -:--- No data available at this section

NA No data available

SCN Saddle cloth number DNF Did not finish

DNT Did not track



Page 1/7

Horse/Jockey Name	Fitzpatrick
Final Rank	1
Fastest Section Time (Section)	0:10.72 (400m)
Top Speed [km/h] (Section)	69.5 (Overall)
Race State	Finished

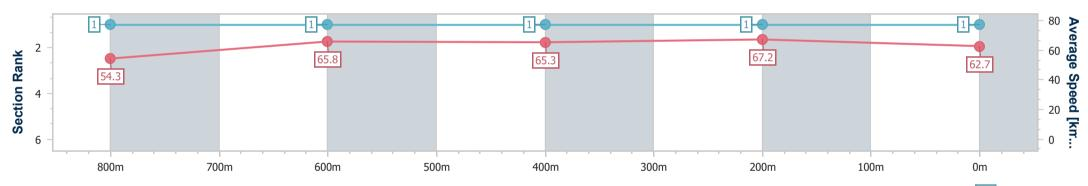


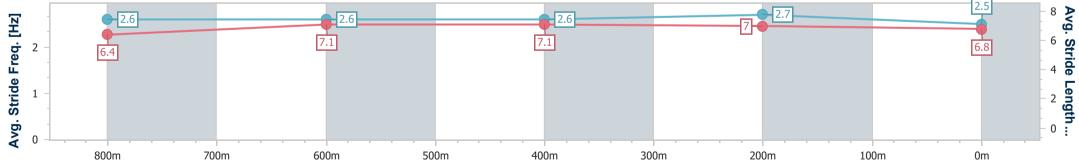
Sunshine Coast Poly Track QLD Professional Race 1: THE PUMP HOUSE QTIS Two-Year-Old Handicap -1000m 12 May 2024 - 12:45



Track Rating: Synthetic, Weather: Overcast, Rail Position: True

Section	Overall	800m	600m	400m	200m			
Section Times	0:57.32 [1] (0:13.25)	0:44.07 [1] (0:10.92)	0:33.15 [1] (0:11.00)	0:22.15 [1] (0:10.72)	0:11.43 [1] (0:11.43)			
Average Speed [km/h]	54.3	65.8	65.3	67.2	62.7			
Top Speed [km/h]	69.5	68.7	66.7	67.7	66.1			
Avg. Dist. to Rail [m]	2.4	0.6	0.4	0.6	1.2			
Avg. Stride Freq. [Hz]	2.6	2.6	2.6	2.7	2.5			
Avg. Stride Length [m]	6.4	7.1	7.1	7.0	6.8			





Report Created: Sun 12 May 2024 17:55 GMT+10

[] Ranking at each section and finish

-:--- No data available at this section

NA No data available



Page 2/7

Т

Horse/Jockey Name Daitanna Final Rank 2
Fastest Section Time (Section) 0:10.88 (800m)
Top Speed [km/h] (Section) 68.1 (800m)
Race State Finished



Sunshine Coast Poly Track QLD Professional Race 1: THE PUMP HOUSE QTIS Two-Year-Old Handicap -1000m 12 May 2024 - 12:45



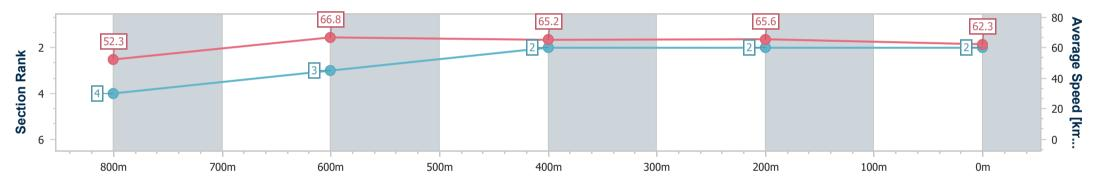
Page 3/7

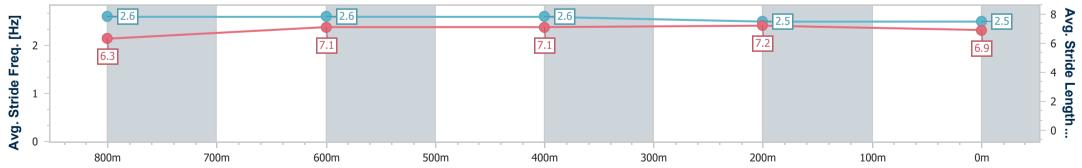
TRIPLESDATA

data processed by

Track Rating: Synthetic, Weather: Overcast, Rail Position: True

Section	Overall	800m	600m	400m	200m
Section Times	0:58.44 [2] (0:13.80)	0:44.64 [4] (0:10.88)	0:33.76 [3] (0:11.28)	0:22.48 [2] (0:10.98)	0:11.50 [2] (0:11.50)
Average Speed [km/h]	52.3	66.8	65.2	65.6	62.3
Top Speed [km/h]	68.1	68.1	66.3	66.5	64.2
Avg. Dist. to Rail [m]	2.7	1.7	3.0	5.0	4.4
Avg. Stride Freq. [Hz]	2.6	2.6	2.6	2.5	2.5
Avg. Stride Length [m]	6.3	7.1	7.1	7.2	6.9





Report Created: Sun 12 May 2024 17:55 GMT+10

[] Ranking at each section and finish

-:--- No data available at this section

1	

Horse/Jockey Name	Eagle's Fire
Final Rank	3
Fastest Section Time (Section)	0:11.08 (800m)
Top Speed [km/h] (Section)	68.2 (800m)
Race State	Finished

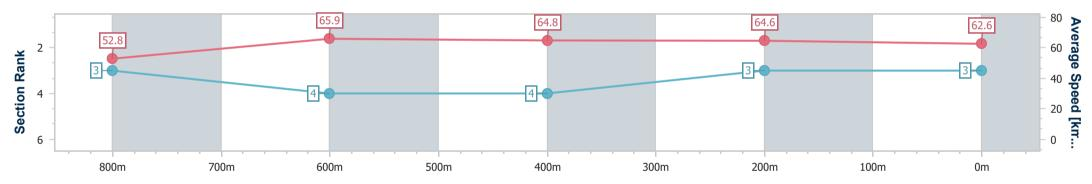


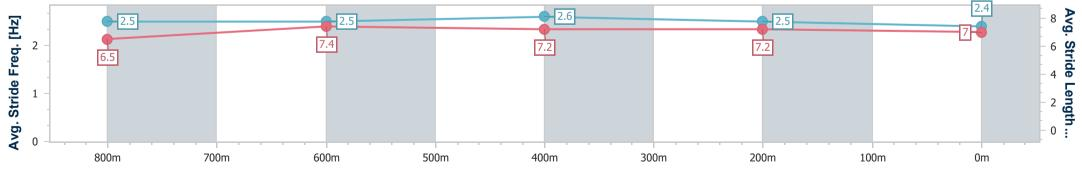
Sunshine Coast Poly Track QLD Professional Race 1: THE PUMP HOUSE QTIS Two-Year-Old Handicap -1000m 12 May 2024 - 12:45



Track Rating: Synthetic, Weather: Overcast, Rail Position: True

Section	Overall	800m	600m	400m	200m				
Section Times	0:58.83 [3] (0:13.69)	0:45.14 [3] (0:11.08)	0:34.06 [4] (0:11.44)	0:22.62 [4] (0:11.17)	0:11.45 [3] (0:11.45)				
Average Speed [km/h]	52.8	65.9	64.8	64.6	62.6				
Top Speed [km/h]	67.9	68.2	67.7	67.1	63.4				
Avg. Dist. to Rail [m]	5.9	2.2	4.3	8.1	7.3				
Avg. Stride Freq. [Hz]	2.5	2.5	2.6	2.5	2.4				
Avg. Stride Length [m]	6.5	7.4	7.2	7.2	7.0				





Report Created: Sun 12 May 2024 17:55 GMT+10

Ranking at each section and finish []

No data available at this section -0----

No data available NA



Page 4/7

Horse/Jockey Name	Sambuca
Final Rank	4
Fastest Section Time (Section)	0:11.00 (800m)
Top Speed [km/h] (Section)	69.3 (Overall)
Race State	Finished



Sunshine Coast Poly Track QLD Professional Race 1: THE PUMP HOUSE QTIS Two-Year-Old Handicap -1000m 12 May 2024 - 12:45



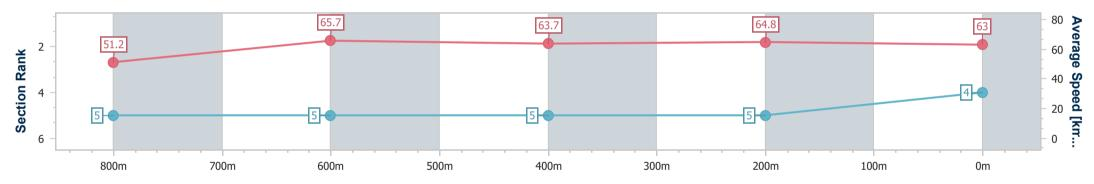
Page 5/7

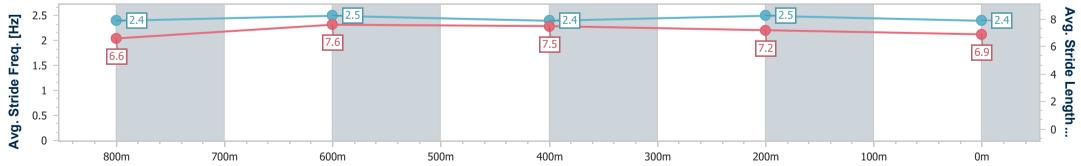
TRIPLESDATA

data processed by

Track Rating: Synthetic, Weather: Overcast, Rail Position: True

Section	Overall	800m	600m	400m	200m				
Section Times	0:58.88 [4] (0:14.08)	0:44.80 [5] (0:11.00)	0:33.80 [5] (0:11.31)	0:22.49 [5] (0:11.11)	0:11.38 [5] (0:11.38)				
Average Speed [km/h]	51.2	65.7	63.7	64.8	63.0				
Top Speed [km/h]	69.3	67.9	66.4	66.3	64.0				
Avg. Dist. to Rail [m]	1.9	0.8	0.2	0.6	0.3				
Avg. Stride Freq. [Hz]	2.4	2.5	2.4	2.5	2.4				
Avg. Stride Length [m]	6.6	7.6	7.5	7.2	6.9				





Report Created: Sun 12 May 2024 17:55 GMT+10

Ranking at each section and finish []

No data available at this section -0----

No data available NA

1	

Т

Horse/Jockey Name	Green Label
Final Rank	5
Fastest Section Time (Section)	0:11.13 (800m)
Top Speed [km/h] (Section)	68.6 (Overall)
Race State	Finished



Sunshine Coast Poly Track QLD Professional Race 1: THE PUMP HOUSE QTIS Two-Year-Old Handicap -1000m 12 May 2024 - 12:45

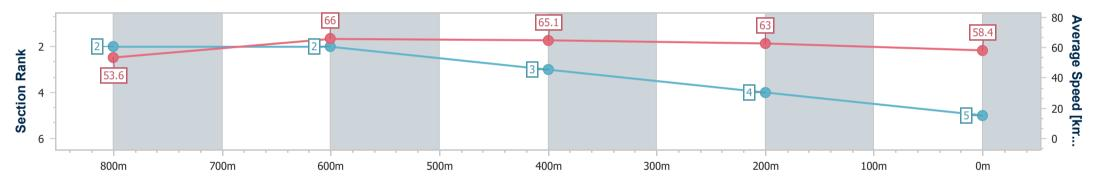


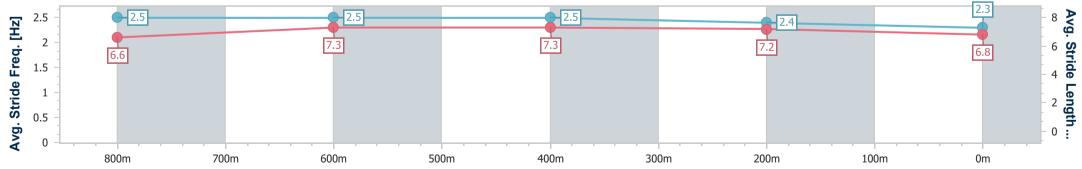
Page 6/7

data processed by

Track Rating: Synthetic, Weather: Overcast, Rail Position: True

Section	Overall	800m	600m	400m	200m				
Section Times	0:59.67 [5] (0:13.44)	0:46.23 [2] (0:11.13)	0:35.10 [2] (0:11.41)	0:23.69 [3] (0:11.42)	0:12.27 [4] (0:12.27)				
Average Speed [km/h]	53.6	66.0	65.1	63.0	58.4				
Top Speed [km/h]	68.6	67.9	66.6	65.4	59.9				
Avg. Dist. to Rail [m]	4.5	2.9	4.5	6.2	4.6				
Avg. Stride Freq. [Hz]	2.5	2.5	2.5	2.4	2.3				
Avg. Stride Length [m]	6.6	7.3	7.3	7.2	6.8				





Report Created: Sun 12 May 2024 17:55 GMT+10

[] Ranking at each section and finish

-:--- No data available at this section

Horse/Jockey Name	Mishani Fire
Final Rank	2147483647
Fastest Section Time (Section)	0:00.00 (Overall)
Top Speed [km/h] (Section)	
Race State	DidNotFinish



Sunshine Coast Poly Track QLD Professional Race 1: THE PUMP HOUSE QTIS Two-Year-Old Handicap -1000m 12 May 2024 - 12:45



Page 7/7

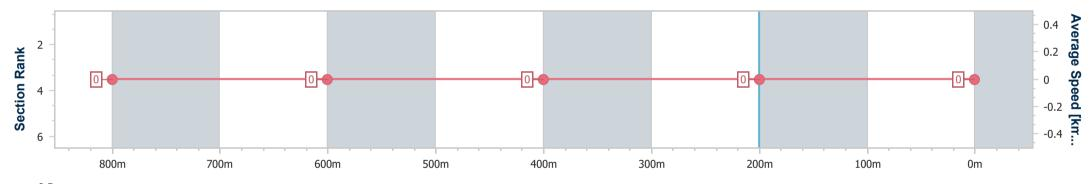
TRIPLESDATA

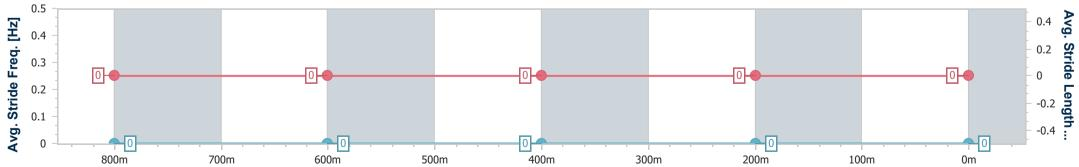
Track Rating: Synthetic, Weather: Overcast, Rail Position: True

data processed by

(711)

Section	Overall	800m	600m	400m	200m
Section Times	-:	-:	-:	-:	-:
Average Speed [km/h]	0.0	0.0	0.0	0.0	0.0
Top Speed [km/h]					
Avg. Dist. to Rail [m]	0.0	0.0	0.0	0.0	0.0
Avg. Stride Freq. [Hz]					,-
Avg. Stride Length [m]					





Report Created: Sun 12 May 2024 17:55 GMT+10

[] Ranking at each section and finish

-:--- No data available at this section



Race 2: I LOVE TURF Maiden Handicap - 1000m

12 May 2024 - 13:21



Track Rating: Synthetic, Weather: Overcast, Rail Position: True

Sectio Field		5				Overall 0:58.59 (0:13.44)	800m 0:45.15 (0:11.23)	600m 0:33.92 (0:11.26)	400m 0:22.66 (0:11.00)	200m 0:11.66 (0:11.66)		Last 600m 0:33.92	
Rank	TAE	3 Horse/Jockey	Barrier	Top Speed [km/h]	Fastest Section						Margin		Distance Travelled [m]
1	2	TARGETED	1	67.4	0:11.00	0:58.59 [1]	0:45.12 [2]	0:33.92 [1]	0:22.66 [1]	0:11.66 [1]	0:58.59	0:33.92	
		Cody Collis		Overall	400m	(0:13.47)	(0:11.20)	(0:11.26)	(0:11.00)	(0:11.66)			
2	10	ISLAND LADY	5	67.8	0:11.09	0:59.06 [2]	0:45.32 [6]	0:34.23 [5]	0:22.91 [2]	0:11.78 [2]	2.5L	0:34.23	+3
		Minonette Kennedy		Overall	800m	(0:13.74)	(0:11.09)	(0:11.32)	(0:11.13)	(0:11.78)			
3	3	MIDNIGHT MADNESS	9	65.8	0:11.37	0:59.53 [3]	0:45.85 [5]	0:34.44 [7]	0:23.07 [7]	0:11.64 [5]	5.3L	0:34.44	+3
		Jackson Murphy		Overall	600m	(0:13.68)	(0:11.41)	(0:11.37)	(0:11.43)	(0:11.64)			
4	5	RICHKISS	6	69.0	0:11.24	0:59.74 [4]	0:45.98 [7]	0:34.74 [6]	0:23.45 [5]	0:12.08 [3]	6.6L	0:34.74	+0
		Nikki Olzard		800m	800m	(0:13.76)	(0:11.24)	(0:11.29)	(0:11.37)	(0:12.08)			
5	8	BEHIND THE SCENES	4	68.3	0:11.30	0:59.75 [5]	0:46.31 [1]	0:35.01 [2]	0:23.42 [6]	0:11.97 [4]	6.7L	0:35.01	+17
		Hannah Phillips		800m	800m	(0:13.44)	(0:11.30)	(0:11.59)	(0:11.45)	(0:11.97)			
6	11	MEET IN BRAZIL	2	67.0	0:11.29	1:00.19 [6]	0:46.69 [3]	0:35.40 [4]	0:23.92 [4]	0:12.26 [6]	9.2L	0:35.40	+8
		Lilli Barr		Overall	800m	(0:13.50)	(0:11.29)	(0:11.48)	(0:11.66)	(0:12.26)			
7	9	BLESSED DAY	10	67.3	0:11.31	1:00.31 [7]	0:46.26 [9]	0:34.95 [9]	0:23.62 [9]	0:12.11 [8]	9.7L	0:34.95	+9
		Madeleine Wishart		800m	800m	(0:14.05)	(0:11.31)	(0:11.33)	(0:11.51)	(0:12.11)			
8	7	ALCAMO BEACH	3	67.3	0:11.23	1:00.49 [8]	0:46.96 [4]	0:35.73 [3]	0:24.28 [3]	0:12.43 [7]	10.7L	0:35.73	+8
		Samantha Collett		Overall	800m	(0:13.53)	(0:11.23)	(0:11.45)	(0:11.85)	(0:12.43)			
9	1	ARTZ ON FIRE	7	66.8	0:11.34	1:00.78 [9]	0:46.94 [8]	0:35.60 [8]	0:24.16 [8]	0:12.48 [9]	12.2L	0:35.60	+5
		Morgan Butler		Overall	800m	(0:13.84)	(0:11.34)	(0:11.44)	(0:11.68)	(0:12.48)			

Scratched: Daitanna (#4), Lord Louison (#6)

Report Created: Sun 12 May 2024 18:09 GMT+10 (Note: Timing is based on position data)

[] Ranking at each section and finish

-:--- No data available at this section

NA No data available

SCN Saddle cloth number DNF Did not finish

DNT Did not track



Page 1/10

Targeted
1
0:11.00 (400m)
67.4 (Overall)
Finished

Race 2: I LOVE TURF Maiden Handicap - 1000m



Page 2/10

TRIPLESDATA

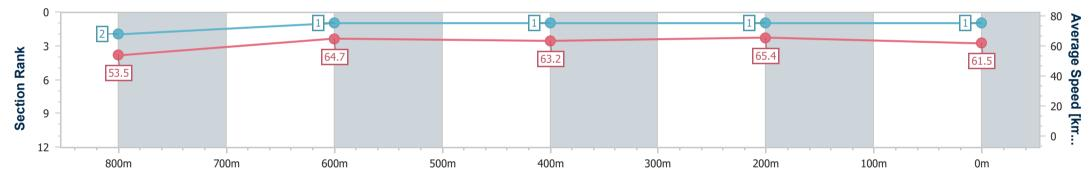
12 May 2024 - 13:21 Track Rating: Synthetic, Weather: Overcast, Rail Position: True

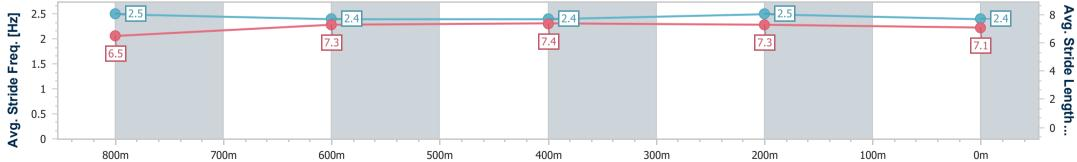
data processed by

(1)

Section	Overall	800m	600m	400m	200m
Section Times	0:58.59 [1] (0:13.47)	0:45.12 [2] (0:11.20)	0:33.92 [1] (0:11.26)	0:22.66 [1] (0:11.00)	0:11.66 [1] (0:11.66)
Average Speed [km/h]	53.5	64.7	63.2	65.4	61.5
Top Speed [km/h]	67.4	67.2	64.8	66.9	64.6
Avg. Dist. to Rail [m]	2.7	1.1	1.6	1.0	0.3
Avg. Stride Freq. [Hz]	2.5	2.4	2.4	2.5	2.4
Avg. Stride Length [m]	6.5	7.3	7.4	7.3	7.1

RACING QUEENSLAND





Report Created: Sun 12 May 2024 18:09 GMT+10

[] Ranking at each section and finish

-:--- No data available at this section

Horse/Jockey Name	Island Lady
Final Rank	2
Fastest Section Time (Section)	0:11.09 (800m)
Top Speed [km/h] (Section)	67.8 (Overall)
Race State	Finished

Race 2: I LOVE TURF Maiden Handicap - 1000m



Page 3/10

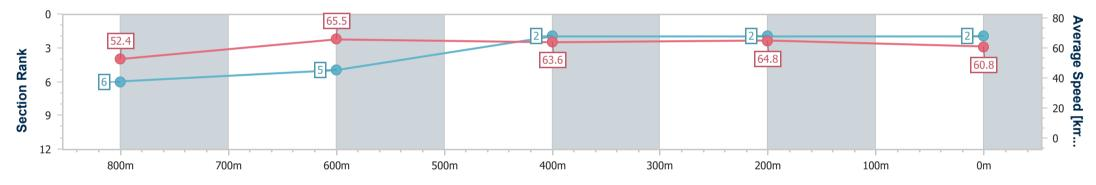
TRIPLESDATA

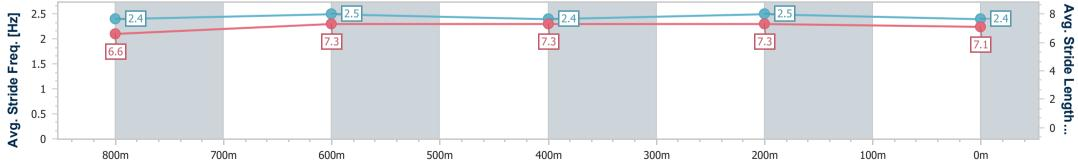
data processed by

12 May 2024 - 13:21 Track Rating: Synthetic, Weather: Overcast, Rail Position: True

Section	Overall	800m	600m	400m	200m
Section Times	0:59.06 [2] (0:13.74)	0:45.32 [6] (0:11.09)	0:34.23 [5] (0:11.32)	0:22.91 [2] (0:11.13)	0:11.78 [2] (0:11.78)
Average Speed [km/h]	52.4	65.5	63.6	64.8	60.8
Top Speed [km/h]	67.8	67.6	64.9	66.1	63.1
Avg. Dist. to Rail [m]	4.1	1.1	0.5	2.4	2.8
Avg. Stride Freq. [Hz]	2.4	2.5	2.4	2.5	2.4
Avg. Stride Length [m]	6.6	7.3	7.3	7.3	7.1

RACING QUEENSLAND





Report Created: Sun 12 May 2024 18:09 GMT+10

[] Ranking at each section and finish

-:--- No data available at this section

5	

Horse/Jockey Name	Midnight Madness
Final Rank	3
Fastest Section Time (Section)	0:11.37 (600m)
Top Speed [km/h] (Section)	65.8 (Overall)
Race State	Finished

Race 2: I LOVE TURF Maiden Handicap - 1000m



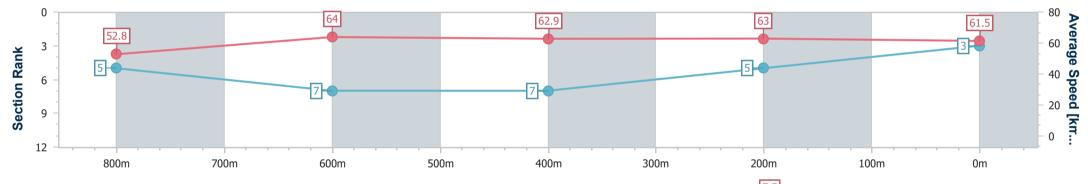
Page 4/10

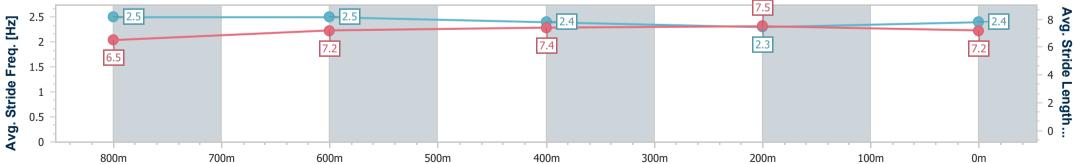
data processed by

12 May 2024 - 13:21 Track Rating: Synthetic, Weather: Overcast, Rail Position: True

Section	Overall	800m	600m	400m	200m
Section Times	0:59.53 [3] (0:13.68)	0:45.85 [5] (0:11.41)	0:34.44 [7] (0:11.37)	0:23.07 [7] (0:11.43)	0:11.64 [5] (0:11.64)
Average Speed [km/h]	52.8	64.0	62.9	63.0	61.5
Top Speed [km/h]	65.8	65.4	65.3	64.7	63.2
Avg. Dist. to Rail [m]	8.0	2.2	1.2	0.5	2.6
Avg. Stride Freq. [Hz]	2.5	2.5	2.4	2.3	2.4
Avg. Stride Length [m]	6.5	7.2	7.4	7.5	7.2

RACING QUEENSLAND





Report Created: Sun 12 May 2024 18:09 GMT+10

[] Ranking at each section and finish

-:--- No data available at this section

Richkiss
4
0:11.24 (800m)
69.0 (800m)
Finished

Race 2: I LOVE TURF Maiden Handicap - 1000m



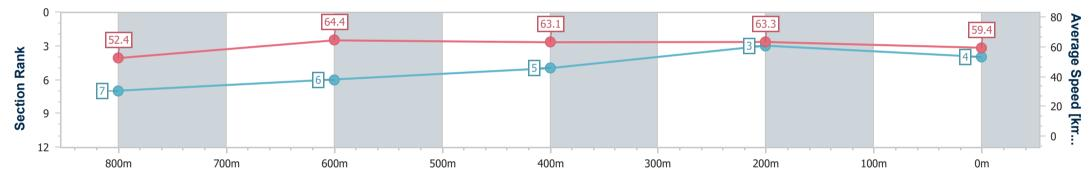
Page 5/10

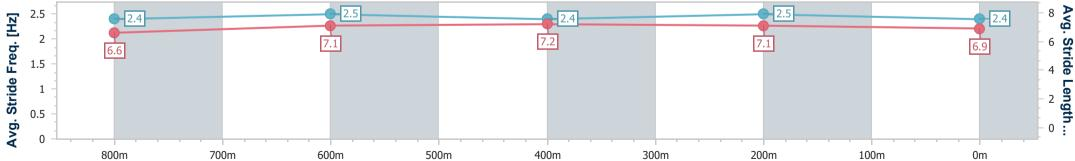
data processed by

12 May 2024 - 13:21 Track Rating: Synthetic, Weather: Overcast, Rail Position: True

Section	Overall	800m	600m	400m	200m
Section Times	0:59.74 [4] (0:13.76)	0:45.98 [7] (0:11.24)	0:34.74 [6] (0:11.29)	0:23.45 [5] (0:11.37)	0:12.08 [3] (0:12.08)
Average Speed [km/h]	52.4	64.4	63.1	63.3	59.4
Top Speed [km/h]	69.0	69.0	64.4	64.2	61.6
Avg. Dist. to Rail [m]	4.6	0.9	1.4	0.9	1.3
Avg. Stride Freq. [Hz]	2.4	2.5	2.4	2.5	2.4
Avg. Stride Length [m]	6.6	7.1	7.2	7.1	6.9

RACING QUEENSLAND





Report Created: Sun 12 May 2024 18:09 GMT+10

[] Ranking at each section and finish

-:--- No data available at this section

Behind The Scenes
5
0:11.30 (800m)
68.3 (800m)
Finished

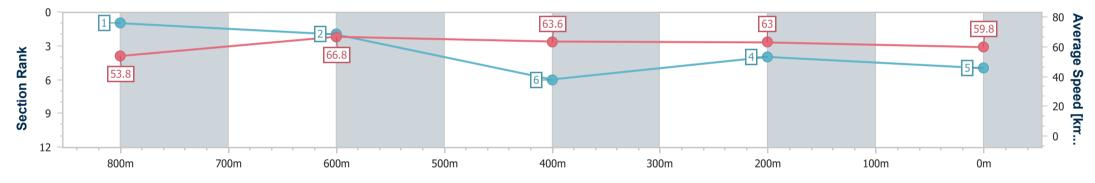
Race 2: I LOVE TURF Maiden Handicap - 1000m

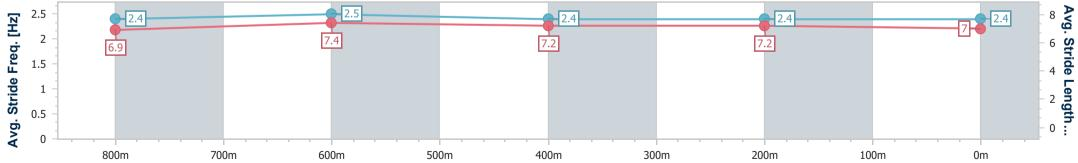


12 May 2024 - 13:21 Track Rating: Synthetic, Weather: Overcast, Rail Position: True

Section	Overall	800m	600m	400m	200m
Section Times	0:59.75 [5] (0:13.44)	0:46.31 [1] (0:11.30)	0:35.01 [2] (0:11.59)	0:23.42 [6] (0:11.45)	0:11.97 [4] (0:11.97)
Average Speed [km/h]	53.8	66.8	63.6	63.0	59.8
Top Speed [km/h]	67.3	68.3	65.8	64.0	62.7
Avg. Dist. to Rail [m]	6.2	7.1	3.3	4.8	6.3
Avg. Stride Freq. [Hz]	2.4	2.5	2.4	2.4	2.4
Avg. Stride Length [m]	6.9	7.4	7.2	7.2	7.0

RACING QUEENSLAND





Report Created: Sun 12 May 2024 18:09 GMT+10

[] Ranking at each section and finish

-:--- No data available at this section

NA No data available



Page 6/10

Horse/Jockey Name	Meet In Brazil
Final Rank	6
Fastest Section Time (Section)	0:11.29 (800m)
Top Speed [km/h] (Section)	67.0 (Overall)
Race State	Finished

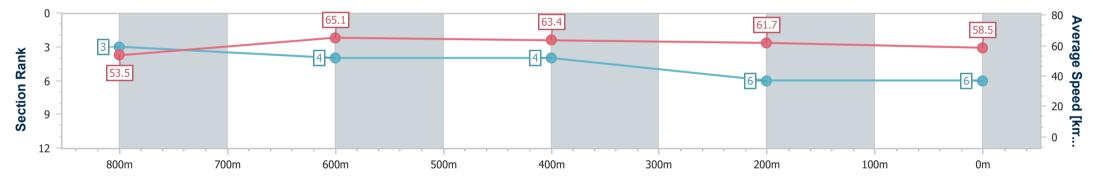
Race 2: I LOVE TURF Maiden Handicap - 1000m

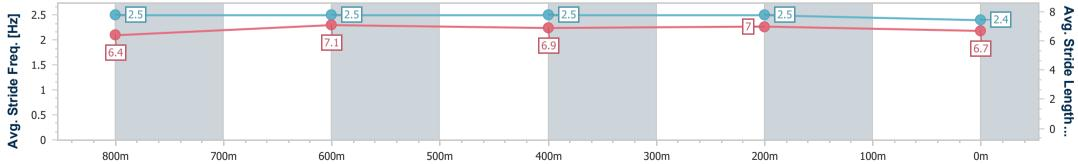


12 May 2024 - 13:21 Track Rating: Synthetic, Weather: Overcast, Rail Position: True

Section	Overall	800m	600m	400m	200m
Section Times	1:00.19 [6] (0:13.50)	0:46.69 [3] (0:11.29)	0:35.40 [4] (0:11.48)	0:23.92 [4] (0:11.66)	0:12.26 [6] (0:12.26)
Average Speed [km/h]	53.5	65.1	63.4	61.7	58.5
Top Speed [km/h]	67.0	66.6	64.8	63.0	59.9
Avg. Dist. to Rail [m]	3.5	3.2	1.6	3.2	5.4
Avg. Stride Freq. [Hz]	2.5	2.5	2.5	2.5	2.4
Avg. Stride Length [m]	6.4	7.1	6.9	7.0	6.7

RACING QUEENSLAND





Report Created: Sun 12 May 2024 18:09 GMT+10

[] Ranking at each section and finish

-:--- No data available at this section

NA No data available



Page 7/10

Blessed Day
7
0:11.31 (800m)
67.3 (800m)
Finished

Race 2: I LOVE TURF Maiden Handicap - 1000m



Page 8/10

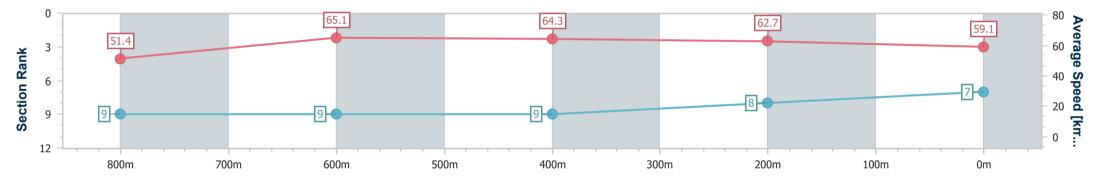
TRIPLESDATA

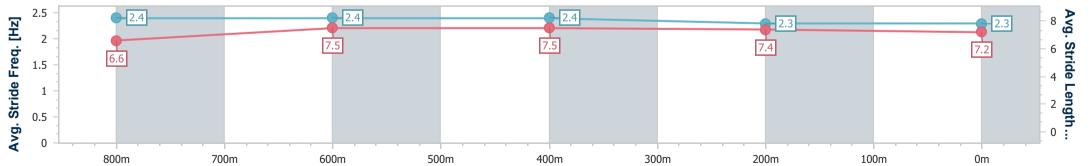
data processed by

12 May 2024 - 13:21 Track Rating: Synthetic, Weather: Overcast, Rail Position: True

Section	Overall	800m	600m	400m	200m
Section Times	1:00.31 [7] (0:14.05)	0:46.26 [9] (0:11.31)	0:34.95 [9] (0:11.33)	0:23.62 [9] (0:11.51)	0:12.11 [8] (0:12.11)
Average Speed [km/h]	51.4	65.1	64.3	62.7	59.1
Top Speed [km/h]	66.7	67.3	65.3	64.7	60.5
Avg. Dist. to Rail [m]	9.6	3.2	1.9	5.2	7.1
Avg. Stride Freq. [Hz]	2.4	2.4	2.4	2.3	2.3
Avg. Stride Length [m]	6.6	7.5	7.5	7.4	7.2

RACING QUEENSLAND





Report Created: Sun 12 May 2024 18:09 GMT+10

[] Ranking at each section and finish

-:--- No data available at this section

Horse/Jockey Name	Alcamo Beach
Final Rank	8
Fastest Section Time (Section)	0:11.23 (800m)
Top Speed [km/h] (Section)	67.3 (Overall)
Race State	Finished

Race 2: I LOVE TURF Maiden Handicap - 1000m



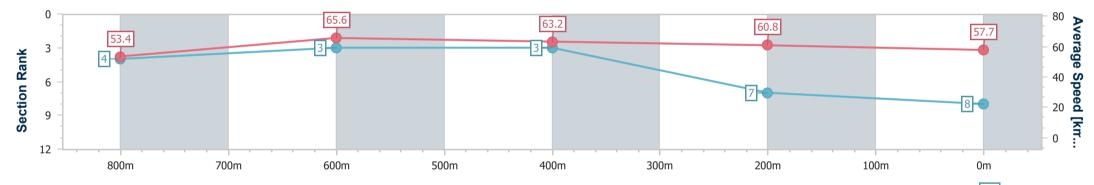
Page 9/10

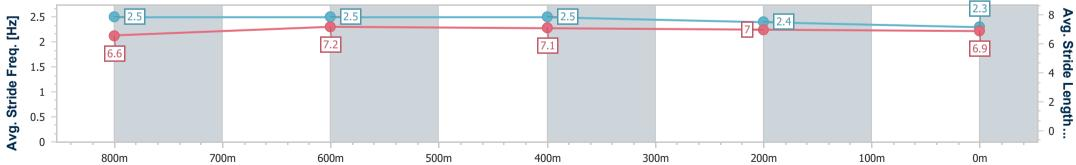
12 May 2024 - 13:21 Track Rating: Synthetic, Weather: Overcast, Rail Position: True

data processed by

Section	Overall	800m	600m	400m	200m
Section Times	1:00.49 [8] (0:13.53)	0:46.96 [4] (0:11.23)	0:35.73 [3] (0:11.45)	0:24.28 [3] (0:11.85)	0:12.43 [7] (0:12.43)
Average Speed [km/h]	53.4	65.6	63.2	60.8	57.7
Top Speed [km/h]	67.3	66.6	65.6	62.0	59.6
Avg. Dist. to Rail [m]	4.8	3.4	0.8	5.0	6.9
Avg. Stride Freq. [Hz]	2.5	2.5	2.5	2.4	2.3
Avg. Stride Length [m]	6.6	7.2	7.1	7.0	6.9

RACING QUEENSLAND





Report Created: Sun 12 May 2024 18:09 GMT+10

[] Ranking at each section and finish

-:--- No data available at this section

Horse/Jockey Name	Artz On Fire
Final Rank	9
Fastest Section Time (Section)	0:11.34 (800m)
Top Speed [km/h] (Section)	66.8 (Overall)
Race State	Finished

Race 2: I LOVE TURF Maiden Handicap - 1000m



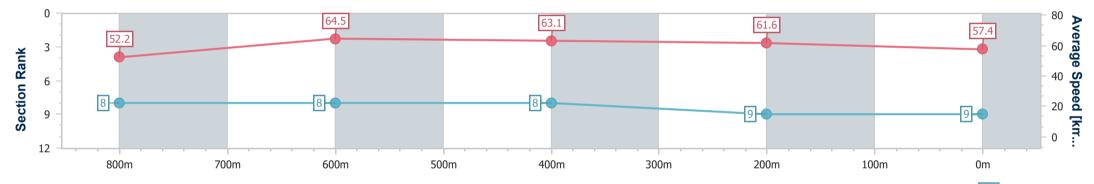
Page 10/10

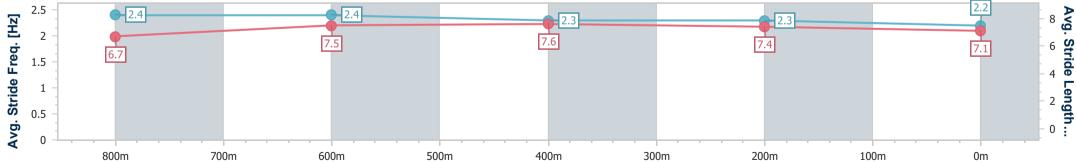
data processed by

12 May 2024 - 13:21 Track Rating: Synthetic, Weather: Overcast, Rail Position: True

Section	Overall	800m	600m	400m	200m
Section Times	1:00.78 [9] (0:13.84)	0:46.94 [8] (0:11.34)	0:35.60 [8] (0:11.44)	0:24.16 [8] (0:11.68)	0:12.48 [9] (0:12.48)
Average Speed [km/h]	52.2	64.5	63.1	61.6	57.4
Top Speed [km/h]	66.8	65.5	64.8	62.9	59.9
Avg. Dist. to Rail [m]	7.6	2.3	0.2	0.8	0.7
Avg. Stride Freq. [Hz]	2.4	2.4	2.3	2.3	2.2
Avg. Stride Length [m]	6.7	7.5	7.6	7.4	7.1

RACING QUEENSLAND





Report Created: Sun 12 May 2024 18:09 GMT+10

[] Ranking at each section and finish

-:--- No data available at this section



Race 3: LAKESIDE GLASS & ALUMINIUM Maiden Plate - 1400m

12 May 2024 - 13:55



Track Rating: Synthetic, Weather: Overcast, Rail Position: True

Secti Field		s				Overall 1:23.89 (0:13.28)	1200m 1:10.61 (0:11.03)	1000m 0:59.58 (0:11.65)	800m 0:47.93 (0:12.17)	600m 0:35.76 (0:11.73)	400m 0:24.03 (0:11.90)	Last 600m 0:35.76	
Rank	t Al	3 Horse/Jockey	Barrier	Top Speed [km/h]	Fastest Section								Distance Travelled [m]
1	12	PRETTY LITTLE LIAR	3	66.7	0:11.03	1:23.89 [1]	1:10.39 [3]	0:59.36 [3]	0:47.67 [3]	0:35.50 [4]	0:23.65 [5]	0:35.50	
		Damien Thornton		1200m	1200m	(0:13.50)	(0:11.03)	(0:11.69)	(0:12.17)	(0:11.85)	(0:11.63)		
2	8	SHADED	12	68.6	0:10.90	1:23.90 [2]	1:10.09 [9]	0:59.19 [5]	0:47.67 [4]	0:35.59 [3]	0:23.78 [4]	0:35.59	+5
		Michael Rodd		1200m	1200m	(0:13.81)	(0:10.90)	(0:11.52)	(0:12.08)	(0:11.81)	(0:11.64)		
3	2	BRAMBLE BAY	11	66.0	0:11.08	1:24.39 [3]	1:10.33 [11]	0:59.25 [11]	0:47.66 [11]	0:35.42 [10]	0:23.73 [8]	0:35.42	-1
		Jim Byrne		Overall	1200m	(0:14.06)	(0:11.08)	(0:11.59)	(0:12.24)	(0:11.69)	(0:11.60)		
4	13	AMONG US	4	67.9	0:11.04	1:24.52 [4]	1:10.87 [4]	0:59.83 [4]	0:48.14 [6]	0:36.09 [5]	0:24.45 [2]	0:36.09	-8
		Madeleine Wishart		Overall	1200m	(0:13.65)	(0:11.04)	(0:11.69)	(0:12.05)	(0:11.64)	(0:11.87)		
5	4	MARLEE'S ZANDER	5	66.5	0:11.08	1:24.57 [5]	1:10.71 [10]	0:59.63 [9]	0:47.99 [9]	0:35.92 [6]	0:24.21 [6]	0:35.92	-9
		Boris Thornton		Overall	1200m	(0:13.86)	(0:11.08)	(0:11.64)	(0:12.07)	(0:11.71)	(0:11.79)		
6	9	ANOTHERLOVELYDAY	1	68.1	0:11.05	1:24.61 [6]	1:11.33 [1]	1:00.28 [2]	0:48.54 [2]	0:36.48 [1]	0:24.75 [1]	0:36.48	-5
		Emily Lang		1200m	1200m	(0:13.28)	(0:11.05)	(0:11.74)	(0:12.06)	(0:11.73)	(0:12.00)		
7	7	ALWAYS SPLIT TENS	2	68.2	0:10.93	1:24.96 [7]	1:11.58 [2]	1:00.65 [1]	0:49.00 [1]	0:36.81 [2]	0:24.89 [2]	0:36.81	-1
		Danny Peisley		Overall	1200m	(0:13.38)	(0:10.93)	(0:11.65)	(0:12.19)	(0:11.92)	(0:12.15)		
8	6	THE BEST BAD BOY	6	65.2	0:11.20	1:25.34 [8]	1:10.91 [12]	0:59.71 [12]	0:48.33 [12]	0:36.20 [12]	0:24.32 [10]	0:36.20	-3
		Nikki Olzard		1000m	1200m	(0:14.43)	(0:11.20)	(0:11.38)	(0:12.13)	(0:11.88)	(0:11.67)		
9	10	STANAGE BAY	8	66.2	0:11.16	1:25.35 [9]	1:11.69 [5]	1:00.53 [6]	0:48.85 [7]	0:36.67 [7]	0:24.92 [7]	0:36.67	-3
		Mark Du Plessis		1200m	1200m	(0:13.66)	(0:11.16)	(0:11.68)	(0:12.18)	(0:11.75)	(0:12.04)		
10	5	PANTHER POWER	9	66.8	0:11.17	1:25.59 [10]	1:11.85 [6]	1:00.68 [8]	0:49.03 [8]	0:36.72 [9]	0:24.61 [9]	0:36.72	+3
		Minonette Kennedy		1200m	1200m	(0:13.74)	(0:11.17)	(0:11.65)	(0:12.31)	(0:12.11)	(0:11.99)		

Scratched: Ballroom Blitz (#11)

Report Created: Sun 12 May 2024 18:16 GMT+10 (Note: Timing is based on position data)

- [] Ranking at each section and finish
- -:--- No data available at this section

NA No data available

SCN Saddle cloth number

DNF Did not finish

DNT Did not track



Page 1/16



Race 3: LAKESIDE GLASS & ALUMINIUM Maiden Plate - 1400m

12 May 2024 - 13:55



Track Rating: Synthetic, Weather: Overcast, Rail Position: True

Secti Field	on Time:	5				Overall 1:23.89 (0:13.28)	1200m 1:10.61 (0:11.03)	1000m 0:59.58 (0:11.65)	800m 0:47.93 (0:12.17)	600m 0:35.76 (0:11.73)	400m 0:24.03 (0:11.90)	Last 600m 0:35.76	
Rank	TAE	3 Horse/Jockey	Barrier	Top Speed [km/h]	Fastest Section								Distance Travelled [m]
11	3	LUCIFER THE CAT	13	67.4	0:11.15	1:27.17 [11]	1:13.42 [7]	1:02.27 [7]	0:50.83 [5]	0:38.35 [8]	0:25.84 [11]	0:38.35	+5
		Jackson Morris		Overall	1200m	(0:13.75)	(0:11.15)	(0:11.44)	(0:12.48)	(0:12.51)	(0:12.61)		
12	1	BELDEVILE	10	66.7	0:11.23	1:27.73 [12]	1:13.95 [8]	1:02.72 [10]	0:51.12 [10]	0:38.67 [11]	0:26.08 [12]	0:38.67	+9
		Shania Willis		1200m	1200m	(0:13.78)	(0:11.23)	(0:11.60)	(0:12.45)	(0:12.59)	(0:12.45)		

Scratched: Ballroom Blitz (#11)

Report Created: Sun 12 May 2024 18:16 GMT+10 (Note: Timing is based on position data)

[] Ranking at each section and finish

-:--- No data available at this section

NA No data available

SCNSaddle cloth numberDNFDid not finish

DNT Did not track



Page 2/16



Race 3: LAKESIDE GLASS & ALUMINIUM Maiden Plate - 1400m

12 May 2024 - 13:55



Track Rating: Synthetic, Weather: Overcast, Rail Position: True

Section Field		s				200m 0:12.13 (0:12.13)			Last 600m 0:35.76	
Rank	TAI	3 Horse/Jockey	Barrier	Top Speed [km/h]	Fastest Section		Margin			Distance Travelled [m]
1	12	PRETTY LITTLE LIAR	3	66.7	0:11.03	0:12.02 [3]	1:23.89		0:35.50	
		Damien Thornton		1200m	1200m	(0:12.02)				
2	8	SHADED	12	68.6	0:10.90	0:12.14 [1]	0.1L		0:35.59	+5
		Michael Rodd		1200m	1200m	(0:12.14)				
3	2	BRAMBLE BAY	11	66.0	0:11.08	0:12.13 [7]	2.9L		0:35.42	-1
		Jim Byrne		Overall	1200m	(0:12.13)				
4	13	AMONG US	4	67.9	0:11.04	0:12.58 [4]	3.4L		0:36.09	-8
		Madeleine Wishart		Overall	1200m	(0:12.58)				
5	4	MARLEE'S ZANDER	5	66.5	0:11.08	0:12.42 [5]	3.6L		0:35.92	-9
		Boris Thornton		Overall	1200m	(0:12.42)				
6	9	ANOTHERLOVELYDAY	1	68.1	0:11.05	0:12.75 [2]	3.8L		0:36.48	-5
		Emily Lang		1200m	1200m	(0:12.75)				
7	7	ALWAYS SPLIT TENS	2	68.2	0:10.93	0:12.74 [6]	5.8L		0:36.81	-1
		Danny Peisley		Overall	1200m	(0:12.74)				
8	6	THE BEST BAD BOY	6	65.2	0:11.20	0:12.65 [9]	8.1L		0:36.20	-3
		Nikki Olzard		1000m	1200m	(0:12.65)				
9	10	STANAGE BAY	8	66.2	0:11.16	0:12.88 [8]	8.2L		0:36.67	-3
		Mark Du Plessis		1200m	1200m	(0:12.88)				
10	5	PANTHER POWER	9	66.8	0:11.17	0:12.62 [10]	9.5L		0:36.72	+3
		Minonette Kennedy		1200m	1200m	(0:12.62)				

Scratched: Ballroom Blitz (#11)

Report Created: Sun 12 May 2024 18:16 GMT+10 (Note: Timing is based on position data)

- [] Ranking at each section and finish
- -:--.-- No data available at this section

NA No data available

SCNSaddle cloth numberDNFDid not finish

DNT Did not track



Page 3/16



Race 3: LAKESIDE GLASS & ALUMINIUM Maiden Plate - 1400m

12 May 2024 - 13:55



Track Rating: Synthetic, Weather: Overcast, Rail Position: True

Section Field		5				200m 0:12.13 (0:12.13)			Last 600m 0:35.76	
Rank	TAB	B Horse/Jockey	Barrier	Top Speed [km/h]	Fastest Section		Margin			Distance Travelled [m]
11	3	LUCIFER THE CAT	13	67.4	0:11.15	0:13.23 [11]	18.5L		0:38.35	+5
		Jackson Morris		Overall	1200m	(0:13.23)				
12	1	BELDEVILE	10	66.7	0:11.23	0:13.63 [12]	21.8L		0:38.67	+9
		Shania Willis		1200m	1200m	(0:13.63)				

Scratched: Ballroom Blitz (#11)

Report Created: Sun 12 May 2024 18:16 GMT+10 (Note: Timing is based on position data)

[] Ranking at each section and finish

-:--- No data available at this section

NA No data available

SCNSaddle cloth numberDNFDid not finish

DNT Did not track



Page 4/16

Horse/Jockey Name	Pretty Little Liar
Final Rank	1
Fastest Section Time (Section)	0:11.03 (1200m)
Top Speed [km/h] (Section)	66.7 (1200m)
Race State	Finished

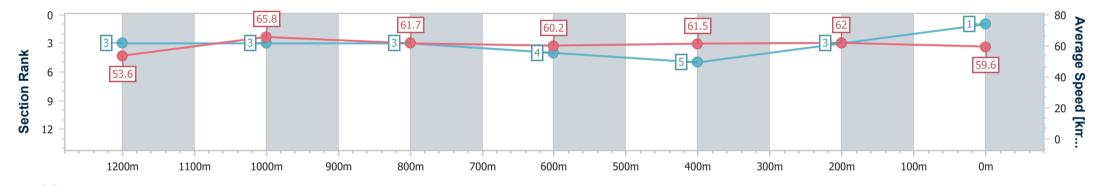
Race 3: LAKESIDE GLASS & ALUMINIUM Maiden Plate - 1400m

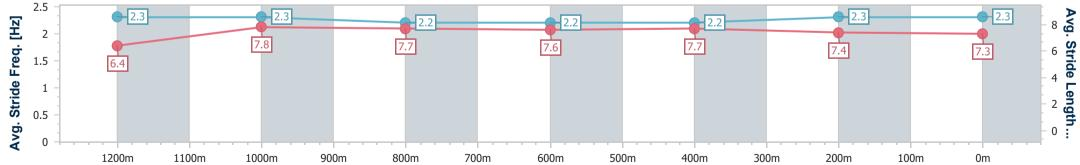


12 May 2024 - 13:55 Track Rating: Synthetic, Weather: Overcast, Rail Position: True

Section	Overall	1200m	1000m	800m	600m	400m	200m
Section Times	1:23.89 [1] (0:13.50)	1:10.39 [3] (0:11.03)	0:59.36 [3] (0:11.69)	0:47.67 [3] (0:12.17)	0:35.50 [4] (0:11.85)	0:23.65 [5] (0:11.63)	0:12.02 [3] (0:12.02)
Average Speed [km/h]	53.6	65.8	61.7	60.2	61.5	62.0	59.6
Top Speed [km/h]	66.3	66.7	64.4	62.0	62.6	63.6	61.9
Avg. Dist. to Rail [m]	4.8	3.0	3.0	2.3	2.0	4.9	3.9
Avg. Stride Freq. [Hz]	2.3	2.3	2.2	2.2	2.2	2.3	2.3
Avg. Stride Length [m]	6.4	7.8	7.7	7.6	7.7	7.4	7.3

RACING





Report Created: Sun 12 May 2024 18:16 GMT+10

[] Ranking at each section and finish

-:--- No data available at this section

NA No data available



Page 5/16

Horse/Jockey Name	Shaded
Final Rank	2
Fastest Section Time (Section)	0:10.90 (1200m)
Top Speed [km/h] (Section)	68.6 (1200m)
Race State	Finished

Race 3: LAKESIDE GLASS & ALUMINIUM Maiden Plate - 1400m

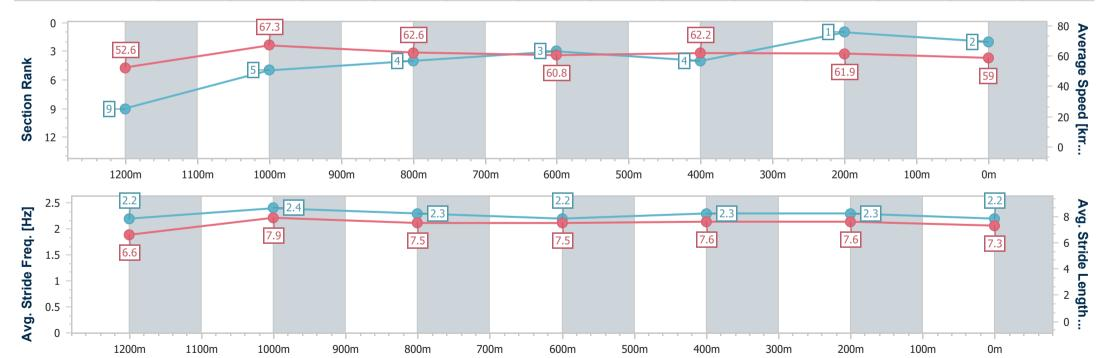


12 May 2024 - 13:55 Track Rating: Synthetic, Weather: Overcast, Rail Position: True

Section	Overall	1200m	1000m	800m	600m	400m	200m	
Section Times	1:23.90 [(0:13.81		0:59.19 [5] (0:11.52)	0:47.67 [4] (0:12.08)	0:35.59 [3] (0:11.81)	0:23.78 [4] (0:11.64)	0:12.14 [1] (0:12.14)	
Average Speed [km	n/h] 52.6	67.3	62.6	60.8	62.2	61.9	59.0	
Top Speed [km/h] 67.3	68.6	64.7	62.1	62.9	62.6	60.5	
Avg. Dist. to Rail [r	m] 10.7	5.6	3.9	3.1	2.8	4.1	2.9	
Avg. Stride Freq. [H	Hz] 2.2	2.4	2.3	2.2	2.3	2.3	2.2	
Avg. Stride Length	[m] 6.6	7.9	7.5	7.5	7.6	7.6	7.3	

Ĵ

RACING



Report Created: Sun 12 May 2024 18:16 GMT+10

[] Ranking at each section and finish

-:--- No data available at this section

NA No data available



Page 6/16

Horse/Jockey Name	Bramble Bay
Final Rank	3
Fastest Section Time (Section)	0:11.08 (1200m)
Top Speed [km/h] (Section)	66.0 (Overall)
Race State	Finished

Sunshine Coast Poly Track QLD Professional

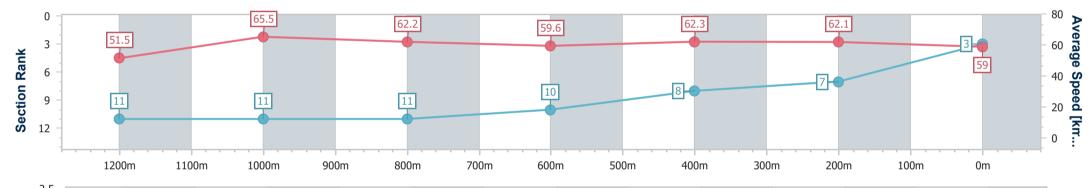
Race 3: LAKESIDE GLASS & ALUMINIUM Maiden Plate - 1400m

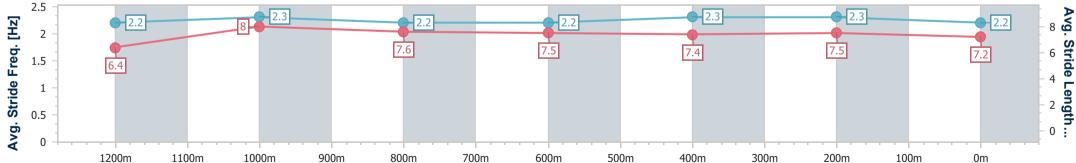


12 May 2024 - 13:55 Track Rating: Synthetic, Weather: Overcast, Rail Position: True

Section	Overall	1200m	1000m	800m	600m	400m	200m
Section Times	1:24.39 [3] (0:14.06)	1:10.33 [11] (0:11.08)	0:59.25 [11] (0:11.59)	0:47.66 [11] (0:12.24)	0:35.42 [10] (0:11.69)	0:23.73 [8] (0:11.60)	0:12.13 [7] (0:12.13)
Average Speed [km/h]	51.5	65.5	62.2	59.6	62.3	62.1	59.0
Top Speed [km/h]	66.0	65.9	64.9	62.3	62.8	62.4	61.3
Avg. Dist. to Rail [m]	8.5	2.8	2.2	2.1	1.5	6.3	6.2
Avg. Stride Freq. [Hz]	2.2	2.3	2.2	2.2	2.3	2.3	2.2
Avg. Stride Length [m]	6.4	8.0	7.6	7.5	7.4	7.5	7.2

Ő





Report Created: Sun 12 May 2024 18:16 GMT+10

[] Ranking at each section and finish

No data available at this section -0----

NA No data available



Page 7/16

Horse/Jockey Name	Among Us
Final Rank	4
Fastest Section Time (Section)	0:11.04 (1200m)
Top Speed [km/h] (Section)	67.9 (Overall)
Race State	Finished

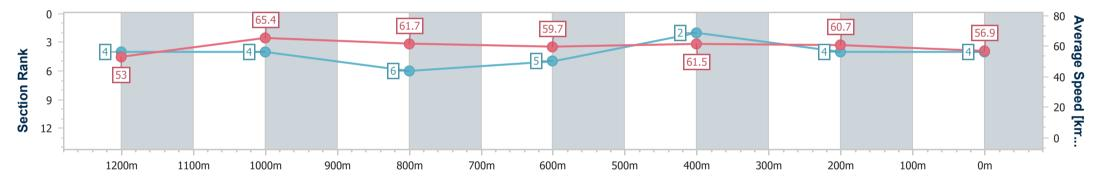
Sunshine Coast Poly Track QLD Professional

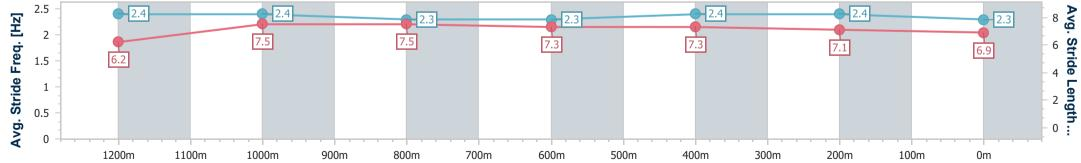
Race 3: LAKESIDE GLASS & ALUMINIUM Maiden Plate - 1400m



12 May 2024 - 13:55 Track Rating: Synthetic, Weather: Overcast, Rail Position: True

Section	Overall	1200m	1000m	800m	600m	400m	200m			
Section Times	1:24.52 [4] (0:13.65)	1:10.87 [4] (0:11.04)	0:59.83 [4] (0:11.69)	0:48.14 [6] (0:12.05)	0:36.09 [5] (0:11.64)	0:24.45 [2] (0:11.87)	0:12.58 [4] (0:12.58)			
Average Speed [km/h]	53.0	65.4	61.7	59.7	61.5	60.7	56.9			
Top Speed [km/h]	67.9	67.6	64.8	61.6	62.7	62.2	59.3			
Avg. Dist. to Rail [m]	5.3	2.0	2.1	0.8	0.8	1.1	2.2			
Avg. Stride Freq. [Hz]	2.4	2.4	2.3	2.3	2.4	2.4	2.3			
Avg. Stride Length [m]	6.2	7.5	7.5	7.3	7.3	7.1	6.9			





Report Created: Sun 12 May 2024 18:16 GMT+10

[] Ranking at each section and finish

No data available at this section -0----

NA No data available



Page 8/16

Horse/Jockey Name	Marlee's Zander
Final Rank	5
Fastest Section Time (Section)	0:11.08 (1200m)
Top Speed [km/h] (Section)	66.5 (Overall)
Race State	Finished

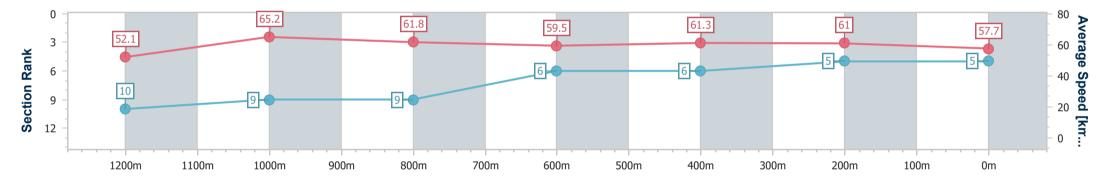
Sunshine Coast Poly Track QLD Professional

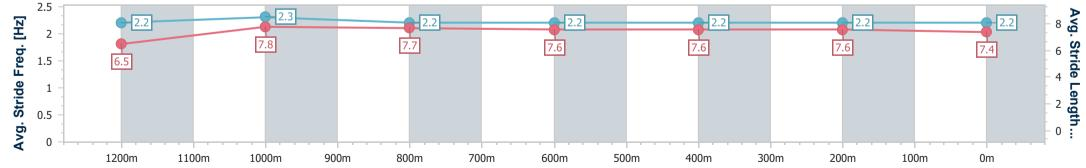
Race 3: LAKESIDE GLASS & ALUMINIUM Maiden Plate - 1400m



12 May 2024 - 13:55 Track Rating: Synthetic, Weather: Overcast, Rail Position: True

Section	Overall	1200m	1000m	800m	600m	400m	200m
Section Times	1:24.57 [5] (0:13.86)	1:10.71 [10] (0:11.08)	0:59.63 [9] (0:11.64)	0:47.99 [9] (0:12.07)	0:35.92 [6] (0:11.71)	0:24.21 [6] (0:11.79)	0:12.42 [5] (0:12.42)
Average Speed [km/h]	52.1	65.2	61.8	59.5	61.3	61.0	57.7
Top Speed [km/h]	66.5	66.0	64.3	60.9	62.0	62.3	59.4
Avg. Dist. to Rail [m]	5.4	0.9	1.0	0.8	0.8	1.4	3.2
Avg. Stride Freq. [Hz]	2.2	2.3	2.2	2.2	2.2	2.2	2.2
Avg. Stride Length [m]	6.5	7.8	7.7	7.6	7.6	7.6	7.4





Report Created: Sun 12 May 2024 18:16 GMT+10

[] Ranking at each section and finish

No data available at this section -0----

NA No data available



Page 9/16

Horse/Jockey Name	Anotherlovelyday
Final Rank	6
Fastest Section Time (Section)	0:11.05 (1200m)
Top Speed [km/h] (Section)	68.1 (1200m)
Race State	Finished

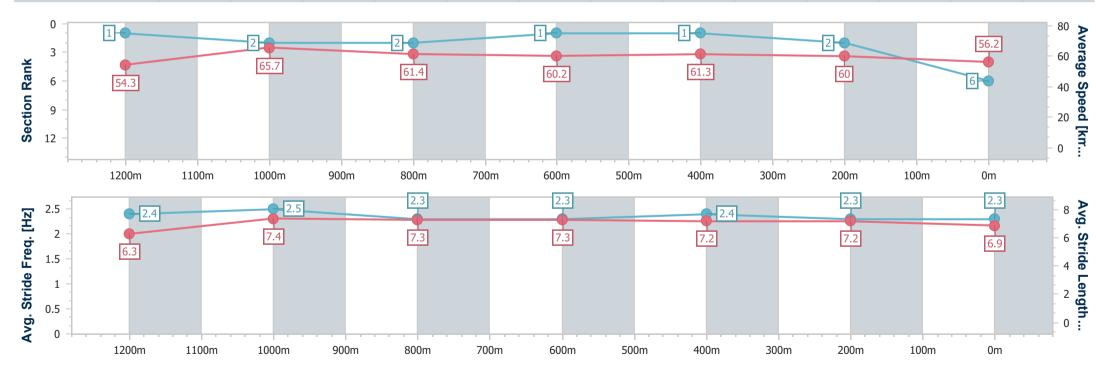
Race 3: LAKESIDE GLASS & ALUMINIUM Maiden Plate - 1400m



12 May 2024 - 13:55 Track Rating: Synthetic, Weather: Overcast, Rail Position: True

Section	Overall	1200m	1000m	800m	600m	400m	200m			
Section Times	1:24.61 [6] (0:13.28)	1:11.33 [1] (0:11.05)	1:00.28 [2] (0:11.74)	0:48.54 [2] (0:12.06)	0:36.48 [1] (0:11.73)	0:24.75 [1] (0:12.00)	0:12.75 [2] (0:12.75)			
Average Speed [km/h]	54.3	65.7	61.4	60.2	61.3	60.0	56.2			
Top Speed [km/h]	68.0	68.1	63.5	62.4	62.6	61.7	57.9			
Avg. Dist. to Rail [m]	2.5	2.9	3.3	1.3	0.2	0.2	0.2			
Avg. Stride Freq. [Hz]	2.4	2.5	2.3	2.3	2.4	2.3	2.3			
Avg. Stride Length [m]	6.3	7.4	7.3	7.3	7.2	7.2	6.9			

RACING



Report Created: Sun 12 May 2024 18:16 GMT+10

[] Ranking at each section and finish

-:--- No data available at this section

NA No data available



Page 10/16

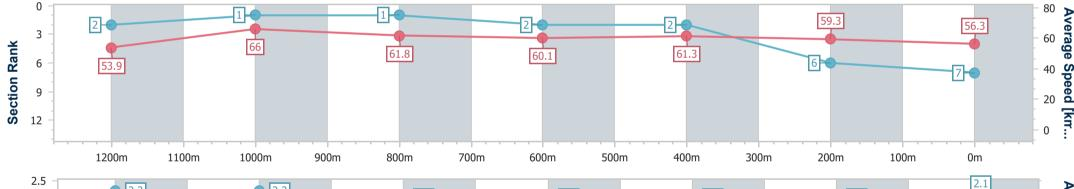
Horse/Jockey Name	Always Split Tens
Final Rank	7
Fastest Section Time (Section)	0:10.93 (1200m)
Top Speed [km/h] (Section)	68.2 (Overall)
Race State	Finished

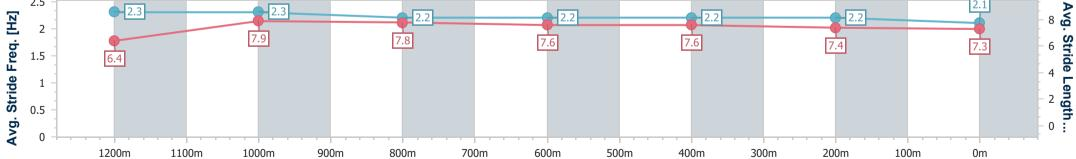
Race 3: LAKESIDE GLASS & ALUMINIUM Maiden Plate - 1400m



12 May 2024 - 13:55 Track Rating: Synthetic, Weather: Overcast, Rail Position: True

Section	Overall	1200m	1000m	800m	600m	400m	200m		
Section Times	1:24.96 [7] (0:13.38)	1:11.58 [2] (0:10.93)	1:00.65 [1] (0:11.65)	0:49.00 [1] (0:12.19)	0:36.81 [2] (0:11.92)	0:24.89 [2] (0:12.15)	0:12.74 [6] (0:12.74)		
Average Speed [km/	'h] 53.9	66.0	61.8	60.1	61.3	59.3	56.3		
Top Speed [km/h]	68.2	67.7	64.5	62.1	62.2	60.9	57.9		
Avg. Dist. to Rail [m	n] 2.8	1.3	2.2	2.6	2.3	3.9	4.7		
Avg. Stride Freq. [H	z] 2.3	2.3	2.2	2.2	2.2	2.2	2.1		
Avg. Stride Length [m] 6.4	7.9	7.8	7.6	7.6	7.4	7.3		





Report Created: Sun 12 May 2024 18:16 GMT+10

[] Ranking at each section and finish

-:--- No data available at this section

NA No data available



Page 11/16

	Horse/Jockey Name	The Best Bad Boy
	Final Rank	8
	Fastest Section Time (Section)	0:11.20 (1200m)
	Top Speed [km/h] (Section)	65.2 (1000m)
	Race State	Finished

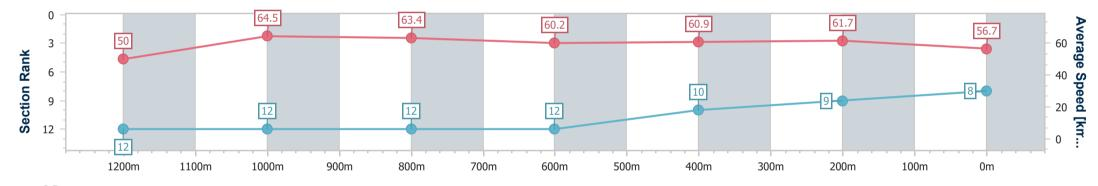
Race 3: LAKESIDE GLASS & ALUMINIUM Maiden Plate - 1400m

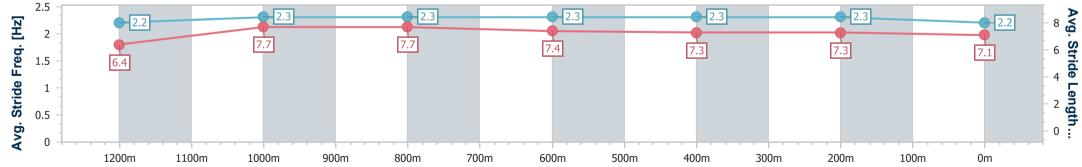


12 May 2024 - 13:55 Track Rating: Synthetic, Weather: Overcast, Rail Position: True

Section	Overall	1200m	1000m	800m	600m	400m	200m			
Section Times	1:25.34 [8] (0:14.43)	1:10.91 [12] (0:11.20)	0:59.71 [12] (0:11.38)	0:48.33 [12] (0:12.13)	0:36.20 [12] (0:11.88)	0:24.32 [10] (0:11.67)	0:12.65 [9] (0:12.65)			
Average Speed [km/h]	50.0	64.5	63.4	60.2	60.9	61.7	56.7			
Top Speed [km/h]	64.5	65.2	65.2	61.5	62.2	63.3	59.1			
Avg. Dist. to Rail [m]	5.9	1.6	1.7	2.0	1.0	0.3	0.5			
Avg. Stride Freq. [Hz]	2.2	2.3	2.3	2.3	2.3	2.3	2.2			
Avg. Stride Length [m]	6.4	7.7	7.7	7.4	7.3	7.3	7.1			

RACING QUEENSLAND





Report Created: Sun 12 May 2024 18:16 GMT+10

[] Ranking at each section and finish

-:--- No data available at this section

NA No data available



Page 12/16

Horse/Jockey Name	Stanage Bay
Final Rank	9
Fastest Section Time (Section)	0:11.16 (1200m)
Top Speed [km/h] (Section)	66.2 (1200m)
Race State	Finished

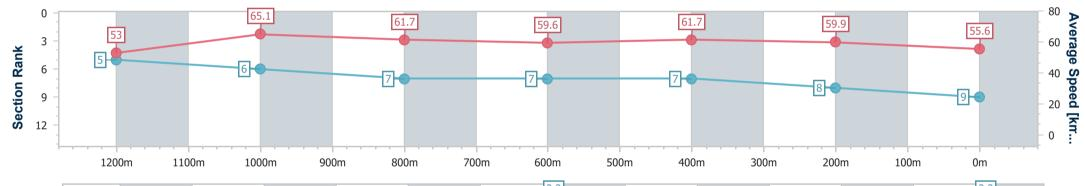
Race 3: LAKESIDE GLASS & ALUMINIUM Maiden Plate - 1400m

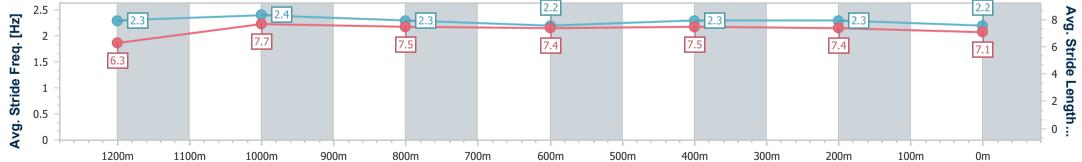


12 May 2024 - 13:55 Track Rating: Synthetic, Weather: Overcast, Rail Position: True

Section	Overall	1200m	1000m	800m	600m	400m	200m			
Section Times	1:25.35 [9] (0:13.66)	1:11.69 [5] (0:11.16)	1:00.53 [6] (0:11.68)	0:48.85 [7] (0:12.18)	0:36.67 [7] (0:11.75)	0:24.92 [7] (0:12.04)	0:12.88 [8] (0:12.88)			
Average Speed [km/h]	53.0	65.1	61.7	59.6	61.7	59.9	55.6			
Top Speed [km/h]	65.0	66.2	64.4	61.7	62.3	61.3	57.4			
Avg. Dist. to Rail [m]	6.9	3.0	2.3	0.9	1.0	3.9	3.3			
Avg. Stride Freq. [Hz]	2.3	2.4	2.3	2.2	2.3	2.3	2.2			
Avg. Stride Length [m]	6.3	7.7	7.5	7.4	7.5	7.4	7.1			

Ő





Report Created: Sun 12 May 2024 18:16 GMT+10

[] Ranking at each section and finish

-:--- No data available at this section

NA No data available



Page 13/16

Horse/Jockey Name	Panther Power
Final Rank	10
Fastest Section Time (Section)	0:11.17 (1200m)
Top Speed [km/h] (Section)	66.8 (1200m)
Race State	Finished

Sunshine Coast Poly Track QLD Professional

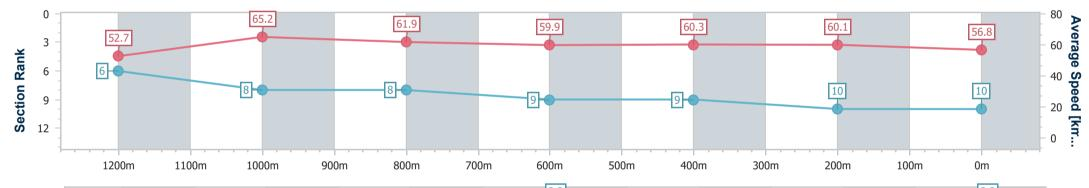
Race 3: LAKESIDE GLASS & ALUMINIUM Maiden Plate - 1400m

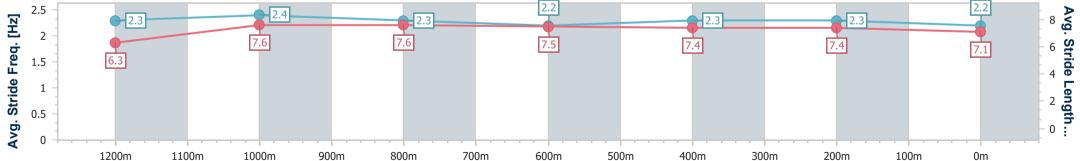


12 May 2024 - 13:55 Track Rating: Synthetic, Weather: Overcast, Rail Position: True

Section	Overall	1200m	1000m	800m	600m	400m	200m			
Section Times	1:25.59 [10] (0:13.74)	1:11.85 [6] (0:11.17)	1:00.68 [8] (0:11.65)	0:49.03 [8] (0:12.31)	0:36.72 [9] (0:12.11)	0:24.61 [9] (0:11.99)	0:12.62 [10] (0:12.62)			
Average Speed [km/h]	52.7	65.2	61.9	59.9	60.3	60.1	56.8			
Top Speed [km/h]	65.0	66.8	63.5	61.6	60.8	61.5	57.8			
Avg. Dist. to Rail [m]	7.3	4.2	4.3	3.2	2.3	3.4	2.2			
Avg. Stride Freq. [Hz]	2.3	2.4	2.3	2.2	2.3	2.3	2.2			
Avg. Stride Length [m]	6.3	7.6	7.6	7.5	7.4	7.4	7.1			

Ő





Report Created: Sun 12 May 2024 18:16 GMT+10

[] Ranking at each section and finish

No data available at this section -0----

NA No data available



Page 14/16

Horse/Jockey Name	Lucifer The Cat
Final Rank	11
Fastest Section Time (Section)	0:11.15 (1200m)
Top Speed [km/h] (Section)	67.4 (Overall)
Race State	Finished

Race 3: LAKESIDE GLASS & ALUMINIUM Maiden Plate - 1400m



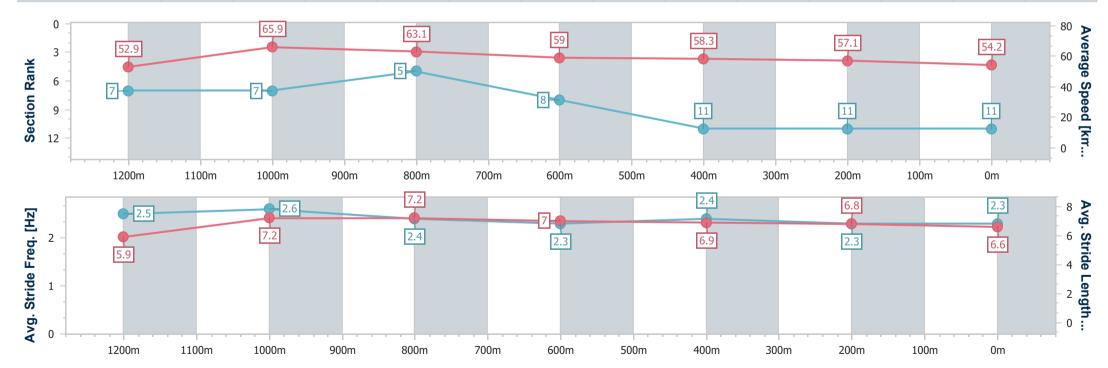
Page 15/16

data processed by

12 May 2024 - 13:55 Track Rating: Synthetic, Weather: Overcast, Rail Position: True

Section	Overall	1200m	1000m	800m	600m	400m	200m
Section Times	1:27.17 [11] (0:13.75)	1:13.42 [7] (0:11.15)	1:02.27 [7] (0:11.44)	0:50.83 [5] (0:12.48)	0:38.35 [8] (0:12.51)	0:25.84 [11] (0:12.61)	0:13.23 [11] (0:13.23)
Average Speed [km/h]	52.9	65.9	63.1	59.0	58.3	57.1	54.2
Top Speed [km/h]	67.4	66.9	64.6	59.8	59.5	58.1	56.9
Avg. Dist. to Rail [m]	11.6	7.3	5.4	3.3	2.0	2.1	0.6
Avg. Stride Freq. [Hz]	2.5	2.6	2.4	2.3	2.4	2.3	2.3
Avg. Stride Length [m]	5.9	7.2	7.2	7.0	6.9	6.8	6.6

Ő



Report Created: Sun 12 May 2024 18:16 GMT+10

[] Ranking at each section and finish

-:--- No data available at this section

NA No data available

|--|

Horse/Jockey Name	Beldevile
Final Rank	12
Fastest Section Time (Section)	0:11.23 (1200m)
Top Speed [km/h] (Section)	66.7 (1200m)
Race State	Finished

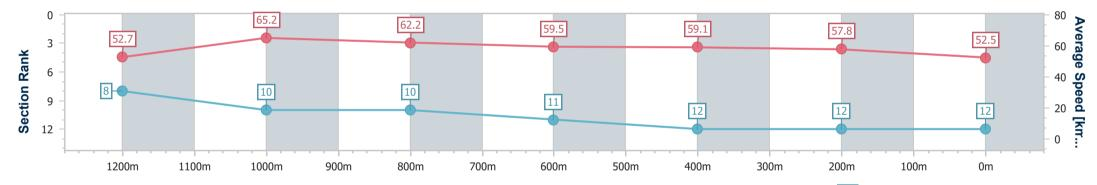
Race 3: LAKESIDE GLASS & ALUMINIUM Maiden Plate - 1400m

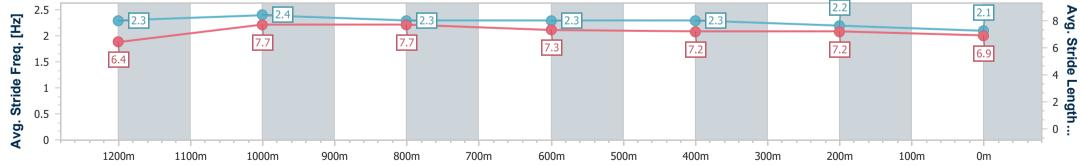


12 May 2024 - 13:55 Track Rating: Synthetic, Weather: Overcast, Rail Position: True

Section	Overall	1200m	1000m	800m	600m	400m	200m			
Section Times	1:27.73 [12] (0:13.78)	1:13.95 [8] (0:11.23)	1:02.72 [10] (0:11.60)	0:51.12 [10] (0:12.45)	0:38.67 [11] (0:12.59)	0:26.08 [12] (0:12.45)	0:13.63 [12] (0:13.63)			
Average Speed [km/h]	52.7	65.2	62.2	59.5	59.1	57.8	52.5			
Top Speed [km/h]	65.7	66.7	65.0	61.6	60.4	58.8	56.4			
Avg. Dist. to Rail [m]	9.1	5.6	4.6	4.7	4.5	5.5	5.0			
Avg. Stride Freq. [Hz]	2.3	2.4	2.3	2.3	2.3	2.2	2.1			
Avg. Stride Length [m]	6.4	7.7	7.7	7.3	7.2	7.2	6.9			

Ő





Report Created: Sun 12 May 2024 18:16 GMT+10

[] Ranking at each section and finish

-:--- No data available at this section

NA No data available



Page 16/16



Sunshine Coast Poly Track QLD Professional Race 4: LOVE & PARTNERS CHARTERED ACCOUNTANTS BENCHMARK 62 Handicap - 2000m 12 May 2024 - 14:30



Track Rating: Synthetic, Weather: Overcast, Rail Position: True

Section Field		S				Overall 2:02.66 (0:13.79)	1800m 1:48.87 (0:11.21)	1600m 1:37.66 (0:12.25)	1400m 1:25.41 (0:11.80)	1200m 1:13.61 (0:12.12)	1000m 1:01.49 (0:12.72)	800m 0:48.77 (0:12.46)	Last 600m 0:36.31	
Rank	TAE	3 Horse/Jockey	Barrier	Top Speed [km/h]	Fastest Section									Distance Travelled [m]
1	6	TAVISTORM	8	64.0	0:11.31	2:02.66 [1]	1:48.16 [6]	1:36.85 [6]	1:24.76 [6]	1:12.63 [6]	1:00.70 [6]	0:48.17 [8]	0:35.77	
		Michael Rodd		1800m	1800m	(0:14.50)	(0:11.31)	(0:12.09)	(0:12.13)	(0:11.93)	(0:12.53)	(0:12.40)		
2	2	SHADYVALE STORM	5	67.2	0:11.21	2:02.69 [2]	1:48.90 [1]	1:37.69 [1]	1:25.44 [1]	1:13.47 [3]	1:01.31 [3]	0:48.55 [3]	0:36.03	-2
		Cody Collis		1800m	1800m	(0:13.79)	(0:11.21)	(0:12.25)	(0:11.97)	(0:12.16)	(0:12.76)	(0:12.52)		
3	7	MOTAMAYIZ	3	65.5	0:11.22	2:03.86 [3]	1:49.87 [4]	1:38.65 [3]	1:26.41 [4]	1:14.41 [4]	1:02.22 [4]	0:49.53 [4]	0:37.00	-1
		Jake Bayliss		1800m	1800m	(0:13.99)	(0:11.22)	(0:12.24)	(0:12.00)	(0:12.19)	(0:12.69)	(0:12.53)		
4	3	SIR LORD	6	64.1	0:11.38	2:04.05 [4]	1:49.92 [5]	1:38.54 [5]	1:26.34 [5]	1:14.36 [5]	1:02.20 [5]	0:49.56 [7]	0:36.97	+5
		Dan McGillivray		1800m	1800m	(0:14.13)	(0:11.38)	(0:12.20)	(0:11.98)	(0:12.16)	(0:12.64)	(0:12.59)		
5	4	WORD FROM ABOVE	7	68.3	0:11.19	2:04.32 [5]	1:50.42 [2]	1:39.23 [2]	1:26.95 [3]	1:15.27 [1]	1:03.15 [1]	0:50.43 [1]	0:37.97	-4
		Jai Williams		Overall	1800m	(0:13.90)	(0:11.19)	(0:12.28)	(0:11.68)	(0:12.12)	(0:12.72)	(0:12.46)		
6	11	GINASUE	11	64.6	0:11.45	2:05.98 [6]	1:51.33 [8]	1:39.88 [8]	1:27.58 [8]	1:15.54 [8]	1:03.63 [8]	0:51.52 [5]	0:38.94	+8
		Samantha Collett		1800m	1800m	(0:14.65)	(0:11.45)	(0:12.30)	(0:12.04)	(0:11.91)	(0:12.11)	(0:12.58)		
7	10	AQUARIUS	9	64.6	0:11.32	2:06.72 [7]	1:52.15 [7]	1:40.83 [7]	1:28.68 [7]	1:16.67 [7]	1:04.61 [7]	0:52.25 [6]	0:39.61	+8
		Madeleine Wishart		1800m	1800m	(0:14.57)	(0:11.32)	(0:12.15)	(0:12.01)	(0:12.06)	(0:12.36)	(0:12.64)		
8	1	LEATHER JACKET LEW	4	66.3	0:11.33	2:07.46 [8]	1:53.49 [3]	1:42.16 [4]	1:30.21 [2]	1:18.27 [2]	1:06.14 [2]	0:53.35 [2]	0:40.66	+2
		Boris Thornton		Overall	1800m	(0:13.97)	(0:11.33)	(0:11.95)	(0:11.94)	(0:12.13)	(0:12.79)	(0:12.69)		

Scratched: Zouy's Comet (#9), Port Mourant (#5), Tiritiri (#8)

Report Created: Sun 12 May 2024 18:23 GMT+10 (Note: Timing is based on position data)

- [] Ranking at each section and finish
- -:--- No data available at this section

NA No data available

SCN Saddle cloth number DNF Did not finish

DNT Did not track



Page 1/10



Sunshine Coast Poly Track QLD Professional **Race 4: LOVE & PARTNERS CHARTERED ACCOUNTANTS BENCHMARK** 62 Handicap - 2000m 12 May 2024 - 14:30



Track Rating: Synthetic, Weather: Overcast, Rail Position: True

Section Field		5				600m 0:36.31 (0:12.26)	400m 0:24.05 (0:12.01)	200m 0:12.04 (0:12.04)		Last 600m 0:36.31	I
Rank	TAE	B Horse/Jockey	Barrier	Top Speed [km/h]	Fastest Section				Margin		Distance Travelled [m]
1	6	TAVISTORM	8	64.0	0:11.31	0:35.77 [5]	0:23.71 [3]	0:11.89 [2]	2:02.66	0:35.77	
		Michael Rodd		1800m	1800m	(0:12.06)	(0:11.82)	(0:11.89)			
2	2	SHADYVALE STORM	5	67.2	0:11.21	0:36.03 [2]	0:23.96 [2]	0:12.07 [1]	0.2L	0:36.03	-2
		Cody Collis		1800m	1800m	(0:12.07)	(0:11.89)	(0:12.07)			
3	7	MOTAMAYIZ	3	65.5	0:11.22	0:37.00 [4]	0:24.82 [4]	0:12.78 [3]	7L	0:37.00	-1
		Jake Bayliss		1800m	1800m	(0:12.18)	(0:12.04)	(0:12.78)			
4	3	SIR LORD	6	64.1	0:11.38	0:36.97 [7]	0:24.61 [5]	0:12.33 [5]	8L	0:36.97	+5
		Dan McGillivray		1800m	1800m	(0:12.36)	(0:12.28)	(0:12.33)			
5	4	WORD FROM ABOVE	7	68.3	0:11.19	0:37.97 [1]	0:25.71 [1]	0:13.22 [4]	9.5L	0:37.97	-4
		Jai Williams		Overall	1800m	(0:12.26)	(0:12.49)	(0:13.22)			
6	11	GINASUE	11	64.6	0:11.45	0:38.94 [6]	0:26.34 [7]	0:13.62 [6]	19.3L	0:38.94	+8
		Samantha Collett		1800m	1800m	(0:12.60)	(0:12.72)	(0:13.62)			
7	10	AQUARIUS	9	64.6	0:11.32	0:39.61 [8]	0:26.95 [8]	0:14.10 [7]	23.6L	0:39.61	+8
		Madeleine Wishart		1800m	1800m	(0:12.66)	(0:12.85)	(0:14.10)			
8	1	LEATHER JACKET LEW	4	66.3	0:11.33	0:40.66 [3]	0:27.97 [6]	0:14.51 [8]	27.9L	0:40.66	+2
		Boris Thornton		Overall	1800m	(0:12.69)	(0:13.46)	(0:14.51)			

Scratched: Zouy's Comet (#9), Port Mourant (#5), Tiritiri (#8)

Report Created: Sun 12 May 2024 18:23 GMT+10 (Note: Timing is based on position data)

- [] Ranking at each section and finish
- No data available at this section -0-----

NA No data available SCN Saddle cloth number DNF Did not finish

DNT

Did not track



Page 2/10

Horse/Jockey Name	Tavistorm
Final Rank	1
Fastest Section Time (Section)	0:11.31 (1800m)
Top Speed [km/h] (Section)	64.0 (1800m)
Race State	Finished

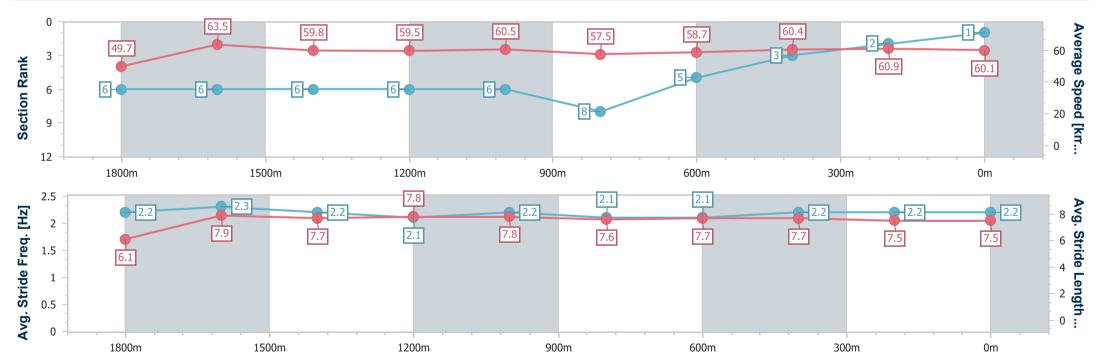
Sunshine Coast Poly Track QLD Professional

Race 4: LOVE & PARTNERS CHARTERED ACCOUNTANTS BENCHMARK 62 Handicap - 2000m



12 May 2024 - 14:30 Track Rating: Synthetic, Weather: Overcast, Rail Position: True

Section	Overall	1800m	1600m	1400m	1200m	1000m	800m	600m	400m	200m		
Section Times	2:02.66 [1] (0:14.50)	1:48.16 [6] (0:11.31)	1:36.85 [6] (0:12.09)	1:24.76 [6] (0:12.13)	1:12.63 [6] (0:11.93)	1:00.70 [6] (0:12.53)	0:48.17 [8] (0:12.40)	0:35.77 [5] (0:12.06)	0:23.71 [3] (0:11.82)	0:11.89 [2] (0:11.89)		
Average Speed [km/h]	49.7	63.5	59.8	59.5	60.5	57.5	58.7	60.4	60.9	60.1		
Top Speed [km/h]	63.6	64.0	62.8	60.3	60.8	59.7	59.7	61.0	61.7	61.0		
Avg. Dist. to Rail [m]	3.4	0.3	0.6	1.2	1.6	1.5	1.6	1.6	4.7	4.4		
Avg. Stride Freq. [Hz]	2.2	2.3	2.2	2.1	2.2	2.1	2.1	2.2	2.2	2.2		
Avg. Stride Length [m]	6.1	7.9	7.7	7.8	7.8	7.6	7.7	7.7	7.5	7.5		



Report Created: Sun 12 May 2024 18:23 GMT+10

[] Ranking at each section and finish

No data available at this section $\{a_i^*\}_{i=1,\dots,n-1}$

NA No data available



Page 3/10

Horse/Jockey Name	Shadyvale Storm
Final Rank	2
Fastest Section Time (Section)	0:11.21 (1800m)
Top Speed [km/h] (Section)	67.2 (1800m)
Race State	Finished

Race 4: LOVE & PARTNERS CHARTERED ACCOUNTANTS BENCHMARK 62 Handicap - 2000m



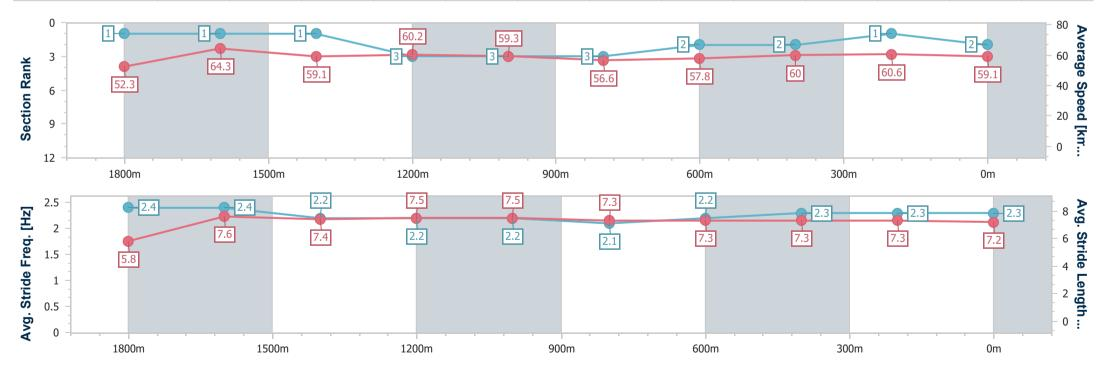
Page 4/10

TRIPLESDATA

12 May 2024 - 14:30 Track Rating: Synthetic, Weather: Overcast, Rail Position: True

data processed by

Section	Overall	1800m	1600m	1400m	1200m	1000m	800m	600m	400m	200m		
Section Times	2:02.69 [2] (0:13.79)	1:48.90 [1] (0:11.21)	1:37.69 [1] (0:12.25)	1:25.44 [1] (0:11.97)	1:13.47 [3] (0:12.16)	1:01.31 [3] (0:12.76)	0:48.55 [3] (0:12.52)	0:36.03 [2] (0:12.07)	0:23.96 [2] (0:11.89)	0:12.07 [1] (0:12.07)		
Average Speed [km/h]	52.3	64.3	59.1	60.2	59.3	56.6	57.8	60.0	60.6	59.1		
Top Speed [km/h]	66.5	67.2	60.4	60.9	60.7	57.4	60.4	60.6	61.9	59.3		
Avg. Dist. to Rail [m]	2.8	0.7	0.6	1.0	0.7	0.9	1.0	0.9	1.0	1.4		
Avg. Stride Freq. [Hz]	2.4	2.4	2.2	2.2	2.2	2.1	2.2	2.3	2.3	2.3		
Avg. Stride Length [m]	5.8	7.6	7.4	7.5	7.5	7.3	7.3	7.3	7.3	7.2		



Report Created: Sun 12 May 2024 18:23 GMT+10

[] Ranking at each section and finish

-:--- No data available at this section

NA No data available

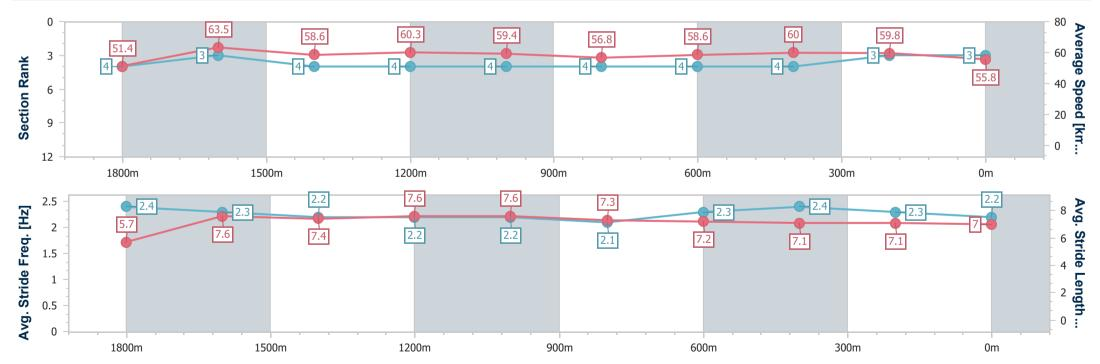
Horse/Jockey Name	Motamayiz
Final Rank	3
Fastest Section Time (Section)	0:11.22 (1800m)
Top Speed [km/h] (Section)	65.5 (1800m)
Race State	Finished

Race 4: LOVE & PARTNERS CHARTERED ACCOUNTANTS BENCHMARK 62 Handicap - 2000m



12 May 2024 - 14:30 Track Rating: Synthetic, Weather: Overcast, Rail Position: True

Section	Overall	1800m	1600m	1400m	1200m	1000m	800m	600m	400m	200m	
Section Times	2:03.86 [3] (0:13.99)	1:49.87 [4] (0:11.22)	1:38.65 [3] (0:12.24)	1:26.41 [4] (0:12.00)	1:14.41 [4] (0:12.19)	1:02.22 [4] (0:12.69)	0:49.53 [4] (0:12.53)	0:37.00 [4] (0:12.18)	0:24.82 [4] (0:12.04)	0:12.78 [3] (0:12.78)	
Average Speed [km/h]	51.4	63.5	58.6	60.3	59.4	56.8	58.6	60.0	59.8	55.8	
Top Speed [km/h]	65.1	65.5	61.1	60.9	60.6	57.6	59.9	60.8	60.9	57.9	
Avg. Dist. to Rail [m]	1.7	2.0	0.8	1.7	2.4	2.3	2.7	2.2	3.1	3.2	
Avg. Stride Freq. [Hz]	2.4	2.3	2.2	2.2	2.2	2.1	2.3	2.4	2.3	2.2	
Avg. Stride Length [m]	5.7	7.6	7.4	7.6	7.6	7.3	7.2	7.1	7.1	7.0	



Report Created: Sun 12 May 2024 18:23 GMT+10

[] Ranking at each section and finish

-:--- No data available at this section

NA No data available



Page 5/10

Horse/Jockey Name	Sir Lord
Final Rank	4
Fastest Section Time (Section)	0:11.38 (1800m)
Top Speed [km/h] (Section)	64.1 (1800m)
Race State	Finished

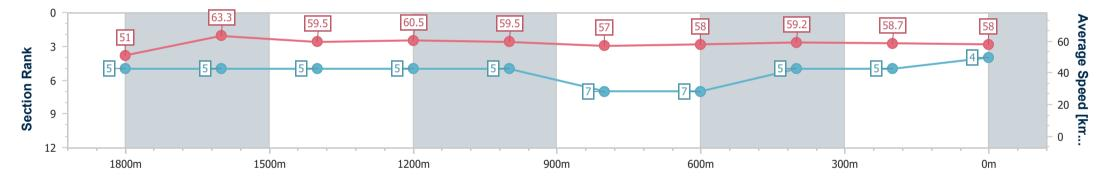
Sunshine Coast Poly Track QLD Professional

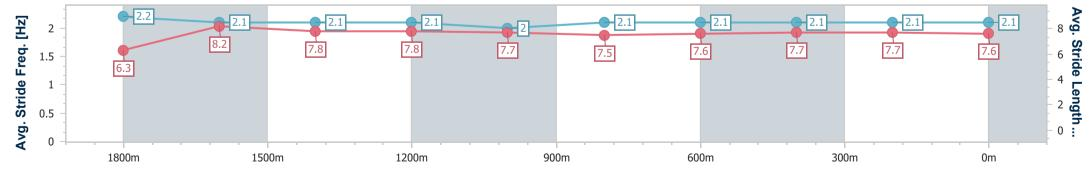
Race 4: LOVE & PARTNERS CHARTERED ACCOUNTANTS BENCHMARK 62 Handicap - 2000m



12 May 2024 - 14:30 Track Rating: Synthetic, Weather: Overcast, Rail Position: True

Section	Overall	1800m	1600m	1400m	1200m	1000m	800m	600m	400m	200m		
Section Times	2:04.05 [4] (0:14.13)	1:49.92 [5] (0:11.38)	1:38.54 [5] (0:12.20)	1:26.34 [5] (0:11.98)	1:14.36 [5] (0:12.16)	1:02.20 [5] (0:12.64)	0:49.56 [7] (0:12.59)	0:36.97 [7] (0:12.36)	0:24.61 [5] (0:12.28)	0:12.33 [5] (0:12.33)		
Average Speed [km/h]	51.0	63.3	59.5	60.5	59.5	57.0	58.0	59.2	58.7	58.0		
Top Speed [km/h]	63.6	64.1	61.9	61.4	60.6	60.1	59.3	59.9	59.3	58.7		
Avg. Dist. to Rail [m]	2.9	0.5	1.3	2.5	2.2	2.6	2.2	2.4	3.9	2.2		
Avg. Stride Freq. [Hz]	2.2	2.1	2.1	2.1	2.0	2.1	2.1	2.1	2.1	2.1		
Avg. Stride Length [m]	6.3	8.2	7.8	7.8	7.7	7.5	7.6	7.7	7.7	7.6		





Report Created: Sun 12 May 2024 18:23 GMT+10

[] Ranking at each section and finish

No data available at this section $\{a_i^*\}_{i=1,\dots,n-1}$

NA No data available

TRIPLESDATA data processed by

Page 6/10

7	

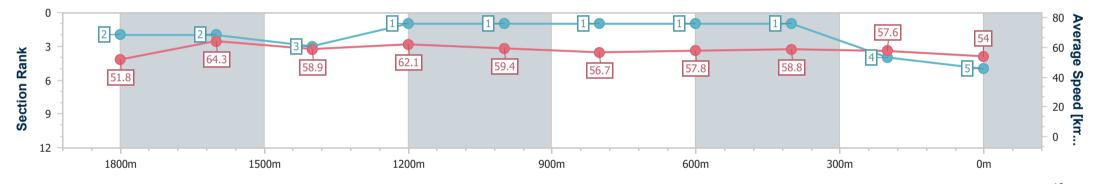
Horse/Jockey Name	Word From Above
Final Rank	5
Fastest Section Time (Section)	0:11.19 (1800m)
Top Speed [km/h] (Section)	68.3 (Overall)
Race State	Finished

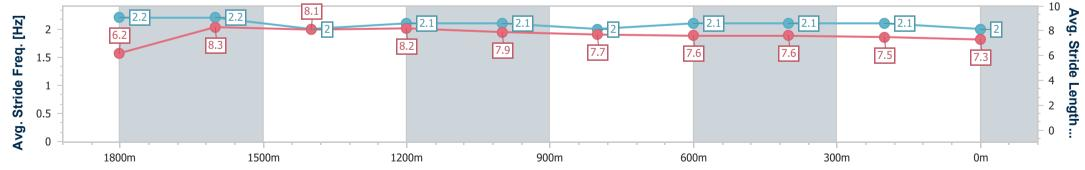
Race 4: LOVE & PARTNERS CHARTERED ACCOUNTANTS BENCHMARK 62 Handicap - 2000m



12 May 2024 - 14:30 Track Rating: Synthetic, Weather: Overcast, Rail Position: True

Section	Overall	1800m	1600m	1400m	1200m	1000m	800m	600m	400m	200m		
Section Times	2:04.32 [5] (0:13.90)	1:50.42 [2] (0:11.19)	1:39.23 [2] (0:12.28)	1:26.95 [3] (0:11.68)	1:15.27 [1] (0:12.12)	1:03.15 [1] (0:12.72)	0:50.43 [1] (0:12.46)	0:37.97 [1] (0:12.26)	0:25.71 [1] (0:12.49)	0:13.22 [4] (0:13.22)		
Average Speed [km/h]	51.8	64.3	58.9	62.1	59.4	56.7	57.8	58.8	57.6	54.0		
Top Speed [km/h]	68.3	67.4	60.4	63.6	62.7	58.3	59.3	59.4	59.4	55.3		
Avg. Dist. to Rail [m]	3.0	0.7	0.8	2.1	0.9	0.5	0.2	0.3	0.4	0.4		
Avg. Stride Freq. [Hz]	2.2	2.2	2.0	2.1	2.1	2.0	2.1	2.1	2.1	2.0		
Avg. Stride Length [m]	6.2	8.3	8.1	8.2	7.9	7.7	7.6	7.6	7.5	7.3		





Report Created: Sun 12 May 2024 18:23 GMT+10

[] Ranking at each section and finish

-:--- No data available at this section

NA No data available



Page 7/10

Horse/Jockey Name	Ginasue
Final Rank	6
Fastest Section Time (Section)	0:11.45 (1800m)
Top Speed [km/h] (Section)	64.6 (1800m)
Race State	Finished

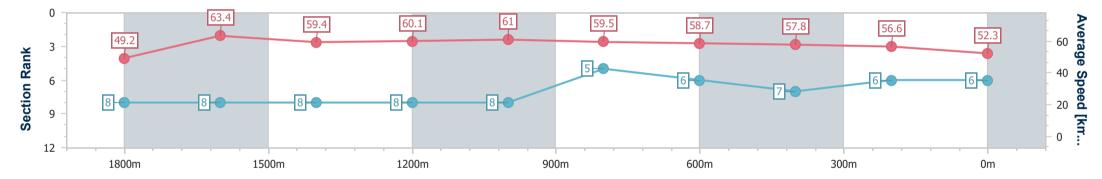
Sunshine Coast Poly Track QLD Professional

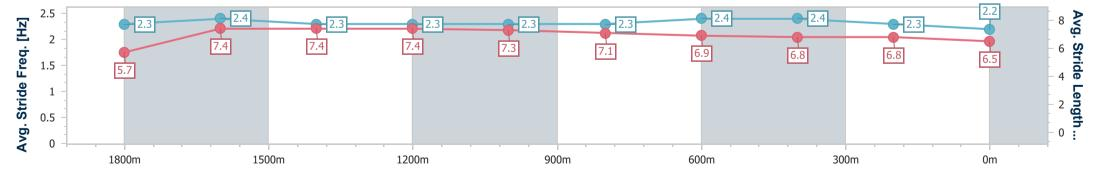
Race 4: LOVE & PARTNERS CHARTERED ACCOUNTANTS BENCHMARK 62 Handicap - 2000m



12 May 2024 - 14:30 Track Rating: Synthetic, Weather: Overcast, Rail Position: True

Section	Overall	1800m	1600m	1400m	1200m	1000m	800m	600m	400m	200m		
Section Times	2:05.98 [6] (0:14.65)	1:51.33 [8] (0:11.45)	1:39.88 [8] (0:12.30)	1:27.58 [8] (0:12.04)	1:15.54 [8] (0:11.91)	1:03.63 [8] (0:12.11)	0:51.52 [5] (0:12.58)	0:38.94 [6] (0:12.60)	0:26.34 [7] (0:12.72)	0:13.62 [6] (0:13.62)		
Average Speed [km/h]	49.2	63.4	59.4	60.1	61.0	59.5	58.7	57.8	56.6	52.3		
Top Speed [km/h]	63.1	64.6	62.7	62.2	61.8	60.5	59.5	59.8	57.8	55.2		
Avg. Dist. to Rail [m]	6.7	2.1	2.2	2.6	2.7	3.5	3.7	1.6	5.2	5.6		
Avg. Stride Freq. [Hz]	2.3	2.4	2.3	2.3	2.3	2.3	2.4	2.4	2.3	2.2		
Avg. Stride Length [m]	5.7	7.4	7.4	7.4	7.3	7.1	6.9	6.8	6.8	6.5		





Report Created: Sun 12 May 2024 18:23 GMT+10

[] Ranking at each section and finish

No data available at this section $\{a_i^*\}_{i=1,\dots,n-1}$

NA No data available

TRIPLESDATA data processed by

Page 8/10

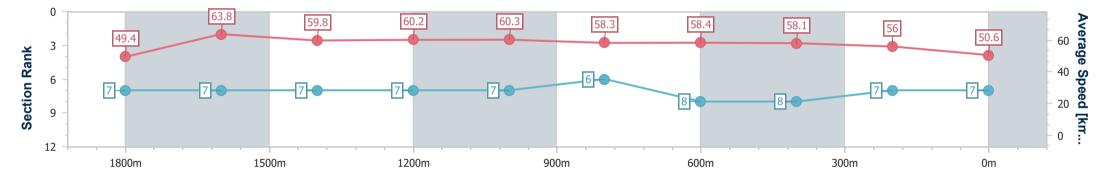
Horse/Jockey Name	Aquarius
Final Rank	7
Fastest Section Time (Section)	0:11.32 (1800m)
Top Speed [km/h] (Section)	64.6 (1800m)
Race State	Finished

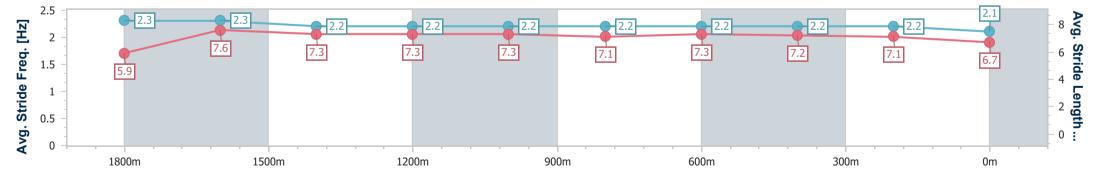
Race 4: LOVE & PARTNERS CHARTERED ACCOUNTANTS BENCHMARK 62 Handicap - 2000m



12 May 2024 - 14:30 Track Rating: Synthetic, Weather: Overcast, Rail Position: True

Section	Overall	1800m	1600m	1400m	1200m	1000m	800m	600m	400m	200m		
Section Times	2:06.72 [7] (0:14.57)	1:52.15 [7] (0:11.32)	1:40.83 [7] (0:12.15)	1:28.68 [7] (0:12.01)	1:16.67 [7] (0:12.06)	1:04.61 [7] (0:12.36)	0:52.25 [6] (0:12.64)	0:39.61 [8] (0:12.66)	0:26.95 [8] (0:12.85)	0:14.10 [7] (0:14.10)		
Average Speed [km/h]	49.4	63.8	59.8	60.2	60.3	58.3	58.4	58.1	56.0	50.6		
Top Speed [km/h]	63.5	64.6	62.7	61.3	61.3	59.2	58.7	58.7	57.4	54.1		
Avg. Dist. to Rail [m]	4.6	0.4	1.6	2.8	3.1	3.5	3.5	3.0	3.2	3.0		
Avg. Stride Freq. [Hz]	2.3	2.3	2.2	2.2	2.2	2.2	2.2	2.2	2.2	2.1		
Avg. Stride Length [m]	5.9	7.6	7.3	7.3	7.3	7.1	7.3	7.2	7.1	6.7		





Report Created: Sun 12 May 2024 18:23 GMT+10

[] Ranking at each section and finish

-:--- No data available at this section

NA No data available

Page 9/10

7	

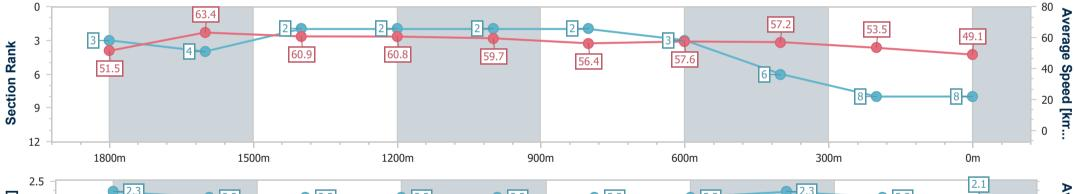
Horse/Jockey Name	Leather Jacket Lew
Final Rank	8
Fastest Section Time (Section)	0:11.33 (1800m)
Top Speed [km/h] (Section)	66.3 (Overall)
Race State	Finished

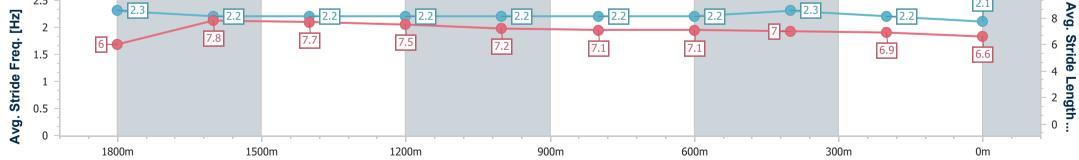
Race 4: LOVE & PARTNERS CHARTERED ACCOUNTANTS BENCHMARK 62 Handicap - 2000m



12 May 2024 - 14:30 Track Rating: Synthetic, Weather: Overcast, Rail Position: True

Section	Overall	1800m	1600m	1400m	1200m	1000m	800m	600m	400m	200m		
Section Times	2:07.46 [8] (0:13.97)	1:53.49 [3] (0:11.33)	1:42.16 [4] (0:11.95)	1:30.21 [2] (0:11.94)	1:18.27 [2] (0:12.13)	1:06.14 [2] (0:12.79)	0:53.35 [2] (0:12.69)	0:40.66 [3] (0:12.69)	0:27.97 [6] (0:13.46)	0:14.51 [8] (0:14.51)		
Average Speed [km/h]	51.5	63.4	60.9	60.8	59.7	56.4	57.6	57.2	53.5	49.1		
Top Speed [km/h]	66.3	65.3	61.7	61.7	61.1	57.3	59.3	58.9	55.7	50.8		
Avg. Dist. to Rail [m]	1.2	0.5	1.5	3.4	2.6	2.5	2.2	1.2	0.6	0.3		
Avg. Stride Freq. [Hz]	2.3	2.2	2.2	2.2	2.2	2.2	2.2	2.3	2.2	2.1		
Avg. Stride Length [m]	6.0	7.8	7.7	7.5	7.2	7.1	7.1	7.0	6.9	6.6		





Report Created: Sun 12 May 2024 18:23 GMT+10

[] Ranking at each section and finish

-:--- No data available at this section

NA No data available

Page 10/10



Sunshine Coast Poly Track QLD Professional Race 5: ROSS MACLEAN FELLOWSHIP BENCHMARK 65 Handicap -1100m 12 May 2024 - 15:06



Track Rating: Synthetic, Weather: Overcast, Rail Position: True

Secti Field		s				Overall 1:04.18 (0:08.17)	1000m 0:56.01 (0:10.90)	800m 0:45.11 (0:11.28)	600m 0:33.83 (0:11.24)	400m 0:22.59 (0:11.03)	200m 0:11.56 (0:11.56)		Last 600m 0:33.83	
Rank	ТА	B Horse/Jockey	Barrier	Top Speed [km/h]	Fastest Section							Margin		Distance Travelled [m]
1	7	SPIRIT OF BRODIE	10	68.3	0:08.35	1:04.18 [1]	0:55.83 [7]	0:44.86 [7]	0:33.56 [7]	0:22.40 [4]	0:11.47 [3]	1:04.18	0:33.56	
		Cody Collis		1000m	Overall	(0:08.35)	(0:10.97)	(0:11.30)	(0:11.16)	(0:10.93)	(0:11.47)			
2	3	MIO SORRENTO	2	67.2	0:08.19	1:04.29 [2]	0:56.10 [4]	0:45.12 [3]	0:33.82 [3]	0:22.55 [3]	0:11.57 [4]	0.5L	0:33.82	-6
		Robbie Dolan		400m	Overall	(0:08.19)	(0:10.98)	(0:11.30)	(0:11.27)	(0:10.98)	(0:11.57)			
3	1	DARE TO SHARE	11	68.4	0:08.17	1:04.33 [3]	0:56.16 [1]	0:45.22 [2]	0:33.94 [2]	0:22.74 [1]	0:11.71 [1]	0.7L	0:33.94	-4
		Shania Willis		1000m	Overall	(0:08.17)	(0:10.94)	(0:11.28)	(0:11.20)	(0:11.03)	(0:11.71)			
4	8	THE FIXER	1	67.4	0:08.19	1:04.38 [4]	0:56.19 [3]	0:45.31 [1]	0:34.03 [1]	0:22.71 [2]	0:11.69 [2]	0.9L	0:34.03	-9
		Damien Thornton		1000m	Overall	(0:08.19)	(0:10.88)	(0:11.28)	(0:11.32)	(0:11.02)	(0:11.69)			
5	2	GALAXY GENERAL	3	66.8	0:08.20	1:05.19 [5]	0:56.99 [5]	0:45.95 [6]	0:34.69 [4]	0:23.16 [6]	0:11.98 [6]	5.7L	0:34.69	-3
		Jai Williams		1000m	Overall	(0:08.20)	(0:11.04)	(0:11.26)	(0:11.53)	(0:11.18)	(0:11.98)			
6	10	BEST SONG	6	68.7	0:08.47	1:05.24 [6]	0:56.77 [9]	0:46.03 [4]	0:34.69 [5]	0:23.33 [5]	0:12.12 [5]	5.9L	0:34.69	-10
		Melea Castle		1000m	Overall	(0:08.47)	(0:10.74)	(0:11.34)	(0:11.36)	(0:11.21)	(0:12.12)			
7	4	LITTLE VISTA	12	66.7	0:08.19	1:05.46 [7]	0:57.27 [2]	0:46.23 [5]	0:34.91 [6]	0:23.34 [7]	0:12.01 [7]	7.2L	0:34.91	+5
		Default Jockey 1		800m	Overall	(0:08.19)	(0:11.04)	(0:11.32)	(0:11.57)	(0:11.33)	(0:12.01)			
8	9	SHINSHINTO	5	65.9	0:08.23	1:05.49 [8]	0:57.26 [6]	0:46.13 [8]	0:34.73 [8]	0:23.30 [8]	0:11.93 [8]	7.3L	0:34.73	-3
		Boris Thornton		1000m	Overall	(0:08.23)	(0:11.13)	(0:11.40)	(0:11.43)	(0:11.37)	(0:11.93)			
9	12	SHAMALIE	4	65.9	0:08.44	1:06.31 [9]	0:57.87 [8]	0:46.75 [9]	0:35.49 [9]	0:24.01 [9]	0:12.29 [9]	12.1L	0:35.49	-9
		Madeleine Wishart		1000m	Overall	(0:08.44)	(0:11.12)	(0:11.26)	(0:11.48)	(0:11.72)	(0:12.29)			
10	11	WHAT'S UP HONEY	9	67.3	0:08.56	1:07.06 [10]	0:58.50 [10]	0:47.42 [10]	0:36.02 [10]	0:24.49 [10]	0:12.81 [10]	16.4L	0:36.02	+2
		Samantha Collett		1000m	Overall	(0:08.56)	(0:11.08)	(0:11.40)	(0:11.53)	(0:11.68)	(0:12.81)			

Scratched: Cardone (#6), Cosmic Serenade (#5)

Report Created: Sun 12 May 2024 18:33 GMT+10 (Note: Timing is based on position data)

[] Ranking at each section and finish

-:--- No data available at this section

NA No data available

SCN Saddle cloth number DNF Did not finish

Did Hot IIIIs

DNT Did not track



Page 1/11

Horse/Jockey Name	Spirit Of Brodie
Final Rank	1
Fastest Section Time (Section)	0:08.35 (Overall)
Top Speed [km/h] (Section)	68.3 (1000m)
Race State	Finished

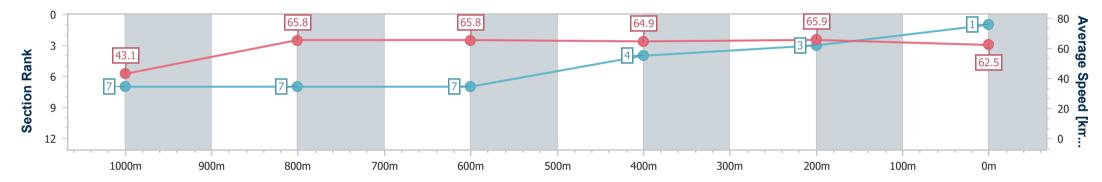


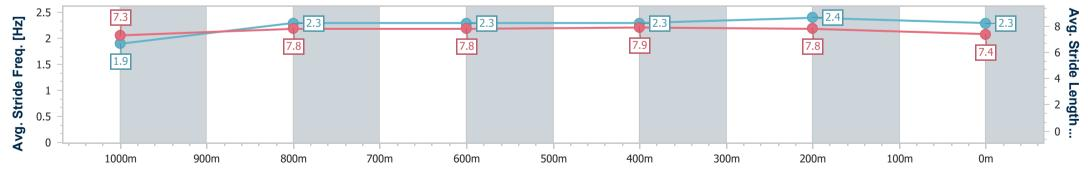
ace 5: ROSS MACLEAN FELLOWSHIP BENCHMARK 65 Handicap - 1100m 12 May 2024 - 15:06



Track Rating: Synthetic, Weather: Overcast, Rail Position: True

Section	Overall	1000m	800m	600m	400m	200m				
Section Times	1:04.18 [1] (0:08.35)	0:55.83 [7] (0:10.97)	0:44.86 [7] (0:11.30)	0:33.56 [7] (0:11.16)	0:22.40 [4] (0:10.93)	0:11.47 [3] (0:11.47)				
Average Speed [km/h]	43.1	65.8	65.8	64.9	65.9	62.5				
Top Speed [km/h]	61.5	68.3	66.5	65.9	67.7	64.6				
Avg. Dist. to Rail [m]	9.8	5.4	4.5	1.1	4.4	5.8				
Avg. Stride Freq. [Hz]	1.9	2.3	2.3	2.3	2.4	2.3				
Avg. Stride Length [m]	7.3	7.8	7.8	7.9	7.8	7.4				





Report Created: Sun 12 May 2024 18:33 GMT+10

[] Ranking at each section and finish

-:--- No data available at this section

NA No data available



Page 2/11

Horse/Jockey Name	Mio Sorrento
Final Rank	2
Fastest Section Time (Section)	0:08.19 (Overall)
Top Speed [km/h] (Section)	67.2 (400m)
Race State	Finished

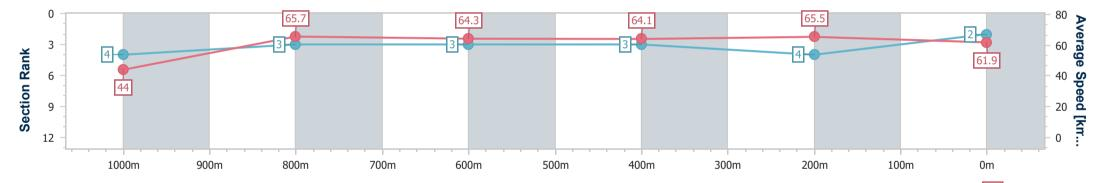


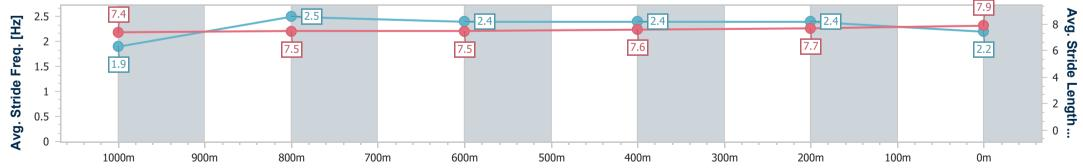
Race 5: ROSS MACLEAN FELLOWSHIP BENCHMARK 65 Handicap - 1100m 12 May 2024 - 15:06



Track Rating: Synthetic, Weather: Overcast, Rail Position: True

Section	Overall	1000m	800m	600m	400m	200m				
Section Times	1:04.29 [2] (0:08.19)	0:56.10 [4] (0:10.98)	0:45.12 [3] (0:11.30)	0:33.82 [3] (0:11.27)	0:22.55 [3] (0:10.98)	0:11.57 [4] (0:11.57)				
Average Speed [km/h]	44.0	65.7	64.3	64.1	65.5	61.9				
Top Speed [km/h]	65.3	66.9	66.5	64.8	67.2	63.7				
Avg. Dist. to Rail [m]	4.3	1.5	1.5	0.4	3.0	3.7				
Avg. Stride Freq. [Hz]	1.9	2.5	2.4	2.4	2.4	2.2				
Avg. Stride Length [m]	7.4	7.5	7.5	7.6	7.7	7.9				





Report Created: Sun 12 May 2024 18:33 GMT+10

[] Ranking at each section and finish

-:--- No data available at this section

NA No data available



Page 3/11

Horse/Jockey Name	Dare To Share
Final Rank	3
Fastest Section Time (Section)	0:08.17 (Overall)
Top Speed [km/h] (Section)	68.4 (1000m)
Race State	Finished

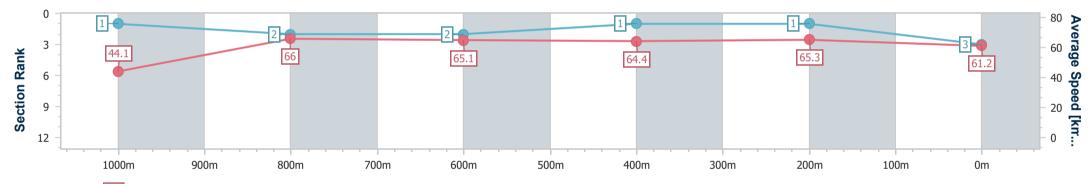


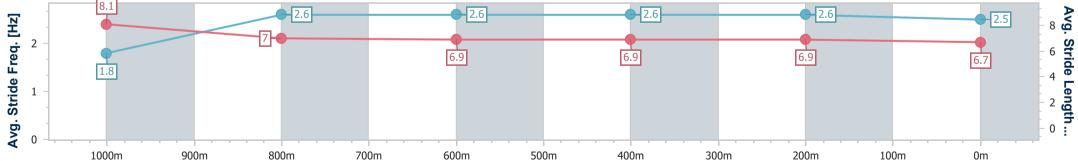
Handicap - 1100m 12 May 2024 - 15:06



Track Rating: Synthetic, Weather: Overcast, Rail Position: True

Section	Overall	1000m	800m	600m	400m	200m				
Section Times	1:04.33 [3] (0:08.17)	0:56.16 [1] (0:10.94)	0:45.22 [2] (0:11.28)	0:33.94 [2] (0:11.20)	0:22.74 [1] (0:11.03)	0:11.71 [1] (0:11.71)				
Average Speed [km/h]	44.1	66.0	65.1	64.4	65.3	61.2				
Top Speed [km/h]	62.2	68.4	67.9	65.4	66.8	64.3				
Avg. Dist. to Rail [m]	10.9	5.5	2.8	0.2	2.3	2.4				
Avg. Stride Freq. [Hz]	1.8	2.6	2.6	2.6	2.6	2.5				
Avg. Stride Length [m]	8.1	7.0	6.9	6.9	6.9	6.7				





Report Created: Sun 12 May 2024 18:33 GMT+10

Ranking at each section and finish []

No data available at this section -0----

No data available NA



Page 4/11

The Fixer
4
0:08.19 (Overall)
67.4 (1000m)
Finished

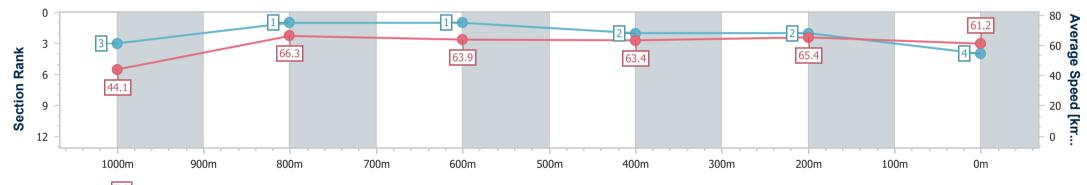


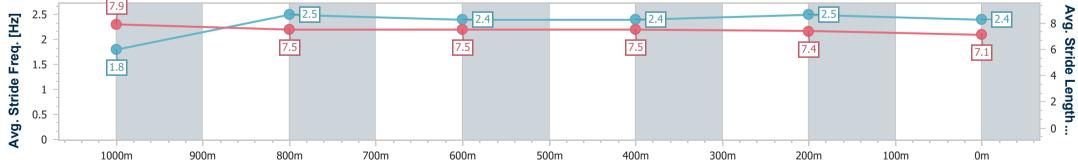
Race 5: ROSS MACLEAN FELLOWSHIP BENCHMARK 65 Handicap - 1100m 12 May 2024 - 15:06



Track Rating: Synthetic, Weather: Overcast, Rail Position: True

Section	Overall	1000m	800m	600m	400m	200m				
Section Times	1:04.38 [4] (0:08.19)	0:56.19 [3] (0:10.88)	0:45.31 [1] (0:11.28)	0:34.03 [1] (0:11.32)	0:22.71 [2] (0:11.02)	0:11.69 [2] (0:11.69)				
Average Speed [km/h]	44.1	66.3	63.9	63.4	65.4	61.2				
Top Speed [km/h]	65.2	67.4	66.2	64.6	66.8	63.8				
Avg. Dist. to Rail [m]	3.7	1.0	0.5	0.6	1.2	1.2				
Avg. Stride Freq. [Hz]	1.8	2.5	2.4	2.4	2.5	2.4				
Avg. Stride Length [m]	7.9	7.5	7.5	7.5	7.4	7.1				





Report Created: Sun 12 May 2024 18:33 GMT+10

[] Ranking at each section and finish

-:--- No data available at this section

NA No data available



Page 5/11

Horse/Jockey Name	Galaxy General
Final Rank	5
Fastest Section Time (Section)	0:08.20 (Overall)
Top Speed [km/h] (Section)	66.8 (1000m)
Race State	Finished

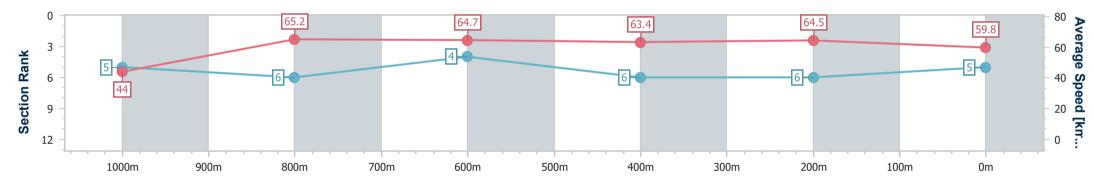


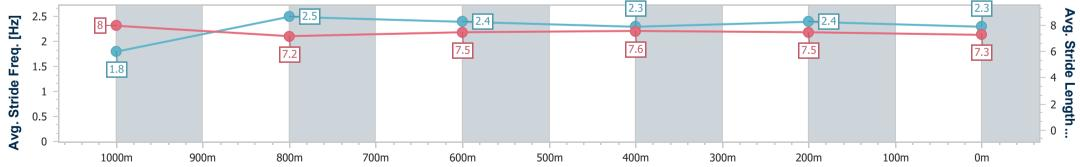
Handicap - 1100m 12 May 2024 - 15:06



Track Rating: Synthetic, Weather: Overcast, Rail Position: True

Section	Overall	1000m	800m	600m	400m	200m				
Section Times	1:05.19 [5] (0:08.20)	0:56.99 [5] (0:11.04)	0:45.95 [6] (0:11.26)	0:34.69 [4] (0:11.53)	0:23.16 [6] (0:11.18)	0:11.98 [6] (0:11.98)				
Average Speed [km/h]	44.0	65.2	64.7	63.4	64.5	59.8				
Top Speed [km/h]	62.9	66.8	66.2	64.3	65.5	63.2				
Avg. Dist. to Rail [m]	5.6	2.7	1.6	2.3	2.8	1.6				
Avg. Stride Freq. [Hz]	1.8	2.5	2.4	2.3	2.4	2.3				
Avg. Stride Length [m]	8.0	7.2	7.5	7.6	7.5	7.3				





Report Created: Sun 12 May 2024 18:33 GMT+10

Ranking at each section and finish []

No data available at this section -0----

No data available NA



Page 6/11

Final Rank6Fastest Section Time (Section)0:08.47 (Overall)Top Speed [km/h] (Section)68.7 (1000m)		
Fastest Section Time (Section)0:08.47 (Overall)Top Speed [km/h] (Section)68.7 (1000m)	Horse/Jockey Name	Best Song
Top Speed [km/h] (Section) 68.7 (1000m)	Final Rank	6
	Fastest Section Time (Section)	0:08.47 (Overall)
Race State Finished	Top Speed [km/h] (Section)	68.7 (1000m)
	Race State	Finished

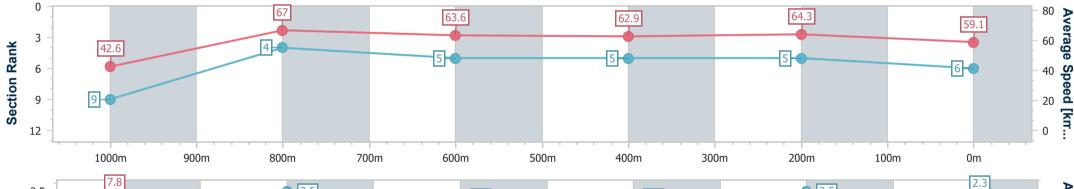
Sunshine Coast Poly Track QLD Professional Race 5: ROSS MACLEAN FELLOWSHIP BENCHMARK 65

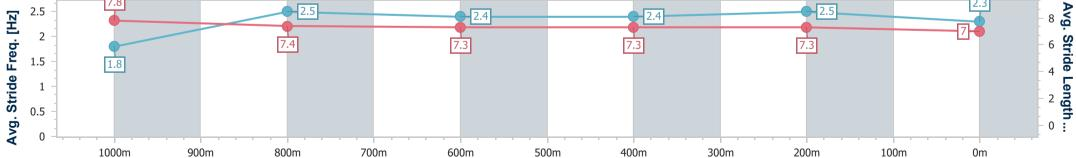
Race 5: ROSS MACLEAN FELLOWSHIP BENCHMARK 65 Handicap - 1100m 12 May 2024 - 15:06



Track Rating: Synthetic, Weather: Overcast, Rail Position: True

Section	Overall	1000m	800m	600m	400m	200m				
Section Times	1:05.24 [6] (0:08.47)	0:56.77 [9] (0:10.74)	0:46.03 [4] (0:11.34)	0:34.69 [5] (0:11.36)	0:23.33 [5] (0:11.21)	0:12.12 [5] (0:12.12)				
Average Speed [km/h]	42.6	67.0	63.6	62.9	64.3	59.1				
Top Speed [km/h]	65.9	68.7	65.4	64.9	65.7	62.5				
Avg. Dist. to Rail [m]	7.9	1.2	0.4	0.9	0.4	0.3				
Avg. Stride Freq. [Hz]	1.8	2.5	2.4	2.4	2.5	2.3				
Avg. Stride Length [m]	7.8	7.4	7.3	7.3	7.3	7.0				





Report Created: Sun 12 May 2024 18:33 GMT+10

[] Ranking at each section and finish

-:--- No data available at this section

NA No data available



Page 7/11

E

Т

Little Vista
7
0:08.19 (Overall)
66.7 (800m)
Finished

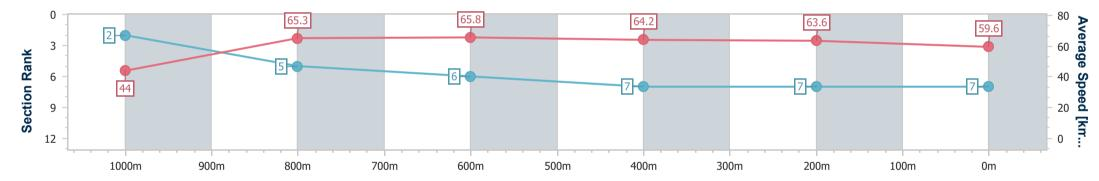


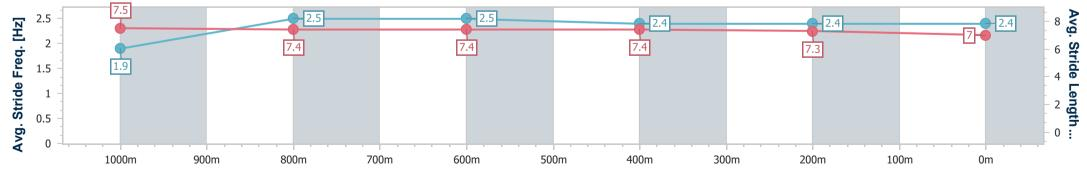
ace 5: ROSS MACLEAN FELLOWSHIP BENCHMARK 65 Handicap - 1100m 12 May 2024 - 15:06



Track Rating: Synthetic, Weather: Overcast, Rail Position: True

Section	Overall	1000m	800m	600m	400m	200m				
Section Times	1:05.46 [7] (0:08.19)	0:57.27 [2] (0:11.04)	0:46.23 [5] (0:11.32)	0:34.91 [6] (0:11.57)	0:23.34 [7] (0:11.33)	0:12.01 [7] (0:12.01)				
Average Speed [km/h]	44.0	65.3	65.8	64.2	63.6	59.6				
Top Speed [km/h]	64.0	66.6	66.7	65.3	65.0	62.6				
Avg. Dist. to Rail [m]	11.9	5.9	5.1	4.8	7.0	8.1				
Avg. Stride Freq. [Hz]	1.9	2.5	2.5	2.4	2.4	2.4				
Avg. Stride Length [m]	7.5	7.4	7.4	7.4	7.3	7.0				





Report Created: Sun 12 May 2024 18:33 GMT+10

[] Ranking at each section and finish

-:--- No data available at this section

NA No data available



Page 8/11

Horse/Jockey Name	Shinshinto
Final Rank	8
Fastest Section Time (Section)	0:08.23 (Overall)
Top Speed [km/h] (Section)	65.9 (1000m)
Race State	Finished

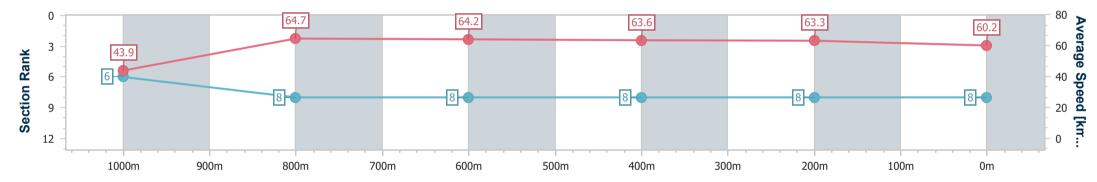


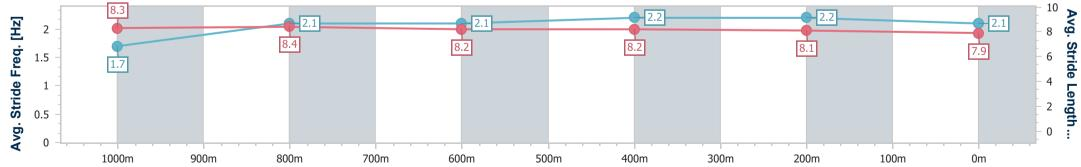
Race 5: ROSS MACLEAN FELLOWSHIP BENCHMARK 65 Handicap - 1100m 12 May 2024 - 15:06



Track Rating: Synthetic, Weather: Overcast, Rail Position: True

Section	Overall	1000m	800m	600m	400m	200m				
Section Times	1:05.49 [8] (0:08.23)	0:57.26 [6] (0:11.13)	0:46.13 [8] (0:11.40)	0:34.73 [8] (0:11.43)	0:23.30 [8] (0:11.37)	0:11.93 [8] (0:11.93)				
Average Speed [km/h]	43.9	64.7	64.2	63.6	63.3	60.2				
Top Speed [km/h]	61.1	65.9	65.3	64.2	64.4	61.8				
Avg. Dist. to Rail [m]	7.5	3.3	2.4	1.4	3.6	5.5				
Avg. Stride Freq. [Hz]	1.7	2.1	2.1	2.2	2.2	2.1				
Avg. Stride Length [m]	8.3	8.4	8.2	8.2	8.1	7.9				





Report Created: Sun 12 May 2024 18:33 GMT+10

[] Ranking at each section and finish

-:--- No data available at this section

NA No data available



Page 9/11

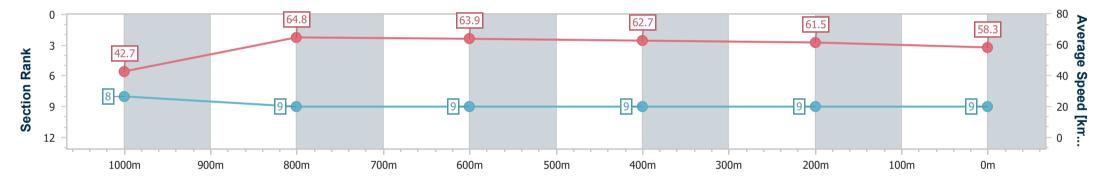
Horse/Jockey Name	Shamalie
Final Rank	9
Fastest Section Time (Section)	0:08.44 (Overall)
Top Speed [km/h] (Section)	65.9 (1000m)
Race State	Finished

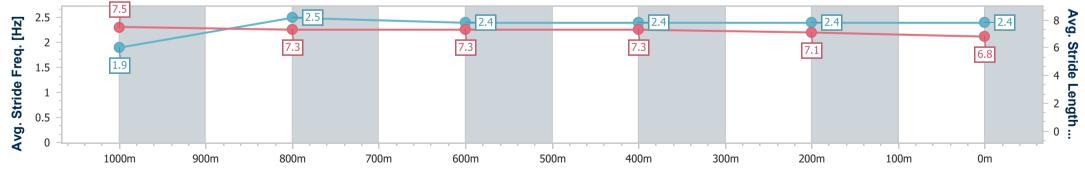
Sunshine Coast Poly Track QLD Professional Race 5: ROSS MACLEAN FELLOWSHIP BENCHMARK 65 Handicap - 1100m

SUNSHINE COAST TURF CLUB

12 May 2024 - 15:06 Track Rating: Synthetic, Weather: Overcast, Rail Position: True

Section	Overall	1000m	800m	600m	400m	200m				
Section Times	1:06.31 [9] (0:08.44)	0:57.87 [8] (0:11.12)	0:46.75 [9] (0:11.26)	0:35.49 [9] (0:11.48)	0:24.01 [9] (0:11.72)	0:12.29 [9] (0:12.29)				
Average Speed [km/h]	42.7	64.8	63.9	62.7	61.5	58.3				
Top Speed [km/h]	61.6	65.9	64.9	64.9	62.4	60.3				
Avg. Dist. to Rail [m]	6.5	1.8	0.6	0.2	1.1	3.3				
Avg. Stride Freq. [Hz]	1.9	2.5	2.4	2.4	2.4	2.4				
Avg. Stride Length [m]	7.5	7.3	7.3	7.3	7.1	6.8				





Report Created: Sun 12 May 2024 18:33 GMT+10

[] Ranking at each section and finish

-:--- No data available at this section

NA No data available



Page 10/11

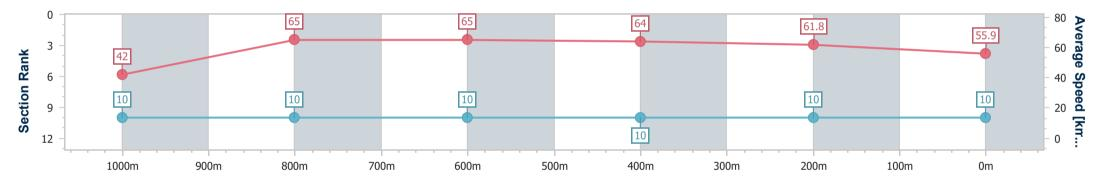
Horse/Jockey Name	What's Up Honey
Final Rank	10
Fastest Section Time (Section)	0:08.56 (Overall)
Top Speed [km/h] (Section)	67.3 (1000m)
Race State	Finished

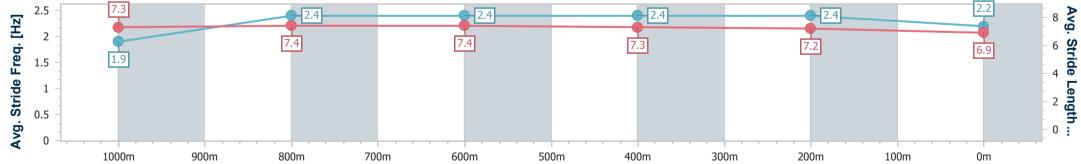


SUNSHINE COAST TURF CLUB S

12 May 2024 - 15:06 Track Rating: Synthetic, Weather: Overcast, Rail Position: True

Section	Overall	1000m	800m	600m	400m	200m				
Section Times	1:07.06 [10] (0:08.56)	0:58.50 [10] (0:11.08)	0:47.42 [10] (0:11.40)	0:36.02 [10] (0:11.53)	0:24.49 [10] (0:11.68)	0:12.81 [10] (0:12.81)				
Average Speed [km/h]	42.0	65.0	65.0	64.0	61.8	55.9				
Top Speed [km/h]	59.9	67.3	66.0	65.2	63.4	59.3				
Avg. Dist. to Rail [m]	8.8	4.0	4.1	3.7	6.5	8.3				
Avg. Stride Freq. [Hz]	1.9	2.4	2.4	2.4	2.4	2.2				
Avg. Stride Length [m]	7.3	7.4	7.4	7.3	7.2	6.9				





Report Created: Sun 12 May 2024 18:33 GMT+10

Ranking at each section and finish []

No data available at this section -0----

No data available NA



Page 11/11



Race 6: SOMMER'S FUEL SUPPLIES BENCHMARK 65 Handicap - 1400m

12 May 2024 - 15:43



Track Rating: Synthetic, Weather: Fine, Rail Position: True

Sectio Field		S				Overall 1:22.81 (0:13.31)	1200m 1:09.50 (0:11.36)	1000m 0:58.14 (0:11.33)	800m 0:46.81 (0:11.85)	600m 0:34.96 (0:11.70)	400m 0:23.26 (0:11.33)	Last 600m 0:34.96	
Rank	TAE	3 Horse/Jockey	Barrier	Top Speed [km/h]	Fastest Section								Distance Travelled [m]
1	5	DENIED	11	65.9	0:11.29	1:22.81 [1]	1:09.41 [2]	0:57.99 [3]	0:46.70 [3]	0:34.87 [2]	0:23.26 [1]	0:34.87	
		Emily Lang		Overall	1000m	(0:13.40)	(0:11.42)	(0:11.29)	(0:11.83)	(0:11.61)	(0:11.33)		
2	4	OUR FREE SPIRIT	12	65.8	0:11.36	1:23.53 [2]	1:09.86 [3]	0:58.48 [4]	0:47.12 [4]	0:35.38 [4]	0:23.65 [3]	0:35.38	+2
		Boris Thornton		1200m	1000m	(0:13.67)	(0:11.38)	(0:11.36)	(0:11.74)	(0:11.73)	(0:11.53)		
3	12	NOBLE STYLE	9	66.5	0:11.33	1:23.67 [3]	1:10.36 [1]	0:59.00 [1]	0:47.67 [1]	0:35.82 [1]	0:24.00 [2]	0:35.82	-7
		Lilli Barr		Overall	1000m	(0:13.31)	(0:11.36)	(0:11.33)	(0:11.85)	(0:11.82)	(0:11.62)		
4	11	CHANGE THE DEEL	13	67.1	0:10.99	1:23.98 [4]	1:09.54 [9]	0:58.55 [8]	0:47.11 [8]	0:35.46 [8]	0:23.65 [8]	0:35.46	-2
		Robbie Dolan		1200m	1200m	(0:14.44)	(0:10.99)	(0:11.44)	(0:11.65)	(0:11.81)	(0:11.58)		
5	2	PERNELL	5	65.9	0:11.17	1:24.02 [5]	1:09.92 [7]	0:58.75 [7]	0:47.31 [7]	0:35.64 [6]	0:23.60 [9]	0:35.64	+2
		Jai Williams		1200m	1200m	(0:14.10)	(0:11.17)	(0:11.44)	(0:11.67)	(0:12.04)	(0:11.53)		
6	13	STORM FORCE TEN	7	67.3	0:11.29	1:24.08 [6]	1:10.28 [4]	0:58.94 [6]	0:47.65 [5]	0:35.69 [7]	0:23.89 [5]	0:35.69	+3
		Cody Collis		Overall	1000m	(0:13.80)	(0:11.34)	(0:11.29)	(0:11.96)	(0:11.80)	(0:11.65)		
7	9	ENUNCIATION	14	65.2	0:11.30	1:24.32 [7]	1:10.06 [8]	0:58.76 [9]	0:47.32 [9]	0:35.75 [9]	0:24.09 [7]	0:35.75	+5
		Jim Byrne		1200m	1200m	(0:14.26)	(0:11.30)	(0:11.44)	(0:11.57)	(0:11.66)	(0:11.69)		
8	14	PAULI	2	66.8	0:11.16	1:24.50 [8]	1:10.61 [6]	0:59.45 [5]	0:48.02 [6]	0:36.19 [5]	0:24.28 [6]	0:36.19	-1
		Melea Castle		1200m	1200m	(0:13.89)	(0:11.16)	(0:11.43)	(0:11.83)	(0:11.91)	(0:11.91)		
9	1	CENTAUR	6	69.6	0:10.96	1:24.90 [9]	1:11.06 [5]	1:00.10 [2]	0:48.81 [2]	0:36.84 [3]	0:24.95 [4]	0:36.84	+5
		Dan McGillivray		1200m	1200m	(0:13.84)	(0:10.96)	(0:11.29)	(0:11.97)	(0:11.89)	(0:11.96)		

Scratched: Gentle Prince (#6), Toronado Rouge (#7), Picko Rocks (#8), Freckle Rock (#3), Scottish Prince (#10)

Report Created: Sun 12 May 2024 18:41 GMT+10 (Note: Timing is based on position data)

[] Ranking at each section and finish

-:--- No data available at this section

NA No data available

SCN Saddle cloth number DNF Did not finish

NT Did not fine

DNT Did not track



Page 1/11



Race 6: SOMMER'S FUEL SUPPLIES BENCHMARK 65 Handicap - 1400m

12 May 2024 - 15:43



Track Rating: Synthetic, Weather: Fine, Rail Position: True

Sectio Field		5				200m 0:11.93 (0:11.93)			Last 600m 0:34.96	
Rank	TAE	B Horse/Jockey	Barrier	Top Speed [km/h]	Fastest Section		Margin			Distance Travelled [m]
1	5	DENIED	11	65.9	0:11.29	0:11.93 [1]	1:22.81		0:34.87	
		Emily Lang		Overall	1000m	(0:11.93)				
2	4	OUR FREE SPIRIT	12	65.8	0:11.36	0:12.12 [3]	4L		0:35.38	+2
		Boris Thornton		1200m	1000m	(0:12.12)				
3	12	NOBLE STYLE	9	66.5	0:11.33	0:12.38 [2]	4.8L		0:35.82	-7
		Lilli Barr		Overall	1000m	(0:12.38)				
4	11	CHANGE THE DEEL	13	67.1	0:10.99	0:12.07 [5]	6.6L		0:35.46	-2
		Robbie Dolan		1200m	1200m	(0:12.07)				
5	2	PERNELL	5	65.9	0:11.17	0:12.07 [8]	6.8L		0:35.64	+2
		Jai Williams		1200m	1200m	(0:12.07)				
6	13	STORM FORCE TEN	7	67.3	0:11.29	0:12.24 [4]	7L		0:35.69	+3
		Cody Collis		Overall	1000m	(0:12.24)				
7	9	ENUNCIATION	14	65.2	0:11.30	0:12.40 [7]	8.3L		0:35.75	+5
		Jim Byrne		1200m	1200m	(0:12.40)				
8	14	PAULI	2	66.8	0:11.16	0:12.37 [9]	9.3L		0:36.19	-1
		Melea Castle		1200m	1200m	(0:12.37)				
9	1	CENTAUR	6	69.6	0:10.96	0:12.99 [5]	11.6L		0:36.84	+5
		Dan McGillivray		1200m	1200m	(0:12.99)				

Scratched: Gentle Prince (#6), Toronado Rouge (#7), Picko Rocks (#8), Freckle Rock (#3), Scottish Prince (#10)

Report Created: Sun 12 May 2024 18:41 GMT+10 (Note: Timing is based on position data)

[] Ranking at each section and finish

-:--- No data available at this section

NA No data available

SCN Saddle cloth number DNF Did not finish

DNT Did not track



Page 2/11

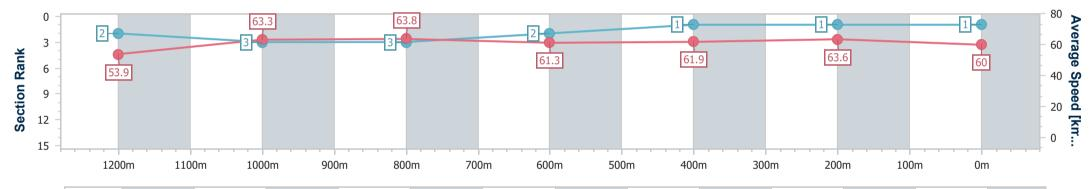
Horse/Jockey Name	Denied
Final Rank	1
Fastest Section Time (Section)	0:11.29 (1000m)
Top Speed [km/h] (Section)	65.9 (Overall)
Race State	Finished

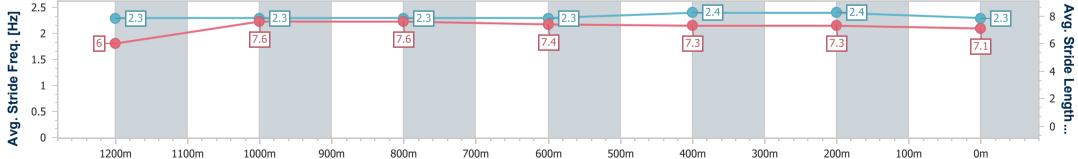
Sunshine Coast Poly Track QLD Professional Race 6: SOMMER'S FUEL SUPPLIES BENCHMARK 65 Handicap - 1400m 12 May 2024 - 15:43



Track Rating: Synthetic, Weather: Fine, Rail Position: True

Section	Overall	1200m	1000m	800m	600m	400m	200m
Section Times	1:22.81 [1] (0:13.40)	1:09.41 [2] (0:11.42)	0:57.99 [3] (0:11.29)	0:46.70 [3] (0:11.83)	0:34.87 [2] (0:11.61)	0:23.26 [1] (0:11.33)	0:11.93 [1] (0:11.93)
Average Speed [km/h]	53.9	63.3	63.8	61.3	61.9	63.6	60.0
Top Speed [km/h]	65.9	65.5	64.7	63.0	64.2	64.8	62.4
Avg. Dist. to Rail [m]	5.2	1.7	2.1	0.7	0.3	1.0	1.3
Avg. Stride Freq. [Hz]	2.3	2.3	2.3	2.3	2.4	2.4	2.3
Avg. Stride Length [m]	6.0	7.6	7.6	7.4	7.3	7.3	7.1





Report Created: Sun 12 May 2024 18:41 GMT+10

[] Ranking at each section and finish

-:--- No data available at this section

NA No data available



Page 3/11

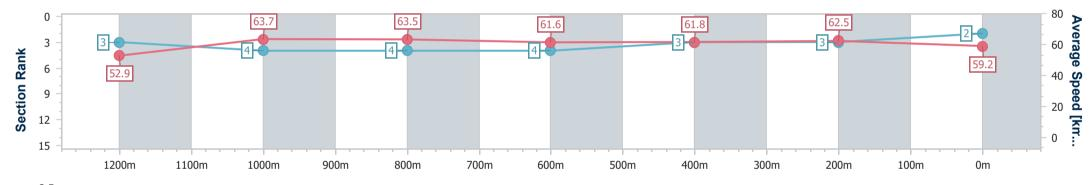
Horse/Jockey Name	Our Free Spirit
Final Rank	2
Fastest Section Time (Section)	0:11.36 (1000m)
Top Speed [km/h] (Section)	65.8 (1200m)
Race State	Finished

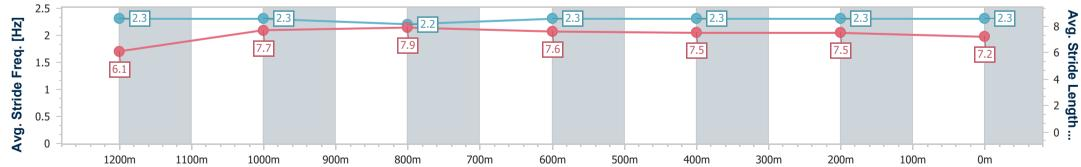
Sunshine Coast Poly Track QLD Professional Race 6: SOMMER'S FUEL SUPPLIES BENCHMARK 65 Handicap - 1400m 12 May 2024 - 15:43



Track Rating: Synthetic, Weather: Fine, Rail Position: True

Section	Overall	1200m	1000m	800m	600m	400m	200m
Section Times	1:23.53 [2] (0:13.67)	1:09.86 [3] (0:11.38)	0:58.48 [4] (0:11.36)	0:47.12 [4] (0:11.74)	0:35.38 [4] (0:11.73)	0:23.65 [3] (0:11.53)	0:12.12 [3] (0:12.12)
Average Speed [km/h]	52.9	63.7	63.5	61.6	61.8	62.5	59.2
Top Speed [km/h]	65.0	65.8	63.7	63.3	63.1	63.3	60.9
Avg. Dist. to Rail [m]	6.9	2.8	2.2	0.9	1.1	2.8	4.1
Avg. Stride Freq. [Hz]	2.3	2.3	2.2	2.3	2.3	2.3	2.3
Avg. Stride Length [m]	6.1	7.7	7.9	7.6	7.5	7.5	7.2





Report Created: Sun 12 May 2024 18:41 GMT+10

[] Ranking at each section and finish

-:--- No data available at this section

NA No data available



Page 4/11

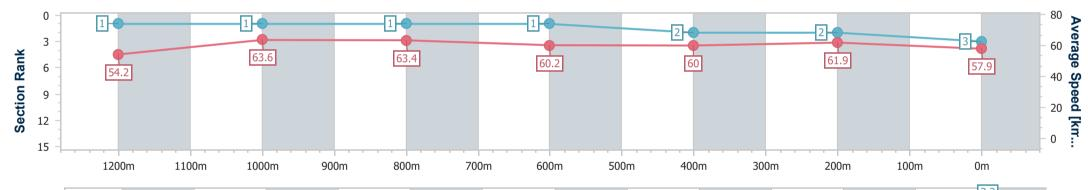
Horse/Jockey Name	Noble Style
Final Rank	3
Fastest Section Time (Section)	0:11.33 (1000m)
Top Speed [km/h] (Section)	66.5 (Overall)
Race State	Finished

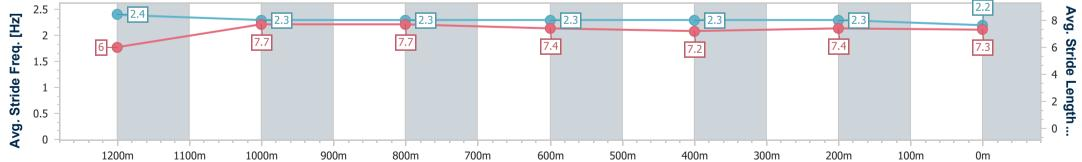
Sunshine Coast Poly Track QLD Professional **Race 6: SOMMER'S FUEL SUPPLIES BENCHMARK 65** Handicap - 1400m 12 May 2024 - 15:43



Track Rating: Synthetic, Weather: Fine, Rail Position: True

Section	Overall	1200m	1000m	800m	600m	400m	200m	
Section Times	1:23.67 [3] (0:13.31)	1:10.36 [1] (0:11.36)	0:59.00 [1] (0:11.33)	0:47.67 [1] (0:11.85)	0:35.82 [1] (0:11.82)	0:24.00 [2] (0:11.62)	0:12.38 [2] (0:12.38)	
Average Speed [km/h]	54.2	63.6	63.4	60.2	60.0	61.9	57.9	
Top Speed [km/h]	66.5	65.7	64.3	62.9	61.8	63.2	60.0	
Avg. Dist. to Rail [m]	3.7	0.4	0.3	1.2	2.4	2.7	0.8	
Avg. Stride Freq. [Hz]	2.4	2.3	2.3	2.3	2.3	2.3	2.2	
Avg. Stride Length [m]	6.0	7.7	7.7	7.4	7.2	7.4	7.3	





Report Created: Sun 12 May 2024 18:41 GMT+10

[] Ranking at each section and finish

No data available at this section $\{a_i^*\}_{i=1,\dots,n-1}$

NA No data available



Page 5/11

Horse/Jockey Name	Change The Deel
Final Rank	4
Fastest Section Time (Section)	0:10.99 (1200m)
Top Speed [km/h] (Section)	67.1 (1200m)
Race State	Finished

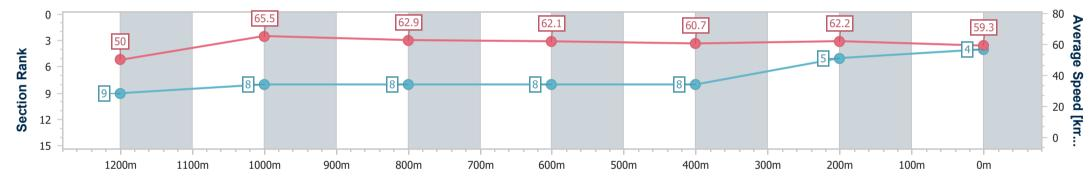


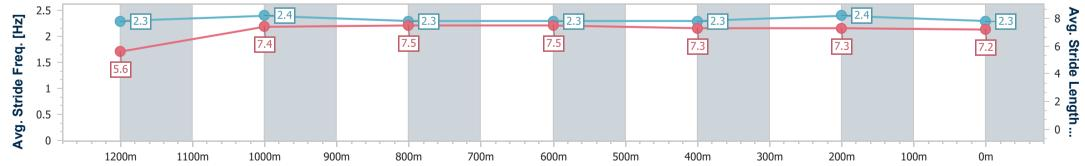
Sunshine Coast Poly Track QLD Professional Race 6: SOMMER'S FUEL SUPPLIES BENCHMARK 65 Handicap - 1400m 12 May 2024 - 15:43



Track Rating: Synthetic, Weather: Fine, Rail Position: True

Section	Overall	1200m	1000m	800m	600m	400m	200m
Section Times	1:23.98 [4] (0:14.44)	1:09.54 [9] (0:10.99)	0:58.55 [8] (0:11.44)	0:47.11 [8] (0:11.65)	0:35.46 [8] (0:11.81)	0:23.65 [8] (0:11.58)	0:12.07 [5] (0:12.07)
Average Speed [km/h]	50.0	65.5	62.9	62.1	60.7	62.2	59.3
Top Speed [km/h]	65.1	67.1	64.9	63.4	61.8	63.4	61.6
Avg. Dist. to Rail [m]	5.2	0.7	1.0	0.6	0.7	1.2	2.3
Avg. Stride Freq. [Hz]	2.3	2.4	2.3	2.3	2.3	2.4	2.3
Avg. Stride Length [m]	5.6	7.4	7.5	7.5	7.3	7.3	7.2





Report Created: Sun 12 May 2024 18:41 GMT+10

[] Ranking at each section and finish

-:--- No data available at this section

NA No data available



Page 6/11

Horse/Jockey Name	Pernell
Final Rank	5
Fastest Section Time (Section)	0:11.17 (1200m)
Top Speed [km/h] (Section)	65.9 (1200m)
Race State	Finished

Sunshine Coast Poly Track QLD Professional **Race 6: SOMMER'S FUEL SUPPLIES BENCHMARK 65** Handicap - 1400m 12 May 2024 - 15:43

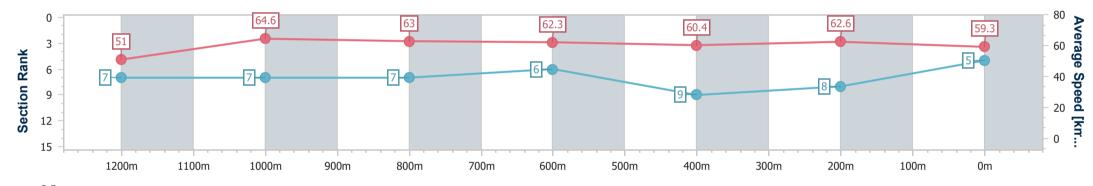


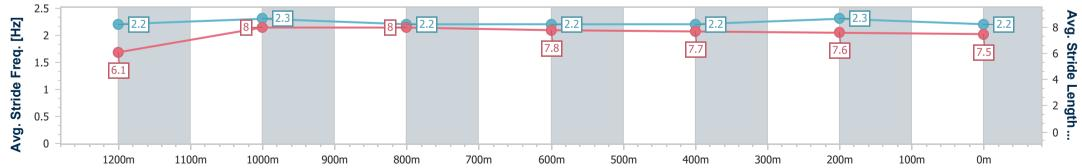
Page 7/11

data processed by

Track Rating: Synthetic, Weather: Fine, Rail Position: True

Section	Overall	1200m	1000m	800m	600m	400m	200m			
Section Times	1:24.02 [5] (0:14.10)	1:09.92 [7] (0:11.17)	0:58.75 [7] (0:11.44)	0:47.31 [7] (0:11.67)	0:35.64 [6] (0:12.04)	0:23.60 [9] (0:11.53)	0:12.07 [8] (0:12.07)			
Average Speed [km/h]	51.0	64.6	63.0	62.3	60.4	62.6	59.3			
Top Speed [km/h]	64.8	65.9	63.8	63.7	61.8	63.2	61.2			
Avg. Dist. to Rail [m]	2.0	1.2	1.8	1.4	1.8	6.8	9.5			
Avg. Stride Freq. [Hz]	2.2	2.3	2.2	2.2	2.2	2.3	2.2			
Avg. Stride Length [m]	6.1	8.0	8.0	7.8	7.7	7.6	7.5			





Report Created: Sun 12 May 2024 18:41 GMT+10

Ranking at each section and finish []

No data available at this section -0----

No data available NA

Horse/Jockey Name	Storm Force Ten
Final Rank	6
Fastest Section Time (Section)	0:11.29 (1000m)
Top Speed [km/h] (Section)	67.3 (Overall)
Race State	Finished

Sunshine Coast Poly Track QLD Professional Race 6: SOMMER'S FUEL SUPPLIES BENCHMARK 65 Handicap - 1400m 12 May 2024 - 15:43

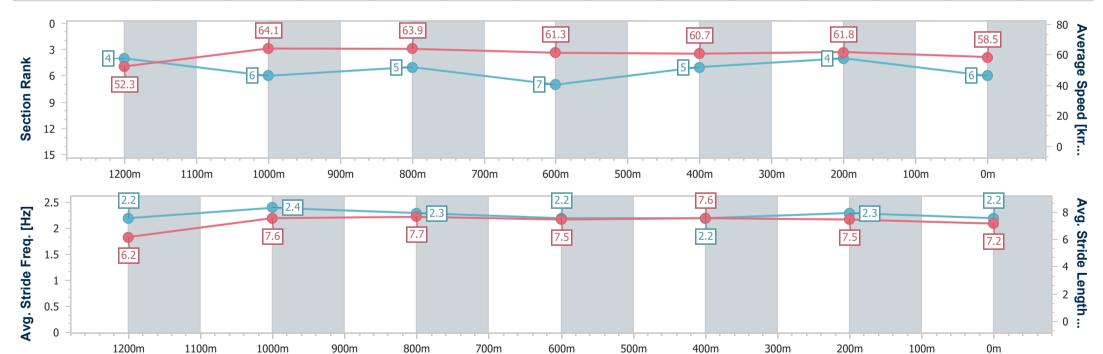


Page 8/11

data processed by

Track Rating: Synthetic, Weather: Fine, Rail Position: True

Section	Overall	1200m	1000m	800m	600m	400m	200m	
Section Times	1:24.08 [6] (0:13.80)	1:10.28 [4] (0:11.34)	0:58.94 [6] (0:11.29)	0:47.65 [5] (0:11.96)	0:35.69 [7] (0:11.80)	0:23.89 [5] (0:11.65)	0:12.24 [4] (0:12.24)	
Average Speed [km/h]	52.3	64.1	63.9	61.3	60.7	61.8	58.5	
Top Speed [km/h]	67.3	66.3	65.7	62.7	61.8	62.8	60.8	
Avg. Dist. to Rail [m]	4.3	4.1	4.1	2.5	0.9	1.6	3.1	
Avg. Stride Freq. [Hz]	2.2	2.4	2.3	2.2	2.2	2.3	2.2	
Avg. Stride Length [m]	6.2	7.6	7.7	7.5	7.6	7.5	7.2	



Report Created: Sun 12 May 2024 18:41 GMT+10

[] Ranking at each section and finish

-:--- No data available at this section

NA No data available

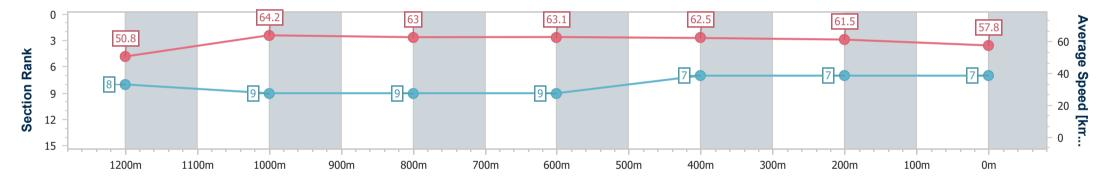
Horse/Jockey Name	Enunciation
Final Rank	7
Fastest Section Time (Section)	0:11.30 (1200m)
Top Speed [km/h] (Section)	65.2 (1200m)
Race State	Finished

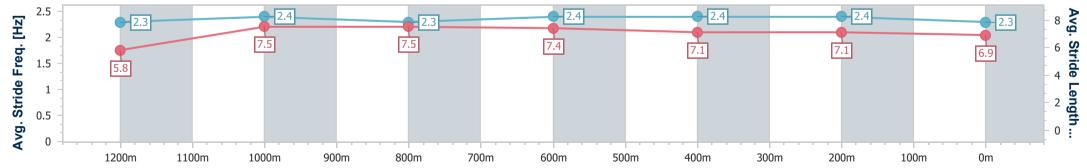
Sunshine Coast Poly Track QLD Professional **Race 6: SOMMER'S FUEL SUPPLIES BENCHMARK 65** Handicap - 1400m 12 May 2024 - 15:43



Track Rating: Synthetic, Weather: Fine, Rail Position: True

Section	Overall	1200m	1000m	800m	600m	400m	200m
Section Times	1:24.32 [7] (0:14.26)	1:10.06 [8] (0:11.30)	0:58.76 [9] (0:11.44)	0:47.32 [9] (0:11.57)	0:35.75 [9] (0:11.66)	0:24.09 [7] (0:11.69)	0:12.40 [7] (0:12.40)
Average Speed [km/h]	50.8	64.2	63.0	63.1	62.5	61.5	57.8
Top Speed [km/h]	65.1	65.2	63.7	64.2	63.6	62.8	59.9
Avg. Dist. to Rail [m]	7.7	3.2	3.1	1.9	1.6	4.9	7.9
Avg. Stride Freq. [Hz]	2.3	2.4	2.3	2.4	2.4	2.4	2.3
Avg. Stride Length [m]	5.8	7.5	7.5	7.4	7.1	7.1	6.9





Report Created: Sun 12 May 2024 18:41 GMT+10

[] Ranking at each section and finish

No data available at this section -0----

NA No data available



Page 9/11

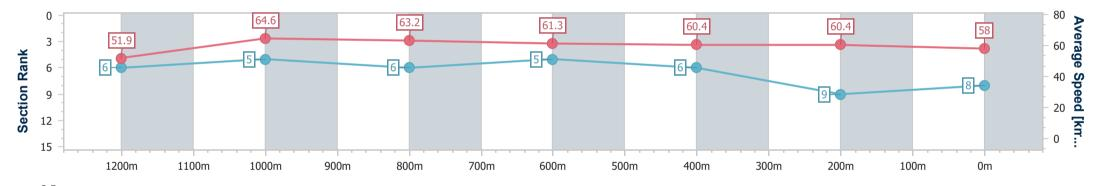
Horse/Jockey Name	Pauli
Final Rank	8
Fastest Section Time (Section)	0:11.16 (1200m)
Top Speed [km/h] (Section)	66.8 (1200m)
Race State	Finished

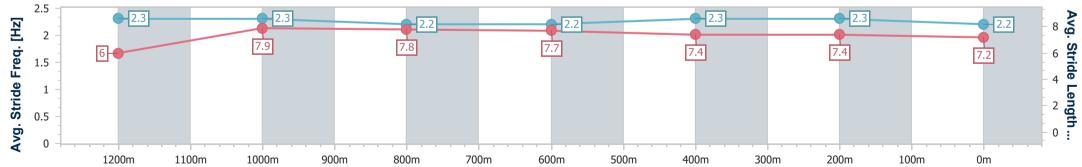
Sunshine Coast Poly Track QLD Professional Race 6: SOMMER'S FUEL SUPPLIES BENCHMARK 65 Handicap - 1400m 12 May 2024 - 15:43



Track Rating: Synthetic, Weather: Fine, Rail Position: True

	Section	Overall	1200m	1000m	800m	600m	400m	200m		
S	Section Times	1:24.50 [8] (0:13.89)	1:10.61 [6] (0:11.16)	0:59.45 [5] (0:11.43)	0:48.02 [6] (0:11.83)	0:36.19 [5] (0:11.91)	0:24.28 [6] (0:11.91)	0:12.37 [9] (0:12.37)		
Avera	age Speed [km/h]	51.9	64.6	63.2	61.3	60.4	60.4	58.0		
Тор	p Speed [km/h]	66.6	66.8	63.6	62.5	61.1	61.6	60.0		
Avg.	. Dist. to Rail [m]	1.3	1.3	2.1	1.2	0.5	0.2	0.3		
Avg.	Stride Freq. [Hz]	2.3	2.3	2.2	2.2	2.3	2.3	2.2		
Avg. S	Stride Length [m]	6.0	7.9	7.8	7.7	7.4	7.4	7.2		





Report Created: Sun 12 May 2024 18:41 GMT+10

[] Ranking at each section and finish

-:--- No data available at this section

NA No data available



Page 10/11

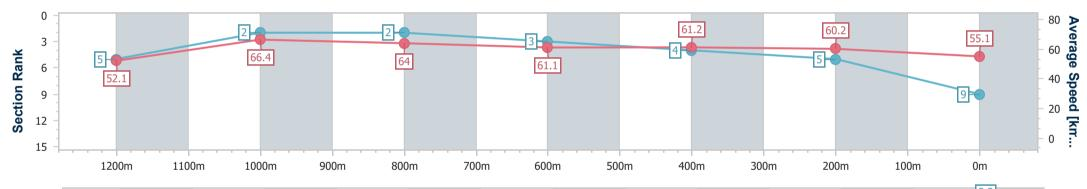
Horse/Jockey Name	Centaur
Final Rank	9
Fastest Section Time (Section)	0:10.96 (1200m)
Top Speed [km/h] (Section)	69.6 (1200m)
Race State	Finished

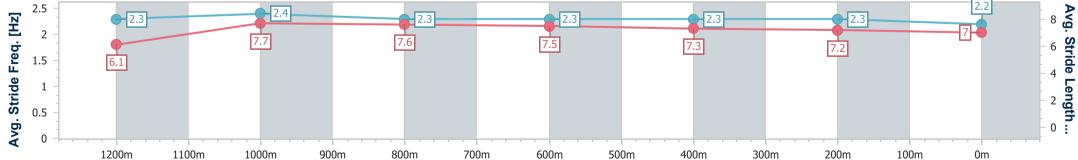
Sunshine Coast Poly Track QLD Professional Race 6: SOMMER'S FUEL SUPPLIES BENCHMARK 65 Handicap - 1400m 12 May 2024 - 15:43



Track Rating: Synthetic, Weather: Fine, Rail Position: True

Section	Overall	1200m	1000m	800m	600m	400m	200m	
Section Times	1:24.90 [9] (0:13.84)	1:11.06 [5] (0:10.96)	1:00.10 [2] (0:11.29)	0:48.81 [2] (0:11.97)	0:36.84 [3] (0:11.89)	0:24.95 [4] (0:11.96)	0:12.99 [5] (0:12.99)	
Average Speed [km/h]	52.1	66.4	64.0	61.1	61.2	60.2	55.1	
Top Speed [km/h]	69.2	69.6	65.1	62.3	62.2	62.1	58.8	
Avg. Dist. to Rail [m]	4.1	4.1	3.6	2.4	1.7	4.2	5.5	
Avg. Stride Freq. [Hz]	2.3	2.4	2.3	2.3	2.3	2.3	2.2	
Avg. Stride Length [m]	6.1	7.7	7.6	7.5	7.3	7.2	7.0	





Report Created: Sun 12 May 2024 18:41 GMT+10

[] Ranking at each section and finish

-:--- No data available at this section

NA No data available

Page 11/11



Race 7: WEALTHMED AUSTRALIA BENCHMARK 55 Handicap - 1400m

12 May 2024 - 16:17



Track Rating: Synthetic, Weather: Fine, Rail Position: True

Section Field		5				Overall 1:23.56 (0:13.48)	1200m 1:10.08 (0:10.69)	1000m 0:59.39 (0:11.07)	800m 0:48.32 (0:11.88)	600m 0:36.44 (0:12.33)	400m 0:24.11 (0:11.88)	Last 600m 0:36.44	
Rank	TAE	3 Horse/Jockey	Barrier	Top Speed [km/h]	Fastest Section								Distance Travelled [m]
1	5	IOANE	3	65.3	0:11.16	1:23.56 [1]	1:09.28 [9]	0:58.12 [8]	0:46.73 [7]	0:35.02 [6]	0:23.51 [4]	0:35.02	
		Cody Collis		1200m	1200m	(0:14.28)	(0:11.16)	(0:11.39)	(0:11.71)	(0:11.51)	(0:11.50)		
2	1	BREAKING GROUND	1	68.5	0:10.88	1:23.66 [2]	1:10.01 [2]	0:59.13 [2]	0:47.92 [2]	0:35.98 [2]	0:24.11 [2]	0:35.98	+2
		Jai Williams		Overall	1200m	(0:13.65)	(0:10.88)	(0:11.21)	(0:11.94)	(0:11.87)	(0:11.78)		
3	13	BIRMINGHAM	6	64.1	0:11.37	1:24.23 [3]	1:10.04 [8]	0:58.67 [9]	0:47.19 [9]	0:35.41 [9]	0:23.93 [5]	0:35.41	+3
		Damien Thornton		1200m	1200m	(0:14.19)	(0:11.37)	(0:11.48)	(0:11.78)	(0:11.48)	(0:11.66)		
4	10	ECHO HUNTER	2	66.3	0:11.10	1:24.35 [4]	1:10.36 [5]	0:59.26 [5]	0:47.85 [5]	0:36.16 [3]	0:24.46 [3]	0:36.16	+2
		Sean Cormack		1200m	1200m	(0:13.99)	(0:11.10)	(0:11.41)	(0:11.69)	(0:11.70)	(0:11.87)		
5	9	ASTERN VILLA	12	64.8	0:11.45	1:24.58 [5]	1:10.27 [10]	0:58.82 [11]	0:47.33 [11]	0:35.53 [11]	0:23.97 [8]	0:35.53	+5
		Mark Du Plessis		1200m	1200m	(0:14.31)	(0:11.45)	(0:11.49)	(0:11.80)	(0:11.56)	(0:11.55)		
6	3	AIDEN	13	66.5	0:11.12	1:24.90 [6]	1:10.89 [6]	0:59.77 [6]	0:48.32 [6]	0:36.34 [7]	0:24.29 [7]	0:36.34	+10
		Michael Cahill		1200m	1200m	(0:14.01)	(0:11.12)	(0:11.45)	(0:11.98)	(0:12.05)	(0:11.77)		
7	8	STEP ON FIRE	9	66.3	0:11.14	1:24.95 [7]	1:11.16 [4]	1:00.02 [4]	0:48.56 [4]	0:36.46 [5]	0:24.43 [6]	0:36.46	+4
		Emily Lang		1200m	1200m	(0:13.79)	(0:11.14)	(0:11.46)	(0:12.10)	(0:12.03)	(0:11.79)		
8	11	PARCHEMIN	8	65.2	0:11.31	1:25.13 [8]	1:11.04 [7]	0:59.73 [7]	0:48.28 [8]	0:36.37 [8]	0:24.23 [11]	0:36.37	+7
		Robbie Dolan		1200m	1200m	(0:14.09)	(0:11.31)	(0:11.45)	(0:11.91)	(0:12.14)	(0:11.91)		
9	15	CLAUDIUS	17	69.8	0:10.69	1:25.21 [9]	1:11.73 [1]	1:01.04 [1]	0:49.97 [1]	0:38.09 [1]	0:25.76 [1]	0:38.09	+0
		Shania Willis		1200m	1200m	(0:13.48)	(0:10.69)	(0:11.07)	(0:11.88)	(0:12.33)	(0:12.47)		
10	14	DAUNTING LADY	16	66.2	0:11.34	1:26.02 [10]	1:11.69 [11]	1:00.28 [10]	0:48.94 [10]	0:37.01 [10]	0:25.13 [10]	0:37.01	+9
		Dan McGillivray		1200m	1000m	(0:14.33)	(0:11.41)	(0:11.34)	(0:11.93)	(0:11.88)	(0:11.93)		

Did Not Finish: Cleary Adonis (#16)

Scratched: What's Up Honey (#12), Pauli (#7), Storm Force Ten (#4), Autumn Show (#2), Final Selection (#6)

Report Created: Sun 12 May 2024 18:49 GMT+10 (Note: Timing is based on position data)

- [] Ranking at each section and finish
- -:--- No data available at this section
- NA No data available

SCN Saddle cloth number DNF Did not finish

DNT Did not track



Page 1/17



Race 7: WEALTHMED AUSTRALIA BENCHMARK 55 Handicap - 1400m

12 May 2024 - 16:17



Track Rating: Synthetic, Weather: Fine, Rail Position: True

Sectio Field 1		i				Overall 1:23.56 (0:13.48)	1200m 1:10.08 (0:10.69)	1000m 0:59.39 (0:11.07)	800m 0:48.32 (0:11.88)	600m 0:36.44 (0:12.33)	400m 0:24.11 (0:11.88)	Last 600m 0:36.44	
Rank	ТАВ	Horse/Jockey	Barrier	Top Speed [km/h]	Fastest Section								Distance Travelled [m]
11	17	MUSSEL LINES	11	67.9	0:11.01	1:27.23 [11]	1:13.47 [3]	1:02.46 [3]	0:51.12 [3]	0:38.88 [4]	0:26.53 [9]	0:38.88	+2
		Nathan Thomas		Overall	1200m	(0:13.76)	(0:11.01)	(0:11.34)	(0:12.24)	(0:12.35)	(0:12.74)		

Did Not Finish: Cleary Adonis (#16)

Scratched: What's Up Honey (#12), Pauli (#7), Storm Force Ten (#4), Autumn Show (#2), Final Selection (#6)

Report Created: Sun 12 May 2024 18:49 GMT+10 (Note: Timing is based on position data)

- [] Ranking at each section and finish
- -:--- No data available at this section

NA No data available

SCNSaddle cloth numberDNFDid not finish

DNT Did not track



Page 2/17



Race 7: WEALTHMED AUSTRALIA BENCHMARK 55 Handicap - 1400m

12 May 2024 - 16:17



Track Rating: Synthetic, Weather: Fine, Rail Position: True

Secti Field		25				200m 0:12.23 (0:12.23)			Last 600m 0:36.44	
Rank	τ Α	B Horse/Jockey	Barrier	Top Speed [km/h]	Fastest Section		Margin			Distance Travelled [m]
1	5	IOANE	3	65.3	0:11.16	0:12.01 [2]	1:23.56		0:35.02	
		Cody Collis		1200m	1200m	(0:12.01)				
2	1	BREAKING GROUND	1	68.5	0:10.88	0:12.33 [1]	0.5L		0:35.98	+2
		Jai Williams		Overall	1200m	(0:12.33)				
3	13	BIRMINGHAM	6	64.1	0:11.37	0:12.27 [5]	3.8L		0:35.41	+3
		Damien Thornton		1200m	1200m	(0:12.27)				
4	10	ECHO HUNTER	2	66.3	0:11.10	0:12.59 [3]	4.3L		0:36.16	+2
		Sean Cormack		1200m	1200m	(0:12.59)				
5	9	ASTERN VILLA	12	64.8	0:11.45	0:12.42 [6]	5.6L		0:35.53	+5
		Mark Du Plessis		1200m	1200m	(0:12.42)				
6	3	AIDEN	13	66.5	0:11.12	0:12.52 [8]	7.4L		0:36.34	+10
		Michael Cahill		1200m	1200m	(0:12.52)				
7	8	STEP ON FIRE	9	66.3	0:11.14	0:12.64 [7]	7.6L		0:36.46	+4
		Emily Lang		1200m	1200m	(0:12.64)				
8	11	PARCHEMIN	8	65.2	0:11.31	0:12.32 [9]	8.6L		0:36.37	+7
		Robbie Dolan		1200m	1200m	(0:12.32)				
9	15	5 CLAUDIUS	17	69.8	0:10.69	0:13.29 [4]	8.9L		0:38.09	+0
		Shania Willis		1200m	1200m	(0:13.29)				
10	14	DAUNTING LADY	16	66.2	0:11.34	0:13.20 [10]	13.7L		0:37.01	+9
		Dan McGillivray		1200m	1000m	(0:13.20)				

Did Not Finish: Cleary Adonis (#16)

Scratched: What's Up Honey (#12), Pauli (#7), Storm Force Ten (#4), Autumn Show (#2), Final Selection (#6)

Report Created: Sun 12 May 2024 18:49 GMT+10 (Note: Timing is based on position data)

[] Ranking at each section and finish

-:--- No data available at this section

NA No data available

SCNSaddle cloth numberDNFDid not finishDNTDid not track



Page 3/17



Race 7: WEALTHMED AUSTRALIA BENCHMARK 55 Handicap - 1400m

12 May 2024 - 16:17



Track Rating: Synthetic, Weather: Fine, Rail Position: True

Section Field Times			200m 0:12.23 (0:12.23)			Last 600m 0:36.44				
Rank 1	TAB I	Horse/Jockey	Barrier	Top Speed [km/h]	Fastest Section		Margin			Distance Travelled [m]
11	17 I	MUSSEL LINES	11	67.9	0:11.01	0:13.79 [11]	20.7L		0:38.88	+2
	1	Nathan Thomas		Overall	1200m	(0:13.79)				

Did Not Finish: Cleary Adonis (#16)

Scratched: What's Up Honey (#12), Pauli (#7), Storm Force Ten (#4), Autumn Show (#2), Final Selection (#6)

Report Created: Sun 12 May 2024 18:49 GMT+10 (Note: Timing is based on position data)

- [] Ranking at each section and finish
- -:--- No data available at this section

NA No data available

SCNSaddle cloth numberDNFDid not finish

DNT Did not track



Page 4/17

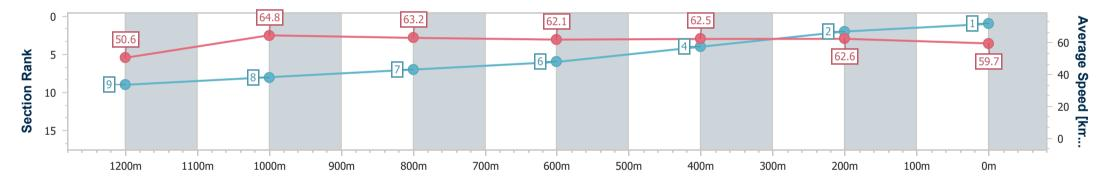
Horse/Jockey Name	Ioane
Final Rank	1
Fastest Section Time (Section)	0:11.16 (1200m)
Top Speed [km/h] (Section)	65.3 (1200m)
Race State	Finished

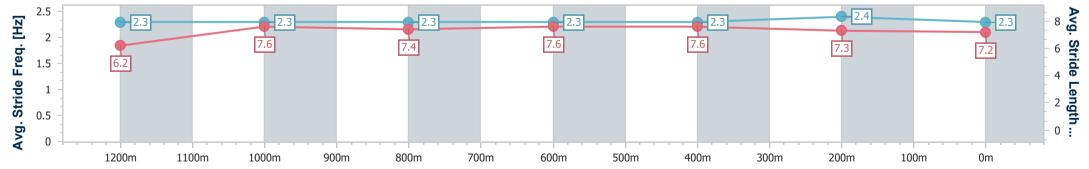
Race 7: WEALTHMED AUSTRALIA BENCHMARK 55 Handicap - S 1400m



12 May 2024 - 16:17 Track Rating: Synthetic, Weather: Fine, Rail Position: True

Section	Overall	1200m	1000m	800m	600m	400m	200m			
Section Times	1:23.56 [1] (0:14.28)	1:09.28 [9] (0:11.16)	0:58.12 [8] (0:11.39)	0:46.73 [7] (0:11.71)	0:35.02 [6] (0:11.51)	0:23.51 [4] (0:11.50)	0:12.01 [2] (0:12.01)			
Average Speed [km/h]	50.6	64.8	63.2	62.1	62.5	62.6	59.7			
Top Speed [km/h]	64.6	65.3	64.5	63.0	62.9	63.6	61.4			
Avg. Dist. to Rail [m]	3.3	1.7	1.8	1.5	0.2	1.5	4.0			
Avg. Stride Freq. [Hz]	2.3	2.3	2.3	2.3	2.3	2.4	2.3			
Avg. Stride Length [m]	6.2	7.6	7.4	7.6	7.6	7.3	7.2			





Report Created: Sun 12 May 2024 18:49 GMT+10

[] Ranking at each section and finish

-:--- No data available at this section

NA No data available



Page 5/17

Horse/Jockey Name	Breaking Ground
Final Rank	2
Fastest Section Time (Section)	0:10.88 (1200m)
Top Speed [km/h] (Section)	68.5 (Overall)
Race State	Finished

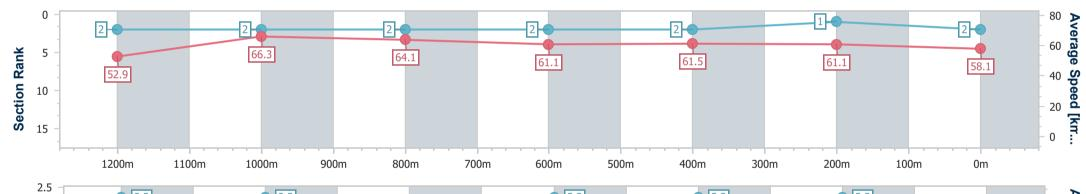


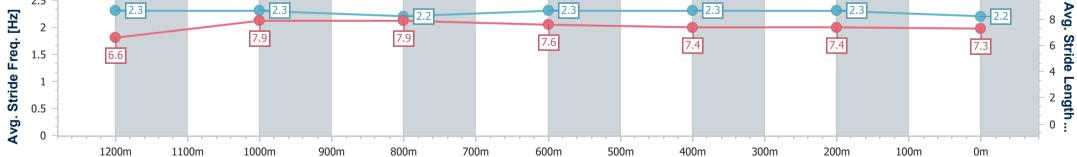
Race 7: WEALTHMED AUSTRALIA BENCHMARK 55 Handicap - S 1400m



12 May 2024 - 16:17 Track Rating: Synthetic, Weather: Fine, Rail Position: True

Section	Overall	1200m	1000m	800m	600m	400m	200m	
Section Times	1:23.66 [2] (0:13.65)	1:10.01 [2] (0:10.88)	0:59.13 [2] (0:11.21)	0:47.92 [2] (0:11.94)	0:35.98 [2] (0:11.87)	0:24.11 [2] (0:11.78)	0:12.33 [1] (0:12.33)	
Average Speed [km/h]	52.9	66.3	64.1	61.1	61.5	61.1	58.1	
Top Speed [km/h]	68.5	68.2	65.5	62.0	62.7	61.9	60.2	
Avg. Dist. to Rail [m]	1.7	1.5	1.0	1.7	1.8	2.0	1.1	
Avg. Stride Freq. [Hz]	2.3	2.3	2.2	2.3	2.3	2.3	2.2	
Avg. Stride Length [m]	6.6	7.9	7.9	7.6	7.4	7.4	7.3	





Report Created: Sun 12 May 2024 18:49 GMT+10

[] Ranking at each section and finish

-:--- No data available at this section

NA No data available



Page 6/17

Horse/Jockey Name	Birmingham
Final Rank	3
Fastest Section Time (Section)	0:11.37 (1200m)
Top Speed [km/h] (Section)	64.1 (1200m)
Race State	Finished



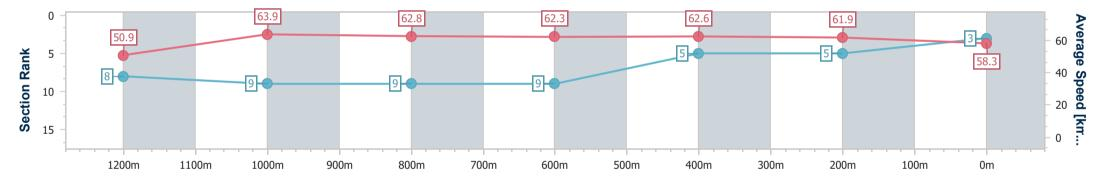
Sunshine Coast Poly Track QLD Professional Race 7: WEALTHMED AUSTRALIA BENCHMARK 55 Handicap - 😋

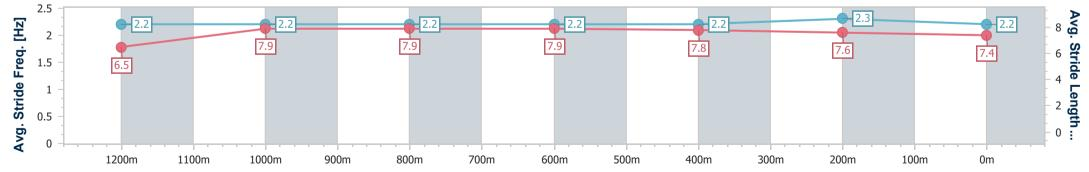
1400m



12 May 2024 - 16:17 Track Rating: Synthetic, Weather: Fine, Rail Position: True

Section	Overall	1200m	1000m	800m	600m	400m	200m			
Section Times	1:24.23 [3] (0:14.19)	1:10.04 [8] (0:11.37)	0:58.67 [9] (0:11.48)	0:47.19 [9] (0:11.78)	0:35.41 [9] (0:11.48)	0:23.93 [5] (0:11.66)	0:12.27 [5] (0:12.27)			
Average Speed [km/h]	50.9	63.9	62.8	62.3	62.6	61.9	58.3			
Top Speed [km/h]	63.6	64.1	63.8	62.9	62.9	63.3	60.0			
Avg. Dist. to Rail [m]	4.5	3.6	3.1	2.9	0.8	2.2	5.2			
Avg. Stride Freq. [Hz]	2.2	2.2	2.2	2.2	2.2	2.3	2.2			
Avg. Stride Length [m]	6.5	7.9	7.9	7.9	7.8	7.6	7.4			





Report Created: Sun 12 May 2024 18:49 GMT+10

[] Ranking at each section and finish

No data available at this section -0----

NA No data available



Page 7/17

Horse/Jockey Name	Echo Hunter
Final Rank	4
Fastest Section Time (Section)	0:11.10 (1200m)
Top Speed [km/h] (Section)	66.3 (1200m)
Race State	Finished

Sunshine Coast Poly Track QLD Professional

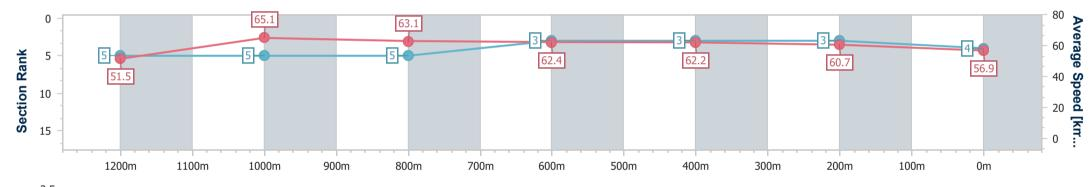
Race 7: WEALTHMED AUSTRALIA BENCHMARK 55 Handicap - C 1400m

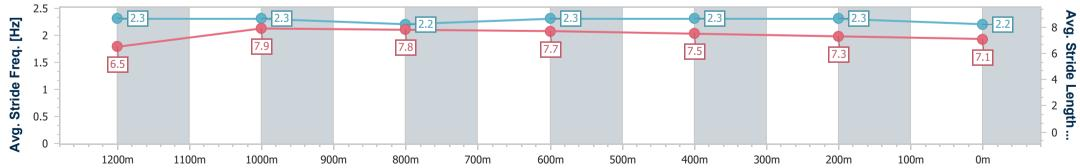


12 May 2024 - 16:17 Track Rating: Synthetic, Weather: Fine, Rail Position: True

Section	Overall	1200m	1000m	800m	600m	400m	200m
Section Times	1:24.35 [4] (0:13.99)	1:10.36 [5] (0:11.10)	0:59.26 [5] (0:11.41)	0:47.85 [5] (0:11.69)	0:36.16 [3] (0:11.70)	0:24.46 [3] (0:11.87)	0:12.59 [3] (0:12.59)
Average Speed [km/h]	51.5	65.1	63.1	62.4	62.2	60.7	56.9
Top Speed [km/h]	66.1	66.3	63.6	62.8	63.1	61.6	59.2
Avg. Dist. to Rail [m]	2.1	1.8	2.1	1.8	1.5	4.3	5.0
Avg. Stride Freq. [Hz]	2.3	2.3	2.2	2.3	2.3	2.3	2.2
Avg. Stride Length [m]	6.5	7.9	7.8	7.7	7.5	7.3	7.1

RACING





Report Created: Sun 12 May 2024 18:49 GMT+10

[] Ranking at each section and finish

No data available at this section $\{a_i^*\}_{i=1,\dots,n-1}$

NA No data available



Page 8/17

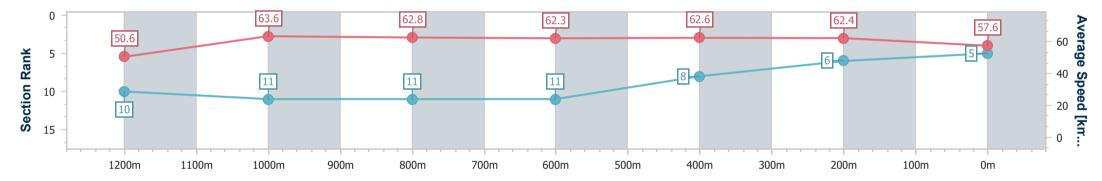
Horse/Jockey Name	Astern Villa
Final Rank	5
Fastest Section Time (Section)	0:11.45 (1200m)
Top Speed [km/h] (Section)	64.8 (1200m)
Race State	Finished

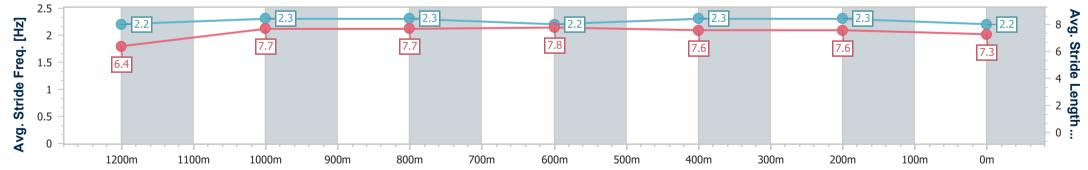
Race 7: WEALTHMED AUSTRALIA BENCHMARK 55 Handicap - S 1400m



12 May 2024 - 16:17 Track Rating: Synthetic, Weather: Fine, Rail Position: True

Section	Overall	1200m	1000m	800m	600m	400m	200m	
Section Times	1:24.58 [5] (0:14.31)	1:10.27 [10] (0:11.45)	0:58.82 [11] (0:11.49)	0:47.33 [11] (0:11.80)	0:35.53 [11] (0:11.56)	0:23.97 [8] (0:11.55)	0:12.42 [6] (0:12.42)	
Average Speed [km/h]	50.6	63.6	62.8	62.3	62.6	62.4	57.6	
Top Speed [km/h]	64.0	64.8	63.4	62.9	63.0	63.5	60.9	
Avg. Dist. to Rail [m]	8.2	3.8	3.3	3.0	1.1	3.3	7.5	
Avg. Stride Freq. [Hz]	2.2	2.3	2.3	2.2	2.3	2.3	2.2	
Avg. Stride Length [m]	6.4	7.7	7.7	7.8	7.6	7.6	7.3	





Report Created: Sun 12 May 2024 18:49 GMT+10

[] Ranking at each section and finish

-:--- No data available at this section

NA No data available



Page 9/17

E

Т

lorse/Jockey Name	Aiden
Final Rank	6
Fastest Section Time (Section)	0:11.12 (1200m)
[op Speed [km/h] (Section)	66.5 (1200m)
Race State	Finished

Sunshine Coast Poly Track QLD Professional

Race 7: WEALTHMED AUSTRALIA BENCHMARK 55 Handicap - S 1400m

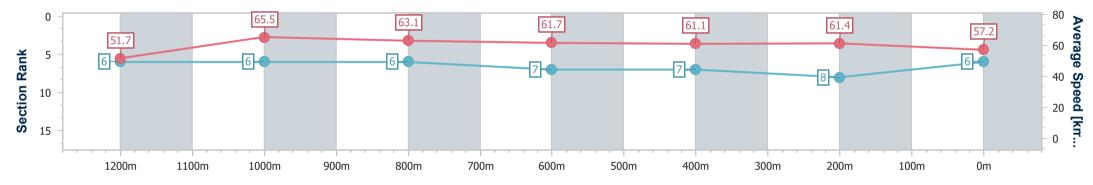


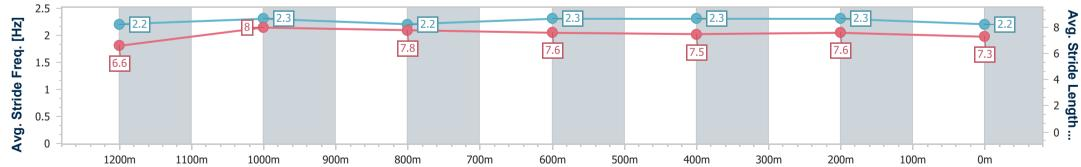
Page 10/17

12 May 2024 - 16:17 Track Rating: Synthetic, Weather: Fine, Rail Position: True

data processed by

Section	Overall	1200m	1000m	800m	600m	400m	200m
Section Times	1:24.90 [6] (0:14.01)	1:10.89 [6] (0:11.12)	0:59.77 [6] (0:11.45)	0:48.32 [6] (0:11.98)	0:36.34 [7] (0:12.05)	0:24.29 [7] (0:11.77)	0:12.52 [8] (0:12.52)
Average Speed [km/h]	51.7	65.5	63.1	61.7	61.1	61.4	57.2
Top Speed [km/h]	65.6	66.5	63.7	62.6	61.7	62.8	58.9
Avg. Dist. to Rail [m]	9.3	4.5	3.5	3.8	3.3	6.4	10.2
Avg. Stride Freq. [Hz]	2.2	2.3	2.2	2.3	2.3	2.3	2.2
Avg. Stride Length [m]	6.6	8.0	7.8	7.6	7.5	7.6	7.3





Report Created: Sun 12 May 2024 18:49 GMT+10

[] Ranking at each section and finish

-:--- No data available at this section

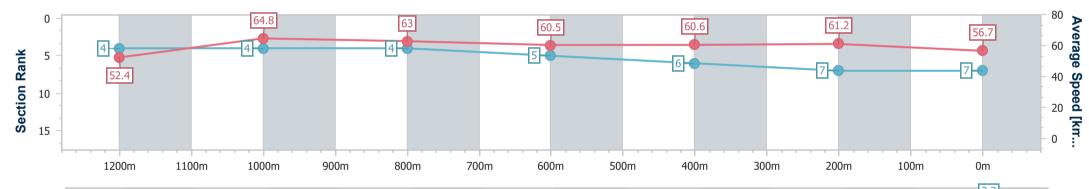
Horse/Jockey Name	Step On Fire
Final Rank	7
Fastest Section Time (Section)	0:11.14 (1200m)
Top Speed [km/h] (Section)	66.3 (1200m)
Race State	Finished

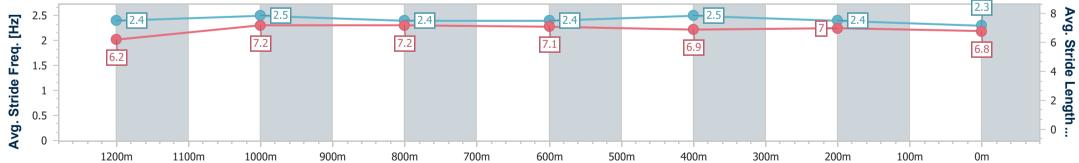
Race 7: WEALTHMED AUSTRALIA BENCHMARK 55 Handicap -



12 May 2024 - 16:17 Track Rating: Synthetic, Weather: Fine, Rail Position: True

Section	Overall	1200m	1000m	800m	600m	400m	200m
Section Times	1:24.95 [7] (0:13.79)	1:11.16 [4] (0:11.14)	1:00.02 [4] (0:11.46)	0:48.56 [4] (0:12.10)	0:36.46 [5] (0:12.03)	0:24.43 [6] (0:11.79)	0:12.64 [7] (0:12.64)
Average Speed [km/h]	52.4	64.8	63.0	60.5	60.6	61.2	56.7
Top Speed [km/h]	65.6	66.3	64.4	61.6	61.9	61.8	59.6
Avg. Dist. to Rail [m]	5.9	1.6	2.4	2.5	2.0	4.5	8.5
Avg. Stride Freq. [Hz]	2.4	2.5	2.4	2.4	2.5	2.4	2.3
Avg. Stride Length [m]	6.2	7.2	7.2	7.1	6.9	7.0	6.8





Report Created: Sun 12 May 2024 18:49 GMT+10

[] Ranking at each section and finish

-:--- No data available at this section

NA No data available



Page 11/17

|--|

Horse/Jockey Name	Parchemin
Final Rank	8
Fastest Section Time (Section)	0:11.31 (1200m)
Top Speed [km/h] (Section)	65.2 (1200m)
Race State	Finished

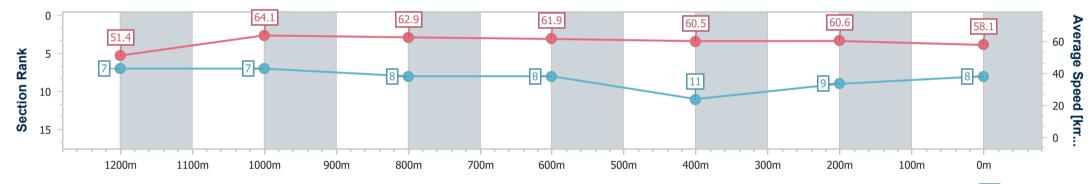


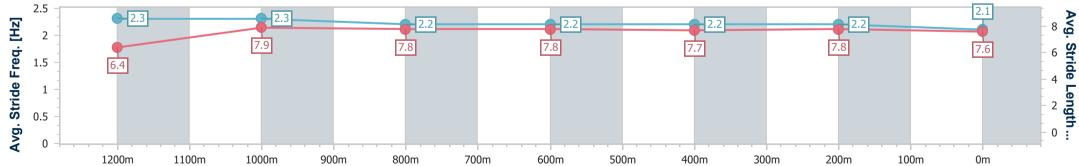
Sunshine Coast Poly Track QLD Professional Race 7: WEALTHMED AUSTRALIA BENCHMARK 55 Handicap - 1400m



12 May 2024 - 16:17 Track Rating: Synthetic, Weather: Fine, Rail Position: True

Section	Overall	1200m	1000m	800m	600m	400m	200m			
Section Times	1:25.13 [8] (0:14.09)	1:11.04 [7] (0:11.31)	0:59.73 [7] (0:11.45)	0:48.28 [8] (0:11.91)	0:36.37 [8] (0:12.14)	0:24.23 [11] (0:11.91)	0:12.32 [9] (0:12.32)			
Average Speed [km/h]	51.4	64.1	62.9	61.9	60.5	60.6	58.1			
Top Speed [km/h]	64.0	65.2	64.2	62.8	61.2	61.3	59.6			
Avg. Dist. to Rail [m]	5.2	3.1	3.9	3.3	2.9	5.1	5.0			
Avg. Stride Freq. [Hz]	2.3	2.3	2.2	2.2	2.2	2.2	2.1			
Avg. Stride Length [m]	6.4	7.9	7.8	7.8	7.7	7.8	7.6			





Report Created: Sun 12 May 2024 18:49 GMT+10

[] Ranking at each section and finish

-:--- No data available at this section

NA No data available



Page 12/17

Horse/Jockey Name	Claudius
Final Rank	9
Fastest Section Time (Section)	0:10.69 (1200m)
Top Speed [km/h] (Section)	69.8 (1200m)
Race State	Finished



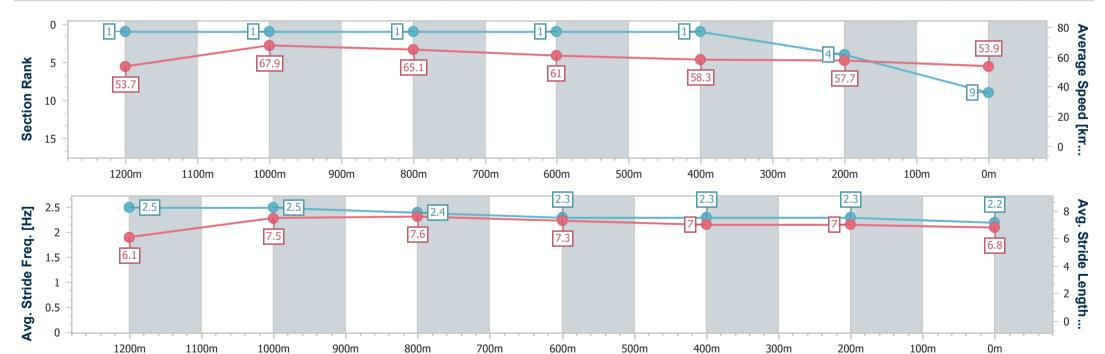
Race 7: WEALTHMED AUSTRALIA BENCHMARK 55 Handicap - S 1400m



12 May 2024 - 16:17

Track Rating: Synthetic, Weather: Fine, Rail Position: True

Section	Overall	1200m	1000m	800m	600m	400m	200m
Section Times	1:25.21 [9] (0:13.48)	1:11.73 [1] (0:10.69)	1:01.04 [1] (0:11.07)	0:49.97 [1] (0:11.88)	0:38.09 [1] (0:12.33)	0:25.76 [1] (0:12.47)	0:13.29 [4] (0:13.29)
Average Speed [km/h]	53.7	67.9	65.1	61.0	58.3	57.7	53.9
Top Speed [km/h]	69.3	69.8	66.8	63.2	59.2	58.3	56.2
Avg. Dist. to Rail [m]	10.6	2.9	2.0	1.0	0.3	0.3	0.7
Avg. Stride Freq. [Hz]	2.5	2.5	2.4	2.3	2.3	2.3	2.2
Avg. Stride Length [m]	6.1	7.5	7.6	7.3	7.0	7.0	6.8



Report Created: Sun 12 May 2024 18:49 GMT+10

[] Ranking at each section and finish

-:--- No data available at this section

NA No data available



Page 13/17

Horse/Jockey Name	Daunting Lady
Final Rank	10
Fastest Section Time (Section)	0:11.34 (1000m)
Top Speed [km/h] (Section)	66.2 (1200m)
Race State	Finished

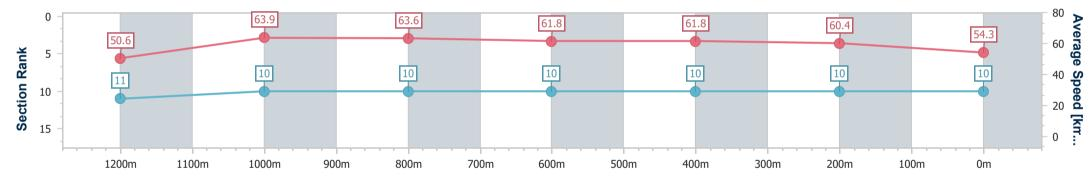


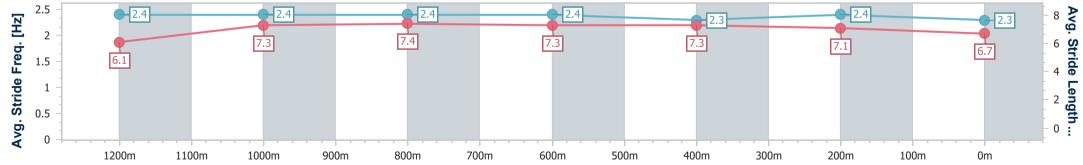
Race 7: WEALTHMED AUSTRALIA BENCHMARK 55 Handicap - S 1400m



12 May 2024 - 16:17 Track Rating: Synthetic, Weather: Fine, Rail Position: True

Section	Overall	1200m	1000m	800m	600m	400m	200m
Section Times	1:26.02 [10] (0:14.33)	1:11.69 [11] (0:11.41)	1:00.28 [10] (0:11.34)	0:48.94 [10] (0:11.93)	0:37.01 [10] (0:11.88)	0:25.13 [10] (0:11.93)	0:13.20 [10] (0:13.20)
Average Speed [km/h]	50.6	63.9	63.6	61.8	61.8	60.4	54.3
Top Speed [km/h]	65.0	66.2	64.5	62.5	62.9	61.7	58.2
Avg. Dist. to Rail [m]	9.0	4.4	3.8	3.4	3.2	6.4	6.5
Avg. Stride Freq. [Hz]	2.4	2.4	2.4	2.4	2.3	2.4	2.3
Avg. Stride Length [m]	6.1	7.3	7.4	7.3	7.3	7.1	6.7





Report Created: Sun 12 May 2024 18:49 GMT+10

[] Ranking at each section and finish

-:--- No data available at this section

NA No data available




Page 14/17

Horse/Jockey Name	Mussel Lines
Final Rank	11
Fastest Section Time (Section)	0:11.01 (1200m)
Top Speed [km/h] (Section)	67.9 (Overall)
Race State	Finished



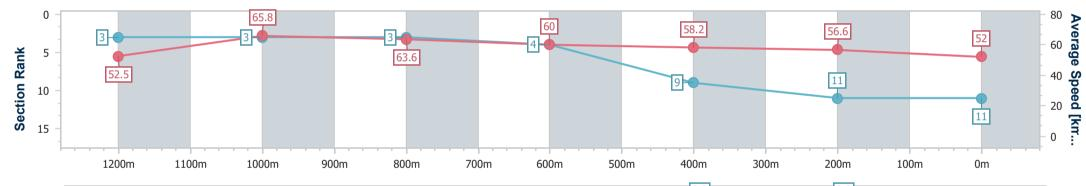
Race 7: WEALTHMED AUSTRALIA BENCHMARK 55 Handicap - 🕻 1400m

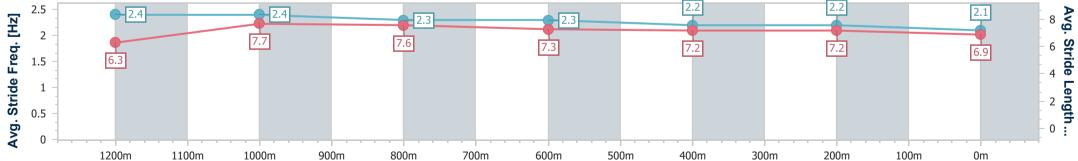




12 May 2024 - 16:17 Track Rating: Synthetic, Weather: Fine, Rail Position: True

Section	Overall	1200m	1000m	800m	600m	400m	200m
Section Times	1:27.23 [11] (0:13.76)	1:13.47 [3] (0:11.01)	1:02.46 [3] (0:11.34)	0:51.12 [3] (0:12.24)	0:38.88 [4] (0:12.35)	0:26.53 [9] (0:12.74)	0:13.79 [11] (0:13.79)
Average Speed [km/h]	52.5	65.8	63.6	60.0	58.2	56.6	52.0
Top Speed [km/h]	67.9	67.6	65.4	61.4	59.3	57.6	54.2
Avg. Dist. to Rail [m]	6.6	2.5	3.0	2.7	0.7	2.1	4.0
Avg. Stride Freq. [Hz]	2.4	2.4	2.3	2.3	2.2	2.2	2.1
Avg. Stride Length [m]	6.3	7.7	7.6	7.3	7.2	7.2	6.9





Report Created: Sun 12 May 2024 18:49 GMT+10

[] Ranking at each section and finish

No data available at this section -0----

NA No data available



Page 15/17

1	

Horse/Jockey Name	Cleary Adonis
Final Rank	2147483647
Fastest Section Time (Section)	0:11.34 (1200m)
Top Speed [km/h] (Section)	65.3 (1000m)
Race State	DidNotFinish



Race 7: WEALTHMED AUSTRALIA BENCHMARK 55 Handicap - 😋 1400m

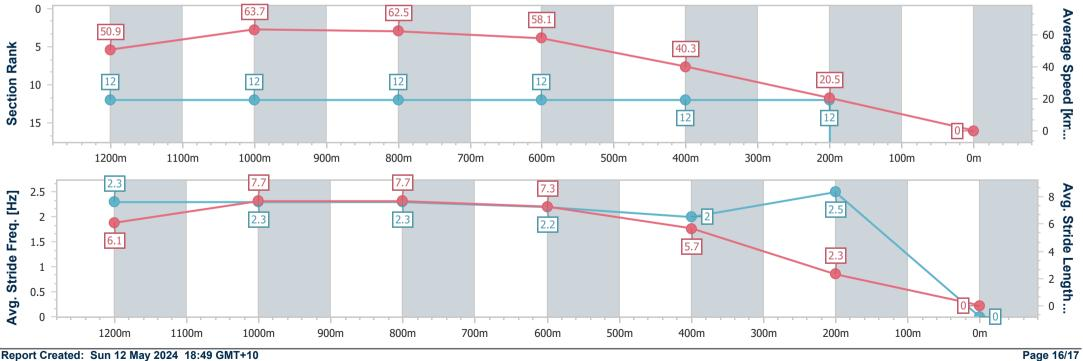




12 May 2024 - 16:17 Track Rating: Synthetic, Weather: Fine, Rail Position: True

Section	Overall	1200m	1000m	800m	600m	400m	200m			
Section Times	0:00.00 [2147483647] (0:14.48)	0:00.00 [12] (0:11.34)	0:00.00 [12] (0:11.50)	0:00.00 [12] (0:12.51)	0:00.00 [12] (0:18.01)	0:00.00 [12] (0:35.88)	-),			
Average Speed [km/h]	50.9	63.7	62.5	58.1	40.3	20.5	0.0			
Top Speed [km/h]	63.8	65.1	65.3	61.9	56.4	31.0	,-			
Avg. Dist. to Rail [m]	3.5	1.3	0.4	0.7	0.3	0.4	0.0			
Avg. Stride Freq. [Hz]	2.3	2.3	2.3	2.2	2.0	2.5				
Avg. Stride Length [m]	6.1	7.7	7.7	7.3	5.7	2.3				

Ő



Report Created: Sun 12 May 2024 18:49 GMT+10

[] Ranking at each section and finish

No data available at this section -0----



Report Created: Sun 12 May 2024 18:49 GMT+10

[] Ranking at each section and finish

-:--- No data available at this section

NA No data available



Page 17/17



Race 8: TAB BENCHMARK 58 Handicap - 1000m

12 May 2024 - 16:51



Track Rating: Synthetic, Weather: , Rail Position: True

Secti Field		5				Overall 0:58.21 (0:13.65)	800m 0:44.56 (0:10.88)	600m 0:33.68 (0:11.02)	400m 0:22.66 (0:11.00)	200m 0:11.66 (0:11.66)		Last 600m 0:33.68	
Rank	TAE	B Horse/Jockey	Barrier	Top Speed [km/h]	Fastest Section						Margin		Distance Travelled [m]
1	15	BULSARA	3	69.1	0:10.77	0:58.21 [1]	0:44.45 [3]	0:33.68 [1]	0:22.62 [2]	0:11.62 [2]	0:58.21	0:33.68	
		Shania Willis		800m	800m	(0:13.76)	(0:10.77)	(0:11.06)	(0:11.00)	(0:11.62)			
2	12	RUSSIAN PINS	8	68.9	0:10.89	0:58.25 [2]	0:44.57 [2]	0:33.68 [3]	0:22.70 [1]	0:11.70 [1]	0.2L	0:33.68	+1
		Michael Cahill		800m	800m	(0:13.68)	(0:10.89)	(0:10.98)	(0:11.00)	(0:11.70)			
3	3	COPPER SUNSET	7	68.7	0:10.75	0:59.03 [3]	0:44.95 [6]	0:34.20 [7]	0:23.06 [7]	0:11.90 [4]	4.7L	0:34.20	-2
		Paul Hamblin		800m	800m	(0:14.08)	(0:10.75)	(0:11.14)	(0:11.16)	(0:11.90)			
4	11	CITY CHICK	18	68.3	0:10.94	0:59.05 [4]	0:45.22 [5]	0:34.28 [6]	0:23.15 [6]	0:12.05 [3]	4.8L	0:34.28	+5
		Nikki Olzard		800m	800m	(0:13.83)	(0:10.94)	(0:11.13)	(0:11.10)	(0:12.05)			
5	10	MISSILE ONE	16	68.3	0:10.94	0:59.32 [5]	0:45.50 [4]	0:34.56 [4]	0:23.49 [4]	0:12.18 [5]	6.3L	0:34.56	+4
		Emily Lang		800m	800m	(0:13.82)	(0:10.94)	(0:11.07)	(0:11.31)	(0:12.18)			
6	6	IRON POWER	17	68.7	0:11.02	0:59.44 [6]	0:45.20 [9]	0:34.18 [9]	0:22.91 [9]	0:11.72 [8]	6.8L	0:34.18	+9
		Nathan Thomas		800m	800m	(0:14.24)	(0:11.02)	(0:11.27)	(0:11.19)	(0:11.72)			
7	9	FLEUR DE VIE	6	69.8	0:10.56	0:59.47 [7]	0:45.27 [7]	0:34.71 [5]	0:23.61 [5]	0:12.11 [7]	7L	0:34.71	-6
		Jake Bayliss		800m	800m	(0:14.20)	(0:10.56)	(0:11.10)	(0:11.50)	(0:12.11)			
8	8	BOLD RANSOM	20	68.5	0:11.01	0:59.49 [8]	0:45.12 [11]	0:33.98 [11]	0:22.75 [11]	0:11.74 [9]	7.1L	0:33.98	+13
		Cody Collis		800m	400m	(0:14.37)	(0:11.14)	(0:11.23)	(0:11.01)	(0:11.74)			
9	17	STEAL THE FIELD	9	67.9	0:10.94	0:59.62 [9]	0:45.39 [8]	0:34.45 [8]	0:23.50 [8]	0:12.27 [6]	7.6L	0:34.45	+1
		Robbie Dolan		600m	800m	(0:14.23)	(0:10.94)	(0:10.95)	(0:11.23)	(0:12.27)			
10	14	SET ABLAZE	10	67.4	0:11.13	1:00.11 [10]	0:45.80 [10]	0:34.67 [10]	0:23.51 [10]	0:12.21 [10]	10.6L	0:34.67	+7
		Jim Byrne		800m	800m	(0:14.31)	(0:11.13)	(0:11.16)	(0:11.30)	(0:12.21)			

Scratched: Curry Legend (#18), Torre Egger (#16), Cosmic Serenade (#1), Shinshinto (#4), Money Man (#2), Bet Lucy (#19), Soozie Maree (#20), On Merit (#7), Buckaltius (#5)

Report Created: Tue 14 May 2024 18:55 GMT+10 (Note: Timing is based on position data)

- [] Ranking at each section and finish
- -:--- No data available at this section
- NA No data available

- SCN Saddle cloth number DNF Did not finish
- **DNT** Did not track





Race 8: TAB BENCHMARK 58 Handicap - 1000m

12 May 2024 - 16:51



Track Rating: Synthetic, Weather: , Rail Position: True

Section Field Times	5				Overall 0:58.21 (0:13.65)	800m 0:44.56 (0:10.88)	600m 0:33.68 (0:11.02)	400m 0:22.66 (0:11.00)	200m 0:11.66 (0:11.66)		Last 600m 0:33.68	
Rank TAE	B Horse/Jockey	Barrier	Top Speed [km/h]	Fastest Section						Margin		Distance Travelled [m]
11 13	SIDE SHOW SALLY	1	68.5	0:10.89	1:01.88 [11]	0:48.23 [1]	0:37.34 [2]	0:26.15 [3]	0:13.98 [11]	20.9L	0:37.34	-3
	Samantha Collett		800m	800m	(0:13.65)	(0:10.89)	(0:11.19)	(0:12.17)	(0:13.98)			

Scratched: Curry Legend (#18), Torre Egger (#16), Cosmic Serenade (#1), Shinshinto (#4), Money Man (#2), Bet Lucy (#19), Soozie Maree (#20), On Merit (#7), Buckaltius (#5)

Report Created: Tue 14 May 2024 18:55 GMT+10 (Note: Timing is based on position data)

- [] Ranking at each section and finish
- -:--- No data available at this section

NA No data available

SCNSaddle cloth numberDNFDid not finish

DNT Did not track



Page 2/13

Horse/Jockey Name	Bulsara
Final Rank	1
Fastest Section Time (Section)	0:10.77 (800m)
Top Speed [km/h] (Section)	69.1 (800m)
Race State	Finished

Race 8: TAB BENCHMARK 58 Handicap - 1000m



Page 3/13

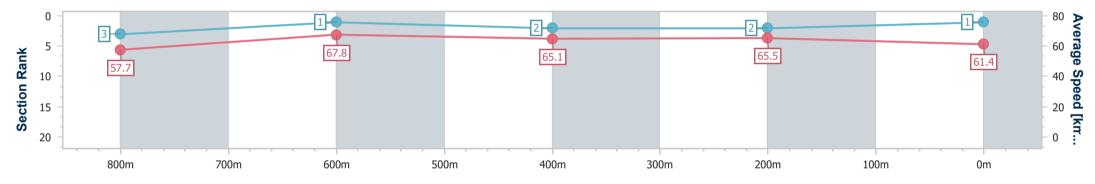
TRIPLESDATA

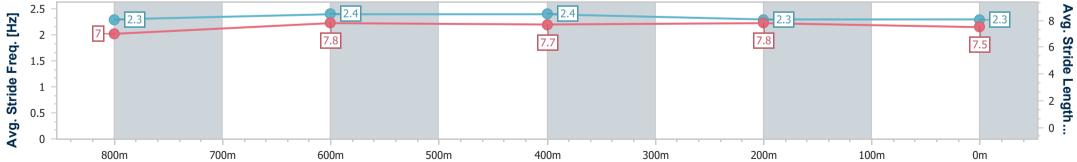
12 May 2024 - 16:51 Track Rating: Synthetic, Weather: , Rail Position: True

data processed by

A.

Section	Overall	800m	600m	400m	200m				
Section Times	0:58.21 [1] (0:13.76)	0:44.45 [3] (0:10.77)	0:33.68 [1] (0:11.06)	0:22.62 [2] (0:11.00)	0:11.62 [2] (0:11.62)				
Average Speed [km/h]	57.7	67.8	65.1	65.5	61.4				
Top Speed [km/h]	62.8	69.1	68.2	66.4	66.0				
Avg. Dist. to Rail [m]	4.0	1.9	0.2	0.7	1.7				
Avg. Stride Freq. [Hz]	2.3	2.4	2.4	2.3	2.3				
Avg. Stride Length [m]	7.0	7.8	7.7	7.8	7.5				





Report Created: Tue 14 May 2024 18:55 GMT+10

[] Ranking at each section and finish

-:--- No data available at this section

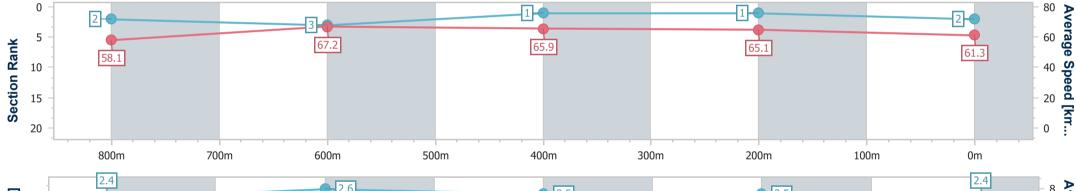
Horse/Jockey Name	Russian Pins
Final Rank	2
Fastest Section Time (Section)	0:10.89 (800m)
Top Speed [km/h] (Section)	68.9 (800m)
Race State	Finished

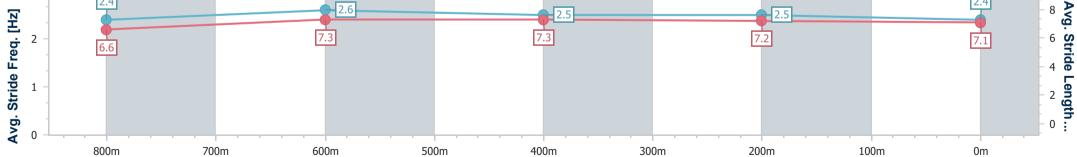
Race 8: TAB BENCHMARK 58 Handicap - 1000m



12 May 2024 - 16:51 Track Rating: Synthetic, Weather: , Rail Position: True

Section	Overall	800m	600m	400m	200m				
Section Times	0:58.25 [2] (0:13.68)	0:44.57 [2] (0:10.89)	0:33.68 [3] (0:10.98)	0:22.70 [1] (0:11.00)	0:11.70 [1] (0:11.70)				
Average Speed [km/h]	58.1	67.2	65.9	65.1	61.3				
Top Speed [km/h]	63.7	68.9	67.5	66.5	66.1				
Avg. Dist. to Rail [m]	5.5	2.1	0.4	1.7	2.6				
Avg. Stride Freq. [Hz]	2.4	2.6	2.5	2.5	2.4				
Avg. Stride Length [m]	6.6	7.3	7.3	7.2	7.1				





Report Created: Tue 14 May 2024 18:55 GMT+10

[] Ranking at each section and finish

-:--- No data available at this section

NA No data available



Page 4/13

Horse/Jockey Name	Copper Sunset
Final Rank	3
Fastest Section Time (Section)	0:10.75 (800m)
Top Speed [km/h] (Section)	68.7 (800m)
Race State	Finished

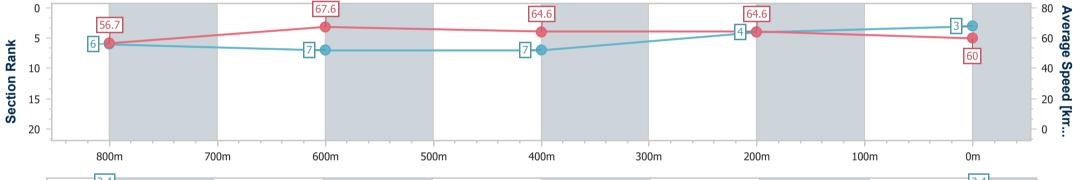
Race 8: TAB BENCHMARK 58 Handicap - 1000m

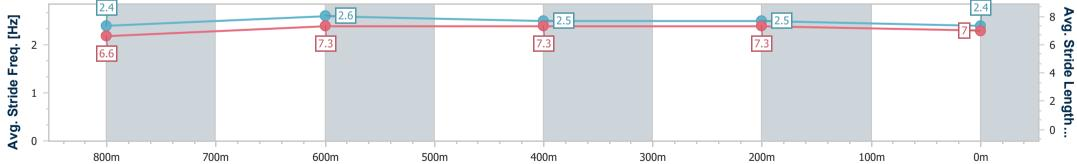


12 May 2024 - 16:51 Track Rating: Synthetic, Weather: , Rail Position: True

Section	Overall	800m	600m	400m	200m
Section Times	0:59.03 [3] (0:14.08)	0:44.95 [6] (0:10.75)	0:34.20 [7] (0:11.14)	0:23.06 [7] (0:11.16)	0:11.90 [4] (0:11.90)
Average Speed [km/h]	56.7	67.6	64.6	64.6	60.0
Top Speed [km/h]	62.9	68.7	68.2	65.4	65.5
Avg. Dist. to Rail [m]	3.7	0.8	0.4	0.8	0.8
Avg. Stride Freq. [Hz]	2.4	2.6	2.5	2.5	2.4
Avg. Stride Length [m]	6.6	7.3	7.3	7.3	7.0

Ĵ





Report Created: Tue 14 May 2024 18:55 GMT+10

[] Ranking at each section and finish

-:--- No data available at this section

NA No data available



Page 5/13

City Chick
4
0:10.94 (800m)
68.3 (800m)
Finished

Race 8: TAB BENCHMARK 58 Handicap - 1000m



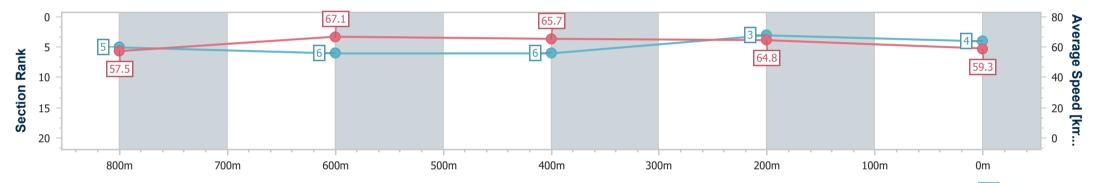
Page 6/13

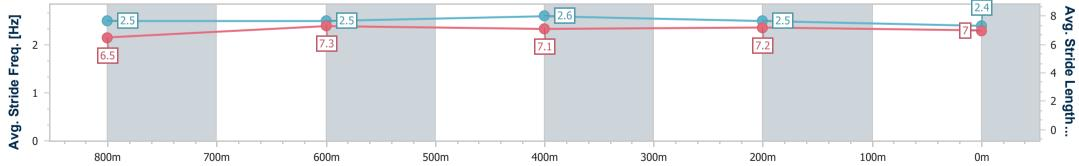
data processed by

12 May 2024 - 16:51 Track Rating: Synthetic, Weather: , Rail Position: True

Section	Overall	800m	600m	400m	200m				
Section Times	0:59.05 [4] (0:13.83)	0:45.22 [5] (0:10.94)	0:34.28 [6] (0:11.13)	0:23.15 [6] (0:11.10)	0:12.05 [3] (0:12.05)				
Average Speed [km/h]	57.5	67.1	65.7	64.8	59.3				
Top Speed [km/h]	63.3	68.3	67.6	66.3	65.5				
Avg. Dist. to Rail [m]	9.2	2.9	2.1	4.8	5.0				
Avg. Stride Freq. [Hz]	2.5	2.5	2.6	2.5	2.4				
Avg. Stride Length [m]	6.5	7.3	7.1	7.2	7.0				

Ĵ





Report Created: Tue 14 May 2024 18:55 GMT+10

[] Ranking at each section and finish

-:--- No data available at this section

Missile One
5
0:10.94 (800m)
68.3 (800m)
Finished

Race 8: TAB BENCHMARK 58 Handicap - 1000m



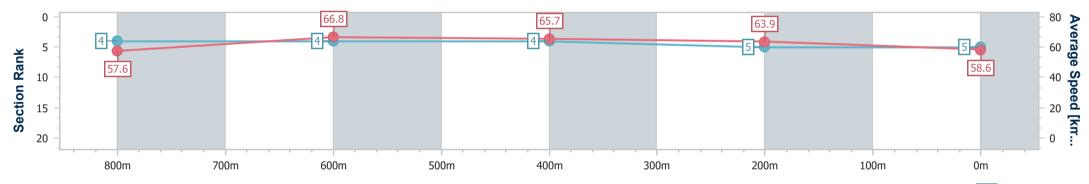
Page 7/13

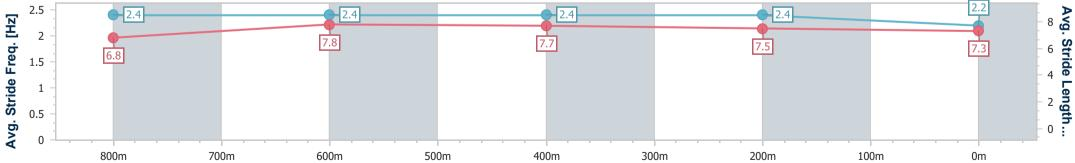
TRIPLESDATA

data processed by

12 May 2024 - 16:51 Track Rating: Synthetic, Weather: , Rail Position: True

Section	Overall	800m	600m	400m	200m
Section Times	0:59.32 [5] (0:13.82)	0:45.50 [4] (0:10.94)	0:34.56 [4] (0:11.07)	0:23.49 [4] (0:11.31)	0:12.18 [5] (0:12.18)
Average Speed [km/h]	57.6	66.8	65.7	63.9	58.6
Top Speed [km/h]	63.6	68.3	67.7	66.3	64.2
Avg. Dist. to Rail [m]	8.3	2.6	1.6	3.9	4.4
Avg. Stride Freq. [Hz]	2.4	2.4	2.4	2.4	2.2
Avg. Stride Length [m]	6.8	7.8	7.7	7.5	7.3





Report Created: Tue 14 May 2024 18:55 GMT+10

[] Ranking at each section and finish

-:--- No data available at this section

Horse/Jockey Name	Iron Power
Final Rank	6
Fastest Section Time (Section)	0:11.02 (800m)
Top Speed [km/h] (Section)	68.7 (800m)
Race State	Finished

Race 8: TAB BENCHMARK 58 Handicap - 1000m



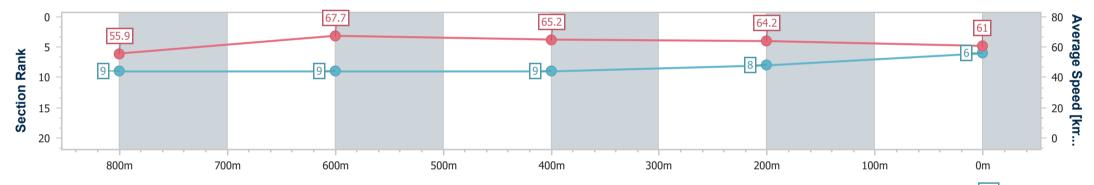
Page 8/13

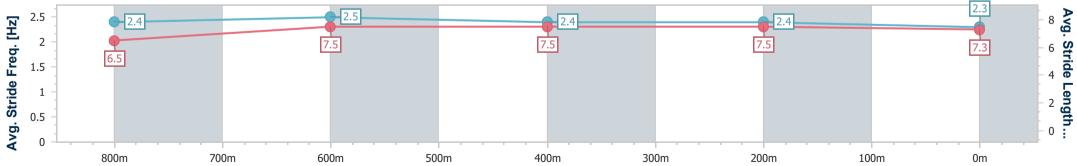
data processed by

12 May 2024 - 16:51 Track Rating: Synthetic, Weather: , Rail Position: True

Section	Overall	800m	600m	400m	200m				
Section Times	0:59.44 [6] (0:14.24)	0:45.20 [9] (0:11.02)	0:34.18 [9] (0:11.27)	0:22.91 [9] (0:11.19)	0:11.72 [8] (0:11.72)				
Average Speed [km/h]	55.9	67.7	65.2	64.2	61.0				
Top Speed [km/h]	62.9	68.7	68.3	65.6	65.0				
Avg. Dist. to Rail [m]	10.4	5.0	2.6	5.0	6.8				
Avg. Stride Freq. [Hz]	2.4	2.5	2.4	2.4	2.3				
Avg. Stride Length [m]	6.5	7.5	7.5	7.5	7.3				

Ĵ





Report Created: Tue 14 May 2024 18:55 GMT+10

[] Ranking at each section and finish

-:--- No data available at this section

Fleur De Vie
7
0:10.56 (800m)
69.8 (800m)
Finished

Race 8: TAB BENCHMARK 58 Handicap - 1000m



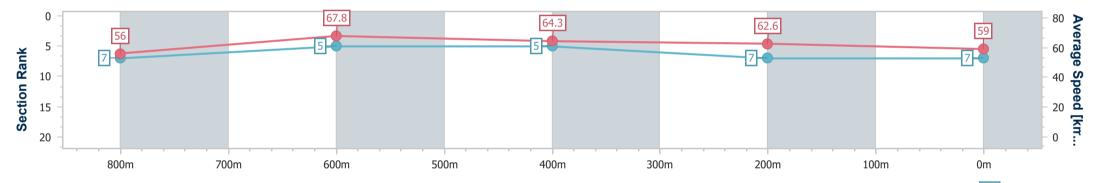
Page 9/13

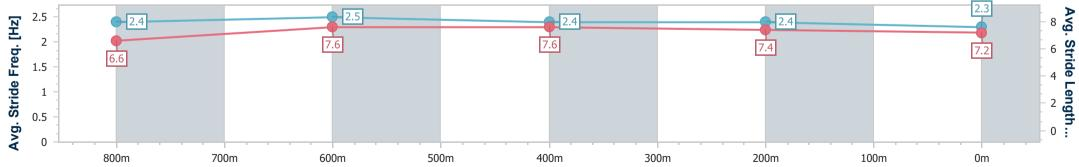
data processed by

12 May 2024 - 16:51 Track Rating: Synthetic, Weather: , Rail Position: True

Section	Overall	800m	600m	400m	200m				
Section Times	0:59.47 [7] (0:14.20)	0:45.27 [7] (0:10.56)	0:34.71 [5] (0:11.10)	0:23.61 [5] (0:11.50)	0:12.11 [7] (0:12.11)				
Average Speed [km/h]	56.0	67.8	64.3	62.6	59.0				
Top Speed [km/h]	64.5	69.8	68.4	64.8	63.1				
Avg. Dist. to Rail [m]	1.9	1.0	1.1	0.5	2.2				
Avg. Stride Freq. [Hz]	2.4	2.5	2.4	2.4	2.3				
Avg. Stride Length [m]	6.6	7.6	7.6	7.4	7.2				

Ĵ





Report Created: Tue 14 May 2024 18:55 GMT+10

[] Ranking at each section and finish

-:--- No data available at this section

Horse/Jockey Name	Bold Ransom
Final Rank	8
Fastest Section Time (Section)	0:11.01 (400m)
Top Speed [km/h] (Section)	68.5 (800m)
Race State	Finished

Race 8: TAB BENCHMARK 58 Handicap - 1000m



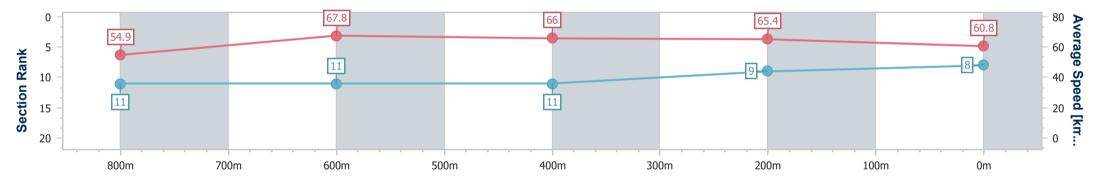
Page 10/13

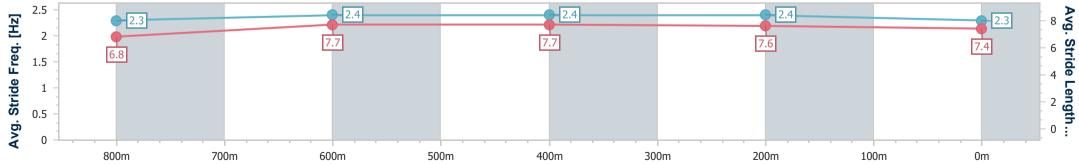
data processed by

12 May 2024 - 16:51 Track Rating: Synthetic, Weather: , Rail Position: True

Section	Overall	800m	600m	400m	200m				
Section Times	0:59.49 [8] (0:14.37)	0:45.12 [11] (0:11.14)	0:33.98 [11] (0:11.23)	0:22.75 [11] (0:11.01)	0:11.74 [9] (0:11.74)				
Average Speed [km/h]	54.9	67.8	66.0	65.4	60.8				
Top Speed [km/h]	61.7	68.5	68.0	66.5	66.0				
Avg. Dist. to Rail [m]	10.9	6.4	4.1	6.6	8.1				
Avg. Stride Freq. [Hz]	2.3	2.4	2.4	2.4	2.3				
Avg. Stride Length [m]	6.8	7.7	7.7	7.6	7.4				

Ĵ





Report Created: Tue 14 May 2024 18:55 GMT+10

[] Ranking at each section and finish

-:--- No data available at this section

'	

Horse/Jockey Name Steal The Field	
Final Rank 9	
Fastest Section Time (Section) 0:10.94 (800m)	
Top Speed [km/h] (Section) 67.9 (600m)	
Race State Finished	

Race 8: TAB BENCHMARK 58 Handicap - 1000m

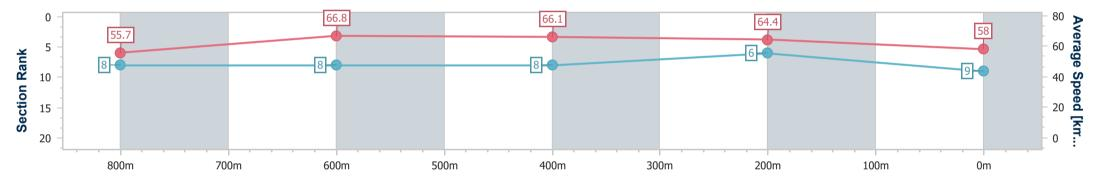


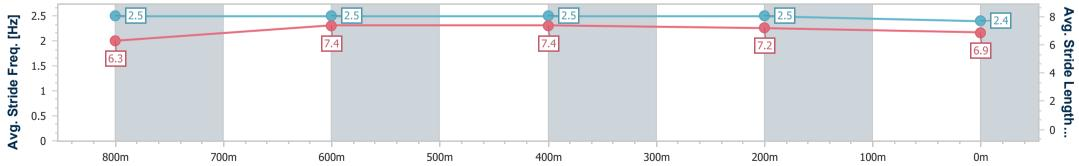
Page 11/13

data processed by

12 May 2024 - 16:51 Track Rating: Synthetic, Weather: , Rail Position: True

Section	Overall	800m	600m	400m	200m				
Section Times	0:59.62 [9] (0:14.23)	0:45.39 [8] (0:10.94)	0:34.45 [8] (0:10.95)	0:23.50 [8] (0:11.23)	0:12.27 [6] (0:12.27)				
Average Speed [km/h]	55.7	66.8	66.1	64.4	58.0				
Top Speed [km/h]	62.0	67.7	67.9	66.8	64.8				
Avg. Dist. to Rail [m]	6.2	2.3	0.7	4.8	6.3				
Avg. Stride Freq. [Hz]	2.5	2.5	2.5	2.5	2.4				
Avg. Stride Length [m]	6.3	7.4	7.4	7.2	6.9				





Report Created: Tue 14 May 2024 18:55 GMT+10

[] Ranking at each section and finish

-:--- No data available at this section

Horse/Jockey Name	Set Ablaze
Final Rank	10
Fastest Section Time (Section)	0:11.13 (800m)
Top Speed [km/h] (Section)	67.4 (800m)
Race State	Finished

Race 8: TAB BENCHMARK 58 Handicap - 1000m

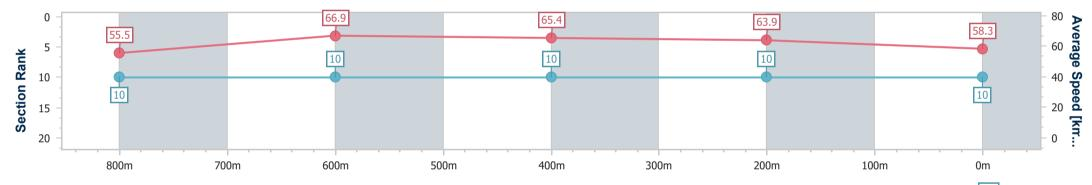


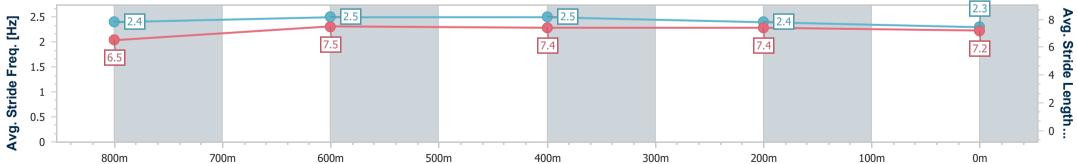
Page 12/13

data processed by

12 May 2024 - 16:51 Track Rating: Synthetic, Weather: , Rail Position: True

Section	Overall	800m	600m	400m	200m				
Section Times	1:00.11 [10] (0:14.31)	0:45.80 [10] (0:11.13)	0:34.67 [10] (0:11.16)	0:23.51 [10] (0:11.30)	0:12.21 [10] (0:12.21)				
Average Speed [km/h]	55.5	66.9	65.4	63.9	58.3				
Top Speed [km/h]	61.4	67.4	67.4	66.0	64.4				
Avg. Dist. to Rail [m]	8.7	4.4	2.1	3.3	3.8				
Avg. Stride Freq. [Hz]	2.4	2.5	2.5	2.4	2.3				
Avg. Stride Length [m]	6.5	7.5	7.4	7.4	7.2				





Report Created: Tue 14 May 2024 18:55 GMT+10

[] Ranking at each section and finish

-:--- No data available at this section

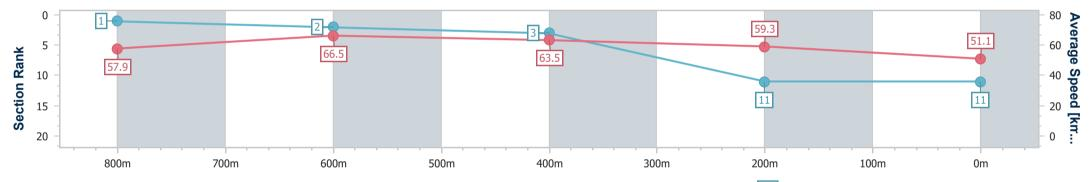
Horse/Jockey Name	Side Show Sally
Final Rank	11
Fastest Section Time (Section)	0:10.89 (800m)
Top Speed [km/h] (Section)	68.5 (800m)
Race State	Finished

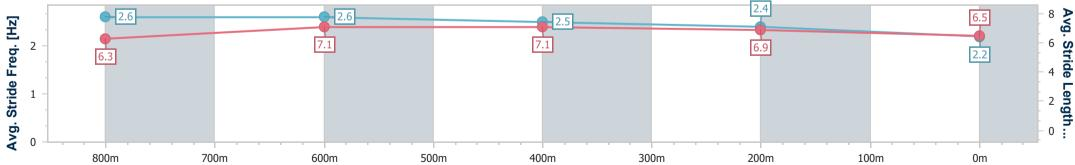
Race 8: TAB BENCHMARK 58 Handicap - 1000m



12 May 2024 - 16:51 Track Rating: Synthetic, Weather: , Rail Position: True

Section	Overall	800m	600m	400m	200m
Section Times	1:01.88 [11] (0:13.65)	0:48.23 [1] (0:10.89)	0:37.34 [2] (0:11.19)	0:26.15 [3] (0:12.17)	0:13.98 [11] (0:13.98)
Average Speed [km/	/h] 57.9	66.5	63.5	59.3	51.1
Top Speed [km/h]	63.8	68.5	66.7	64.2	59.5
Avg. Dist. to Rail [n	m] 2.6	0.8	1.4	1.7	0.6
Avg. Stride Freq. [H	lz] 2.6	2.6	2.5	2.4	2.2
Avg. Stride Length [[m] 6.3	7.1	7.1	6.9	6.5





Report Created: Tue 14 May 2024 18:55 GMT+10

[] Ranking at each section and finish

-:--- No data available at this section

NA No data available



Page 13/13



Race 8: TAB BENCHMARK 58 Handicap - 1000m

12 May 2024 - 16:51



Track Rating: Synthetic, Weather: , Rail Position: True

Secti Field		5				Overall 0:58.21 (0:13.65)	800m 0:44.56 (0:10.88)	600m 0:33.68 (0:11.02)	400m 0:22.66 (0:11.00)	200m 0:11.66 (0:11.66)		Last 600m 0:33.68	
Rank	TAE	B Horse/Jockey	Barrier	Top Speed [km/h]	Fastest Section						Margin		Distance Travelled [m]
1	15	BULSARA	3	69.1	0:10.77	0:58.21 [1]	0:44.45 [3]	0:33.68 [1]	0:22.62 [2]	0:11.62 [2]	0:58.21	0:33.68	
		Shania Willis		800m	800m	(0:13.76)	(0:10.77)	(0:11.06)	(0:11.00)	(0:11.62)			
2	12	RUSSIAN PINS	8	68.9	0:10.89	0:58.25 [2]	0:44.57 [2]	0:33.68 [3]	0:22.70 [1]	0:11.70 [1]	0.2L	0:33.68	+1
		Michael Cahill		800m	800m	(0:13.68)	(0:10.89)	(0:10.98)	(0:11.00)	(0:11.70)			
3	3	COPPER SUNSET	7	68.7	0:10.75	0:59.03 [3]	0:44.95 [6]	0:34.20 [7]	0:23.06 [7]	0:11.90 [4]	4.7L	0:34.20	-2
		Paul Hamblin		800m	800m	(0:14.08)	(0:10.75)	(0:11.14)	(0:11.16)	(0:11.90)			
4	11	CITY CHICK	18	68.3	0:10.94	0:59.05 [4]	0:45.22 [5]	0:34.28 [6]	0:23.15 [6]	0:12.05 [3]	4.8L	0:34.28	+5
		Nikki Olzard		800m	800m	(0:13.83)	(0:10.94)	(0:11.13)	(0:11.10)	(0:12.05)			
5	10	MISSILE ONE	16	68.3	0:10.94	0:59.32 [5]	0:45.50 [4]	0:34.56 [4]	0:23.49 [4]	0:12.18 [5]	6.3L	0:34.56	+4
		Emily Lang		800m	800m	(0:13.82)	(0:10.94)	(0:11.07)	(0:11.31)	(0:12.18)			
6	6	IRON POWER	17	68.7	0:11.02	0:59.44 [6]	0:45.20 [9]	0:34.18 [9]	0:22.91 [9]	0:11.72 [8]	6.8L	0:34.18	+9
		Nathan Thomas		800m	800m	(0:14.24)	(0:11.02)	(0:11.27)	(0:11.19)	(0:11.72)			
7	9	FLEUR DE VIE	6	69.8	0:10.56	0:59.47 [7]	0:45.27 [7]	0:34.71 [5]	0:23.61 [5]	0:12.11 [7]	7L	0:34.71	-6
		Jake Bayliss		800m	800m	(0:14.20)	(0:10.56)	(0:11.10)	(0:11.50)	(0:12.11)			
8	8	BOLD RANSOM	20	68.5	0:11.01	0:59.49 [8]	0:45.12 [11]	0:33.98 [11]	0:22.75 [11]	0:11.74 [9]	7.1L	0:33.98	+13
		Cody Collis		800m	400m	(0:14.37)	(0:11.14)	(0:11.23)	(0:11.01)	(0:11.74)			
9	17	STEAL THE FIELD	9	67.9	0:10.94	0:59.62 [9]	0:45.39 [8]	0:34.45 [8]	0:23.50 [8]	0:12.27 [6]	7.6L	0:34.45	+1
		Robbie Dolan		600m	800m	(0:14.23)	(0:10.94)	(0:10.95)	(0:11.23)	(0:12.27)			
10	14	SET ABLAZE	10	67.4	0:11.13	1:00.11 [10]	0:45.80 [10]	0:34.67 [10]	0:23.51 [10]	0:12.21 [10]	10.6L	0:34.67	+7
		Jim Byrne		800m	800m	(0:14.31)	(0:11.13)	(0:11.16)	(0:11.30)	(0:12.21)			

Scratched: Curry Legend (#18), Torre Egger (#16), Cosmic Serenade (#1), Shinshinto (#4), Money Man (#2), Bet Lucy (#19), Soozie Maree (#20), On Merit (#7), Buckaltius (#5)

Report Created: Tue 14 May 2024 18:55 GMT+10 (Note: Timing is based on position data)

- [] Ranking at each section and finish
- -:--- No data available at this section
- NA No data available

- SCN Saddle cloth number DNF Did not finish
- **DNT** Did not track





Race 8: TAB BENCHMARK 58 Handicap - 1000m

12 May 2024 - 16:51



Track Rating: Synthetic, Weather: , Rail Position: True

Section Field Times					Overall 0:58.21 (0:13.65)	800m 0:44.56 (0:10.88)	600m 0:33.68 (0:11.02)	400m 0:22.66 (0:11.00)	200m 0:11.66 (0:11.66)		Last 600m 0:33.68	
Rank TAB Horse/Jockey		Barrier	Top Speed [km/h]	Fastest Section						Margin		Distance Travelled [m]
11 13	SIDE SHOW SALLY	1	68.5	0:10.89	1:01.88 [11]	0:48.23 [1]	0:37.34 [2]	0:26.15 [3]	0:13.98 [11]	20.9L	0:37.34	-3
	Samantha Collett		800m	800m	(0:13.65)	(0:10.89)	(0:11.19)	(0:12.17)	(0:13.98)			

Scratched: Curry Legend (#18), Torre Egger (#16), Cosmic Serenade (#1), Shinshinto (#4), Money Man (#2), Bet Lucy (#19), Soozie Maree (#20), On Merit (#7), Buckaltius (#5)

Report Created: Tue 14 May 2024 18:55 GMT+10 (Note: Timing is based on position data)

- [] Ranking at each section and finish
- -:--- No data available at this section

NA No data available

SCNSaddle cloth numberDNFDid not finish

DNT Did not track



Page 2/13

Horse/Jockey Name	Bulsara						
Final Rank	1						
Fastest Section Time (Section)	0:10.77 (800m)						
Top Speed [km/h] (Section)	69.1 (800m)						
Race State	Finished						

Race 8: TAB BENCHMARK 58 Handicap - 1000m



Page 3/13


TRIPLESDATA


12 May 2024 - 16:51 Track Rating: Synthetic, Weather: , Rail Position: True

data processed by

A.

Section	Overall	800m	600m	400m	200m				
Section Times	0:58.21 [1] (0:13.76)	0:44.45 [3] (0:10.77)	0:33.68 [1] (0:11.06)	0:22.62 [2] (0:11.00)	0:11.62 [2] (0:11.62)				
Average Speed [km/h]	57.7	67.8	65.1	65.5	61.4				
Top Speed [km/h]	62.8	69.1	68.2	66.4	66.0				
Avg. Dist. to Rail [m]	4.0	1.9	0.2	0.7	1.7				
Avg. Stride Freq. [Hz]	2.3	2.4	2.4	2.3	2.3				
Avg. Stride Length [m]	7.0	7.8	7.7	7.8	7.5				





Report Created: Tue 14 May 2024 18:55 GMT+10

[] Ranking at each section and finish

-:--- No data available at this section

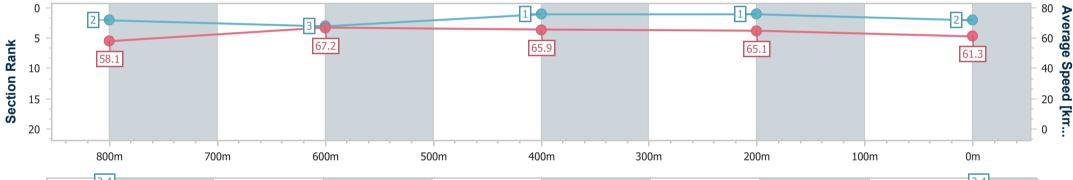
Russian Pins
2
0:10.89 (800m)
68.9 (800m)
Finished

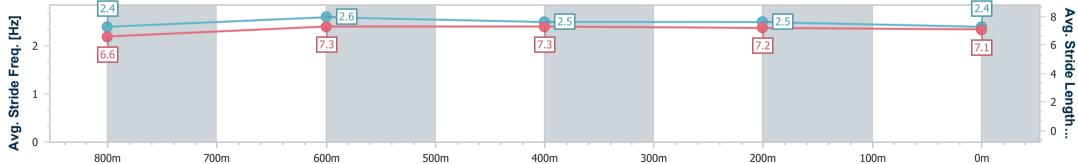
Race 8: TAB BENCHMARK 58 Handicap - 1000m



12 May 2024 - 16:51 Track Rating: Synthetic, Weather: , Rail Position: True

Section	Overall	800m	600m	400m	200m				
Section Times	0:58.25 [2] (0:13.68)	0:44.57 [2] (0:10.89)	0:33.68 [3] (0:10.98)	0:22.70 [1] (0:11.00)	0:11.70 [1] (0:11.70)				
Average Speed [km/h]	58.1	67.2	65.9	65.1	61.3				
Top Speed [km/h]	63.7	68.9	67.5	66.5	66.1				
Avg. Dist. to Rail [m]	5.5	2.1	0.4	1.7	2.6				
Avg. Stride Freq. [Hz]	2.4	2.6	2.5	2.5	2.4				
Avg. Stride Length [m]	6.6	7.3	7.3	7.2	7.1				





Report Created: Tue 14 May 2024 18:55 GMT+10

[] Ranking at each section and finish

-:--- No data available at this section

NA No data available



Page 4/13

Horse/Jockey Name	Copper Sunset
Final Rank	3
Fastest Section Time (Section)	0:10.75 (800m)
Top Speed [km/h] (Section)	68.7 (800m)
Race State	Finished

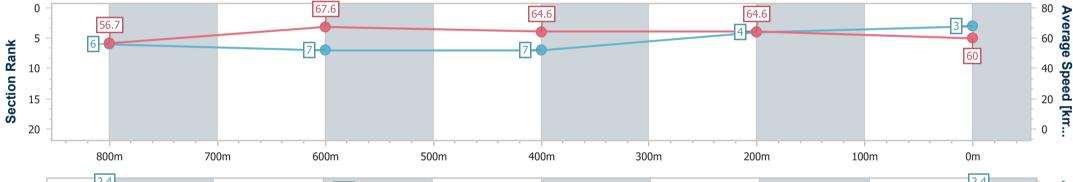
Race 8: TAB BENCHMARK 58 Handicap - 1000m




12 May 2024 - 16:51 Track Rating: Synthetic, Weather: , Rail Position: True

	Section	Overall	800m	600m	400m	200m				
	Section Times	0:59.03 [3] (0:14.08)	0:44.95 [6] (0:10.75)	0:34.20 [7] (0:11.14)	0:23.06 [7] (0:11.16)	0:11.90 [4] (0:11.90)				
A	verage Speed [km/h]	56.7	67.6	64.6	64.6	60.0				
	Top Speed [km/h]	62.9	68.7	68.2	65.4	65.5				
	Avg. Dist. to Rail [m]	3.7	0.8	0.4	0.8	0.8				
ŀ	vg. Stride Freq. [Hz]	2.4	2.6	2.5	2.5	2.4				
A	vg. Stride Length [m]	6.6	7.3	7.3	7.3	7.0				

Ĵ





Report Created: Tue 14 May 2024 18:55 GMT+10

[] Ranking at each section and finish

-:--- No data available at this section

NA No data available



Page 5/13

City Chick
4
0:10.94 (800m)
68.3 (800m)
Finished

Race 8: TAB BENCHMARK 58 Handicap - 1000m




Page 6/13


data processed by

12 May 2024 - 16:51 Track Rating: Synthetic, Weather: , Rail Position: True

Section	Overall	800m	600m	400m	200m				
Section Times	0:59.05 [4] (0:13.83)	0:45.22 [5] (0:10.94)	0:34.28 [6] (0:11.13)	0:23.15 [6] (0:11.10)	0:12.05 [3] (0:12.05)				
Average Speed [km/h]	57.5	67.1	65.7	64.8	59.3				
Top Speed [km/h]	63.3	68.3	67.6	66.3	65.5				
Avg. Dist. to Rail [m]	9.2	2.9	2.1	4.8	5.0				
Avg. Stride Freq. [Hz]	2.5	2.5	2.6	2.5	2.4				
Avg. Stride Length [m]	6.5	7.3	7.1	7.2	7.0				

Ĵ





Report Created: Tue 14 May 2024 18:55 GMT+10

[] Ranking at each section and finish

-:--- No data available at this section

Missile One
5
0:10.94 (800m)
68.3 (800m)
Finished

Race 8: TAB BENCHMARK 58 Handicap - 1000m



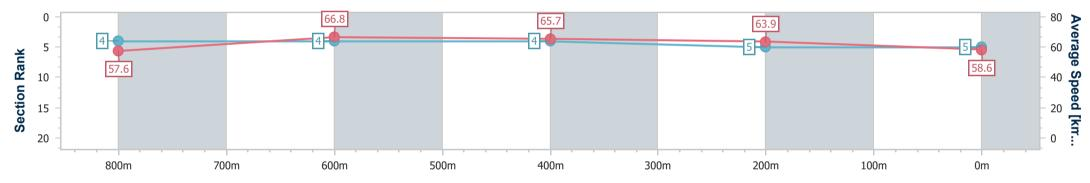
Page 7/13

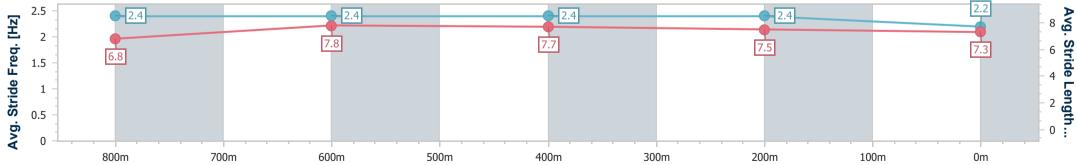
TRIPLESDATA

data processed by

12 May 2024 - 16:51 Track Rating: Synthetic, Weather: , Rail Position: True

Section	Overall	800m	600m	400m	200m
Section Times	0:59.32 [5] (0:13.82)	0:45.50 [4] (0:10.94)	0:34.56 [4] (0:11.07)	0:23.49 [4] (0:11.31)	0:12.18 [5] (0:12.18)
Average Speed [km/h]	57.6	66.8	65.7	63.9	58.6
Top Speed [km/h]	63.6	68.3	67.7	66.3	64.2
Avg. Dist. to Rail [m]	8.3	2.6	1.6	3.9	4.4
Avg. Stride Freq. [Hz]	2.4	2.4	2.4	2.4	2.2
Avg. Stride Length [m]	6.8	7.8	7.7	7.5	7.3





Report Created: Tue 14 May 2024 18:55 GMT+10

[] Ranking at each section and finish

-:--- No data available at this section

Horse/Jockey Name	Iron Power
Final Rank	6
Fastest Section Time (Section)	0:11.02 (800m)
Top Speed [km/h] (Section)	68.7 (800m)
Race State	Finished

Race 8: TAB BENCHMARK 58 Handicap - 1000m



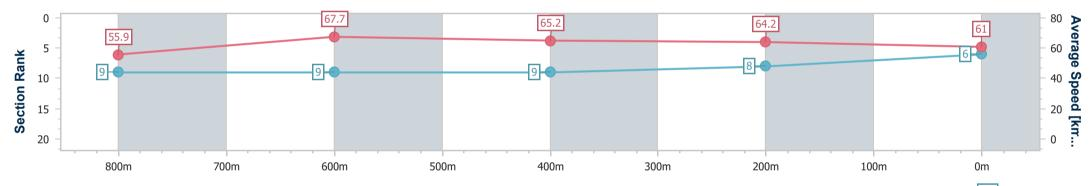
Page 8/13

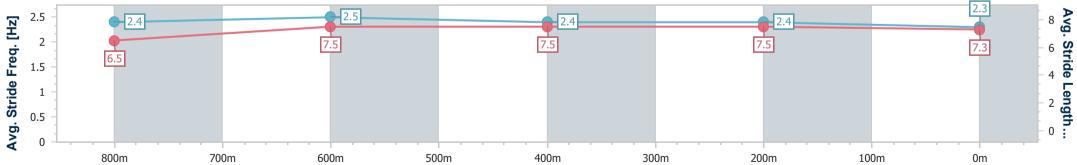
data processed by

12 May 2024 - 16:51 Track Rating: Synthetic, Weather: , Rail Position: True

Section	Overall	800m	600m	400m	200m				
Section Times	0:59.44 [6] (0:14.24)	0:45.20 [9] (0:11.02)	0:34.18 [9] (0:11.27)	0:22.91 [9] (0:11.19)	0:11.72 [8] (0:11.72)				
Average Speed [km/h]	55.9	67.7	65.2	64.2	61.0				
Top Speed [km/h]	62.9	68.7	68.3	65.6	65.0				
Avg. Dist. to Rail [m]	10.4	5.0	2.6	5.0	6.8				
Avg. Stride Freq. [Hz]	2.4	2.5	2.4	2.4	2.3				
Avg. Stride Length [m]	6.5	7.5	7.5	7.5	7.3				

Ĵ





Report Created: Tue 14 May 2024 18:55 GMT+10

[] Ranking at each section and finish

-:--- No data available at this section

Fleur De Vie
7
0:10.56 (800m)
69.8 (800m)
Finished

Race 8: TAB BENCHMARK 58 Handicap - 1000m




Page 9/13


data processed by

12 May 2024 - 16:51 Track Rating: Synthetic, Weather: , Rail Position: True

Section	Overall	800m	600m	400m	200m				
Section Times	0:59.47 [7] (0:14.20)	0:45.27 [7] (0:10.56)	0:34.71 [5] (0:11.10)	0:23.61 [5] (0:11.50)	0:12.11 [7] (0:12.11)				
Average Speed [km/h]	56.0	67.8	64.3	62.6	59.0				
Top Speed [km/h]	64.5	69.8	68.4	64.8	63.1				
Avg. Dist. to Rail [m]	1.9	1.0	1.1	0.5	2.2				
Avg. Stride Freq. [Hz]	2.4	2.5	2.4	2.4	2.3				
Avg. Stride Length [m]	6.6	7.6	7.6	7.4	7.2				

Ĵ





Report Created: Tue 14 May 2024 18:55 GMT+10

[] Ranking at each section and finish

-:--- No data available at this section

Horse/Jockey Name	Bold Ransom
Final Rank	8
Fastest Section Time (Section)	0:11.01 (400m)
Top Speed [km/h] (Section)	68.5 (800m)
Race State	Finished

Race 8: TAB BENCHMARK 58 Handicap - 1000m




Page 10/13

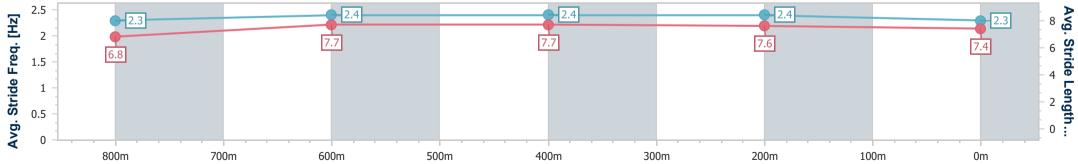
data processed by

12 May 2024 - 16:51 Track Rating: Synthetic, Weather: , Rail Position: True

Section	Overall	800m	600m	400m	200m				
Section Times	0:59.49 [8] (0:14.37)	0:45.12 [11] (0:11.14)	0:33.98 [11] (0:11.23)	0:22.75 [11] (0:11.01)	0:11.74 [9] (0:11.74)				
Average Speed [km/h]	54.9	67.8	66.0	65.4	60.8				
Top Speed [km/h]	61.7	68.5	68.0	66.5	66.0				
Avg. Dist. to Rail [m]	10.9	6.4	4.1	6.6	8.1				
Avg. Stride Freq. [Hz]	2.3	2.4	2.4	2.4	2.3				
Avg. Stride Length [m]	6.8	7.7	7.7	7.6	7.4				

Ĵ





Report Created: Tue 14 May 2024 18:55 GMT+10

[] Ranking at each section and finish

-:--- No data available at this section

Horse/Jockey Name Steal The Field	
Horse/Jockey Name Steal The Field	
Final Rank 9	
Fastest Section Time (Section) 0:10.94 (800m)	
Top Speed [km/h] (Section) 67.9 (600m)	
Race State Finished	

Race 8: TAB BENCHMARK 58 Handicap - 1000m

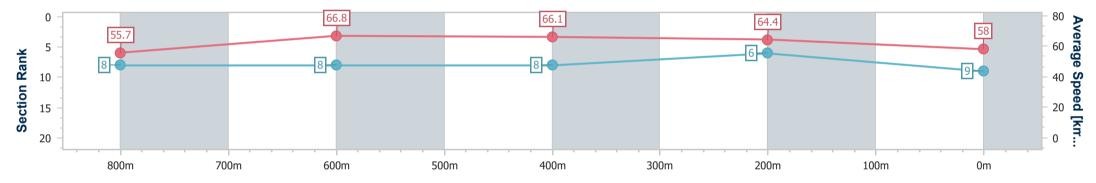



Page 11/13

data processed by

12 May 2024 - 16:51 Track Rating: Synthetic, Weather: , Rail Position: True

Section	Overall	800m	600m	400m	200m				
Section Times	0:59.62 [9] (0:14.23)	0:45.39 [8] (0:10.94)	0:34.45 [8] (0:10.95)	0:23.50 [8] (0:11.23)	0:12.27 [6] (0:12.27)				
Average Speed [km/h]	55.7	66.8	66.1	64.4	58.0				
Top Speed [km/h]	62.0	67.7	67.9	66.8	64.8				
Avg. Dist. to Rail [m]	6.2	2.3	0.7	4.8	6.3				
Avg. Stride Freq. [Hz]	2.5	2.5	2.5	2.5	2.4				
Avg. Stride Length [m]	6.3	7.4	7.4	7.2	6.9				





Report Created: Tue 14 May 2024 18:55 GMT+10

[] Ranking at each section and finish

-:--- No data available at this section

Horse/Jockey Name	Set Ablaze
Final Rank	10
Fastest Section Time (Section)	0:11.13 (800m)
Top Speed [km/h] (Section)	67.4 (800m)
Race State	Finished

Race 8: TAB BENCHMARK 58 Handicap - 1000m

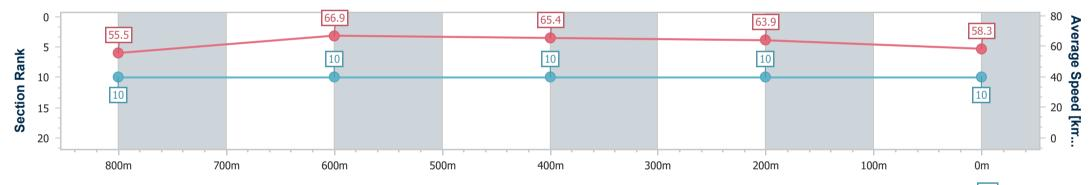



Page 12/13

data processed by

12 May 2024 - 16:51 Track Rating: Synthetic, Weather: , Rail Position: True

Section	Overall	800m	600m	400m	200m				
Section Times	1:00.11 [10] (0:14.31)	0:45.80 [10] (0:11.13)	0:34.67 [10] (0:11.16)	0:23.51 [10] (0:11.30)	0:12.21 [10] (0:12.21)				
Average Speed [km/h]	55.5	66.9	65.4	63.9	58.3				
Top Speed [km/h]	61.4	67.4	67.4	66.0	64.4				
Avg. Dist. to Rail [m]	8.7	4.4	2.1	3.3	3.8				
Avg. Stride Freq. [Hz]	2.4	2.5	2.5	2.4	2.3				
Avg. Stride Length [m]	6.5	7.5	7.4	7.4	7.2				





Report Created: Tue 14 May 2024 18:55 GMT+10

[] Ranking at each section and finish

-:--- No data available at this section

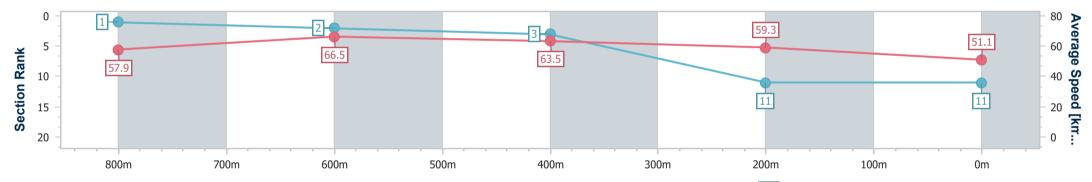
Horse/Jockey Name	Side Show Sally
Final Rank	11
Fastest Section Time (Section)	0:10.89 (800m)
Top Speed [km/h] (Section)	68.5 (800m)
Race State	Finished

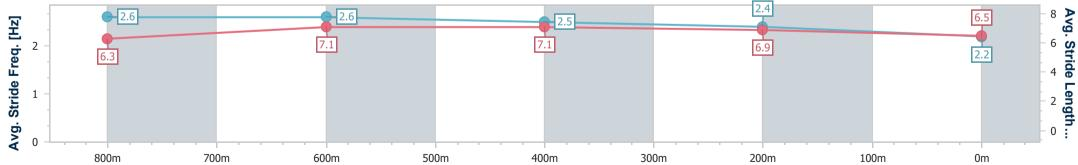
Race 8: TAB BENCHMARK 58 Handicap - 1000m



12 May 2024 - 16:51 Track Rating: Synthetic, Weather: , Rail Position: True

Section	Overall	800m	600m	400m	200m
Section Times	1:01.88 [11] (0:13.65)	0:48.23 [1] (0:10.89)	0:37.34 [2] (0:11.19)	0:26.15 [3] (0:12.17)	0:13.98 [11] (0:13.98)
Average Speed [km/h]	57.9	66.5	63.5	59.3	51.1
Top Speed [km/h]	63.8	68.5	66.7	64.2	59.5
Avg. Dist. to Rail [m]	2.6	0.8	1.4	1.7	0.6
Avg. Stride Freq. [Hz]	2.6	2.6	2.5	2.4	2.2
Avg. Stride Length [m]	6.3	7.1	7.1	6.9	6.5





Report Created: Tue 14 May 2024 18:55 GMT+10

[] Ranking at each section and finish

-:--- No data available at this section

NA No data available



Page 13/13