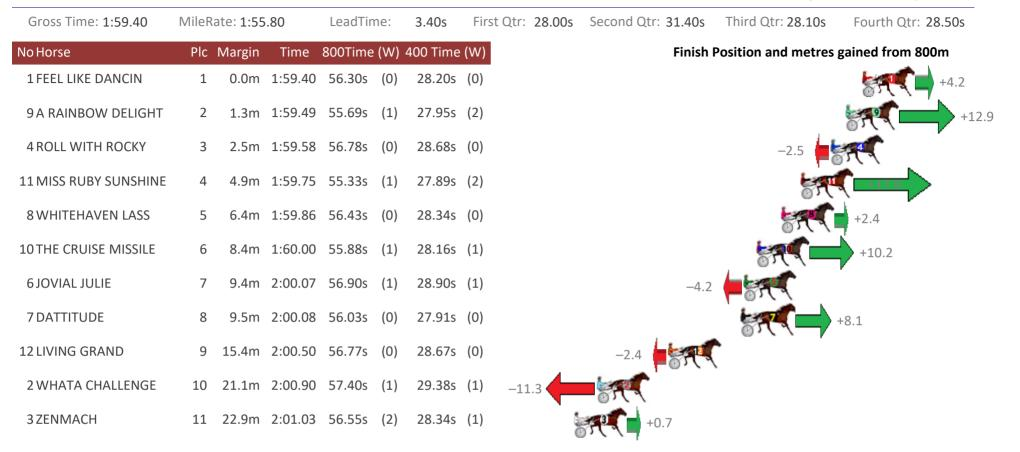
Albion Park Race 1 Distance 1660m

Friday, 7 February 2020







Home of Australian Harness Sectionals

Get your sectionals delivered to your inbox daily

Check out www.pjdata.com.au

Albion Park Race 2 Distance 1660m

Friday, 7 February 2020

Gross Time: 1:59.60	MileR	ate: 1:55	5.90	LeadTime	: 3.40s	First Qtr: 27.60s	Second Qtr: 32.30s	Third Qtr: 28.20s	Fourth Qtr: 28.10s
No Horse	Plc	Margin	Time	800Time (V	V) 400 Tir	ne (W)	Finish	Position and metres	gained from 800m
1 THREE MUGS IN	1	0.0m	1:59.60	56.00s (0) 27.80)s (0)			+4.2
6 INTRANSIT	2	1.7m	1:59.72	55.24s (2) 27.62	es (2)			+15.1
3 COLOMBIAN GOLD	3	2.3m	1:59.76	56.46s (0) 28.26	is (0)		-2.3	FR.
7 MAYWYNS BEST	4	3.0m	1:59.81	55.61s (2) 28.03	s (2)			+9.8
9 PACIFIC DRUMS	5	3.4m	1:59.84	55.54s (1) 27.38	3s (2)			+10.8
5 INVINCIBLE LOXTON	6	3.7m	1:59.86	56.53s (1) 28.36	is (1)		-3.3	e (
4 KURAHAUPO GAMBLE	R 7	3.8m	1:59.87	56.22s (1) 28.00)s (1)		5	+1.2
8 SPIKE BROMAC	8	4.3m	1:59.90	56.01s (0) 27.78	3s (0)		5	+4.1
2 HEZ RAZOR SHARP	9	6.7m	2:00.07	56.11s (1) 27.91	.s (1)		100 M	+2.7
10 PSYCHEDELIC	10	9.8m	2:00.29	56.10s (0) 27.88	3s (0)		+2.8	r
11 OUTLAW FELLA	11	11.5m	2:00.41	55.91s (0) 27.62	es (0)		+5.5	





Home of Australian Harness Sectionals

Get your sectionals delivered to your inbox daily

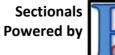
Check out www.pjdata.com.au

Albion Park Race 3 Distance 1660m

Friday, 7 February 2020

Gross Time: 2:01.90	MileRate: 1:58.	.20 Lea	LeadTime:		First Qtr: 28.10s	Second Qtr: 32.40s	Third Qtr: 30.10s	Fourth Qtr: 27.90s
No Horse	Plc Margin	Time 800T	me (W)	400 Time	(W)	Finish	Position and metres	gained from 800m
1 BRONSKI MACARENA	1 0.0m	2:01.90 57.7	Os (0)	27.61s	(0)			+4.2
6 GOJOE	2 1.5m	2:02.00 57.5	3s (1)	27.73s	(2)			+6.5
5 BEAUDACIOUS	3 1.6m	2:02.01 58.2	2s (0)	28.01s	(0)		-1.6	100 C
8 SIR BULSKI	4 7.5m	2:02.42 57.8	9s (0)	27.71s	(0)		ST.	+1.5
10 FOREST MAJOR	5 15.8m	2:03.00 58.2	6s (0)	27.98s	(0)	-2.2		
9 FEEL THE THRILL	6 16.6m	2:03.06 57.6	7s (1)	28.03s	(2)	ST.	+4.6	
7 NESTERS HILL	7 23.0m	2:03.50 59.4	1s (1)	29.24s	(1)		-19.4	
4 TILDALYN	8 25.5m	2:03.68 58.9	5s (1)	29.04s	(1)	-13.1		
3 VALKYRIE HANOVER	9 31.3m	2:04.08 59.0	4s (1)	29.36s	(2)	-14.3		





Home of Australian Harness Sectionals

Get your sectionals delivered to your inbox daily


Check out www.pjdata.com.au

The Racing Queensland Board (trading as Racing Queensland) and provider are not responsible for the completeness or accuracy of any of the information contained herein, and makes no representations about its suitability for any purpose.

а

Albion Park Race 4 Distance 2138m

Friday, 7 February 2020







Home of Australian Harness Sectionals

Get your sectionals delivered to your inbox daily

Check out www.pjdata.com.au

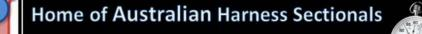
Albion Park Race 5 Distance 2138m

Friday, 7 February 2020

Gross Time: 2:38.40	MileRate: 1:59.20	LeadTime: 39.20s	First Qtr: 32.00s Second Qtr: 30.80s Third Qtr: 28.40s Fourth Qtr: 28.00s
No Horse	Plc Margin Time	e 800Time (W) 400 Time	e (W) Finish Position and metres gained from 800m
7 TRUE STEPPER	1 0.0m 2:38.4	0 56.40s (0) 28.00s	5 (O) 5 (O)
9 MEGA STAR	2 21.0m 2:39.8	7 56.92s (1) 28.53s	5 (1) -7.4
5 GHOST GUM	3 21.4m 2:39.9	0 57.27s (1) 28.87s	(1) _12.4
2 INCITER	4 21.7m 2:39.9	2 57.59s (0) 29.09s	(0) -16 <u>.9 572 (</u>
8 WANJIRU	5 25.7m 2:40.2	0 56.96s (1) 28.58s	
4 SIR SEMPER FIDELIS	6 29.5m 2:40.4	6 57.48s (0) 28.88s	(0) –15.3
3 ELZBOY	7 31.8m 2:40.6	3 58.32s (1) 29.89s	-27.2
1 OUR CHAMPION	8 36.3m 2:40.9	4 58.30s (0) 29.72s	(0) –26.9
6 A ROCKNROLL LEGACY	9 43.1m 2:41.4	2 58.31s (2) 29.85s	-27.1







Get your sectionals delivered to your inbox daily

Check out www.pjdata.com.au

The Racing Queensland Board (trading as Racing Queensland) and provider are not responsible for the completeness or accuracy of any of the information contained herein, and makes no representations about its suitability for any purpose.

а

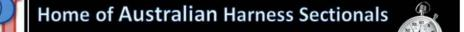
Albion Park Race 6 Distance 1660m

Friday, 7 February 2020

Gross Time: 1:59.20 MileRate: 1:55.50 LeadTime: 3.40s First Qtr: 27.60s Second Qtr: 30.40s Third Qtr: 29.10s Fourth Qtr: 28.70s Finish Position and metres gained from 800m No Horse Plc Margin Time 800Time (W) 400 Time (W) 0.0 0.0m 1:59.20 57.80s **6 FEARLESS FAITH** (0) 1 28.70s (0) **7 CHEESANDKISSES** 2 12.6m 2:00.10 57.15s (1) 28.04s (2) +9.09 FAVOURITEHIGHLIGHT 3 16.3m 2:00.37 57.78s (1)28.68s (2) 8 SOMEHOWSOMEWAY 4 18.0m 2:00.49 58.10s (0)28.90s (0) 21.1m 2:00.71 58.44s **3 BROKEN ARK** 5 (1) 29.32s (2) **1 TULHURST KATE** 30.4m 2:01.38 59.33s (0) 6 30.12s (0) -21.2 **2 FEEL THE THUNDER** 7 33.3m 2:01.59 59.89s (0) 30.63s (0) -28.9 **4 SHESFEELINPRECIOUS** 8 47.4m 2:02.60 60.65s (1) 31.43s (1) -39.4







Get your sectionals delivered to your inbox daily

Check out www.pjdata.com.au

Albion Park Race 7 Distance 2138m

Friday, 7 February 2020

Gross Time: 2:47.00	MileR	late: 2:02	2.90	LeadTin	ne:	41.40s	First C	Qtr: 31.2	20s	Second Qtr: 33.2	Os Th	ird Qtr: 30.10 s	Fourth Qtr: 31.10s
NoHorse	Plc	Margin	Time	800Time	(W)	400 Time	(W)			Fini	ish Posi	tion and metres	gained from 800m
11 LAVROS SEGIL	1	0.0m	2:47.00	60.94s	(2)	31.10s	(0)						+3.4
4 ILLAWONG CHAMPERS	2	2.2m	2:47.17	61.37s	(0)	30.91s	(0)					-2.2	F.C.
14 KAPAI	3	2.4m	2:47.19	59.98s	(0)	29.45s	(2)						+16.0
5 NO TRANSACTIONS	4	7.5m	2:47.58	61.04s	(0)	30.61s	(0)					87. C	+2.1
10 BOURBONONTHEROCK	5	9.1m	2:47.71	60.84s	(0)	30.05s	(1)					+4	1.7
7 EL SWAVO	6	16.2m	2:48.26	61.98s	(1)	31.61s	(0)		_	10.2	(
3 SOH TWISTED	7	18.4m	2:48.43	60.83s	(0)	30.37s	(1)			े जिल्ल् इन्हेर्न्	+4.8		
12 PRINCESS KATERINA	8	20.4m	2:48.59	61.05s	(1)	31.19s	(2)			+2	.0		
9 GO AHEAD MAKEMYDA	A 9	29.6m	2:49.30	62.12s	(1)	31.97s	(1)	ST.		-12.0			
6 MYRTLE BEACH	10	31.4m	2:49.44	62.64s	(1)	32.39s	(2)	SA.	$\mathbf{<}$	-18.8			
1 FIRST OFFENCE	11	56.6m	2:51.40	65.13s	(0)	34.09s	(0)	57	(-		-51.4		
13 SKYLINE	12	65.5m	2:52.09	62.77s	(0)	32.46s	(0)	SA.	$\mathbf{<}$	-20.5			
8 MAKIN GOOD	13	72.7m	2:52.65	64.56s	(1)	34.50s	(2)	S.			-43.9		
2 NO LOVE ABOUT IT	14	144.7m	2:58.25	66.91s	(0)	34.58s	(0)	SA.			-74.7		



Sectionals Powered by

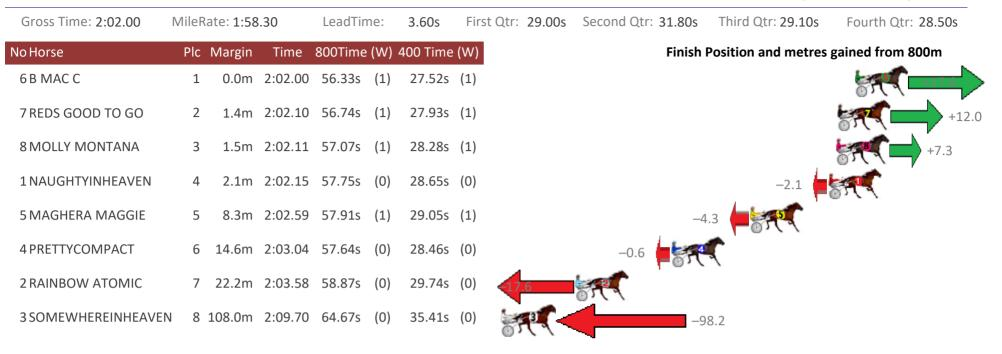


Home of Australian Harness Sectionals

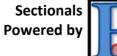
Get your sectionals delivered to your inbox daily Check out www.pjdata.com.au

Albion Park Race 8 Distance 1660m

Friday, 7 February 2020









Home of Australian Harness Sectionals

Get your sectionals delivered to your inbox daily

Check out www.pjdata.com.au


Albion Park Race 9 Distance 1660m

Friday, 7 February 2020

Gross Time: 2:04.40	MileRate: 2:00.60			LeadTime:		3.50s	First Qtr: 28.90s		Second Qtr: 32.00	s Third Qtr: 30.30s	Fourth Qtr: 29.70s
No Horse	Plc	Margin	Time	800Time	e (W)	400 Time	(W)		Finis	sh Position and metres	gained from 800m
5 ALS LAW	1	0.0m	2:04.40	59.69s	(0)	29.39s	(0)				+4.2
3 WHATABOYZ	2	0.4m	2:04.43	59.31s	(1)	29.20s	(1)				+9.2
6 IM THE COMMANDO	3	3.3m	2:04.65	60.25s	(0)	29.95s	(0)			-3.3	FT C
1 MELPARK MAGIC	4	5.0m	2:04.77	59.70s	(0)	29.40s	(0)			59	(+4.0
8 MISTER GUNSEN	5	5.1m	2:04.78	59.38s	(0)	29.08s	(0)			5. C	+8.3
4 DAVEYS GIFT	6	5.3m	2:04.79	58.99s	(1)	29.31s	(2)			57	+13.5
7 REDRIVERDEBBA	7	9.9m	2:05.14	59.66s	(1)	29.59s	(1)	_		+4	.5
2 DAENERYS STORMBOR	8 8	22.9m	2:06.10	61.34s	(1)	31.21s	(1)	17.9	M.		







Get your sectionals delivered to your inbox daily

Check out www.pjdata.com.au

The Racing Queensland Board (trading as Racing Queensland) and provider are not responsible for the completeness or accuracy of any of the information contained herein, and makes no representations about its suitability for any purpose.

а