## Marburg Race 1 Distance 1850m

#### Sunday, 5 September 2021

Gross Time: 2:22.00	MileRate: 2:03.5	LeadTime:	17.80s	First Qtr: 32.90s	Second Qtr: 31.30s	Third Qtr: 29.30s	Fourth Qtr: 30.70s
No Horse	Plc Margin	Time 800Time (W	) 400 Time	(W)	Finish	gained from 800m	
3 TEACHERS PET	1 0.0m 2	2:22.00 59.76s (1)	30.64s	(1)			+3.2
1 KID CALVERT	2 0.1m 2	2:22.01 60.01s (0)	30.71s	(0)		-0.1	
4 DREAMOUTS NIECE	3 0.8m 2	2:22.06 59.05s (0)	30.07s	(2)			+12.8
7 DARGOS PET	4 1.1m 2	2:22.09 59.17s (1)	30.45s	(2)			+11.1
6 LIVING FREE	5 2.8m 2	2:22.22 59.85s (0)	30.58s	(0)		0	+2.0
2 POSER	6 6.7m 2	2:22.54 59.92s (1)	30.68s	(1)			+1.1
8 STUDLEIGH WILL	7 8.6m 2	2:22.69 59.94s (0)	30.72s	(0)		+0	.8
5 TIMSTAR	8 11.3m 2	2:22.91 59.47s (0)	30.59s	(1)		+7.1	





Sectionals Powered by



## **Home of Australian Harness Sectionals**





## Marburg Race 2 Distance 1850m

#### Sunday, 5 September 2021

Gross Time: 2:20.60	MileRate: 2:02.30	LeadTime:	17.00s First Qtr: 31.20s	Second Qtr: 31.80s Third Qtr: 29.90s Fourth Qtr: 30.70s
No Horse	Plc Margin Time	800Time (W) 4	400 Time (W)	Finish Position and metres gained from 800m
2 JOHNROD	1 0.0m 2:20.6	0 60.60s (0)	30.70s (0)	0.0
8 LITTLEDEE	2 0.2m 2:20.6	2 60.13s (1)	30.35s (2)	+6.2
7 ALWAYS AT NIGHT	3 3.2m 2:20.8	6 60.69s (1)	30.87s (1)	-1.2
4 DUKE	4 5.4m 2:21.0	3 60.19s (1)	30.41s (1)	+5.4
6 OKANES DEVIL	5 8.7m 2:21.3	0 60.55s (0)	30.65s (0)	+0.7
5 ITS ALL TORQUE	6 10.0m 2:21.4	0 60.21s (1)	30.43s (1)	+5.2
1 IM ISABELLA	7 10.5m 2:21.4	4 61.04s (0)	31.12s (0)	<b>−5.9</b>
3 DALLAS COWGIRL	8 12.1m 2:21.5	7 60.04s (1)	30.20s (0)	+7.5





Sectionals Powered by



## **Home of Australian Harness Sectionals**

+ RAW DATA + HORSE REPORTS + FREE FRIDAY FACEBOOK TIP

www.pjdata.com.au | admin@pjdata.com.au | www.facebook.com/PJHarnessRacing



The Racing Queensland Board (trading as Racing Queensland) and provider are not responsible for the completeness or accuracy of any of the information contained herein, and makes no representations about its suitability for any purpose.

## Marburg Race 3 Distance 1850m

#### Sunday, 5 September 2021

Gross Time: 2:23.60	MileRate: 2:04.90			LeadTime: 1		17.10s	First Qtr: 32.70s	Second Qtr: 33.20s	Third Qtr: 30.60s	Fourth Qtr: 30.00s				
No Horse	Plc	Margin	Time	800Time	(W)	400 Time	(W)	Finish	Finish Position and metres gained from 800					
4 LITTLE ARROWS	1	0.0m	2:23.60	60.18s	(1)	29.61s	(1)			+5.6				
7 COUNTRY RUN	2	0.8m	2:23.66	59.59s	(1)	29.33s	(2)			+13.4				
5 MELTON LUCKY	3	3.6m	2:23.88	60.78s	(1)	30.22s	(1)		-2.4	<b>P</b>				
6 LORD DENZEL	4	4.6m	2:23.96	60.30s	(0)	29.70s	(0)		55	+4.0				
8 DOWNTOWN LUCCA	5	5.5m	2:24.03	59.64s	(2)	29.69s	(1)		6 F. (8)	+12.7				
1 CHANG	6	12.1m	2:24.55	61.20s	(0)	30.57s	(0)	-7.9	FF (	·				
3 SIR HASZEM	7	15.9m	2:24.85	61.80s	(0)	31.19s	(0) -15	.9	•					
2 CAMPBELL BEST	8	48.6m	2:27.42	63.52s	(2)	33.22s	(2)	-3	8.8					





Sectionals Powered by



# **Home of Australian Harness Sectionals**

+ RAW DATA + HORSE REPORTS + FREE FRIDAY FACEBOOK TIP



## Marburg Race 4 Distance 1850m

#### Sunday, 5 September 2021

Gross Time: 2:18.40	MileRate: 2:00.40	LeadTime: 17.40s	s First Qtr: 31.90s Second Qtr: 30.60s Third Qtr: 28.40s Fourth Qtr: 30.10s
No Horse	Plc Margin Time	800Time (W) 400 Tir	ime (W) Finish Position and metres gained from 800m
1 RISKY BUZINESS	1 0.0m 2:18.40	58.50s (0) 30.10	LOS (0)
6 ZED EXPRESS	2 15.4m 2:19.61	59.27s (0) 30.9	92s (0) —10.6
7 WHERES TASCOTT	3 17.6m 2:19.79	9 59.40s (1) 31.0s	09s (1) —12.4
2 FAIREACHDAINN	4 19.7m 2:19.95	5 58.70s (2) 30.6	60s (1) —2.7
8 MY ULTIMATE HELL	5 27.0m 2:20.53	3 59.49s (0) 30.9	91s (0) ———————————————————————————————————
4 WHATA CHALLENGE	6 30.3m 2:20.79	9 59.06s (1) 30.9	92s (1)
5 JANG PEL	7 35.7m 2:21.21	59.77s (0) 31.1	-17.5
3 ESSENTIAL THREE	8 89.2m 2:25.43	3 63.92s (1) 34.2	25s (0) = 74.6






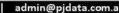
Sectionals Powered by



# **Home of Australian Harness Sectionals**











## Marburg Race 5 Distance 1850m

#### Sunday, 5 September 2021

Gross Time: 2:18.50	MileRate: 2:0	0.50	LeadTin	ne:	16.80s	First (	Qtr: 30.20s	Second Qtr: 32	2.30s T	hird Qtr: 28.50s	Fourth Qtr: 30.70s
No Horse	Plc Margir	Time	800Time	(W)	400 Time	(W)		i	Finish Pos	ition and metres	gained from 800m
3 FORGIVE ME	1 0.0m	2:18.50	59.20s	(0)	30.70s	(0)					0.0
1 HESLUVABLE	2 8.1m	2:19.15	59.49s	(0)	30.78s	(0)			-3.9		
7 JILLIBY GIZMO	3 16.0m	2:19.79	59.74s	(0)	30.87s	(0)		-7.4	F	,	
4 CANNAN	4 17.3m	2:19.89	59.27s	(1)	30.63s	(1)		-0.9	•		
5 BETTOR WATCH HIM	5 17.9m	2:19.94	59.55s	(0)	30.66s	(0)	-	-4.7	(		
2 ROGER THAT	6 23.3m	2:20.37	60.36s	(1)	31.43s	(2)	15.7	FET.			
6 DOOLITTLE DANDY	7 26.3m	2:20.61	60.90s	(1)	31.76s	(1)	STOR OF	<b>—</b>	-23.1		
8 SIR SEMPER FIDELIS	8 210.6m	2:35.42	73.80s	(1)	44.25s	(0)	ST.	$\leftarrow$	<b>-</b> 198.		





Sectionals Powered by



# **Home of Australian Harness Sectionals**

+ RAW DATA + HORSE REPORTS + FREE FRIDAY FACEBOOK TIP

www.pjdata.com.au | admin@pjdata.com.au | www.facebook.com/PJHarnessRacing



The Racing Queensland Board (trading as Racing Queensland) and provider are not responsible for the completeness or accuracy of any of the information contained herein, and makes no representations about its suitability for any purpose.

## Marburg Race 6 Distance 1850m

#### Sunday, 5 September 2021

Gross Time: 2:21.20	MileRate: 2:02.90			LeadTime:		17.80s	First Qtr: 32	2.60s	Second Qtr: 33.00s	Third Qtr: 29.20s	Fourth Qtr: 28.60s
No Horse	Plc M	largin T	ime l	800Time	(W)	400 Time	(W)		Finish I	Position and metres g	gained from 800m
1 CLARENDEN DAZZLER	1	0.0m 2:2	21.20	57.80s	(0)	28.60s	(0)				0.0
3 MY ULTIMATE CLIPPA	2	1.9m 2:2	21.34	57.82s	(1)	28.61s	(1)			-0.3	F. C
6 ROYAL PRINCESS	3	3.9m 2:2	21.49	57.75s	(0)	28.51s	(0)			FA	+0.7
2 CIRCLE LINE	4	9.0m 2:2	21.88	58.03s	(1)	28.73s	(1)		-3.	2	
7 ROCKNROLL DA GAMA	5 1	.0.2m 2:2	21.97	57.87s	(0)	28.59s	(0)		-1.0		
8 HOLLYWOOD ROOKI	6 1	1.0m 2:2	22.03	57.61s	(0)	28.29s	(0)			+2.6	
4 LA PISTOLA	7 1	.2.0m 2:2	22.10	57.60s	(1)	28.22s	(1)		•	+2.8	
5 POPEYE RUSSELL	8 1	.7.6m 2:2	22.52	58.32s	(1)	28.97s	(1)	-7	7.2	·	





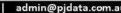
Sectionals Powered by



## **Home of Australian Harness Sectionals**

+ RAW DATA + HORSE REPORTS + FREE FRIDAY FACEBOOK TIP





## Marburg Race 7 Distance 1850m

#### Sunday, 5 September 2021

Gross Time: 2:18.90	MileR	ate: 2:00	.80	LeadTin	ne:	17.00s	First Qt	r: 31.80s	Second Qtr: 32	2.40s	Third Qtr: 29.10s	Fourth Qtr: 28.60s
No Horse	Plc	Margin	Time	800Time	(W)	400 Time	(W)		F	Finish Po	sition and metres	gained from 800m
1 NIGHT NINJA	1	0.0m	2:18.90	57.70s	(0)	28.60s	(0)					0.0
6 PHILADELPHIA FREEDO	2	9.0m	2:19.58	58.04s	(0)	28.94s	(0)			-4.8		
5 RING THE TILL	3	9.3m	2:19.60	57.76s	(0)	28.66s	(0)			-0.9		
3 LORIMER LADY	4	19.4m	2:20.36	58.19s	(0)	29.04s	(0)	-6.8				
7 CASHWRANGS SMOKER	R 5	19.8m	2:20.39	58.70s	(1)	29.51s	(1) _	-14.0				
4 SPRINGFIELD SPIRIT	6	21.7m	2:20.53	58.15s	(1)	29.01s	(1)	-6.3				
2 NESTERS HILL	7	22.5m	2:20.59	59.23s	(1)	30.03s	(1)	·			-21.3	
8 BUCKLEDOWN BUDDY	8	22.7m	2:20.60	58.60s	(1)	29.39s	(1)	12.5	F. C.			





Sectionals Powered by



# **Home of Australian Harness Sectionals**

+ RAW DATA + HORSE REPORTS + FREE FRIDAY FACEBOOK TIP



#### Marburg Race 8 Distance 1850m

#### Sunday, 5 September 2021

Gross Time: 2:20.60	MileRate: 2:02.30		LeadTime:		17.10s	First Qtr: 32.60s	Second Qtr: 32.60s	Third Qtr: 28.30s	Fourth Qtr: 30.00s	
No Horse	Plc	Margin	Time	800Time	(W)	400 Time	(W)	Finish	Position and metres	gained from 800m
8 MISS MIA	1	0.0m	2:20.60	57.47s	(1)	29.09s	(1)			+11.4
1 BEEF CITY STARZZZ	2	0.1m	2:20.61	58.31s	(0)	30.01s	(0)		-0.1	
6 BONNIES CAM	3	0.2m	2:20.62	57.98s	(0)	29.69s	(0)			+4.4
3 AUNTY FRANCES	4	6.5m	2:21.11	58.26s	(1)	29.89s	(1)		ST.	+0.5
2 PACIFIC COIN	5	7.6m	2:21.20	57.88s	(0)	29.49s	(0)			+5.8
4 ALL GOOD WALLY	6	11.4m	2:21.50	58.49s	(0)	30.13s	(0)	-2.6	ST.	
5 ROWDYS ACE	7	15.9m	2:21.85	58.31s	(2)	29.92s	(1)	-0.1	•	
7 MY ULTIMATE HESTON	N 8	21.3m	2:22.27	59.66s	(1)	31.31s	(1) -18.7			





Sectionals Powered by



## **Home of Australian Harness Sectionals**

+ RAW DATA + HORSE REPORTS + FREE FRIDAY FACEBOOK TIP





